



#### Track Rating: Soft 7, Weather: Overcast, Rail Position: +0.5m

Secti Field		95				Overall 1:17.00 (0:07.45)	1200m 1:09.55 (0:10.78)	1000m 0:58.77 (0:11.15)	800m 0:47.62 (0:11.87)	600m 0:35.75 (0:11.54)	400m 0:24.21 (0:11.81)	Last 600m 0:35.75	
Rank	TA	B Horse/Jockey	Barrier	Top Speed [km/h]	Fastest Section								Distance Travelled [m]
1	9	MAXIE TAP	8	66.6	0:08.01	1:17.00 [1]	1:08.99 [10]	0:57.42 [10]	0:46.27 [11]	0:34.59 [11]	0:23.52 [10]	0:34.59	
		Justin Stanley		1000m	Overall	(0:08.01)	(0:11.57)	(0:11.15)	(0:11.68)	(0:11.07)	(0:11.34)		
2	e	YULE MY HERO	7	67.2	0:07.77	1:17.11 [2]	1:09.34 [7]	0:58.10 [7]	0:47.17 [6]	0:35.33 [6]	0:24.06 [5]	0:35.33	-6
		Tahlia Fenlon		1000m	Overall	(0:07.77)	(0:11.24)	(0:10.93)	(0:11.84)	(0:11.27)	(0:11.55)		
3	8	HOOKS	6	67.7	0:07.64	1:17.13 [3]	1:09.49 [6]	0:58.53 [5]	0:47.43 [4]	0:35.53 [5]	0:24.08 [4]	0:35.53	-4
		Warwick Satherley		1200m	Overall	(0:07.64)	(0:10.96)	(0:11.10)	(0:11.90)	(0:11.45)	(0:11.72)		
4	3	LEICA BITA FUN	4	66.4	0:07.90	1:17.40 [4]	1:09.50 [8]	0:58.05 [8]	0:46.88 [9]	0:35.31 [8]	0:24.01 [9]	0:35.31	-6
		Ashley Butler		1000m	Overall	(0:07.90)	(0:11.45)	(0:11.17)	(0:11.57)	(0:11.30)	(0:11.49)		
5	1	5 THUNDER KNOB	9	67.1	0:07.47	1:17.66 [5]	1:10.19 [2]	0:59.14 [4]	0:47.95 [5]	0:36.23 [3]	0:24.87 [1]	0:36.23	-2
		Ron Stewart		1200m	Overall	(0:07.47)	(0:11.05)	(0:11.19)	(0:11.72)	(0:11.36)	(0:11.87)		
6	2	GOLD WITNESS	5	67.5	0:07.93	1:17.74 [6]	1:09.81 [9]	0:58.39 [9]	0:47.33 [8]	0:35.56 [9]	0:24.44 [8]	0:35.56	-8
		Justin Huxtable		1000m	Overall	(0:07.93)	(0:11.42)	(0:11.06)	(0:11.77)	(0:11.12)	(0:11.73)		
7	1	1 DIAMOND MONEY	12	67.9	0:07.45	1:17.94 [7]	1:10.49 [1]	0:59.71 [1]	0:48.56 [1]	0:36.69 [1]	0:25.12 [3]	0:36.69	-11
		Cody Collis		1200m	Overall	(0:07.45)	(0:10.78)	(0:11.15)	(0:11.87)	(0:11.57)	(0:11.93)		
8	1	DAUNTING LADY	3	66.6	0:07.63	1:17.98 [8]	1:10.35 [5]	0:59.05 [6]	0:47.96 [7]	0:36.19 [7]	0:24.84 [6]	0:36.19	-10
		Corey Bayliss		1000m	Overall	(0:07.63)	(0:11.30)	(0:11.09)	(0:11.77)	(0:11.35)	(0:11.87)		
9	7	BANKONAJET	11	67.2	0:08.12	1:18.26 [9]	1:10.14 [11]	0:58.64 [11]	0:47.69 [10]	0:35.92 [10]	0:24.55 [11]	0:35.92	-6
		Tasha Chambers		1000m	Overall	(0:08.12)	(0:11.50)	(0:10.95)	(0:11.77)	(0:11.37)	(0:11.73)		
10	1	2 TOY BLAZE	14	67.7	0:07.49	1:18.30 [10]	1:10.81 [3]	0:59.95 [2]	0:48.86 [2]	0:36.97 [2]	0:25.49 [2]	0:36.97	-4
		Melea Castle		1200m	Overall	(0:07.49)	(0:10.86)	(0:11.09)	(0:11.89)	(0:11.48)	(0:12.07)		

Scratched: Whakamiharo (#5), Another Dimension (#13), Gaelic Thunder (#1), Sheer Reward (#4)

Report Created: Sun 30 June 2024 16:05 GMT+10 (Note: Timing is based on position data)

- [] Ranking at each section and finish
- -:--- No data available at this section

NA No data available

SCN Saddle cloth number

**DNF** Did not finish

**DNT** Did not track



Page 1/15





#### Track Rating: Soft 7, Weather: Overcast, Rail Position: +0.5m

Section Field Tim	es				Overall 1:17.00 (0:07.45)	1200m 1:09.55 (0:10.78)	1000m 0:58.77 (0:11.15)	800m 0:47.62 (0:11.87)	600m 0:35.75 (0:11.54)	400m 0:24.21 (0:11.81)	Last 600m 0:35.75	
Rank TA	AB Horse/Jockey	Barrier	Top Speed [km/h]	Fastest Section								Distance Travelled [m]
11 1	4 NOUVERRE FILLE	1	67.2	0:07.53	1:18.42 [11]	1:10.89 [4]	0:59.92 [3]	0:48.73 [3]	0:36.91 [4]	0:25.23 [7]	0:36.91	-11
	Samantha Collett		1200m	Overall	(0:07.53)	(0:10.97)	(0:11.19)	(0:11.82)	(0:11.68)	(0:11.95)		

Scratched: Whakamiharo (#5), Another Dimension (#13), Gaelic Thunder (#1), Sheer Reward (#4)

Report Created: Sun 30 June 2024 16:05 GMT+10 (Note: Timing is based on position data)

- [] Ranking at each section and finish
- -:--- No data available at this section

NA No data available

SCN Saddle cloth number DNF Did not finish

DNT Did not track







#### Track Rating: Soft 7, Weather: Overcast, Rail Position: +0.5m

Sectio Field		5				200m 0:12.40 (0:12.40)		Last 600m 0:35.75	
Rank	TAE	B Horse/Jockey	Barrier	Top Speed [km/h]	Fastest Section		Margin		Distance Travelled [m]
1	9	MAXIE TAP	8	66.6	0:08.01	0:12.18 [5]	1:17.00	0:34.59	
		Justin Stanley		1000m	Overall	(0:12.18)			
2	6	YULE MY HERO	7	67.2	0:07.77	0:12.51 [1]	0.64L	0:35.33	-6
		Tahlia Fenlon		1000m	Overall	(0:12.51)			
3	8	HOOKS	6	67.7	0:07.64	0:12.36 [4]	0.76L	0:35.53	-4
		Warwick Satherley		1200m	Overall	(0:12.36)			
4	3	LEICA BITA FUN	4	66.4	0:07.90	0:12.52 [6]	2.36L	0:35.31	-6
		Ashley Butler		1000m	Overall	(0:12.52)			
5	15	THUNDER KNOB	9	67.1	0:07.47	0:13.00 [2]	3.9L	0:36.23	-2
		Ron Stewart		1200m	Overall	(0:13.00)			
6	2	GOLD WITNESS	5	67.5	0:07.93	0:12.71 [9]	4.34L	0:35.56	-8
		Justin Huxtable		1000m	Overall	(0:12.71)			
7	11	DIAMOND MONEY	12	67.9	0:07.45	0:13.19 [3]	5.52L	0:36.69	-11
		Cody Collis		1200m	Overall	(0:13.19)			
8	10	DAUNTING LADY	3	66.6	0:07.63	0:12.97 [8]	5.8L	0:36.19	-10
		Corey Bayliss		1000m	Overall	(0:12.97)			
9	7	BANKONAJET	11	67.2	0:08.12	0:12.82 [11]	7.41L	0:35.92	-6
		Tasha Chambers		1000m	Overall	(0:12.82)			
10	12	TOY BLAZE	14	67.7	0:07.49	0:13.42 [7]	7.64L	0:36.97	-4
		Melea Castle		1200m	Overall	(0:13.42)			

Scratched: Whakamiharo (#5), Another Dimension (#13), Gaelic Thunder (#1), Sheer Reward (#4)

Report Created: Sun 30 June 2024 16:05 GMT+10 (Note: Timing is based on position data)

- [] Ranking at each section and finish
- -:--- No data available at this section

NA No data available

SCNSaddle cloth numberDNFDid not finish

DNT Did not track



Page 3/15





### Track Rating: Soft 7, Weather: Overcast, Rail Position: +0.5m

Section Field Times			200m 0:12.40 (0:12.40)		Last 600m 0:35.75	
Rank TAB Horse/Jockey	Barrier Top Speed [km/h]	Fastest Section		Margin		Distance Travelled [m]
11 14 NOUVERRE FILLE	1 67.2	0:07.53	0:13.28 [10]	8.38L	0:36.91	-11
Samantha Collett	1200m	Overall	(0:13.28)			

Scratched: Whakamiharo (#5), Another Dimension (#13), Gaelic Thunder (#1), Sheer Reward (#4)

Report Created: Sun 30 June 2024 16:05 GMT+10 (Note: Timing is based on position data)

- [] Ranking at each section and finish
- -:--- No data available at this section

NA No data available

SCN Saddle cloth number DNF Did not finish

DNT Did not track



Horse/Jockey Name	Maxie Tap	
Final Rank	1	
Fastest Section Time (Section)	0:08.01 (Overall)	Ũ
Top Speed [km/h] (Section)	66.6 (1000m)	RACING
Race State	Finished	QUEENSLAND



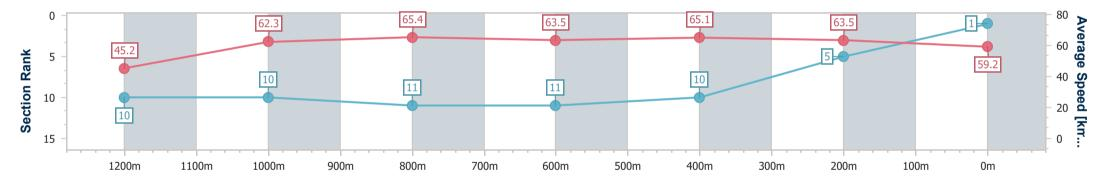


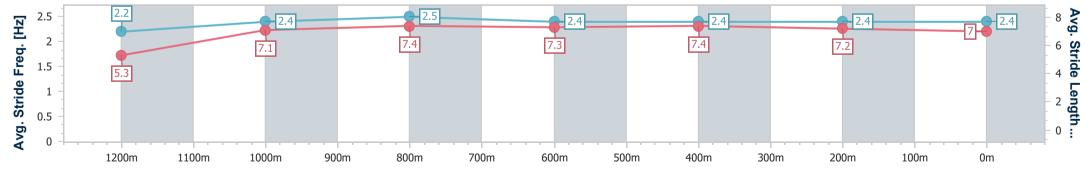
Page 5/15

data processed by

Track Rating: Soft 7, Weather: Overcast, Rail Position: +0.5m

Section	Overall	1200m	1000m	800m	600m	400m	200m
Section Times	1:17.00 [1] (0:08.01)	1:08.99 [10] (0:11.57)	0:57.42 [10] (0:11.15)	0:46.27 [11] (0:11.68)	0:34.59 [11] (0:11.07)	0:23.52 [10] (0:11.34)	0:12.18 [5] (0:12.18)
Average Speed [km/h]	45.2	62.3	65.4	63.5	65.1	63.5	59.2
Top Speed [km/h]	59.2	66.1	66.6	65.6	66.1	64.6	61.9
Avg. Dist. to Rail [m]	8.8	0.9	1.6	3.6	5.1	8.3	8.3
Avg. Stride Freq. [Hz]	2.2	2.4	2.5	2.4	2.4	2.4	2.4
Avg. Stride Length [m]	5.3	7.1	7.4	7.3	7.4	7.2	7.0





Report Created: Sun 30 June 2024 16:05 GMT+10

[] Ranking at each section and finish

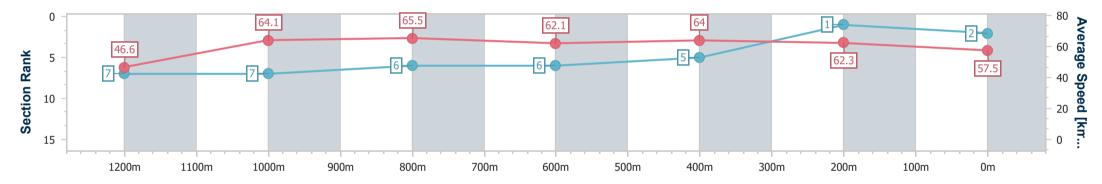
-:--- No data available at this section

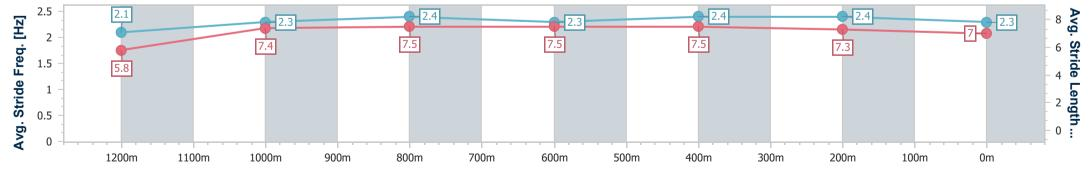
Horse/Jockey Name	Yule My Hero	
Final Rank	2	
Fastest Section Time (Section)	0:07.77 (Overall)	Ũ
Top Speed [km/h] (Section)	67.2 (1000m)	RACING
Race State	Finished	QUEENSLAND



Track Rating: Soft 7, Weather: Overcast, Rail Position: +0.5m

Section	Overall	1200m	1000m	800m	600m	400m	200m
Section Times	1:17.11 [2] (0:07.77)	1:09.34 [7] (0:11.24)	0:58.10 [7] (0:10.93)	0:47.17 [6] (0:11.84)	0:35.33 [6] (0:11.27)	0:24.06 [5] (0:11.55)	0:12.51 [1] (0:12.51)
Average Speed [km/h]	46.6	64.1	65.5	62.1	64.0	62.3	57.5
Top Speed [km/h]	61.2	66.6	67.2	63.7	65.0	64.2	60.7
Avg. Dist. to Rail [m]	8.2	1.2	1.0	2.4	6.4	7.5	7.4
Avg. Stride Freq. [Hz]	2.1	2.3	2.4	2.3	2.4	2.4	2.3
Avg. Stride Length [m]	5.8	7.4	7.5	7.5	7.5	7.3	7.0





Report Created: Sun 30 June 2024 16:05 GMT+10

[] Ranking at each section and finish

-:--- No data available at this section

**NA** No data available



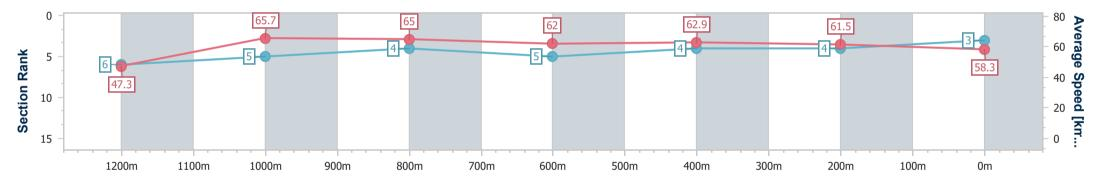
Page 6/15

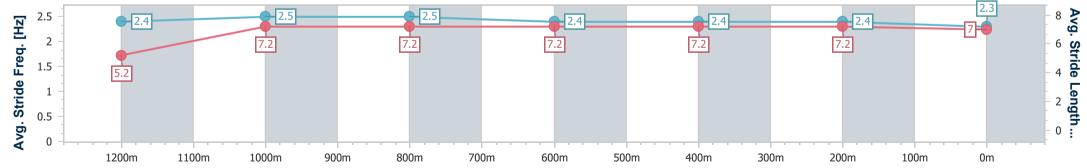
Horse/Jockey Name	Hooks	
Final Rank	3	
Fastest Section Time (Section)	0:07.64 (Overall)	Ũ
Top Speed [km/h] (Section)	67.7 (1200m)	RACING
Race State	Finished	QUEENSLAND



Track Rating: Soft 7, Weather: Overcast, Rail Position: +0.5m

Section	Overall	1200m	1000m	800m	600m	400m	200m	
Section Times	1:17.13 [3] (0:07.64)	1:09.49 [6] (0:10.96)	0:58.53 [5] (0:11.10)	0:47.43 [4] (0:11.90)	0:35.53 [5] (0:11.45)	0:24.08 [4] (0:11.72)	0:12.36 [4] (0:12.36)	
Average Speed [km/h]	47.3	65.7	65.0	62.0	62.9	61.5	58.3	
Top Speed [km/h]	63.2	67.7	67.7	63.9	64.3	62.7	60.5	
Avg. Dist. to Rail [m]	7.3	1.1	0.6	2.8	3.7	4.1	4.4	
Avg. Stride Freq. [Hz]	2.4	2.5	2.5	2.4	2.4	2.4	2.3	
Avg. Stride Length [m]	5.2	7.2	7.2	7.2	7.2	7.2	7.0	





Report Created: Sun 30 June 2024 16:05 GMT+10

[] Ranking at each section and finish

-:--- No data available at this section

**NA** No data available



Page 7/15

1	

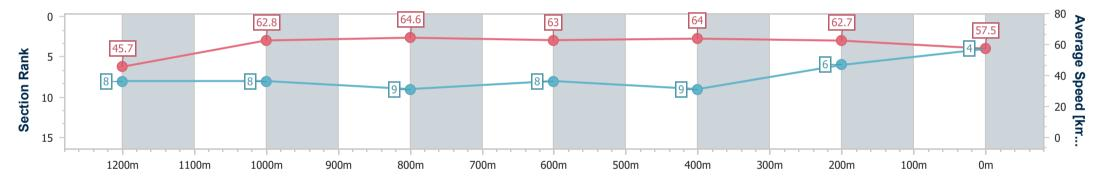
Horse/Jockey NameLeica Bita FunFinal Rank4Fastest Section Time (Section)0:07.90 (Overall)Top Speed [km/h] (Section)66.4 (1000m)Race StateFinished

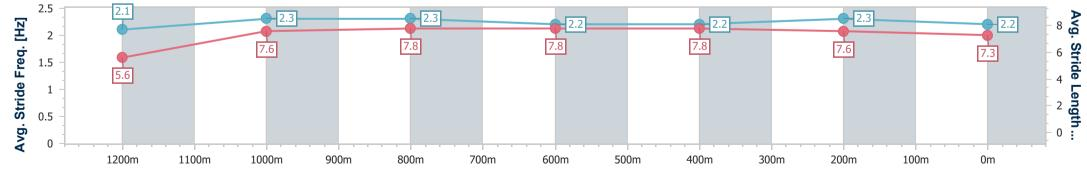
Rockhampton QLD Professional Race 9: Callaghan Park Winter Racing Carnival RATINGS BAND 0 - 55 Handicap - 1300m 30 June 2024 - 15:50



Track Rating: Soft 7, Weather: Overcast, Rail Position: +0.5m

Section	Overall	1200m	1000m	800m	600m	400m	200m			
Section Times	1:17.40 [4] (0:07.90)	1:09.50 [8] (0:11.45)	0:58.05 [8] (0:11.17)	0:46.88 [9] (0:11.57)	0:35.31 [8] (0:11.30)	0:24.01 [9] (0:11.49)	0:12.52 [6] (0:12.52)			
Average Speed [km/h]	45.7	62.8	64.6	63.0	64.0	62.7	57.5			
Top Speed [km/h]	58.9	65.6	66.4	63.7	65.4	64.2	61.3			
Avg. Dist. to Rail [m]	5.6	0.4	0.4	1.6	4.2	7.8	8.2			
Avg. Stride Freq. [Hz]	2.1	2.3	2.3	2.2	2.2	2.3	2.2			
Avg. Stride Length [m]	5.6	7.6	7.8	7.8	7.8	7.6	7.3			





Report Created: Sun 30 June 2024 16:05 GMT+10

[] Ranking at each section and finish

-:--- No data available at this section

**NA** No data available



Page 8/15

Horse/Jockey Name	Thunder Knob	
Final Rank	5	
Fastest Section Time (Section)	0:07.47 (Overall)	Ũ
Top Speed [km/h] (Section)	67.1 (1200m)	RACING
Race State	Finished	QUEENSLAND

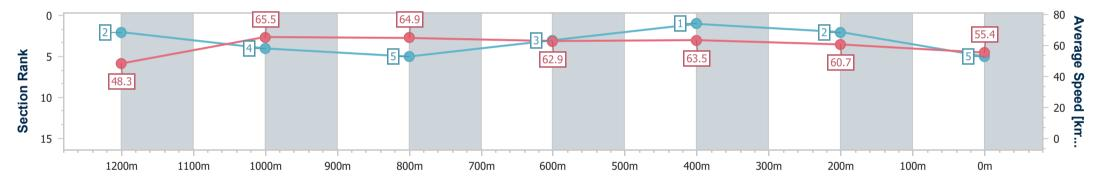


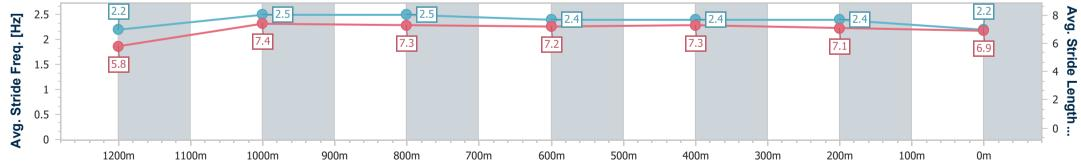
Page 9/15

Track Rating: Soft 7, Weather: Overcast, Rail Position: +0.5m

data processed by

Section	Overall	1200m	1000m	800m	600m	400m	200m	
Section Times	1:17.66 [5] (0:07.47)	1:10.19 [2] (0:11.05)	0:59.14 [4] (0:11.19)	0:47.95 [5] (0:11.72)	0:36.23 [3] (0:11.36)	0:24.87 [1] (0:11.87)	0:13.00 [2] (0:13.00)	
Average Speed [km/h	] 48.3	65.5	64.9	62.9	63.5	60.7	55.4	
Top Speed [km/h]	62.9	67.1	67.1	64.4	65.0	64.4	58.7	
Avg. Dist. to Rail [m]	10.4	3.0	1.3	2.8	3.5	6.3	7.3	
Avg. Stride Freq. [Hz	] 2.2	2.5	2.5	2.4	2.4	2.4	2.2	
Avg. Stride Length [m	ı] 5.8	7.4	7.3	7.2	7.3	7.1	6.9	





Report Created: Sun 30 June 2024 16:05 GMT+10

[] Ranking at each section and finish

-:--- No data available at this section

Horse/Jockey Name	Gold Witness	
Final Rank	6	
Fastest Section Time (Section)	0:07.93 (Overall)	Ũ
Top Speed [km/h] (Section)	67.5 (1000m)	RACING
Race State	Finished	QUEENSLAND

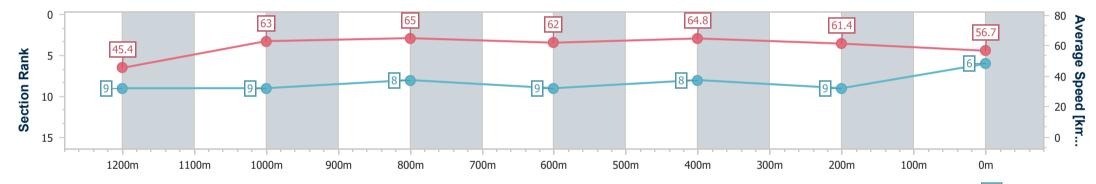


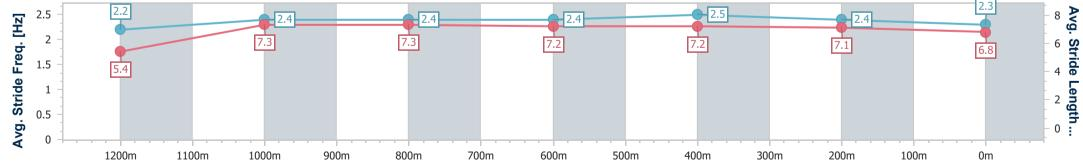
Page 10/15

data processed by

Track Rating: Soft 7, Weather: Overcast, Rail Position: +0.5m

Section	Overall	1200m	1000m	800m	600m	400m	200m
Section Times	1:17.74 [6] (0:07.93)	1:09.81 [9] (0:11.42)	0:58.39 [9] (0:11.06)	0:47.33 [8] (0:11.77)	0:35.56 [9] (0:11.12)	0:24.44 [8] (0:11.73)	0:12.71 [9] (0:12.71)
Average Speed [km/h]	45.4	63.0	65.0	62.0	64.8	61.4	56.7
Top Speed [km/h]	60.8	66.3	67.5	64.4	65.6	65.3	58.8
Avg. Dist. to Rail [m]	4.1	1.8	0.9	1.6	2.5	2.8	3.0
Avg. Stride Freq. [Hz]	2.2	2.4	2.4	2.4	2.5	2.4	2.3
Avg. Stride Length [m]	5.4	7.3	7.3	7.2	7.2	7.1	6.8





Report Created: Sun 30 June 2024 16:05 GMT+10

[] Ranking at each section and finish

-:--- No data available at this section

Horse/Jockey Name	Diamond Money	
Final Rank	7	
Fastest Section Time (Section)	0:07.45 (Overall)	Ũ
Top Speed [km/h] (Section)	67.9 (1200m)	RACING
Race State	Finished	QUEENSLAND

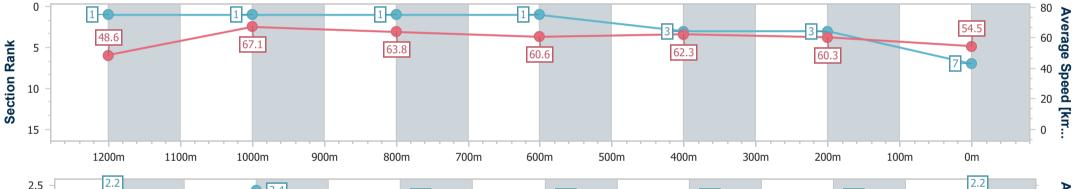


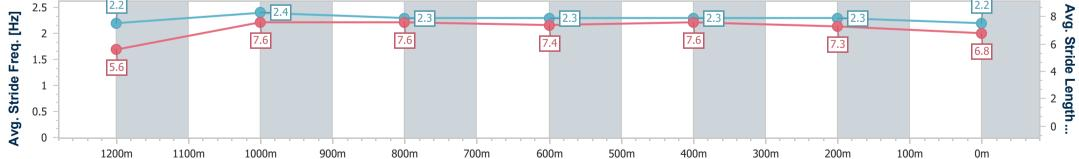
Page 11/15

Track Rating: Soft 7, Weather: Overcast, Rail Position: +0.5m

data processed by

Section	Overall	1200m	1000m	800m	600m	400m	200m	
Section Times	1:17.94 [7] (0:07.45)	1:10.49 [1] (0:10.78)	0:59.71 [1] (0:11.15)	0:48.56 [1] (0:11.87)	0:36.69 [1] (0:11.57)	0:25.12 [3] (0:11.93)	0:13.19 [3] (0:13.19)	
Average Speed [km/h]	48.6	67.1	63.8	60.6	62.3	60.3	54.5	
Top Speed [km/h]	65.2	67.9	67.2	62.5	62.9	62.0	58.2	
Avg. Dist. to Rail [m]	12.4	3.3	1.5	0.6	0.7	1.5	1.7	
Avg. Stride Freq. [Hz]	2.2	2.4	2.3	2.3	2.3	2.3	2.2	
Avg. Stride Length [m]	5.6	7.6	7.6	7.4	7.6	7.3	6.8	





Report Created: Sun 30 June 2024 16:05 GMT+10

[] Ranking at each section and finish

-:--- No data available at this section

·	

Horse/Jockey NameDaunting LadyFinal Rank8Fastest Section Time (Section)0:07.63 (Overall)Top Speed [km/h] (Section)66.6 (1000m)Race StateFinished

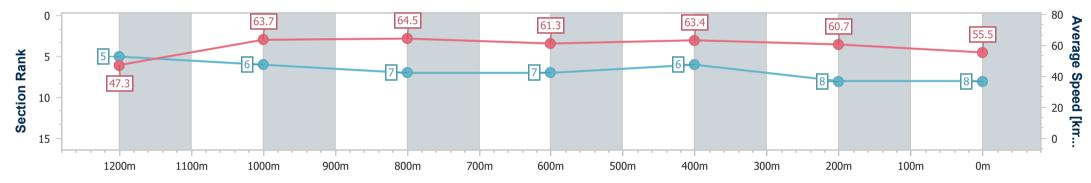


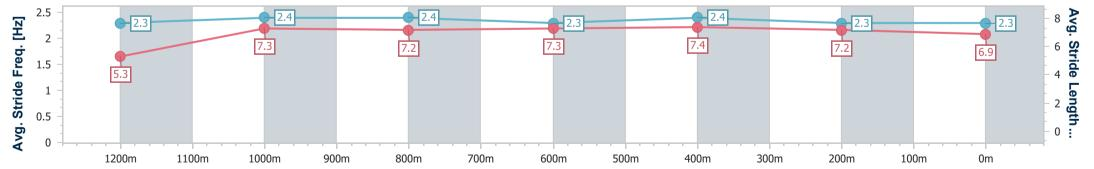
Rockhampton QLD Professional Race 9: Callaghan Park Winter Racing Carnival RATINGS BAND 0 - 55 Handicap - 1300m 30 June 2024 - 15:50



Track Rating: Soft 7, Weather: Overcast, Rail Position: +0.5m

Section	Overall	1200m	1000m	800m	600m	400m	200m
Section Times	1:17.98 [8] (0:07.63)	1:10.35 [5] (0:11.30)	0:59.05 [6] (0:11.09)	0:47.96 [7] (0:11.77)	0:36.19 [7] (0:11.35)	0:24.84 [6] (0:11.87)	0:12.97 [8] (0:12.97)
Average Speed [km/h]	47.3	63.7	64.5	61.3	63.4	60.7	55.5
Top Speed [km/h]	60.8	65.9	66.6	63.8	65.0	62.5	58.9
Avg. Dist. to Rail [m]	5.1	0.8	1.1	0.2	3.1	5.8	7.4
Avg. Stride Freq. [Hz]	2.3	2.4	2.4	2.3	2.4	2.3	2.3
Avg. Stride Length [m]	5.3	7.3	7.2	7.3	7.4	7.2	6.9





Report Created: Sun 30 June 2024 16:05 GMT+10

[] Ranking at each section and finish

-:--- No data available at this section

NA No data available



Page 12/15

Horse/Jockey Name	Bankonajet	
Final Rank	9	
Fastest Section Time (Section)	0:08.12 (Overall)	Ũ
Top Speed [km/h] (Section)	67.2 (1000m)	RACING
Race State	Finished	QUEENSLAND

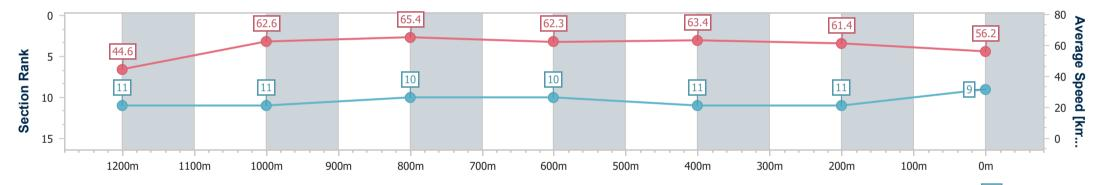


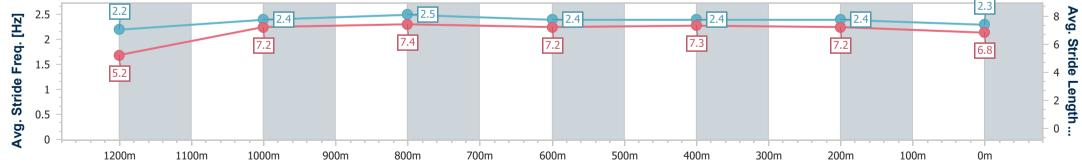
Page 13/15

data processed by

Track Rating: Soft 7, Weather: Overcast, Rail Position: +0.5m

	Section	Overall	1200m	1000m	800m	600m	400m	200m		
	Section Times	1:18.26 [9] (0:08.12)	1:10.14 [11] (0:11.50)	0:58.64 [11] (0:10.95)	0:47.69 [10] (0:11.77)	0:35.92 [10] (0:11.37)	0:24.55 [11] (0:11.73)	0:12.82 [11] (0:12.82)		
Ave	rage Speed [km/h]	44.6	62.6	65.4	62.3	63.4	61.4	56.2		
То	op Speed [km/h]	62.1	66.0	67.2	63.6	64.7	63.1	59.4		
Αν	g. Dist. to Rail [m]	8.7	1.0	1.2	2.2	2.9	4.1	6.0		
Avg	g. Stride Freq. [Hz]	2.2	2.4	2.5	2.4	2.4	2.4	2.3		
Avg	. Stride Length [m]	5.2	7.2	7.4	7.2	7.3	7.2	6.8		





Report Created: Sun 30 June 2024 16:05 GMT+10

[] Ranking at each section and finish

-:--- No data available at this section

Horse/Jockey Name	Toy Blaze	
Final Rank	10	
Fastest Section Time (Section)	0:07.49 (Overall)	Ũ
Top Speed [km/h] (Section)	67.7 (1200m)	RACING
Race State	Finished	QUEENSLAND

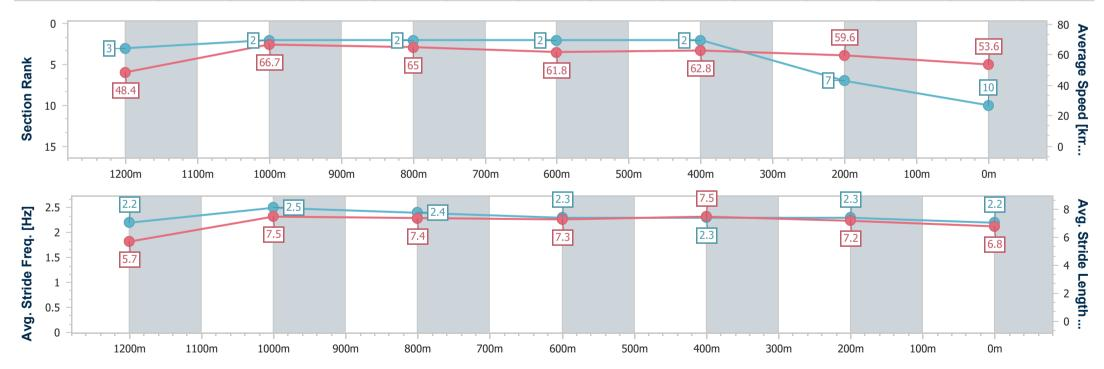


Page 14/15

Track Rating: Soft 7, Weather: Overcast, Rail Position: +0.5m

data processed by

Section	Overall	1200m	1000m	800m	600m	400m	200m	
Section Times	1:18.30 [10] (0:07.49)	1:10.81 [3] (0:10.86)	0:59.95 [2] (0:11.09)	0:48.86 [2] (0:11.89)	0:36.97 [2] (0:11.48)	0:25.49 [2] (0:12.07)	0:13.42 [7] (0:13.42)	
Average Speed [km/h]	48.4	66.7	65.0	61.8	62.8	59.6	53.6	
Top Speed [km/h]	64.4	67.7	66.9	63.3	63.7	62.1	57.3	
Avg. Dist. to Rail [m]	13.5	4.3	0.8	2.3	2.8	3.0	4.1	
Avg. Stride Freq. [Hz]	2.2	2.5	2.4	2.3	2.3	2.3	2.2	
Avg. Stride Length [m]	5.7	7.5	7.4	7.3	7.5	7.2	6.8	



Report Created: Sun 30 June 2024 16:05 GMT+10

[] Ranking at each section and finish

-:--- No data available at this section

|--|

Horse/Jockey Name	Nouverre Fille	
Final Rank	11	
Fastest Section Time (Section)	0:07.53 (Overall)	Ũ
Top Speed [km/h] (Section)	67.2 (1200m)	RACING
Race State	Finished	QUEENSLAND

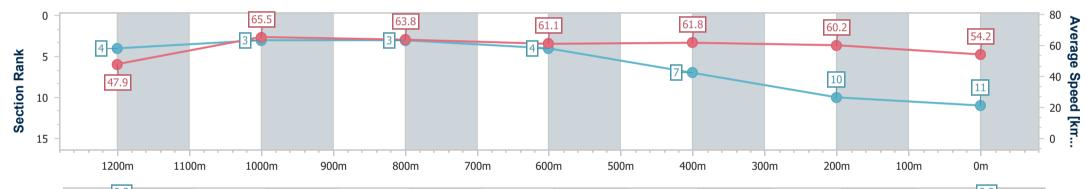


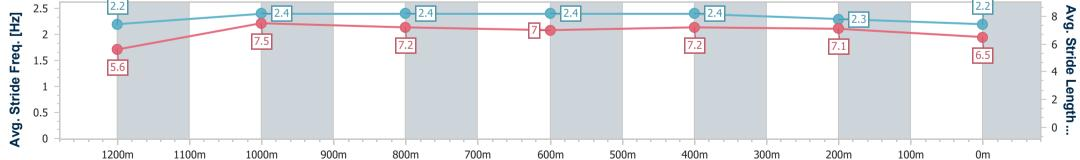
Page 15/15

Track Rating: Soft 7, Weather: Overcast, Rail Position: +0.5m

data processed by

Section	Overall	1200m	1000m	800m	600m	400m	200m
Section Times	1:18.42 [11] (0:07.53)	1:10.89 [4] (0:10.97)	0:59.92 [3] (0:11.19)	0:48.73 [3] (0:11.82)	0:36.91 [4] (0:11.68)	0:25.23 [7] (0:11.95)	0:13.28 [10] (0:13.28)
Average Speed [km/h]	47.9	65.5	63.8	61.1	61.8	60.2	54.2
Top Speed [km/h]	62.3	67.2	65.9	63.6	62.6	62.9	57.3
Avg. Dist. to Rail [m]	2.7	1.0	1.5	0.6	1.9	2.2	2.3
Avg. Stride Freq. [Hz]	2.2	2.4	2.4	2.4	2.4	2.3	2.2
Avg. Stride Length [m]	5.6	7.5	7.2	7.0	7.2	7.1	6.5





Report Created: Sun 30 June 2024 16:05 GMT+10

[] Ranking at each section and finish

-:--- No data available at this section