

## Race 8: BELROMA PARK Fillies and Mares BENCHMARK 70 Handicap - 1300m



30 June 2024 - 15:16

Track Rating: Soft 7, Weather: Overcast, Rail Position: +0.5m

Section Field		5				Overall 1:17.08 (0:07.65)	1200m 1:09.43 (0:10.93)	1000m 0:58.50 (0:11.27)	800m 0:47.23 (0:11.56)	600m 0:35.67 (0:11.53)	400m 0:24.14 (0:11.59)	Last 600m 0:35.67	
Rank	TAB	Horse/Jockey	Barrier	Top Speed [km/h]	Fastest Section								Distance Travelled [m]
1	2	TRACK TALE	2	68.4	0:07.81	1:17.08 [1]	1:09.27 [4]	0:58.39 [2]	0:47.15 [2]	0:35.36 [2]	0:24.08 [2]	0:35.36	
		Cody Collis		1200m	Overall	(0:07.81)	(0:10.88)	(0:11.24)	(0:11.79)	(0:11.28)	(0:11.53)		
2	12	ANOTHER DIMENSION	6	66.4	0:08.03	1:17.17 [2]	1:09.14 [5]	0:57.72 [8]	0:46.46 [6]	0:34.68 [6]	0:23.64 [5]	0:34.68	+4
		Samantha Collett		1000m	Overall	(0:08.03)	(0:11.42)	(0:11.26)	(0:11.78)	(0:11.04)	(0:11.38)		
3	9	SPRING VALLEY	4	65.1	0:08.08	1:17.24 [3]	1:09.16 [7]	0:57.94 [6]	0:46.72 [5]	0:35.11 [4]	0:23.87 [4]	0:35.11	-1
		Warwick Satherley		1000m	Overall	(0:08.08)	(0:11.22)	(0:11.22)	(0:11.61)	(0:11.24)	(0:11.47)		
4	8	FINESSE TESS	8	66.6	0:07.70	1:17.58 [4]	1:09.88 [2]	0:58.76 [3]	0:47.41 [3]	0:35.56 [3]	0:24.22 [3]	0:35.56	-1
		Brendon Newport		1200m	Overall	(0:07.70)	(0:11.12)	(0:11.35)	(0:11.85)	(0:11.34)	(0:11.59)		
5	5	HARBELLE	5	66.3	0:08.16	1:18.29 [5]	1:10.13 [8]	0:59.14 [4]	0:47.98 [4]	0:36.13 [5]	0:24.60 [6]	0:36.13	+0
		Justin Huxtable		1200m	Overall	(0:08.16)	(0:10.99)	(0:11.16)	(0:11.85)	(0:11.53)	(0:11.88)		
6	3	EYEWITNESS	7	67.4	0:07.65	1:18.41 [6]	1:10.76 [1]	0:59.83 [1]	0:48.56 [1]	0:37.00 [1]	0:25.47 [1]	0:37.00	-5
		Ashley Butler		1200m	Overall	(0:07.65)	(0:10.93)	(0:11.27)	(0:11.56)	(0:11.53)	(0:12.06)		
7	1	VALLEY OF DREAMS	9	63.8	0:07.80	1:19.78 [7]	1:11.98 [3]	1:00.51 [5]	0:49.05 [7]	0:37.25 [7]	0:25.78 [7]	0:37.25	+5
		Tahlia Fenlon		1200m	Overall	(0:07.80)	(0:11.47)	(0:11.46)	(0:11.80)	(0:11.47)	(0:12.07)		
8	4	GOLDEN ATHENA	11	64.9	0:08.07	1:20.27 [8]	1:12.20 [6]	1:00.85 [7]	0:49.36 [8]	0:37.36 [8]	0:25.81 [8]	0:37.36	+6
		Nathan Thomas		1000m	Overall	(0:08.07)	(0:11.35)	(0:11.49)	(0:12.00)	(0:11.55)	(0:12.18)		

Scratched: Tycoon Baby (#6), Cumin Spinner (#10), Miss Daurian (#11), Jubai Pride (#7)

Report Created: Sun 30 June 2024 15:33 GMT+10 (Note: Timing is based on position data)

[] Ranking at each section and finish .:-..- No data available at this section

No data available

NA

SCN Saddle cloth number
DNF Did not finish

DNF Did not finishDNT Did not track





## Race 8: BELROMA PARK Fillies and Mares BENCHMARK 70 Handicap - 1300m



30 June 2024 - 15:16

Track Rating: Soft 7, Weather: Overcast, Rail Position: +0.5m

Section	200m	Last 600m
Field Times	0:12.55	0:35.67
	(0:12.55)	

Rank	TAB	Horse/Jockey	Barrier	Top Speed [km/h]	Fastest Section		Margin		Distance Travelled [m]
1	2	TRACK TALE	2	68.4	0:07.81	0:12.55 [1]	1:17.08	0:35.36	
		Cody Collis		1200m	Overall	(0:12.55)			
2	12	ANOTHER DIMENSION	6	66.4	0:08.03	0:12.26 [3]	0.56L	0:34.68	3 +4
		Samantha Collett		1000m	Overall	(0:12.26)			
3	9	SPRING VALLEY	4	65.1	0:08.08	0:12.40 [2]	0.96L	0:35.11	l -1
		Warwick Satherley		1000m	Overall	(0:12.40)			
4	8	FINESSE TESS	8	66.6	0:07.70	0:12.63 [4]	2.97L	0:35.56	6 -1
		Brendon Newport		1200m	Overall	(0:12.63)			
5	5	HARBELLE	5	66.3	0:08.16	0:12.72 [6]	7.15L	0:36.13	3 +0
		Justin Huxtable		1200m	Overall	(0:12.72)			
6	3	EYEWITNESS	7	67.4	0:07.65	0:13.41 [5]	7.85L	0:37.00	-5
		Ashley Butler		1200m	Overall	(0:13.41)			
7	1	VALLEY OF DREAMS	9	63.8	0:07.80	0:13.71 [7]	15.89L	0:37.25	+5
		Tahlia Fenlon		1200m	Overall	(0:13.71)			
8	4	GOLDEN ATHENA	11	64.9	0:08.07	0:13.63 [8]	18.8L	0:37.36	+6
		Nathan Thomas		1000m	Overall	(0:13.63)			

Scratched: Tycoon Baby (#6), Cumin Spinner (#10), Miss Daurian (#11), Jubai Pride (#7)

Report Created: Sun 30 June 2024 15:33 GMT+10 (Note: Timing is based on position data)

[] Ranking at each section and finish .:-..- No data available at this section

No data available

NA

SCN Saddle cloth number
DNF Did not finish
DNT Did not track





Horse/Jockey Name	Track Tale	
Final Rank	1	
Fastest Section Time (Section)	0:07.81 (Overall)	
Top Speed [km/h] (Section)	68.4 (1200m)	
Race State	Finished	



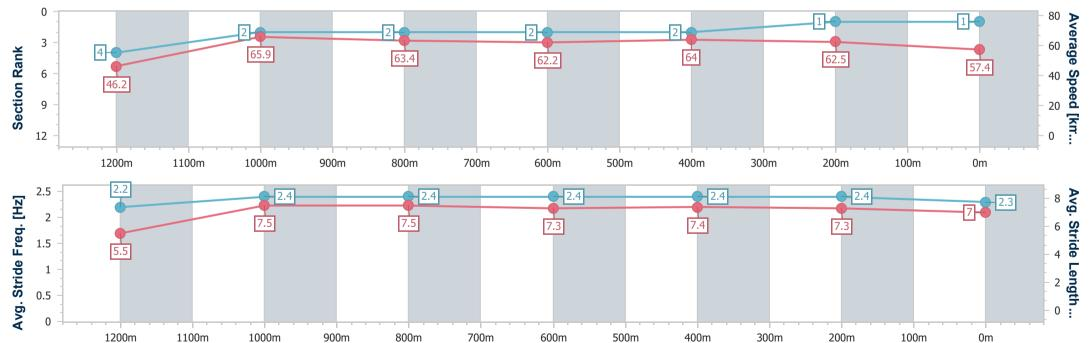
Race 8: BELROMA PARK Fillies and Mares BENCHMARK 70 Handicap - 1300m



Track Rating: Soft 7, Weather: Overcast, Rail Position: +0.5m



Section	Overall	1200m	1000m	800m	600m	400m	200m
Section Times	1:17.08 [1] (0:07.81)	1:09.27 [4] (0:10.88)	0:58.39 [2] (0:11.24)	0:47.15 [2] (0:11.79)	0:35.36 [2] (0:11.28)	0:24.08 [2] (0:11.53)	0:12.55 [1] (0:12.55)
Average Speed [km/h]	46.2	65.9	63.4	62.2	64.0	62.5	57.4
Top Speed [km/h]	63.7	68.4	66.3	63.7	65.3	63.8	61.0
Avg. Dist. to Rail [m]	3.3	2.4	2.3	2.5	3.4	4.0	7.0
Avg. Stride Freq. [Hz]	2.2	2.4	2.4	2.4	2.4	2.4	2.3
Avg. Stride Length [m]	5.5	7.5	7.5	7.3	7.4	7.3	7.0



Report Created: Sun 30 June 2024 15:33 GMT+10

[] Ranking at each section and finish

-:--- No data available at this section

NA No data available



Page 3/10



# Horse/Jockey Name Another Dimension Final Rank 2 Fastest Section Time (Section) Top Speed [km/h] (Section) Race State Another Dimension 6.04 (1000m) Finished



#### **Rockhampton QLD Professional**

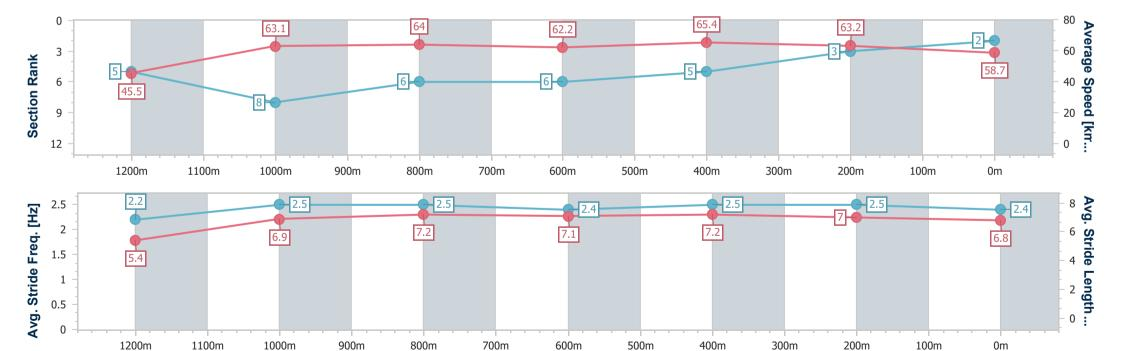
Race 8: BELROMA PARK Fillies and Mares BENCHMARK 70 Handicap - 1300m



30 June 2024 - 15:16

Track Rating: Soft 7, Weather: Overcast, Rail Position: +0.5m

Section	Overall	1200m	1000m	800m	600m	400m	200m
Section Times	1:17.17 [2] (0:08.03)	1:09.14 [5] (0:11.42)	0:57.72 [8] (0:11.26)	0:46.46 [6] (0:11.78)	0:34.68 [6] (0:11.04)	0:23.64 [5] (0:11.38)	0:12.26 [3] (0:12.26)
Average Speed [km/h]	45.5	63.1	64.0	62.2	65.4	63.2	58.7
Top Speed [km/h]	58.8	65.7	66.4	63.0	66.2	65.3	61.0
Avg. Dist. to Rail [m]	6.5	0.6	0.7	2.2	3.1	3.7	4.1
Avg. Stride Freq. [Hz]	2.2	2.5	2.5	2.4	2.5	2.5	2.4
Avg. Stride Length [m]	5.4	6.9	7.2	7.1	7.2	7.0	6.8



Report Created: Sun 30 June 2024 15:33 GMT+10

[] Ranking at each section and finish

-:--- No data available at this section

NA No data available



Page 4/10



# Horse/Jockey Name Spring Valley Final Rank 3 Fastest Section Time (Section) 0:08.08 (Overall) Top Speed [km/h] (Section) 65.1 (1000m) Race State Finished



#### Rockhampton QLD Professional

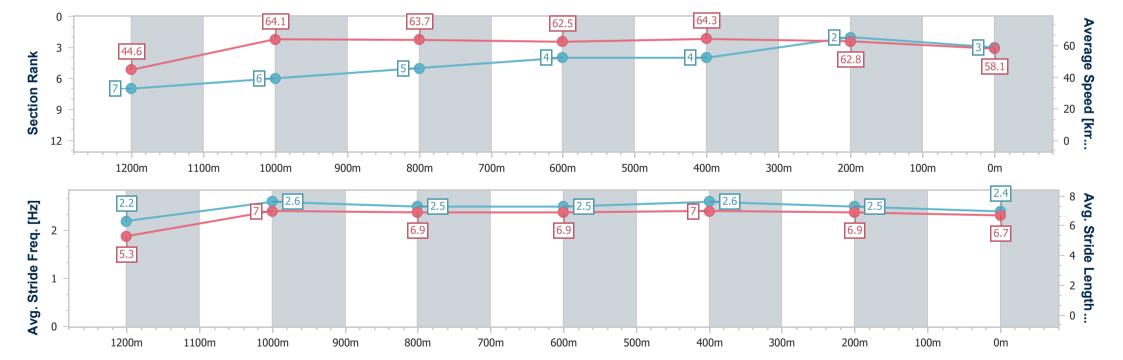
Race 8: BELROMA PARK Fillies and Mares BENCHMARK 70 Handicap - 1300m



30 June 2024 - 15:16

Track Rating: Soft 7, Weather: Overcast, Rail Position: +0.5m

Section	Overall	1200m	1000m	800m	600m	400m	200m
Section Times	1:17.24 [3] (0:08.08)	1:09.16 [7] (0:11.22)	0:57.94 [6] (0:11.22)	0:46.72 [5] (0:11.61)	0:35.11 [4] (0:11.24)	0:23.87 [4] (0:11.47)	0:12.40 [2] (0:12.40)
Average Speed [km/h]	44.6	64.1	63.7	62.5	64.3	62.8	58.1
Top Speed [km/h]	62.5	65.1	65.1	63.1	65.0	64.9	60.5
Avg. Dist. to Rail [m]	3.8	1.0	1.2	1.4	5.1	4.3	5.1
Avg. Stride Freq. [Hz]	2.2	2.6	2.5	2.5	2.6	2.5	2.4
Avg. Stride Length [m]	5.3	7.0	6.9	6.9	7.0	6.9	6.7



Report Created: Sun 30 June 2024 15:33 GMT+10

[] Ranking at each section and finish

-:--- No data available at this section

NA No data available



Page 5/10



Horse/Jockey Name	Finesse Tess
Final Rank	4
Fastest Section Time (Section)	0:07.70 (Overall)
Top Speed [km/h] (Section)	66.6 (1200m)
Race State	Finished



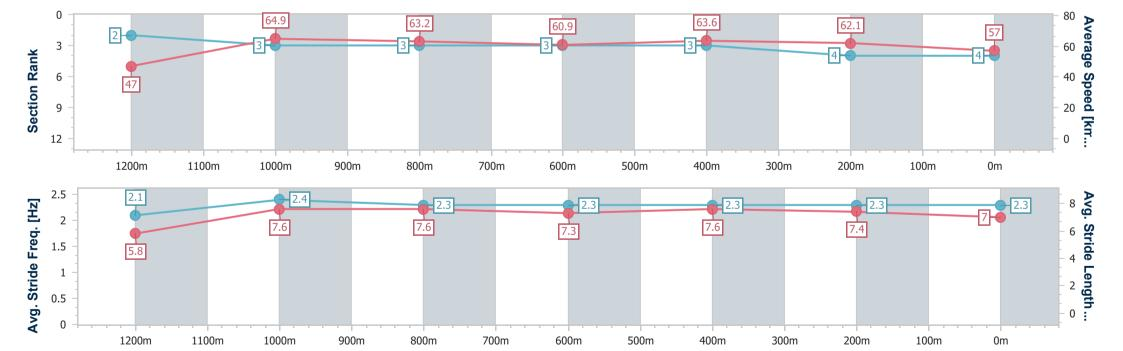
Race 8: BELROMA PARK Fillies and Mares BENCHMARK 70 Handicap - 1300m



30 June 2024 - 15:16

Track Rating: Soft 7, Weather: Overcast, Rail Position: +0.5m

Section	Overall	1200m	1000m	800m	600m	400m	200m
Section Times	1:17.58 [4] (0:07.70)	1:09.88 [2] (0:11.12)	0:58.76 [3] (0:11.35)	0:47.41 [3] (0:11.85)	0:35.56 [3] (0:11.34)	0:24.22 [3] (0:11.59)	0:12.63 [4] (0:12.63)
Average Speed [km/h]	47.0	64.9	63.2	60.9	63.6	62.1	57.0
Top Speed [km/h]	62.6	66.6	65.9	61.7	65.0	64.0	59.6
Avg. Dist. to Rail [m]	7.9	0.6	0.3	0.5	2.8	4.1	6.2
Avg. Stride Freq. [Hz]	2.1	2.4	2.3	2.3	2.3	2.3	2.3
Avg. Stride Length [m]	5.8	7.6	7.6	7.3	7.6	7.4	7.0



Report Created: Sun 30 June 2024 15:33 GMT+10

[] Ranking at each section and finish

-:--- No data available at this section

NA No data available



Page 6/10



Horse/Jockey Name	Harbelle
Final Rank	5
Fastest Section Time (Section)	0:08.16 (Overall)
Top Speed [km/h] (Section)	66.3 (1200m)
Race State	Finished



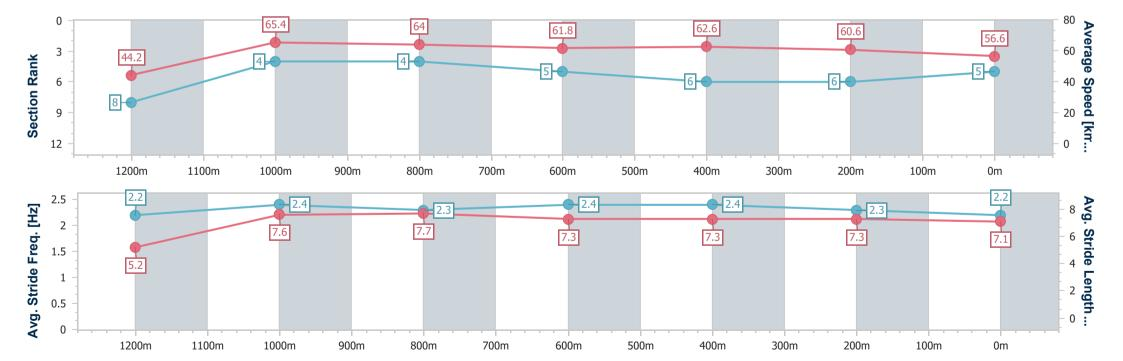
Race 8: BELROMA PARK Fillies and Mares BENCHMARK 70 Handicap - 1300m



30 June 2024 - 15:16

Track Rating: Soft 7, Weather: Overcast, Rail Position: +0.5m

Section	Overall	1200m	1000m	800m	600m	400m	200m
Section Times	1:18.29 [5] (0:08.16)	1:10.13 [8] (0:10.99)	0:59.14 [4] (0:11.16)	0:47.98 [4] (0:11.85)	0:36.13 [5] (0:11.53)	0:24.60 [6] (0:11.88)	0:12.72 [6] (0:12.72)
Average Speed [km/h]	44.2	65.4	64.0	61.8	62.6	60.6	56.6
Top Speed [km/h]	62.8	66.3	66.2	63.8	63.5	62.2	58.9
Avg. Dist. to Rail [m]	4.7	1.5	1.5	2.2	5.4	6.0	6.5
Avg. Stride Freq. [Hz]	2.2	2.4	2.3	2.4	2.4	2.3	2.2
Avg. Stride Length [m]	5.2	7.6	7.7	7.3	7.3	7.3	7.1



Report Created: Sun 30 June 2024 15:33 GMT+10

[] Ranking at each section and finish

-:--- No data available at this section

NA No data available



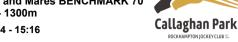
Page 7/10



Horse/Jockey Name	Eyewitness
Final Rank	6
Fastest Section Time (Section)	0:07.65 (Overall)
Top Speed [km/h] (Section)	67.4 (1200m)
Pace State	Finished



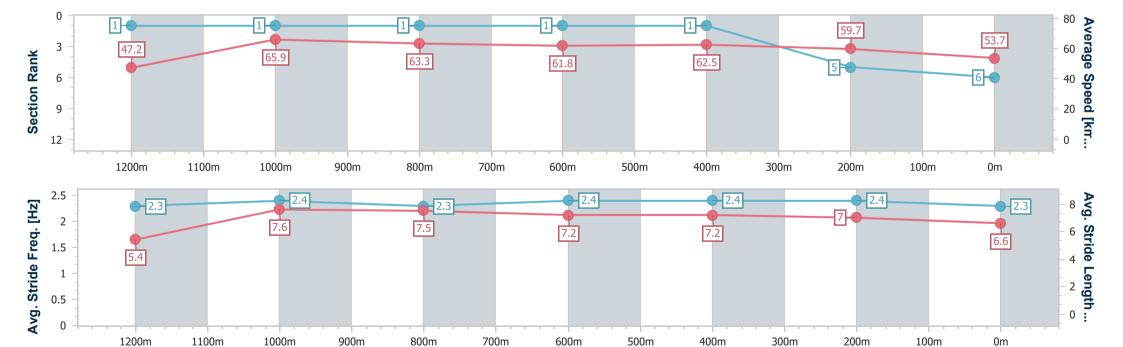
Race 8: BELROMA PARK Fillies and Mares BENCHMARK 70 Handicap - 1300m



30 June 2024 - 15:16

Track Rating: Soft 7, Weather: Overcast, Rail Position: +0.5m

Section	Overall	1200m	1000m	800m	600m	400m	200m
Section Times	1:18.41 [6] (0:07.65)	1:10.76 [1] (0:10.93)	0:59.83 [1] (0:11.27)	0:48.56 [1] (0:11.56)	0:37.00 [1] (0:11.53)	0:25.47 [1] (0:12.06)	0:13.41 [5] (0:13.41)
Average Speed [km/h]	47.2	65.9	63.3	61.8	62.5	59.7	53.7
Top Speed [km/h]	64.8	67.4	64.9	63.2	64.7	61.8	57.6
Avg. Dist. to Rail [m]	7.0	0.9	1.4	1.1	1.6	2.1	2.3
Avg. Stride Freq. [Hz]	2.3	2.4	2.3	2.4	2.4	2.4	2.3
Avg. Stride Length [m]	5.4	7.6	7.5	7.2	7.2	7.0	6.6



Report Created: Sun 30 June 2024 15:33 GMT+10

[] Ranking at each section and finish

-:--- No data available at this section

NA No data available



Page 8/10

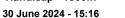


# Horse/Jockey Name Valley Of Dreams Final Rank 7 Fastest Section Time (Section) 0:07.80 (Overall) Top Speed [km/h] (Section) 63.8 (1200m) Race State Finished



#### Rockhampton QLD Professional

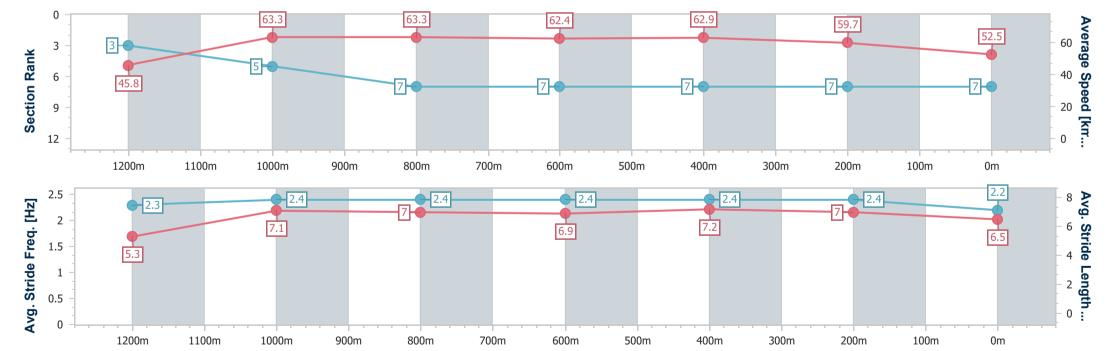
Race 8: BELROMA PARK Fillies and Mares BENCHMARK 70 Handicap - 1300m





Track Rating: Soft 7, Weather: Overcast, Rail Position: +0.5m

	Section	Overall	1200m	1000m	800m	600m	400m	200m
	Section Times	1:19.78 [7] (0:07.80)	1:11.98 [3] (0:11.47)	1:00.51 [5] (0:11.46)	0:49.05 [7] (0:11.80)	0:37.25 [7] (0:11.47)	0:25.78 [7] (0:12.07)	0:13.71 [7] (0:13.71)
Ave	erage Speed [km/h]	45.8	63.3	63.3	62.4	62.9	59.7	52.5
Т	op Speed [km/h]	63.5	63.8	63.8	63.1	63.4	62.1	57.6
Av	g. Dist. to Rail [m]	9.3	1.2	1.1	2.9	5.1	5.9	6.5
Avg	g. Stride Freq. [Hz]	2.3	2.4	2.4	2.4	2.4	2.4	2.2
Avg	g. Stride Length [m]	5.3	7.1	7.0	6.9	7.2	7.0	6.5



Report Created: Sun 30 June 2024 15:33 GMT+10

[] Ranking at each section and finish

-:--- No data available at this section

NA No data available



Page 9/10



Horse/Jockey Name	Golden Athena
Final Rank	8
Fastest Section Time (Section)	0:08.07 (Overall)
Top Speed [km/h] (Section)	64.9 (1000m)
Pace State	Finished



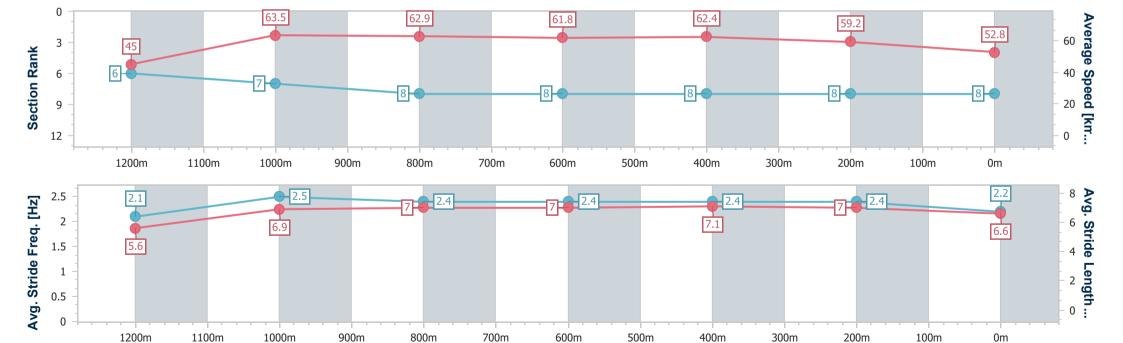
Race 8: BELROMA PARK Fillies and Mares BENCHMARK 70 Handicap - 1300m



30 June 2024 - 15:16

Track Rating: Soft 7, Weather: Overcast, Rail Position: +0.5m

Section	Overall	1200m	1000m	800m	600m	400m	200m
Section Times	1:20.27 [8] (0:08.07)	1:12.20 [6] (0:11.35)	1:00.85 [7] (0:11.49)	0:49.36 [8] (0:12.00)	0:37.36 [8] (0:11.55)	0:25.81 [8] (0:12.18)	0:13.63 [8] (0:13.63)
Average Speed [km/h]	45.0	63.5	62.9	61.8	62.4	59.2	52.8
Top Speed [km/h]	59.9	64.9	64.9	62.7	63.4	61.8	56.9
Avg. Dist. to Rail [m]	10.3	1.8	0.7	3.5	4.8	4.9	4.9
Avg. Stride Freq. [Hz]	2.1	2.5	2.4	2.4	2.4	2.4	2.2
Avg. Stride Length [m]	5.6	6.9	7.0	7.0	7.1	7.0	6.6



Report Created: Sun 30 June 2024 15:33 GMT+10

[] Ranking at each section and finish

-:--- No data available at this section

NA No data available



Page 10/10