



Track Rating: Heavy 8, Weather: Overcast, Rail Position: +0.5m

Secti Field	on Time	S				Overall 1:10.89 (0:12.68)	1000m 0:58.21 (0:10.76)	800m 0:47.45 (0:12.21)	600m 0:35.24 (0:11.63)	400m 0:23.61 (0:11.35)	200m 0:12.26 (0:12.26)		Last 600m 0:35.24	
Rank	TAI	3 Horse/Jockey	Barrier	Top Speed [km/h]	Fastest Section							Margin		Distance Travelled [m]
1	14	FLYING MAPLE	13	66.9	0:10.96	1:10.89 [1]	0:57.88 [6]	0:46.92 [7]	0:34.96 [6]	0:23.61 [1]	0:12.26 [1]	1:10.89	0:34.96	
		Ron Stewart		1000m	1000m	(0:13.01)	(0:10.96)	(0:11.96)	(0:11.35)	(0:11.35)	(0:12.26)			
2	6	MONDAY CHOICE	10	68.4	0:10.80	1:11.24 [2]	0:58.54 [2]	0:47.74 [2]	0:35.44 [2]	0:23.86 [3]	0:12.36 [2]	2.04L	0:35.44	+1
		Warwick Satherley		1000m	1000m	(0:12.70)	(0:10.80)	(0:12.30)	(0:11.58)	(0:11.50)	(0:12.36)			
3	7	RIP UP RUBY	1	69.1	0:10.87	1:11.43 [3]	0:58.37 [8]	0:47.50 [6]	0:35.38 [7]	0:23.90 [5]	0:12.52 [3]	3.15L	0:35.38	-5
		Ryan Wiggins		1000m	1000m	(0:13.06)	(0:10.87)	(0:12.12)	(0:11.48)	(0:11.38)	(0:12.52)			
4	11	OUR BERLINETTA	6	69.3	0:11.00	1:11.69 [4]	0:58.92 [4]	0:47.92 [4]	0:35.81 [4]	0:24.24 [4]	0:12.61 [5]	4.67L	0:35.81	-5
		Melea Castle		1000m	1000m	(0:12.77)	(0:11.00)	(0:12.11)	(0:11.57)	(0:11.63)	(0:12.61)			
5	10	BIKER	12	67.4	0:11.16	1:11.84 [5]	0:58.50 [10]	0:47.34 [10]	0:35.55 [10]	0:24.20 [7]	0:12.57 [6]	5.56L	0:35.55	+6
		Samantha Collett		1000m	1000m	(0:13.34)	(0:11.16)	(0:11.79)	(0:11.35)	(0:11.63)	(0:12.57)			
6	2	PHANTOM FLIGHT	14	68.1	0:10.95	1:11.89 [6]	0:58.28 [11]	0:47.33 [12]	0:35.43 [12]	0:24.01 [10]	0:12.43 [8]	5.85L	0:35.43	+3
		Tahlia Fenlon		1000m	1000m	(0:13.61)	(0:10.95)	(0:11.90)	(0:11.42)	(0:11.58)	(0:12.43)			
7	1	BUTE MOVES	8	67.3	0:10.87	1:11.89 [7]	0:58.24 [12]	0:47.37 [11]	0:35.49 [11]	0:23.44 [12]	0:12.19 [10]	5.87L	0:35.49	-4
		Cody Collis		1000m	1000m	(0:13.65)	(0:10.87)	(0:11.88)	(0:12.05)	(0:11.25)	(0:12.19)			
8	9	VINROSA	5	68.4	0:11.09	1:11.99 [8]	0:58.98 [6]	0:47.89 [8]	0:35.75 [9]	0:24.27 [8]	0:12.57 [7]	6.44L	0:35.75	+2
		Karl Zechner		1000m	1000m	(0:13.01)	(0:11.09)	(0:12.14)	(0:11.48)	(0:11.70)	(0:12.57)			
9	5	STEP TO SUCCESS	7	69.4	0:10.76	1:12.07 [9]	0:59.39 [1]	0:48.63 [1]	0:36.42 [1]	0:24.78 [2]	0:13.15 [4]	6.96L	0:36.42	-2
		Justin Stanley		1000m	1000m	(0:12.68)	(0:10.76)	(0:12.21)	(0:11.64)	(0:11.63)	(0:13.15)			
10	12	RIVERVIEW RED	4	66.8	0:11.09	1:12.49 [10]	0:59.36 [9]	0:48.27 [9]	0:36.29 [8]	0:24.55 [11]	0:12.82 [9]	9.39L	0:36.29	-3
		Tasha Chambers		Overall	1000m	(0:13.13)	(0:11.09)	(0:11.98)	(0:11.74)	(0:11.73)	(0:12.82)			

Scratched: King Ale (#13), Silverado Miss (#4)

Report Created: Sun 30 June 2024 12:30 GMT+10 (Note: Timing is based on position data)

- [] Ranking at each section and finish
- -:--- No data available at this section

NA No data available

SCN Saddle cloth number

DNF Did not finish

DNT Did not track



Page 1/14





Track Rating: Heavy 8, Weather: Overcast, Rail Position: +0.5m

Section Field Times						Overall 1:10.89 (0:12.68)	1000m 0:58.21 (0:10.76)	800m 0:47.45 (0:12.21)	600m 0:35.24 (0:11.63)	400m 0:23.61 (0:11.35)	200m 0:12.26 (0:12.26)	Last 600m 0:35.24		
Rank	TAB	B Horse/Jockey	Barrier	Top Speed [km/h]	Fastest Section							Margin		Distance Travelled [m]
11	8	AGNES WATERS	11	67.4	0:11.07	1:13.43 [11]	1:00.61 [5]	0:49.54 [5]	0:37.50 [5]	0:25.71 [9]	0:13.58 [12]	14.95L	0:37.50	-2
		Chris McIver		1000m	1000m	(0:12.82)	(0:11.07)	(0:12.04)	(0:11.79)	(0:12.13)	(0:13.58)			
12	3	MAHTIKKAINSTINCT	3	68.6	0:10.91	1:13.91 [12]	1:01.20 [3]	0:50.29 [3]	0:38.10 [3]	0:26.29 [6]	0:14.11 [11]	17.76L	0:38.10	-3
		Corey Bayliss		1000m	1000m	(0:12.71)	(0:10.91)	(0:12.19)	(0:11.81)	(0:12.18)	(0:14.11)			

Scratched: King Ale (#13), Silverado Miss (#4)

Report Created: Sun 30 June 2024 12:30 GMT+10 (Note: Timing is based on position data)

- [] Ranking at each section and finish
- -:--- No data available at this section

NA No data available

SCN Saddle cloth number DNF Did not finish

DNT Did not track



Page 2/14

Hor	
Fina	al
Fas	te
Тор	5
Rac	e

lorse/Jockey Name inal Rank	Flying Maple	
astest Section Time (Section)	0:10.96 (1000m)	U
op Speed [km/h] (Section)	66.9 (1000m)	RACING
ace State	Finished	QUEENSLAND



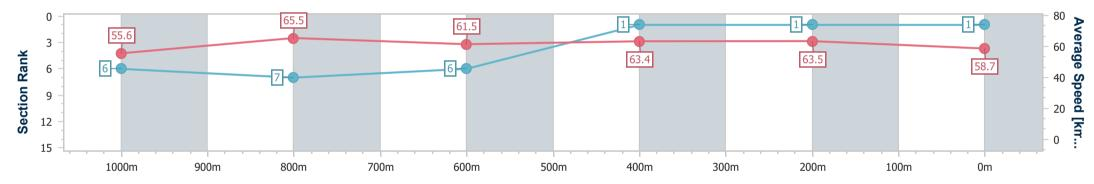
Page 3/14

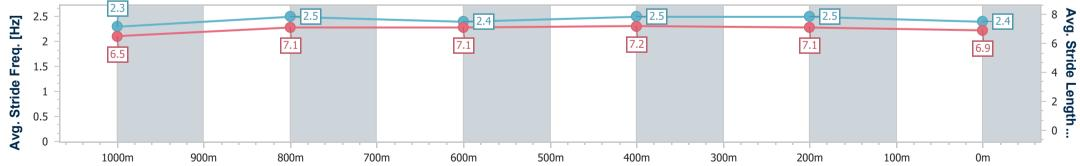
TRIPLESDATA

Track Rating: Heavy 8, Weather: Overcast, Rail Position: +0.5m

data processed by

Section	Overall	1000m	800m	600m	400m	200m				
Section Times	1:10.89 [1] (0:13.01)	0:57.88 [6] (0:10.96)	0:46.92 [7] (0:11.96)	0:34.96 [6] (0:11.35)	0:23.61 [1] (0:11.35)	0:12.26 [1] (0:12.26)				
Average Speed [km/h]	55.6	65.5	61.5	63.4	63.5	58.7				
Top Speed [km/h]	65.8	66.9	63.3	65.0	64.9	63.4				
Avg. Dist. to Rail [m]	8.1	0.9	2.7	4.3	4.9	6.5				
Avg. Stride Freq. [Hz]	2.3	2.5	2.4	2.5	2.5	2.4				
Avg. Stride Length [m]	6.5	7.1	7.1	7.2	7.1	6.9				





Report Created: Sun 30 June 2024 12:30 GMT+10

[] Ranking at each section and finish

-:--- No data available at this section

T

Horse/Jockey Name	Monday Choice	
Final Rank	2	
Fastest Section Time (Section)	0:10.80 (1000m)	Ũ
Top Speed [km/h] (Section)	68.4 (1000m)	RACING
Race State	Finished	QUEENSLAND



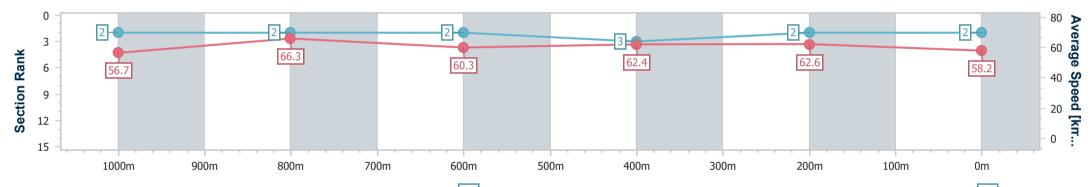
Page 4/14

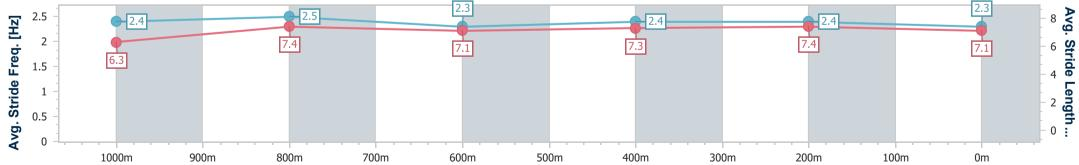
TRIPLESDATA

Track Rating: Heavy 8, Weather: Overcast, Rail Position: +0.5m

data processed by

Section	Overall	1000m	800m	600m	400m	200m				
Section Times	1:11.24 [2] (0:12.70)	0:58.54 [2] (0:10.80)	0:47.74 [2] (0:12.30)	0:35.44 [2] (0:11.58)	0:23.86 [3] (0:11.50)	0:12.36 [2] (0:12.36)				
Average Speed [km/h]	56.7	66.3	60.3	62.4	62.6	58.2				
Top Speed [km/h]	67.8	68.4	63.1	65.4	65.0	61.0				
Avg. Dist. to Rail [m]	3.0	0.8	3.7	3.5	3.8	3.8				
Avg. Stride Freq. [Hz]	2.4	2.5	2.3	2.4	2.4	2.3				
Avg. Stride Length [m]	6.3	7.4	7.1	7.3	7.4	7.1				





Report Created: Sun 30 June 2024 12:30 GMT+10

[] Ranking at each section and finish

-:--- No data available at this section

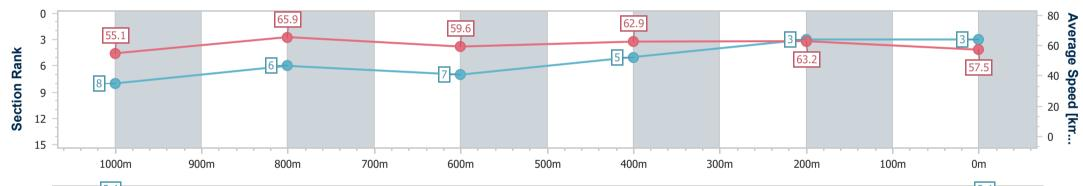
Ho
Fi
Fa
То
Ra
Fa To

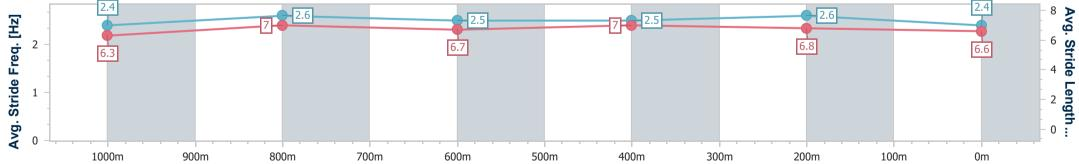
lorse/Jockey Name	Rip Up Ruby	
inal Rank	3	
astest Section Time (Section)	0:10.87 (1000m)	Ũ
op Speed [km/h] (Section)	69.1 (1000m)	RACING
ace State	Finished	QUEENSLAND



Track Rating: Heavy 8, Weather: Overcast, Rail Position: +0.5m

Section	Overall	1000m	800m	600m	400m	200m				
Section Times	1:11.43 [3] (0:13.06)	0:58.37 [8] (0:10.87)	0:47.50 [6] (0:12.12)	0:35.38 [7] (0:11.48)	0:23.90 [5] (0:11.38)	0:12.52 [3] (0:12.52)				
Average Speed [km/h]	55.1	65.9	59.6	62.9	63.2	57.5				
Top Speed [km/h]	68.5	69.1	60.9	65.3	64.8	62.3				
Avg. Dist. to Rail [m]	0.7	1.0	0.6	3.3	5.9	6.5				
Avg. Stride Freq. [Hz]	2.4	2.6	2.5	2.5	2.6	2.4				
Avg. Stride Length [m]	6.3	7.0	6.7	7.0	6.8	6.6				





Report Created: Sun 30 June 2024 12:30 GMT+10

[] Ranking at each section and finish

-:--- No data available at this section

NA No data available



Page 5/14

Horse/Jockey Name	Our Berlinetta		
Final Rank	4		R
Fastest Section Time (Section)	0:11.00 (1000m)	U U	Race 3: GRE
Top Speed [km/h] (Section)	69.3 (1000m)	RACING	
Race State	Finished	QUEENSLAND	Track Rating:



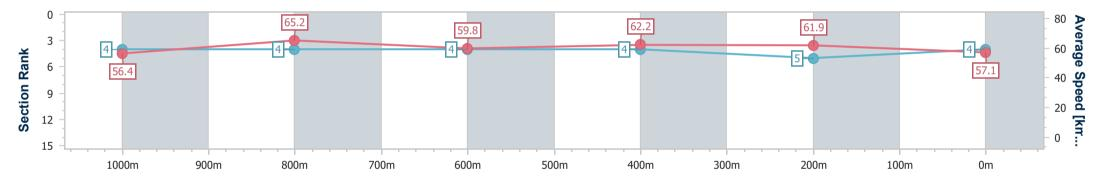
Page 6/14

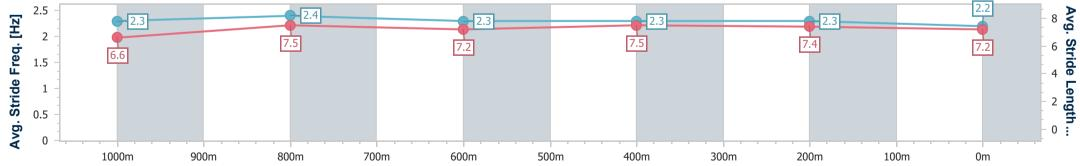
TRIPLESDATA

Track Rating: Heavy 8, Weather: Overcast, Rail Position: +0.5m

data processed by

Section	Overall	1000m	800m	600m	400m	200m			
Section Times	1:11.69 [4] (0:12.77)	0:58.92 [4] (0:11.00)	0:47.92 [4] (0:12.11)	0:35.81 [4] (0:11.57)	0:24.24 [4] (0:11.63)	0:12.61 [5] (0:12.61)			
Average Speed [km/h]	56.4	65.2	59.8	62.2	61.9	57.1			
Top Speed [km/h]	68.7	69.3	61.2	64.4	64.3	59.8			
Avg. Dist. to Rail [m]	3.0	1.0	0.8	3.2	4.9	5.5			
Avg. Stride Freq. [Hz]	2.3	2.4	2.3	2.3	2.3	2.2			
Avg. Stride Length [m]	6.6	7.5	7.2	7.5	7.4	7.2			





Report Created: Sun 30 June 2024 12:30 GMT+10

[] Ranking at each section and finish

-:--- No data available at this section

T

Horse/Jockey Name	Biker	
Final Rank	5	
Fastest Section Time (Section)	0:11.16 (1000m)	Ũ
Top Speed [km/h] (Section)	67.4 (1000m)	RACING
Race State	Finished	QUEENSLAND



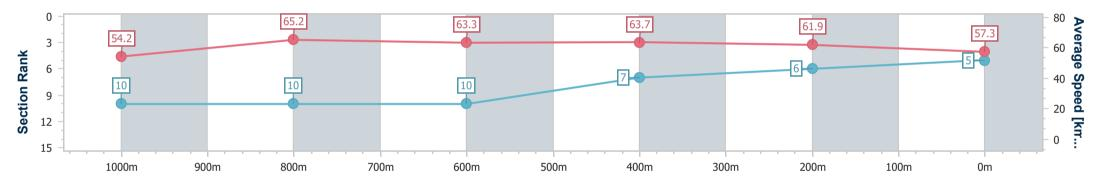
Page 7/14

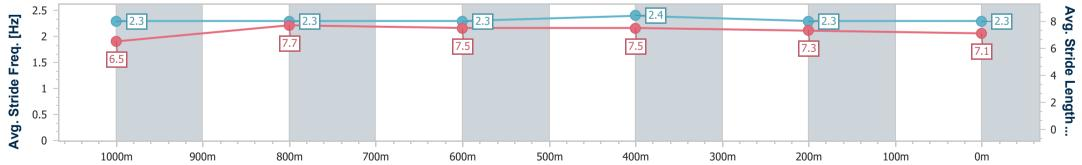
TRIPLESDATA

Track Rating: Heavy 8, Weather: Overcast, Rail Position: +0.5m

data processed by

Section	Overall	1000m	800m	600m	400m	200m			
Section Times	1:11.84 [5] (0:13.34)	0:58.50 [10] (0:11.16)	0:47.34 [10] (0:11.79)	0:35.55 [10] (0:11.35)	0:24.20 [7] (0:11.63)	0:12.57 [6] (0:12.57)			
Average Speed [km/h]	54.2	65.2	63.3	63.7	61.9	57.3			
Top Speed [km/h]	66.0	67.4	65.6	64.9	64.4	59.7			
Avg. Dist. to Rail [m]	8.4	2.3	4.2	8.1	8.9	8.8			
Avg. Stride Freq. [Hz]	2.3	2.3	2.3	2.4	2.3	2.3			
Avg. Stride Length [m]	6.5	7.7	7.5	7.5	7.3	7.1			





Report Created: Sun 30 June 2024 12:30 GMT+10

[] Ranking at each section and finish

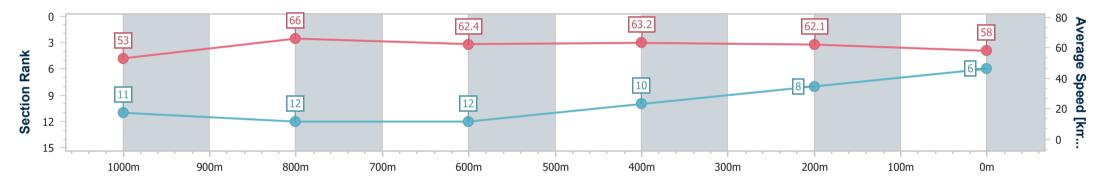
-:--- No data available at this section

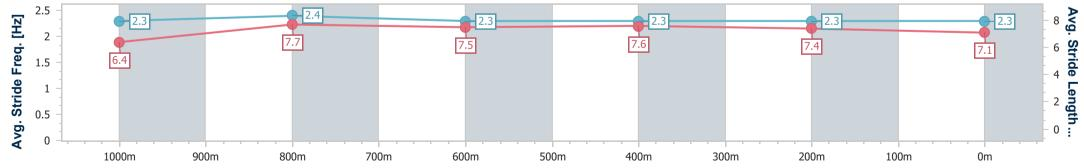
Horse/Jockey Name	Phantom Flight	
Final Rank	6	
Fastest Section Time (Section)	0:10.95 (1000m)	Ũ
Top Speed [km/h] (Section)	68.1 (1000m)	RACING
Race State	Finished	QUEENSLAND



Track Rating: Heavy 8, Weather: Overcast, Rail Position: +0.5m

Section	Overall	1000m	800m	600m	400m	200m				
Section Times	1:11.89 [6] (0:13.61)	0:58.28 [11] (0:10.95)	0:47.33 [12] (0:11.90)	0:35.43 [12] (0:11.42)	0:24.01 [10] (0:11.58)	0:12.43 [8] (0:12.43)				
Average Speed [km/h]	53.0	66.0	62.4	63.2	62.1	58.0				
Top Speed [km/h]	67.4	68.1	65.2	64.8	64.2	60.4				
Avg. Dist. to Rail [m]	6.2	0.9	3.8	6.8	9.7	10.8				
Avg. Stride Freq. [Hz]	2.3	2.4	2.3	2.3	2.3	2.3				
Avg. Stride Length [m]	6.4	7.7	7.5	7.6	7.4	7.1				





Report Created: Sun 30 June 2024 12:30 GMT+10

[] Ranking at each section and finish

-:--- No data available at this section

NA No data available



Page 8/14

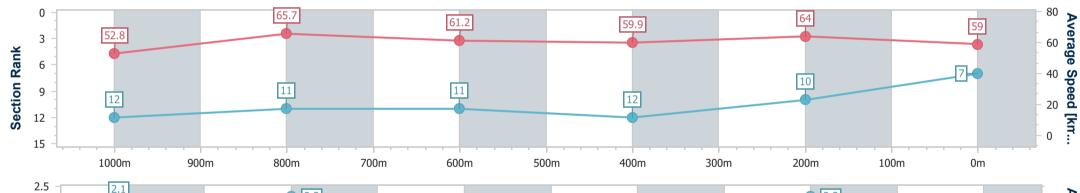
T

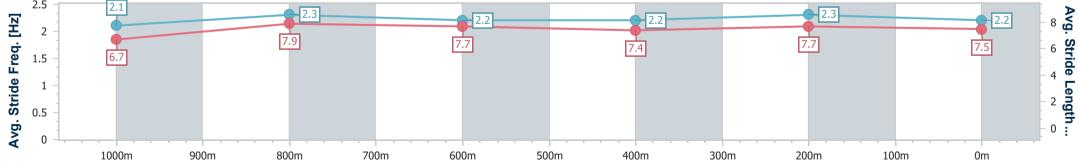
Horse/Jockey Name	Bute Moves	
Final Rank	7	
Fastest Section Time (Section)	0:10.87 (1000m)	Ũ
Top Speed [km/h] (Section)	67.3 (1000m)	RACING
Race State	Finished	QUEENSLAND



Track Rating: Heavy 8, Weather: Overcast, Rail Position: +0.5m

Section	Overall	1000m	800m	600m	400m	200m
Section Times	1:11.89 [7] (0:13.65)	0:58.24 [12] (0:10.87)	0:47.37 [11] (0:11.88)	0:35.49 [11] (0:12.05)	0:23.44 [12] (0:11.25)	0:12.19 [10] (0:12.19)
Average Speed [km/h]	52.8	65.7	61.2	59.9	64.0	59.0
Top Speed [km/h]	65.5	67.3	64.1	64.4	64.9	61.9
Avg. Dist. to Rail [m]	3.7	1.6	1.6	2.3	7.1	11.1
Avg. Stride Freq. [Hz]	2.1	2.3	2.2	2.2	2.3	2.2
Avg. Stride Length [m]	6.7	7.9	7.7	7.4	7.7	7.5





Report Created: Sun 30 June 2024 12:30 GMT+10

[] Ranking at each section and finish

-:--- No data available at this section

NA No data available



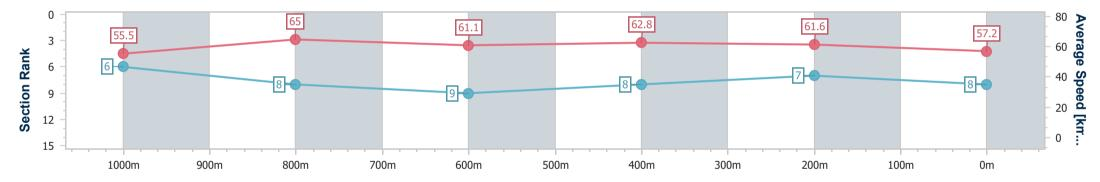
Page 9/14

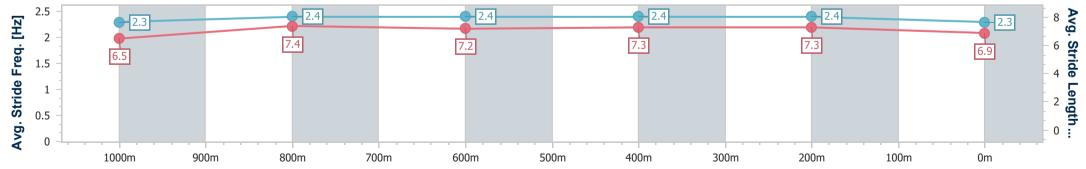
Horse/Jockey Name	Vinrosa	
Final Rank	8	
Fastest Section Time (Section)	0:11.09 (1000m)	Ũ
Top Speed [km/h] (Section)	68.4 (1000m)	RACING
Race State	Finished	QUEENSLAND



Track Rating: Heavy 8, Weather: Overcast, Rail Position: +0.5m

Section	Overall	1000m	800m	600m	400m	200m					
Section Times	1:11.99 [8] (0:13.01)	0:58.98 [6] (0:11.09)	0:47.89 [8] (0:12.14)	0:35.75 [9] (0:11.48)	0:24.27 [8] (0:11.70)	0:12.57 [7] (0:12.57)					
Average Speed [km/h]	55.5	65.0	61.1	62.8	61.6	57.2					
Top Speed [km/h]	68.4	68.4	64.6	64.7	63.6	60.4					
Avg. Dist. to Rail [m]	3.1	0.8	3.3	6.5	6.7	6.1					
Avg. Stride Freq. [Hz]	2.3	2.4	2.4	2.4	2.4	2.3					
Avg. Stride Length [m]	6.5	7.4	7.2	7.3	7.3	6.9					





Report Created: Sun 30 June 2024 12:30 GMT+10

[] Ranking at each section and finish

-:--- No data available at this section

NA No data available



Page 10/14

Horse/Jockey Name	Step To Success	
Final Rank	9	\sim
Fastest Section Time (Section)	0:10.76 (1000m)	Ú
Top Speed [km/h] (Section)	69.4 (1000m)	RACING
Race State	Finished	QUEENSLAND

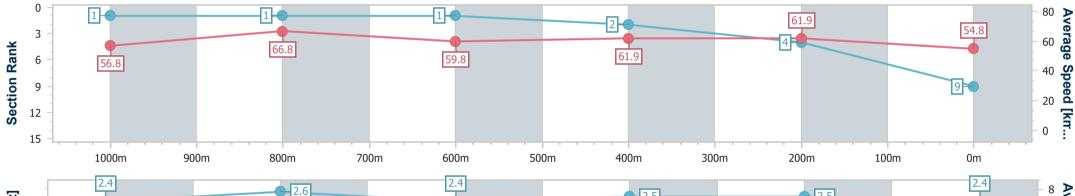


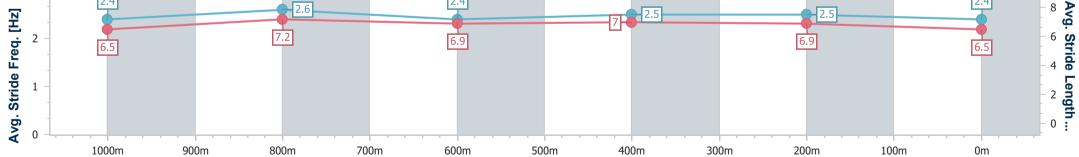
Page 11/14

Track Rating: Heavy 8, Weather: Overcast, Rail Position: +0.5m

data processed by

Section	Overall	1000m	800m	600m	400m	200m				
Section Times	1:12.07 [9] (0:12.68)	0:59.39 [1] (0:10.76)	0:48.63 [1] (0:12.21)	0:36.42 [1] (0:11.64)	0:24.78 [2] (0:11.63)	0:13.15 [4] (0:13.15)				
Average Speed [km/h]	56.8	66.8	59.8	61.9	61.9	54.8				
Top Speed [km/h]	68.9	69.4	63.7	64.3	64.2	59.6				
Avg. Dist. to Rail [m]	4.1	0.6	1.9	2.6	2.5	2.8				
Avg. Stride Freq. [Hz]	2.4	2.6	2.4	2.5	2.5	2.4				
Avg. Stride Length [m]	6.5	7.2	6.9	7.0	6.9	6.5				





Report Created: Sun 30 June 2024 12:30 GMT+10

[] Ranking at each section and finish

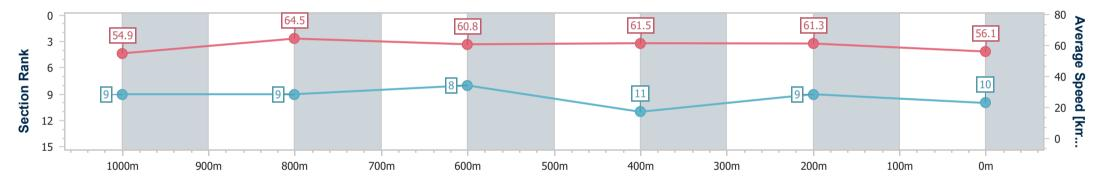
-:--- No data available at this section

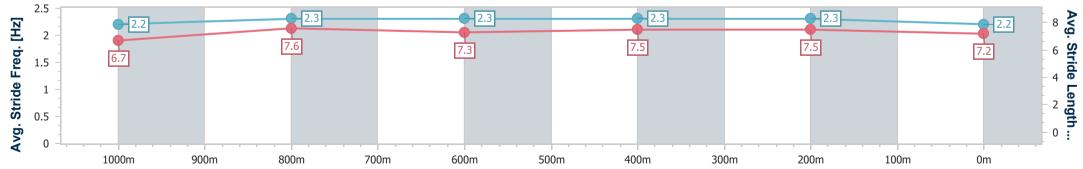
Horse/Jockey Name	Riverview Red	
Final Rank	10	
Fastest Section Time (Section)	0:11.09 (1000m)	Ũ
Top Speed [km/h] (Section)	66.8 (Overall)	RACING
Race State	Finished	QUEENSLAND



Track Rating: Heavy 8, Weather: Overcast, Rail Position: +0.5m

Section	Overall	1000m	800m	600m	400m	200m				
Section Times	1:12.49 [10] (0:13.13)	0:59.36 [9] (0:11.09)	0:48.27 [9] (0:11.98)	0:36.29 [8] (0:11.74)	0:24.55 [11] (0:11.73)	0:12.82 [9] (0:12.82)				
Average Speed [km/h]	54.9	64.5	60.8	61.5	61.3	56.1				
Top Speed [km/h]	66.8	66.7	62.4	62.8	62.1	59.9				
Avg. Dist. to Rail [m]	1.7	0.8	1.4	3.5	4.7	5.3				
Avg. Stride Freq. [Hz]	2.2	2.3	2.3	2.3	2.3	2.2				
Avg. Stride Length [m]	6.7	7.6	7.3	7.5	7.5	7.2				





Report Created: Sun 30 June 2024 12:30 GMT+10

[] Ranking at each section and finish

-:--- No data available at this section

NA No data available



Page 12/14

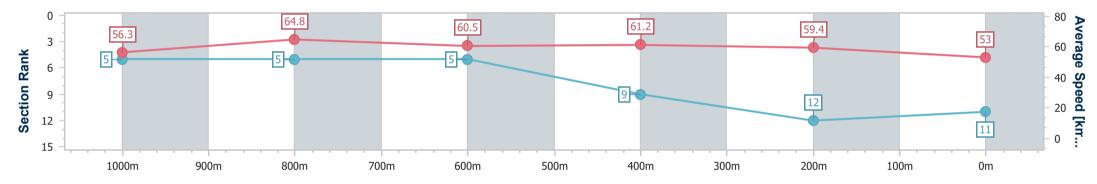
Horse/Jockey Name
Final Rank
Fastest Section Time (Section
Top Speed [km/h] (Section)
Race State

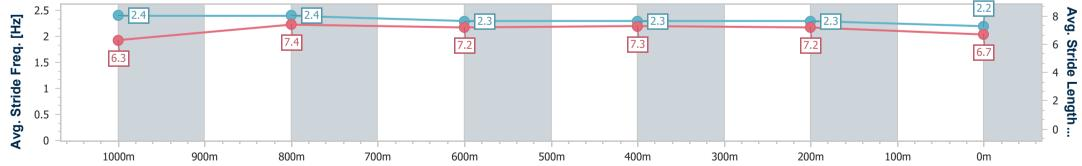
orse/Jockey Name	Agnes Waters	
nal Rank	11	
stest Section Time (Section)	0:11.07 (1000m)	Ũ
p Speed [km/h] (Section)	67.4 (1000m)	RACING
ce State	Finished	QUEENSLAND



Track Rating: Heavy 8, Weather: Overcast, Rail Position: +0.5m

Section	Overall	1000m	800m	600m	400m	200m
Section Times	1:13.43 [11] (0:12.82)	1:00.61 [5] (0:11.07)	0:49.54 [5] (0:12.04)	0:37.50 [5] (0:11.79)	0:25.71 [9] (0:12.13)	0:13.58 [12] (0:13.58)
Average Speed [km/h]	56.3	64.8	60.5	61.2	59.4	53.0
Top Speed [km/h]	67.0	67.4	63.0	62.5	61.1	58.2
Avg. Dist. to Rail [m]	6.7	0.9	1.6	5.0	5.0	4.7
Avg. Stride Freq. [Hz]	2.4	2.4	2.3	2.3	2.3	2.2
Avg. Stride Length [m]	6.3	7.4	7.2	7.3	7.2	6.7





Report Created: Sun 30 June 2024 12:30 GMT+10

[] Ranking at each section and finish

-:--- No data available at this section

NA No data available



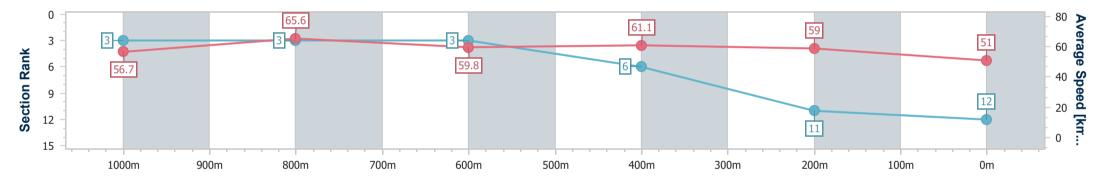
Page 13/14

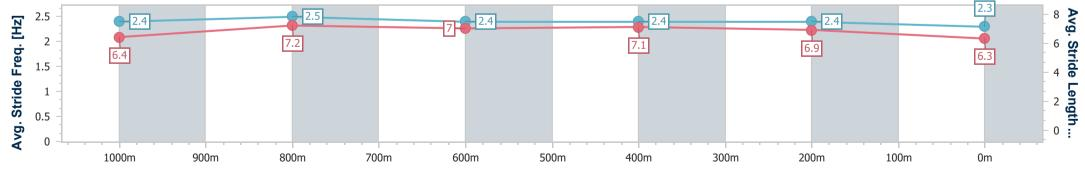
Horse/Jockey Name	Mahtikkainstinct	
Final Rank	12	
Fastest Section Time (Section)	0:10.91 (1000m)	Ũ
Top Speed [km/h] (Section)	68.6 (1000m)	RACING
Race State	Finished	QUEENSLAND



Track Rating: Heavy 8, Weather: Overcast, Rail Position: +0.5m

Section	Overall	1000m	800m	600m	400m	200m				
Section Times	1:13.91 [12] (0:12.71)	1:01.20 [3] (0:10.91)	0:50.29 [3] (0:12.19)	0:38.10 [3] (0:11.81)	0:26.29 [6] (0:12.18)	0:14.11 [11] (0:14.11)				
Average Speed [km/h]	56.7	65.6	59.8	61.1	59.0	51.0				
Top Speed [km/h]	68.0	68.6	61.9	62.9	62.5	57.0				
Avg. Dist. to Rail [m]	1.4	1.1	1.7	3.0	2.6	3.3				
Avg. Stride Freq. [Hz]	2.4	2.5	2.4	2.4	2.4	2.3				
Avg. Stride Length [m]	6.4	7.2	7.0	7.1	6.9	6.3				





Report Created: Sun 30 June 2024 12:30 GMT+10

[] Ranking at each section and finish

-:--- No data available at this section

NA No data available



Page 14/14