

Race 2: ROCKY SIGHT AND SOUND Maiden Handicap - 1400m

30 June 2024 - 11:31



Track Rating: Heavy 8, Weather: Overcast, Rail Position: +0.5m

Secti Field		S				Overall 1:23.57 (0:12.79)	1200m 1:10.78 (0:11.15)	1000m 0:59.63 (0:11.98)	800m 0:47.65 (0:12.46)	600m 0:35.19 (0:11.44)	400m 0:23.75 (0:11.47)	Last 600m 0:35.19	
Rank	TAI	3 Horse/Jockey	Barrier	Top Speed [km/h]	Fastest Section								Distance Travelled [m]
1	3	CITY PLAYBOY	10	67.1	0:11.21	1:23.57 [1]	1:10.72 [2]	0:59.51 [2]	0:47.51 [2]	0:35.19 [1]	0:23.75 [1]	0:35.19	
		Justin Huxtable		Overall	1200m	(0:12.85)	(0:11.21)	(0:12.00)	(0:12.32)	(0:11.44)	(0:11.47)		
2	4	HOLY CROWN	7	65.2	0:11.30	1:24.00 [2]	1:11.03 [3]	0:59.73 [3]	0:47.81 [3]	0:35.34 [4]	0:23.88 [3]	0:35.34	+1
		Warwick Satherley		1200m	1200m	(0:12.97)	(0:11.30)	(0:11.92)	(0:12.47)	(0:11.46)	(0:11.46)		
3	6	GREEN PARK	5	67.1	0:11.27	1:24.07 [3]	1:10.97 [4]	0:59.70 [5]	0:47.85 [4]	0:35.36 [5]	0:23.90 [4]	0:35.36	+5
		Tasha Chambers		1200m	1200m	(0:13.10)	(0:11.27)	(0:11.85)	(0:12.49)	(0:11.46)	(0:11.42)		
4	10	SUPER ROOSTER	2	64.6	0:11.26	1:24.12 [4]	1:10.91 [6]	0:59.65 [6]	0:47.60 [7]	0:35.17 [8]	0:23.70 [7]	0:35.17	+2
		Tahlia Fenlon		1200m	1200m	(0:13.21)	(0:11.26)	(0:12.05)	(0:12.43)	(0:11.47)	(0:11.43)		
5	5	JUKE BOX JIMMY	8	66.0	0:11.29	1:24.45 [5]	1:10.73 [10]	0:59.44 [10]	0:47.74 [10]	0:35.37 [10]	0:23.96 [9]	0:35.37	-4
		Cody Collis		400m	1200m	(0:13.72)	(0:11.29)	(0:11.70)	(0:12.37)	(0:11.41)	(0:11.42)		
6	2	SPIRIT OF HEATH	6	64.7	0:11.25	1:24.51 [6]	1:11.06 [8]	0:59.81 [8]	0:47.84 [8]	0:35.63 [6]	0:24.27 [5]	0:35.63	+3
		Ryan Wiggins		400m	1200m	(0:13.45)	(0:11.25)	(0:11.97)	(0:12.21)	(0:11.36)	(0:11.51)		
7	1	DAWSON DROVER	3	65.0	0:11.16	1:24.89 [7]	1:11.46 [7]	1:00.30 [7]	0:48.42 [6]	0:36.01 [7]	0:24.37 [10]	0:36.01	-4
		Ashley Butler		1200m	1200m	(0:13.43)	(0:11.16)	(0:11.88)	(0:12.41)	(0:11.64)	(0:11.82)		
8	8	KLONDIKE STRIKE	4	65.6	0:11.15	1:25.04 [8]	1:12.25 [1]	1:01.10 [1]	0:49.12 [1]	0:36.64 [2]	0:25.05 [2]	0:36.64	-3
		Justin Stanley		1200m	1200m	(0:12.79)	(0:11.15)	(0:11.98)	(0:12.48)	(0:11.59)	(0:11.75)		
9	9	QUEENBEEL	1	65.1	0:11.18	1:25.25 [9]	1:12.11 [5]	1:00.93 [4]	0:49.01 [5]	0:36.67 [3]	0:25.00 [6]	0:36.67	-3
		Samantha Collett		1200m	1200m	(0:13.14)	(0:11.18)	(0:11.92)	(0:12.34)	(0:11.67)	(0:11.85)		
10	7	ATLANTIC LACE	9	65.2	0:11.19	1:26.55 [10]	1:12.84 [9]	1:01.65 [9]	0:49.85 [9]	0:37.49 [9]	0:26.08 [8]	0:37.49	+4
		Brendon Newport		1200m	1200m	(0:13.71)	(0:11.19)	(0:11.80)	(0:12.36)	(0:11.41)	(0:11.91)		

Report Created: Sun 30 June 2024 11:43 GMT+10 (Note: Timing is based on position data)

- [] Ranking at each section and finish
- -:--- No data available at this section

NA No data available

SCN Saddle cloth number DNF Did not finish

DNT Did not track



Page 1/12



Race 2: ROCKY SIGHT AND SOUND Maiden Handicap - 1400m

30 June 2024 - 11:31



Track Rating: Heavy 8, Weather: Overcast, Rail Position: +0.5m

Section Field		S				200m 0:12.28 (0:12.28)			Last 600m 0:35.19	
Rank	TA	B Horse/Jockey	Barrier	Top Speed [km/h]	Fastest Section		Margin			Distance Travelled [m]
1	3	CITY PLAYBOY	10	67.1	0:11.21	0:12.28 [1]	1:23.57		0:35.19	
		Justin Huxtable		Overall	1200m	(0:12.28)				
2	4	HOLY CROWN	7	65.2	0:11.30	0:12.42 [2]	2.53L		0:35.34	+1
		Warwick Satherley		1200m	1200m	(0:12.42)				
3	6	GREEN PARK	5	67.1	0:11.27	0:12.48 [3]	2.99L		0:35.36	+5
		Tasha Chambers		1200m	1200m	(0:12.48)				
4	10	SUPER ROOSTER	2	64.6	0:11.26	0:12.27 [6]	3.27L		0:35.17	+2
		Tahlia Fenlon		1200m	1200m	(0:12.27)				
5	5	JUKE BOX JIMMY	8	66.0	0:11.29	0:12.54 [7]	5.18L		0:35.37	-4
		Cody Collis		400m	1200m	(0:12.54)				
6	2	••••••	6	64.7	0:11.25	0:12.76 [5]	5.54L		0:35.63	+3
		Ryan Wiggins		400m	1200m	(0:12.76)				
7	1	DAWSON DROVER	3	65.0	0:11.16	0:12.55 [9]	7.77L		0:36.01	-4
		Ashley Butler		1200m	1200m	(0:12.55)				
8	8	KLONDIKE STRIKE	4	65.6	0:11.15	0:13.30 [4]	8.65L		0:36.64	-3
		Justin Stanley		1200m	1200m	(0:13.30)				
9	9	QUEENBEEL	1	65.1	0:11.18	0:13.15 [8]	9.91L		0:36.67	-3
		Samantha Collett		1200m	1200m	(0:13.15)				
10	7	ATLANTIC LACE	9	65.2	0:11.19	0:14.17 [10]	17.53L		0:37.49	+4
		Brendon Newport		1200m	1200m	(0:14.17)				

Report Created: Sun 30 June 2024 11:43 GMT+10 (Note: Timing is based on position data)

- [] Ranking at each section and finish
- -:--.-- No data available at this section

NA No data available

SCN Saddle cloth number DNF Did not finish

DNT Did not track



Page 2/12

	Horse/Jockey Name	City Playboy		
	Final Rank	1	\sim	Rockhampton QLD Profes
	Fastest Section Time (Section)	0:11.21 (1200m)		Race 2: ROCKY SIGHT AND SOUND Maide
	Top Speed [km/h] (Section)	67.1 (Overall)	RACING	30 June 2024 - 11:31
	Race State	Finished	QUEENSLAND	Track Rating: Heavy 8, Weather: Overcast, F

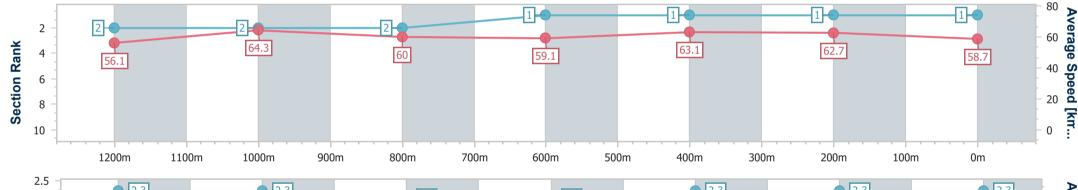
mpton QLD Professional

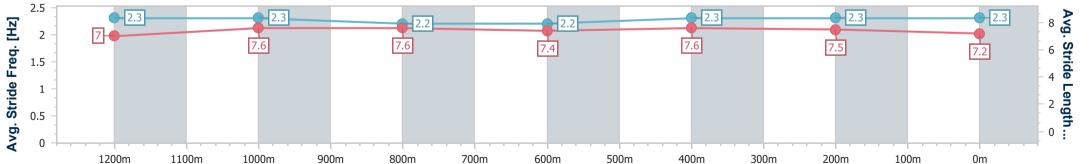
AND SOUND Maiden Handicap - 1400m



Weather: Overcast, Rail Position: +0.5m

Section	Overall	1200m	1000m	800m	600m	400m	200m
Section Times	1:23.57 [1] (0:12.85)	1:10.72 [2] (0:11.21)	0:59.51 [2] (0:12.00)	0:47.51 [2] (0:12.32)	0:35.19 [1] (0:11.44)	0:23.75 [1] (0:11.47)	0:12.28 [1] (0:12.28)
Average Speed [km/h]	56.1	64.3	60.0	59.1	63.1	62.7	58.7
Top Speed [km/h]	67.1	67.0	61.9	60.9	64.9	64.9	61.9
Avg. Dist. to Rail [m]	5.4	0.9	0.5	1.2	1.4	2.5	2.9
Avg. Stride Freq. [Hz]	2.3	2.3	2.2	2.2	2.3	2.3	2.3
Avg. Stride Length [m]	7.0	7.6	7.6	7.4	7.6	7.5	7.2





Report Created: Sun 30 June 2024 11:43 GMT+10

Ranking at each section and finish 11

No data available at this section -0----

No data available NA



Page 3/12

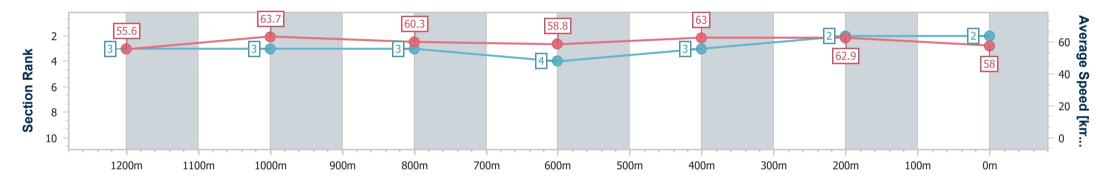
Horse/Jockey Name	Holy Crown		
Final Rank	2		
Fastest Section Time (Section)	0:11.30 (1200m)	Ú.	F
Top Speed [km/h] (Section)	65.2 (1200m)	RACING	
Race State	Finished	QUEENSLAND	

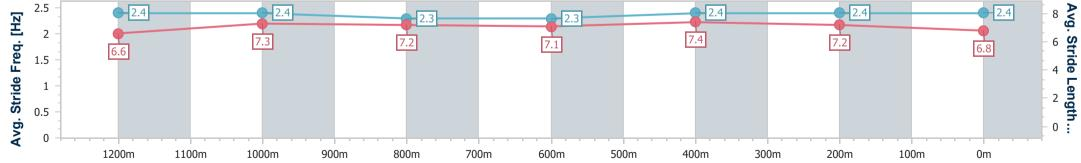
Race 2: ROCKY SIGHT AND SOUND Maiden Handicap - 1400m



30 June 2024 - 11:31 Track Rating: Heavy 8, Weather: Overcast, Rail Position: +0.5m

Overall	1200m	1000m	800m	600m	400m	200m						
1:24.00 [2] (0:12.97)	1:11.03 [3] (0:11.30)	0:59.73 [3] (0:11.92)	0:47.81 [3] (0:12.47)	0:35.34 [4] (0:11.46)	0:23.88 [3] (0:11.46)	0:12.42 [2] (0:12.42)						
55.6	63.7	60.3	58.8	63.0	62.9	58.0						
64.9	65.2	61.5	60.8	64.7	64.7	61.3						
2.5	0.4	0.4	2.4	2.8	3.7	2.0						
2.4	2.4	2.3	2.3	2.4	2.4	2.4						
6.6	7.3	7.2	7.1	7.4	7.2	6.8						
	1:24.00 [2] (0:12.97) 55.6 64.9 2.5 2.4	1:24.00 [2] 1:11.03 [3] (0:12.97) (0:11.30) 55.6 63.7 64.9 65.2 2.5 0.4 2.4 2.4	1:24.00 [2] (0:12.97)1:11.03 [3] (0:11.30)0:59.73 [3] (0:11.92)55.663.760.364.965.261.52.50.40.42.42.42.3	1:24.00 [2] (0:12.97)1:11.03 [3] (0:11.30)0:59.73 [3] (0:11.92)0:47.81 [3] (0:12.47)55.663.760.358.864.965.261.560.82.50.40.42.42.42.42.32.3	1:24.00 [2] (0:12.97)1:11.03 [3] (0:11.30)0:59.73 [3] (0:11.92)0:47.81 [3] (0:12.47)0:35.34 [4] (0:11.46)55.663.760.358.863.064.965.261.560.864.72.50.40.42.42.82.42.42.32.32.4	1:24.00 [2] (0:12.97)1:11.03 [3] (0:11.30)0:59.73 [3] (0:11.92)0:47.81 [3] (0:12.47)0:35.34 [4] (0:11.46)0:23.88 [3] (0:11.46)55.663.760.358.863.062.964.965.261.560.864.764.72.50.40.42.42.83.72.42.42.32.32.42.4	1:24.00 [2] (0:12.97) 1:11.03 [3] (0:11.30) 0:59.73 [3] (0:11.92) 0:47.81 [3] (0:12.47) 0:35.34 [4] (0:11.46) 0:23.88 [3] (0:11.46) 0:12.42 [2] (0:12.42) 55.6 63.7 60.3 58.8 63.0 62.9 58.0 64.9 65.2 61.5 60.8 64.7 64.7 61.3 2.5 0.4 0.4 2.4 2.8 3.7 2.0 2.4 2.4 2.3 2.3 2.4 2.4 2.4	1:24.00 [2] (0:12.97) 1:11.03 [3] (0:11.30) 0:59.73 [3] (0:11.92) 0:47.81 [3] (0:12.47) 0:35.34 [4] (0:11.46) 0:23.88 [3] (0:11.46) 0:12.42 [2] (0:12.42) 55.6 63.7 60.3 58.8 63.0 62.9 58.0 64.9 65.2 61.5 60.8 64.7 64.7 61.3 2.5 0.4 0.4 2.4 2.8 3.7 2.0 2.4 2.4 2.3 2.3 2.4 2.4 2.4	1:24.00 [2] (0:12.97) 1:11.03 [3] (0:11.30) 0:59.73 [3] (0:11.92) 0:47.81 [3] (0:12.47) 0:35.34 [4] (0:11.46) 0:23.88 [3] (0:11.46) 0:12.42 [2] (0:12.42) 55.6 63.7 60.3 58.8 63.0 62.9 58.0 64.9 65.2 61.5 60.8 64.7 64.7 61.3 2.5 0.4 0.4 2.4 2.8 3.7 2.0 2.4 2.4 2.3 2.3 2.4 2.4 2.4	1:24.00 [2] (0:12.97)1:11.03 [3] (0:11.30)0:59.73 [3] (0:11.92)0:47.81 [3] (0:12.47)0:35.34 [4] (0:11.46)0:23.88 [3] (0:11.46)0:12.42 [2] (0:12.42)55.663.760.358.863.062.958.064.965.261.560.864.764.761.32.50.40.42.42.83.72.02.42.42.32.32.42.42.4	1:24.00 [2] 1:11.03 [3] 0:59.73 [3] 0:47.81 [3] 0:35.34 [4] 0:23.88 [3] 0:12.42 [2] 55.6 63.7 60.3 58.8 63.0 62.9 58.0 64.9 65.2 61.5 60.8 64.7 64.7 61.3 2.5 0.4 0.4 2.4 2.8 3.7 2.0 2.4 2.4 2.3 2.3 2.4 2.4 2.4	1:24.00 [2] 1:11.03 [3] 0:59.73 [3] 0:47.81 [3] 0:35.34 [4] 0:23.88 [3] 0:12.42 [2] 0:12.42 55.6 63.7 60.3 58.8 63.0 62.9 58.0 61.3 64.9 65.2 61.5 60.8 64.7 64.7 61.3 2.5 0.4 0.4 2.4 2.8 3.7 2.0 2.4 2.4 2.3 2.3 2.4 2.4 2.4





Report Created: Sun 30 June 2024 11:43 GMT+10

[] Ranking at each section and finish

-:--- No data available at this section

NA No data available



Page 4/12

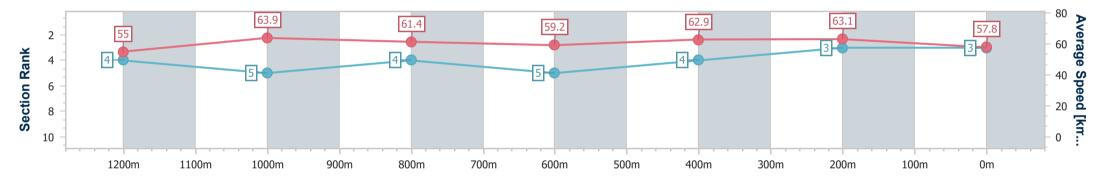
Horse/Jockey Name	Green Park	
Final Rank	3	
Fastest Section Time (Section)	0:11.27 (1200m)	Ú
Top Speed [km/h] (Section)	67.1 (1200m)	RACING
Race State	Finished	QUEENSLAND

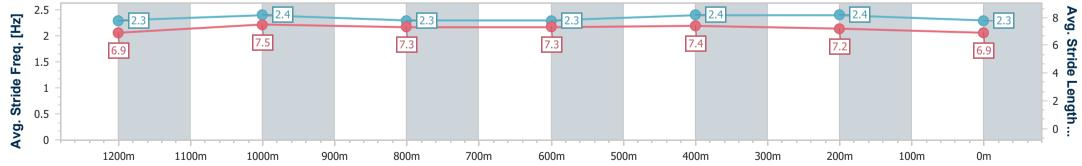
Race 2: ROCKY SIGHT AND SOUND Maiden Handicap - 1400m



30 June 2024 - 11:31 Track Rating: Heavy 8, Weather: Overcast, Rail Position: +0.5m

Section	Overall	1200m	1000m	800m	600m	400m	200m			
Section Times	1:24.07 [3] (0:13.10)	1:10.97 [4] (0:11.27)	0:59.70 [5] (0:11.85)	0:47.85 [4] (0:12.49)	0:35.36 [5] (0:11.46)	0:23.90 [4] (0:11.42)	0:12.48 [3] (0:12.48)			
Average Speed [km/h]	55.0	63.9	61.4	59.2	62.9	63.1	57.8			
Top Speed [km/h]	65.9	67.1	63.8	60.4	65.7	65.2	61.7			
Avg. Dist. to Rail [m]	2.5	1.4	1.7	3.3	3.4	4.3	4.6			
Avg. Stride Freq. [Hz]	2.3	2.4	2.3	2.3	2.4	2.4	2.3			
Avg. Stride Length [m]	6.9	7.5	7.3	7.3	7.4	7.2	6.9			





Report Created: Sun 30 June 2024 11:43 GMT+10

[] Ranking at each section and finish

-:--- No data available at this section

NA No data available



Page 5/12

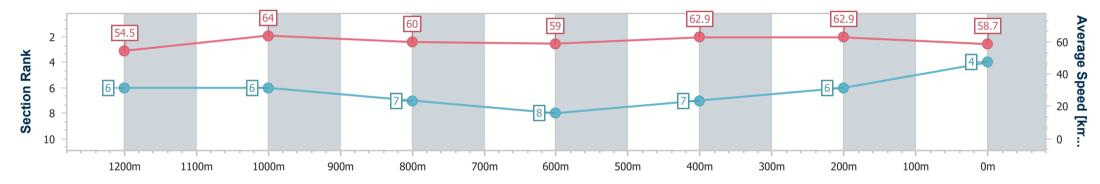
Heree/Jeekey Neme	Super Rooster		
Horse/Jockey Name	Super Rooster		
Final Rank	4		Rockhampton QLD Profes
Fastest Section Time (Section)	0:11.26 (1200m)	Ū	Race 2: ROCKY SIGHT AND SOUND Maide
Top Speed [km/h] (Section)	64.6 (1200m)	RACING	30 June 2024 - 11:31
Race State	Finished	QUEENSLAND	Track Rating: Heavy 8, Weather: Overcast, F

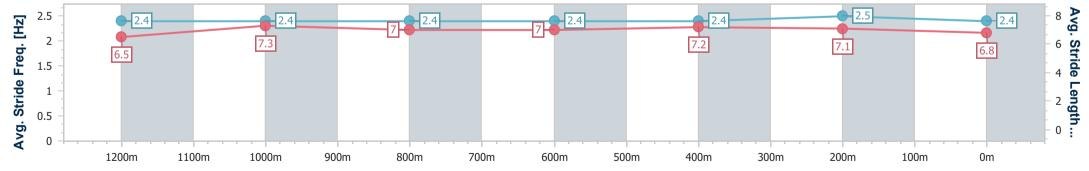
HT AND SOUND Maiden Handicap - 1400m



8, Weather: Overcast, Rail Position: +0.5m

Section	Overall	1200m	1000m	800m	600m	400m	200m			
Section Times	1:24.12 [4] (0:13.21)	1:10.91 [6] (0:11.26)	0:59.65 [6] (0:12.05)	0:47.60 [7] (0:12.43)	0:35.17 [8] (0:11.47)	0:23.70 [7] (0:11.43)	0:12.27 [6] (0:12.27)			
verage Speed [km/h]	54.5	64.0	60.0	59.0	62.9	62.9	58.7			
Top Speed [km/h]	64.1	64.6	61.8	61.4	63.8	63.9	61.6			
Avg. Dist. to Rail [m]	0.6	0.5	0.7	2.4	3.1	3.9	4.4			
Avg. Stride Freq. [Hz]	2.4	2.4	2.4	2.4	2.4	2.5	2.4			
Avg. Stride Length [m]	6.5	7.3	7.0	7.0	7.2	7.1	6.8			





Report Created: Sun 30 June 2024 11:43 GMT+10

Ranking at each section and finish 11

No data available at this section -0----

No data available NA



Page 6/12

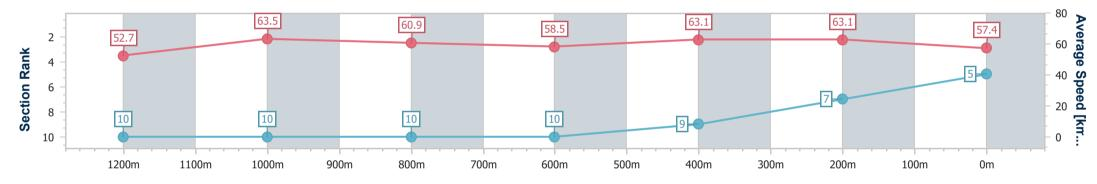
Horse/Jockey Name	Juke Box Jimmy	
Final Rank	5	
Fastest Section Time (Section)	0:11.29 (1200m)	Ú
Top Speed [km/h] (Section)	66.0 (400m)	RACING
Race State	Finished	QUEENSLAND

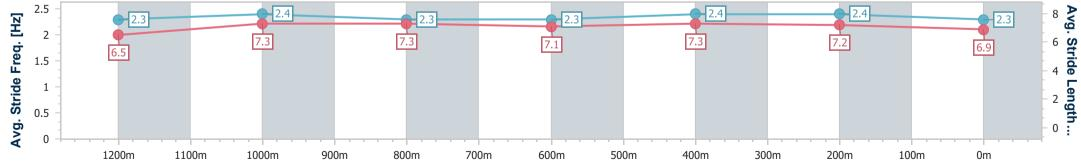
Race 2: ROCKY SIGHT AND SOUND Maiden Handicap - 1400m (



30 June 2024 - 11:31 Track Rating: Heavy 8, Weather: Overcast, Rail Position: +0.5m

Section	Overall	1200m	1000m	800m	600m	400m	200m		
Section Times	1:24.45 [5] (0:13.72)	1:10.73 [10] (0:11.29)	0:59.44 [10] (0:11.70)	0:47.74 [10] (0:12.37)	0:35.37 [10] (0:11.41)	0:23.96 [9] (0:11.42)	0:12.54 [7] (0:12.54)		
Average Speed [km/h]	52.7	63.5	60.9	58.5	63.1	63.1	57.4		
Top Speed [km/h]	63.0	65.3	64.5	60.7	66.0	66.0	61.1		
Avg. Dist. to Rail [m]	3.3	1.8	1.8	1.1	3.8	6.1	7.4		
Avg. Stride Freq. [Hz]	2.3	2.4	2.3	2.3	2.4	2.4	2.3		
Avg. Stride Length [m]	6.5	7.3	7.3	7.1	7.3	7.2	6.9		





Report Created: Sun 30 June 2024 11:43 GMT+10

[] Ranking at each section and finish

-:--- No data available at this section

NA No data available



Page 7/12

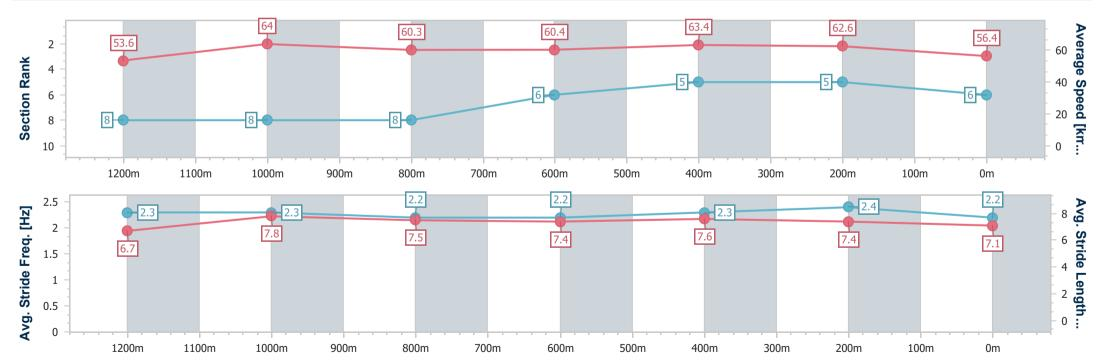
		Horse/Jockey Name	Spirit Of Heath		
		Final Rank	6		
	Fastest Section Time (Section)	0:11.25 (1200m)	l U	Race 2	
		Top Speed [km/h] (Section)	64.7 (400m)	RACING	
		Race State	Finished	QUEENSLAND	Track

Race 2: ROCKY SIGHT AND SOUND Maiden Handicap - 1400m



30 June 2024 - 11:31 Track Rating: Heavy 8, Weather: Overcast, Rail Position: +0.5m

Section	Overall	1200m	1000m	800m	600m	400m	200m			
Section Times	1:24.51 [6] (0:13.45)	1:11.06 [8] (0:11.25)	0:59.81 [8] (0:11.97)	0:47.84 [8] (0:12.21)	0:35.63 [6] (0:11.36)	0:24.27 [5] (0:11.51)	0:12.76 [5] (0:12.76)			
Average Speed [km/h]	53.6	64.0	60.3	60.4	63.4	62.6	56.4			
Top Speed [km/h]	63.7	64.5	63.1	62.5	64.3	64.7	59.7			
Avg. Dist. to Rail [m]	2.5	0.3	0.6	2.8	4.1	4.7	5.3			
Avg. Stride Freq. [Hz]	2.3	2.3	2.2	2.2	2.3	2.4	2.2			
Avg. Stride Length [m]	6.7	7.8	7.5	7.4	7.6	7.4	7.1			



Report Created: Sun 30 June 2024 11:43 GMT+10

[] Ranking at each section and finish

-:--- No data available at this section

NA No data available



Page 8/12

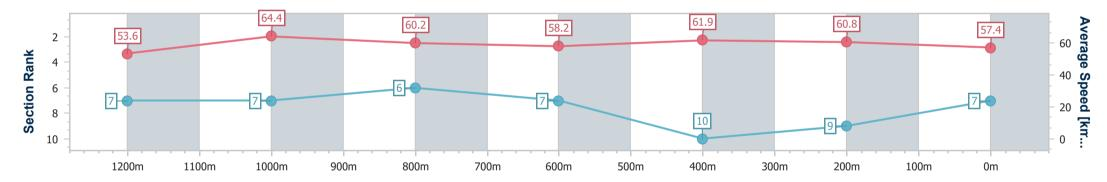
Horse/Jockey Name	Dawson Drover		
Final Rank	7	\sim	
Fastest Section Time (Section)	0:11.16 (1200m)		Race 2: R
Top Speed [km/h] (Section)	65.0 (1200m)	RACING	
Race State	Finished	QUEENSLAND	Track Ra

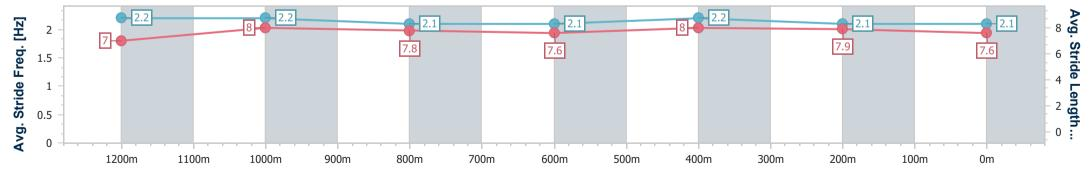
Race 2: ROCKY SIGHT AND SOUND Maiden Handicap - 1400m



30 June 2024 - 11:31 Track Rating: Heavy 8, Weather: Overcast, Rail Position: +0.5m

Section	Overall	1200m	1000m	800m	600m	400m	200m
Section Times	1:24.89 [7] (0:13.43)	1:11.46 [7] (0:11.16)	1:00.30 [7] (0:11.88)	0:48.42 [6] (0:12.41)	0:36.01 [7] (0:11.64)	0:24.37 [10] (0:11.82)	0:12.55 [9] (0:12.55)
Average Speed [km/h]	53.6	64.4	60.2	58.2	61.9	60.8	57.4
Top Speed [km/h]	64.5	65.0	63.8	59.6	63.0	62.4	59.6
Avg. Dist. to Rail [m]	1.2	1.6	1.2	0.6	0.8	2.4	4.7
Avg. Stride Freq. [Hz]	2.2	2.2	2.1	2.1	2.2	2.1	2.1
Avg. Stride Length [m]	7.0	8.0	7.8	7.6	8.0	7.9	7.6





Report Created: Sun 30 June 2024 11:43 GMT+10

[] Ranking at each section and finish

-:--- No data available at this section

NA No data available



Page 9/12

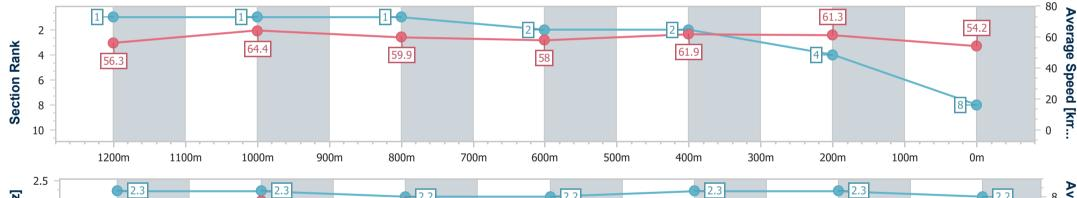
	Horse/Jockey Name	Klondike Strike	
	Final Rank	8	
	Fastest Section Time (Section)	0:11.15 (1200m)	Ú
	Top Speed [km/h] (Section)	65.6 (1200m)	RACING
	Race State	Finished	QUEENSLAND

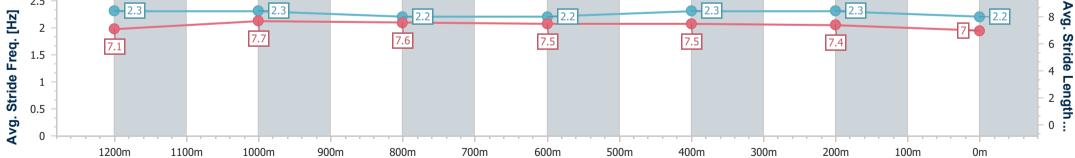
Race 2: ROCKY SIGHT AND SOUND Maiden Handicap - 1400m (



30 June 2024 - 11:31 Track Rating: Heavy 8, Weather: Overcast, Rail Position: +0.5m

			rinished	, monou				Track Rating: Heavy 8, Weather: Overcast, Rail Position: +0.5m					
Section	Overall	1200m	1000m	800m	600m	400m	200m						
Section Times	1:25.04 [8] (0:12.79)	1:12.25 [1] (0:11.15)	1:01.10 [1] (0:11.98)	0:49.12 [1] (0:12.48)	0:36.64 [2] (0:11.59)	0:25.05 [2] (0:11.75)	0:13.30 [4] (0:13.30)						
Average Speed [km/h]	56.3	64.4	59.9	58.0	61.9	61.3	54.2						
Top Speed [km/h]	65.2	65.6	62.7	59.5	64.0	63.6	58.4						
Avg. Dist. to Rail [m]	1.5	0.8	0.5	0.7	0.9	0.8	1.5						
Avg. Stride Freq. [Hz]	2.3	2.3	2.2	2.2	2.3	2.3	2.2						
Avg. Stride Length [m]	7.1	7.7	7.6	7.5	7.5	7.4	7.0						





Report Created: Sun 30 June 2024 11:43 GMT+10

[] Ranking at each section and finish

-:--- No data available at this section

NA No data available



Page 10/12

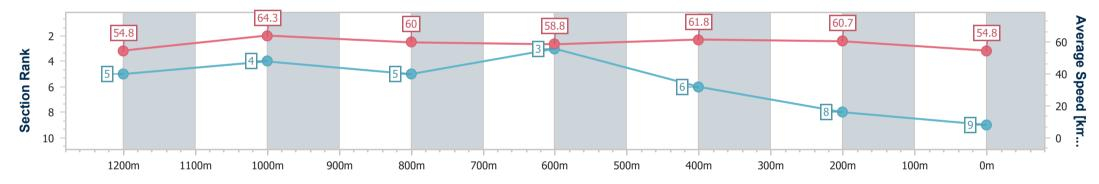
	Horse/Jockey Name	Queenbeel	
	Final Rank	9	\sim
	Fastest Section Time (Section)	0:11.18 (1200m)	Ũ
	Top Speed [km/h] (Section)	65.1 (1200m)	RACING
	Race State	Finished	QUEENSLAND

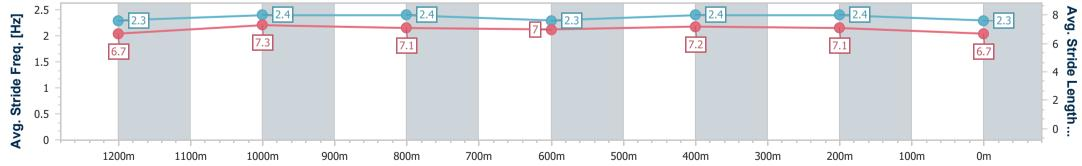
Race 2: ROCKY SIGHT AND SOUND Maiden Handicap - 1400m



30 June 2024 - 11:31 Track Rating: Heavy 8, Weather: Overcast, Rail Position: +0.5m

Section	Overall	1200m	1000m	800m	600m	400m	200m			
Section Times	1:25.25 [9] (0:13.14)	1:12.11 [5] (0:11.18)	1:00.93 [4] (0:11.92)	0:49.01 [5] (0:12.34)	0:36.67 [3] (0:11.67)	0:25.00 [6] (0:11.85)	0:13.15 [8] (0:13.15)			
Average Speed [km/h]	54.8	64.3	60.0	58.8	61.8	60.7	54.8			
Top Speed [km/h]	64.3	65.1	62.4	60.0	62.9	62.9	58.8			
Avg. Dist. to Rail [m]	0.7	1.1	1.0	1.0	2.1	2.5	3.7			
Avg. Stride Freq. [Hz]	2.3	2.4	2.4	2.3	2.4	2.4	2.3			
Avg. Stride Length [m]	6.7	7.3	7.1	7.0	7.2	7.1	6.7			





Report Created: Sun 30 June 2024 11:43 GMT+10

[] Ranking at each section and finish

-:--- No data available at this section

NA No data available



Page 11/12

	Horse/Jockey Name	Atlantic Lace	
	Final Rank	10	
	Fastest Section Time (Section)	0:11.19 (1200m)	Ú
	Top Speed [km/h] (Section)	65.2 (1200m)	RACING
	Race State	Finished	QUEENSLAND

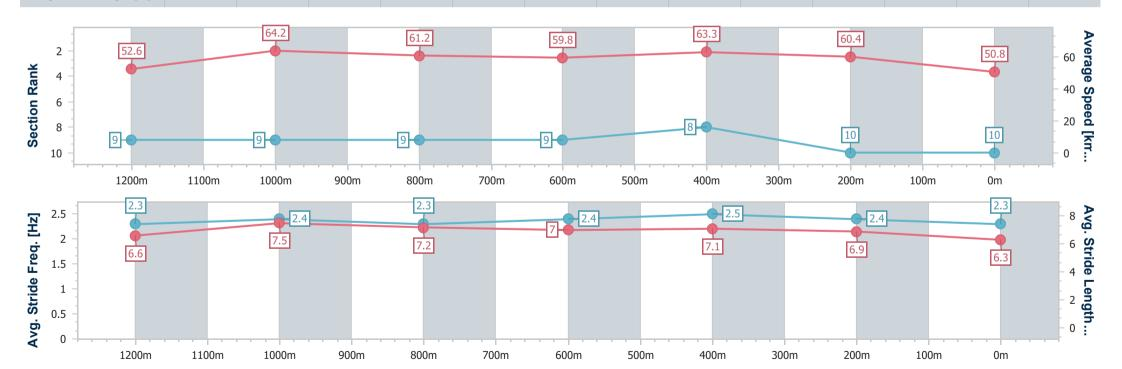
Race 2: ROCKY SIGHT AND SOUND Maiden Handicap - 1400m



30 June 2024 - 11:31 Track Rating: Heavy 8, Weather: Overcast, Rail Position: +0.5m



Section Overall 1200m 1000m 800m 600m 400m 200m Section Times 1:26.55 [10] 1:12.84 [9] 1:01.65 [9] 0:49.85 [9] 0:37.49 [9] 0:26.08 [8] 0:14.17 [10] (0:13.71) (0:11.19) (0:11.80) (0:12.36) (0:11.41) (0:11.91) (0:14.17)Average Speed [km/h] 52.6 64.2 61.2 59.8 63.3 60.4 50.8 Top Speed [km/h] 65.0 65.2 63.9 61.3 64.4 63.3 57.3 Avg. Dist. to Rail [m] 4.7 0.3 0.5 3.1 5.6 7.9 9.1 Avg. Stride Freq. [Hz] 2.3 2.5 2.4 2.3 2.4 2.4 2.3 Avg. Stride Length [m] 6.3 6.6 7.5 7.2 7.0 7.1 6.9



Report Created: Sun 30 June 2024 11:43 GMT+10

[] Ranking at each section and finish

No data available at this section -1-----

NA No data available



Page 12/12