

Race 1: Perpetual Tricia Nan O'Brien QTIS Two-Year-Old Maiden Handicap - 1200m

29 June 2024 - 12:35



Track Rating: Synthetic, Weather: Fine, Rail Position: True

| Section Field | | 5 | | | | Overall 1:09.84 (0:13.27) | 1000m 0:56.57 (0:10.94) | 800m 0:45.63 (0:11.31) | 600m 0:34.32 (0:10.94) | 400m 0:23.38 (0:11.33) | 200m 0:12.05 (0:12.05) | | Last 600m 0:34.32 | |
|---------------|-----|----------------------|---------|---------------------|--------------------|---------------------------------|-------------------------------|------------------------------|------------------------------|------------------------------|------------------------------|---------|----------------------|---------------------------|
| Rank | TAB | 3 Horse/Jockey | Barrier | Top Speed [km/h] | Fastest Section | | | | | | | Margin | | Distance Travelled [m] |
| 1 | 3 | SNOWY FINN | 3 | 68.2 | 0:10.93 | 1:09.84 [1] | 0:56.56 [2] | 0:45.63 [1] | 0:34.32 [1] | 0:23.38 [1] | 0:12.05 [1] | 1:09.84 | 0:34.32 | |
| | | Danny Peisley | | Overall | 1000m | (0:13.28) | (0:10.93) | (0:11.31) | (0:10.94) | (0:11.33) | (0:12.05) | | | |
| 2 | 11 | SODAMCUTE | 7 | 67.2 | 0:10.98 | 1:09.96 [2] | 0:56.05 [7] | 0:45.07 [6] | 0:33.91 [6] | 0:22.89 [6] | 0:11.59 [4] | 0.5L | 0:33.91 | +0 |
| | | Andrew Spinks | | 1000m | 1000m | (0:13.91) | (0:10.98) | (0:11.16) | (0:11.02) | (0:11.30) | (0:11.59) | | | |
| 3 | 2 | BELLA KHADIJAH | 2 | 67.1 | 0:10.99 | 1:09.98 [3] | 0:56.47 [3] | 0:45.48 [3] | 0:34.16 [5] | 0:23.13 [3] | 0:11.78 [3] | 0.6L | 0:34.16 | +7 |
| | | Jag Guthmann-Chester | | Overall | 1000m | (0:13.51) | (0:10.99) | (0:11.32) | (0:11.03) | (0:11.35) | (0:11.78) | | | |
| 4 | 1 | HELL MARCH | 5 | 67.7 | 0:10.96 | 1:10.24 [4] | 0:56.97 [1] | 0:46.01 [2] | 0:34.66 [2] | 0:23.56 [2] | 0:12.18 [2] | 1.9L | 0:34.66 | +6 |
| | | Noel Callow | | Overall | 1000m | (0:13.27) | (0:10.96) | (0:11.35) | (0:11.10) | (0:11.38) | (0:12.18) | | | |
| 5 | 7 | A ROYAL SORT | 6 | 66.8 | 0:11.14 | 1:10.41 [5] | 0:56.66 [5] | 0:45.52 [7] | 0:34.20 [7] | 0:22.96 [7] | 0:11.48 [7] | 2.9L | 0:34.20 | +4 |
| | | Cody Collis | | 600m | 1000m | (0:13.75) | (0:11.14) | (0:11.32) | (0:11.24) | (0:11.48) | (0:11.48) | | | |
| 6 | 10 | MISHANI INVINCIBLE | 8 | 68.0 | 0:10.79 | 1:10.42 [6] | 0:56.62 [6] | 0:45.83 [5] | 0:34.76 [3] | 0:23.56 [5] | 0:11.95 [6] | 3L | 0:34.76 | +7 |
| | | Casey Waddell | | 1000m | 1000m | (0:13.80) | (0:10.79) | (0:11.07) | (0:11.20) | (0:11.61) | (0:11.95) | | | |
| 7 | 9 | I'MA CHARMER | 1 | 67.1 | 0:10.96 | 1:10.47 [7] | 0:56.90 [4] | 0:45.94 [4] | 0:34.70 [4] | 0:23.61 [4] | 0:12.08 [5] | 3.2L | 0:34.70 | +0 |
| | | Amy Graham | | Overall | 1000m | (0:13.57) | (0:10.96) | (0:11.24) | (0:11.09) | (0:11.53) | (0:12.08) | | | |
| 8 | 4 | VANILLA TWIST | 10 | 68.0 | 0:10.82 | 1:10.54 [8] | 0:56.33 [8] | 0:45.51 [8] | 0:34.13 [9] | 0:22.93 [9] | 0:11.59 [9] | 3.6L | 0:34.13 | +6 |
| | | Jai Williams | | 1000m | 1000m | (0:14.21) | (0:10.82) | (0:11.38) | (0:11.20) | (0:11.34) | (0:11.59) | | | |
| 9 | 6 | MISHANI BRAZILIAN | 11 | 68.8 | 0:10.85 | 1:10.58 [9] | 0:56.33 [9] | 0:45.48 [9] | 0:34.27 [8] | 0:23.10 [8] | 0:11.63 [8] | 3.8L | 0:34.27 | +1 |
| | | Luke Miller | | 1000m | 1000m | (0:14.25) | (0:10.85) | (0:11.21) | (0:11.17) | (0:11.47) | (0:11.63) | | | |

Scratched: Ocean Proud (#5), Magic Madge (#8)

Report Created: Sat 29 June 2024 12:57 GMT+10 (Note: Timing is based on position data)

[] Ranking at each section and finish .:-.- No data available at this section

No data available

NA





| Horse/Jockey Name | Snowy Finn |
|--------------------------------|-----------------|
| Final Rank | 1 |
| Fastest Section Time (Section) | 0:10.93 (1000m) |
| Top Speed [km/h] (Section) | 68.2 (Overall) |
| Race State | Finished |

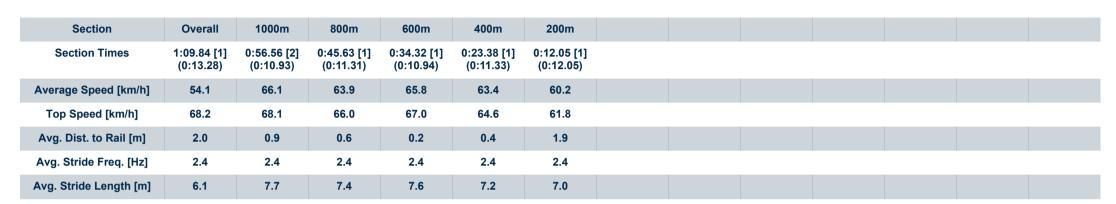


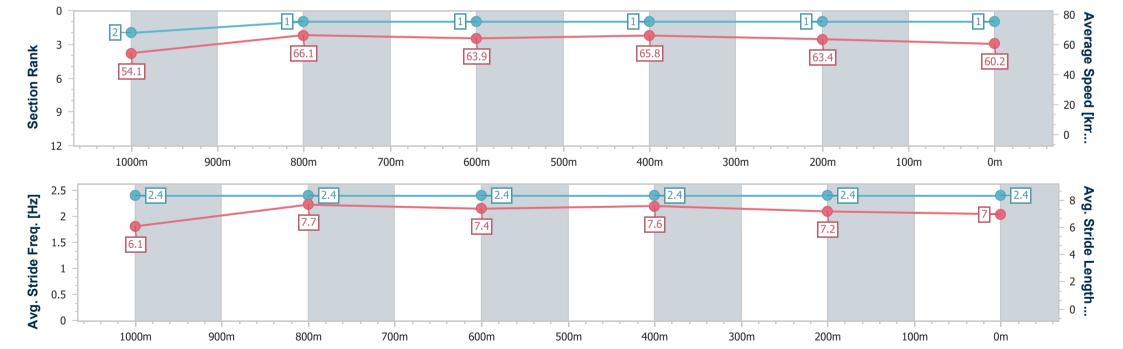
Race 1: Perpetual Tricia Nan O'Brien QTIS Two-Year-Old Maiden Handicap - 1200m



29 June 2024 - 12:35

Track Rating: Synthetic, Weather: Fine, Rail Position: True





Report Created: Sat 29 June 2024 12:57 GMT+10

[] Ranking at each section and finish

-:--.- No data available at this section

NA No data available



Page 2/10



| Horse/Jockey Name | Sodamcute |
|--------------------------------|-----------------|
| Final Rank | 2 |
| Fastest Section Time (Section) | 0:10.98 (1000m) |
| Top Speed [km/h] (Section) | 67.2 (1000m) |
| Race State | Finished |



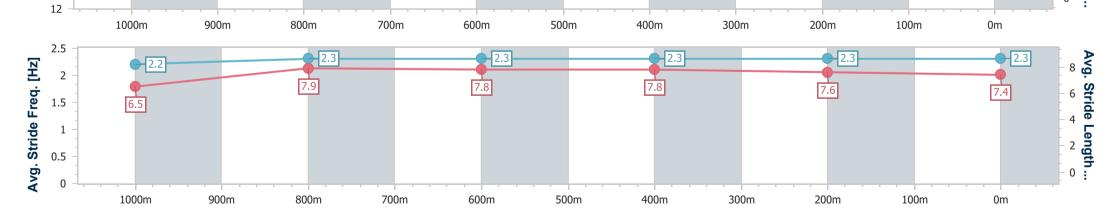
Race 1: Perpetual Tricia Nan O'Brien QTIS Two-Year-Old Maiden Handicap - 1200m



29 June 2024 - 12:35

Track Rating: Synthetic, Weather: Fine, Rail Position: True

| | | | | | | | rrack realing. Synthetic, v | veather. I me, itali i ositon. True |
|---|--------------------------|--------------------------|--------------------------|--------------------------|--------------------------|--------------------------|-----------------------------|-------------------------------------|
| Section | Overall | 1000m | 800m | 600m | 400m | 200m | | |
| Section Times | 1:09.96 [2] (0:13.91) | 0:56.05 [7] (0:10.98) | 0:45.07 [6] (0:11.16) | 0:33.91 [6] (0:11.02) | 0:22.89 [6] (0:11.30) | 0:11.59 [4] (0:11.59) | | |
| Average Speed [km/h] | 51.8 | 65.8 | 64.6 | 65.3 | 63.8 | 62.4 | | |
| Top Speed [km/h] | 66.7 | 67.2 | 66.8 | 66.4 | 64.4 | 63.8 | | |
| Avg. Dist. to Rail [m] | 4.0 | 0.4 | 0.2 | 0.2 | 2.2 | 3.5 | | |
| Avg. Stride Freq. [Hz] | 2.2 | 2.3 | 2.3 | 2.3 | 2.3 | 2.3 | | |
| Avg. Stride Length [m] | 6.5 | 7.9 | 7.8 | 7.8 | 7.6 | 7.4 | | |
| 0 3 51.8 51.8 9 9 9 9 9 9 9 9 9 9 9 9 9 9 9 9 9 9 9 | | 6 | 8 | | 64.6 | | 65.3 | .8 62.4 44 21 |



Report Created: Sat 29 June 2024 12:57 GMT+10

[] Ranking at each section and finish

-:--- No data available at this section

NA No data available



Page 3/10



| Horse/Jockey Name | Bella Khadijah |
|--------------------------------|-----------------|
| Final Rank | 3 |
| Fastest Section Time (Section) | 0:10.99 (1000m) |
| Top Speed [km/h] (Section) | 67.1 (Overall) |
| Race State | Finished |



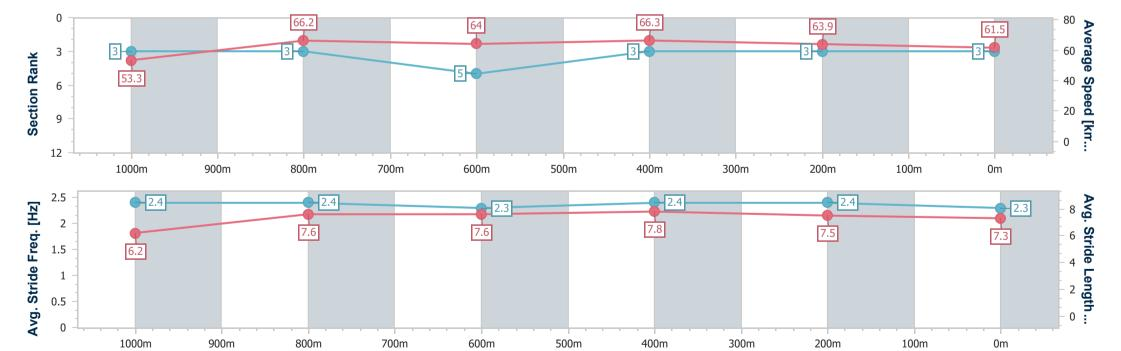
Race 1: Perpetual Tricia Nan O'Brien QTIS Two-Year-Old Maiden Handicap - 1200m



29 June 2024 - 12:35

Track Rating: Synthetic, Weather: Fine, Rail Position: True

| | Section | Overall | 1000m | 800m | 600m | 400m | 200m |
|---|------------------------|--------------------------|--------------------------|--------------------------|--------------------------|--------------------------|--------------------------|
| | Section Times | 1:09.98 [3] (0:13.51) | 0:56.47 [3] (0:10.99) | 0:45.48 [3] (0:11.32) | 0:34.16 [5] (0:11.03) | 0:23.13 [3] (0:11.35) | 0:11.78 [3] (0:11.78) |
| A | verage Speed [km/h] | 53.3 | 66.2 | 64.0 | 66.3 | 63.9 | 61.5 |
| | Top Speed [km/h] | 67.1 | 66.7 | 65.7 | 66.9 | 65.5 | 62.1 |
| 1 | Avg. Dist. to Rail [m] | 1.8 | 2.1 | 1.7 | 2.4 | 4.0 | 7.0 |
| 1 | Avg. Stride Freq. [Hz] | 2.4 | 2.4 | 2.3 | 2.4 | 2.4 | 2.3 |
| A | vg. Stride Length [m] | 6.2 | 7.6 | 7.6 | 7.8 | 7.5 | 7.3 |



Report Created: Sat 29 June 2024 12:57 GMT+10

[] Ranking at each section and finish

-:--- No data available at this section

NA No data available



Page 4/10



| Horse/Jockey Name | Hell March |
|--------------------------------|-----------------|
| Final Rank | 4 |
| Fastest Section Time (Section) | 0:10.96 (1000m) |
| Top Speed [km/h] (Section) | 67.7 (Overall) |
| Race State | Finished |



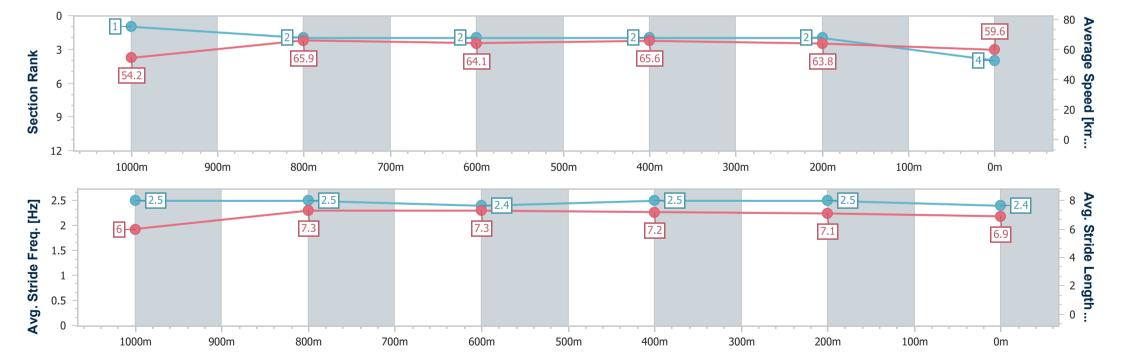
Race 1: Perpetual Tricia Nan O'Brien QTIS Two-Year-Old Maiden Handicap - 1200m



29 June 2024 - 12:35

Track Rating: Synthetic, Weather: Fine, Rail Position: True

| | Section | Overall | 1000m | 800m | 600m | 400m | 200m |
|---|------------------------|--------------------------|--------------------------|--------------------------|--------------------------|--------------------------|--------------------------|
| | Section Times | 1:10.24 [4] (0:13.27) | 0:56.97 [1] (0:10.96) | 0:46.01 [2] (0:11.35) | 0:34.66 [2] (0:11.10) | 0:23.56 [2] (0:11.38) | 0:12.18 [2] (0:12.18) |
| | Average Speed [km/h] | 54.2 | 65.9 | 64.1 | 65.6 | 63.8 | 59.6 |
| | Top Speed [km/h] | 67.7 | 67.3 | 65.8 | 66.4 | 65.3 | 62.8 |
| | Avg. Dist. to Rail [m] | 2.4 | 0.8 | 2.1 | 2.5 | 4.1 | 8.3 |
| Ī | Avg. Stride Freq. [Hz] | 2.5 | 2.5 | 2.4 | 2.5 | 2.5 | 2.4 |
| | Avg. Stride Length [m] | 6.0 | 7.3 | 7.3 | 7.2 | 7.1 | 6.9 |



Report Created: Sat 29 June 2024 12:57 GMT+10

[] Ranking at each section and finish

-:--- No data available at this section

NA No data available



Page 5/10



| Horse/Jockey Name | A Royal Sort |
|--------------------------------|-----------------|
| Final Rank | 5 |
| Fastest Section Time (Section) | 0:11.14 (1000m) |
| Top Speed [km/h] (Section) | 66.8 (600m) |
| Race State | Finished |



Race 1: Perpetual Tricia Nan O'Brien QTIS Two-Year-Old Maiden Handicap - 1200m



29 June 2024 - 12:35

Track Rating: Synthetic, Weather: Fine, Rail Position: True

| Section | Overall | 1000m | 800m | 600m | 400m | 200m | | | | | | |
|---|--------------------------|--------------------------|--------------------------|--------------------------|--------------------------|--------------------------|------|------|------|------|-----|---------------------------------|
| Section Times | 1:10.41 [5] (0:13.75) | 0:56.66 [5] (0:11.14) | 0:45.52 [7] (0:11.32) | 0:34.20 [7] (0:11.24) | 0:22.96 [7] (0:11.48) | 0:11.48 [7] (0:11.48) | | | | | | |
| verage Speed [km/h] | 52.4 | 65.0 | 63.7 | 64.6 | 62.9 | 63.3 | | | | | | |
| Top Speed [km/h] | 65.8 | 66.4 | 66.6 | 66.8 | 64.8 | 63.9 | | | | | | |
| vg. Dist. to Rail [m] | 3.7 | 1.4 | 0.7 | 1.4 | 3.7 | 4.8 | | | | | | |
| /g. Stride Freq. [Hz] | 2.3 | 2.5 | 2.4 | 2.4 | 2.4 | 2.4 | | | | | | |
| g. Stride Length [m] | 6.3 | 7.4 | 7.3 | 7.4 | 7.3 | 7.2 | | | | | | |
| 3 - 52.4 6 - 9 - 12 | | 7 | | | 7 | | 7 | | 7 | | 5 | - 60 - 40 - 20 - 0 |
| 1000m | 900m | 800 |)m | 700m | 600m | 500m | 400m | 300m | 200m | 100m | 0m | |
| 2.5 - 2.3 2 - 1.5 - 6.3 1 - 0.5 - | | 7 | .4 | | 7.3 | | 7.4 | | 7.3 | | 7.2 | - 8 - 6 - 4 - 2 - 0 |

500m

400m

300m

200m

Report Created: Sat 29 June 2024 12:57 GMT+10

900m

800m

700m

600m

[] Ranking at each section and finish

-:--- No data available at this section

1000m

NA No data available



0m

Page 6/10

100m



| Horse/Jockey Name | Mishani Invincible |
|--------------------------------|--------------------|
| Final Rank | 6 |
| Fastest Section Time (Section) | 0:10.79 (1000m) |
| Top Speed [km/h] (Section) | 68.0 (1000m) |
| Race State | Finished |

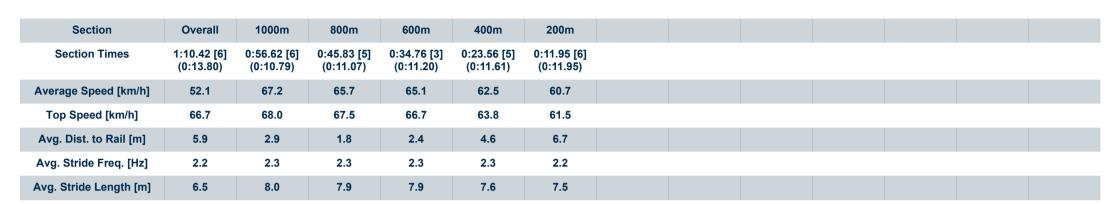


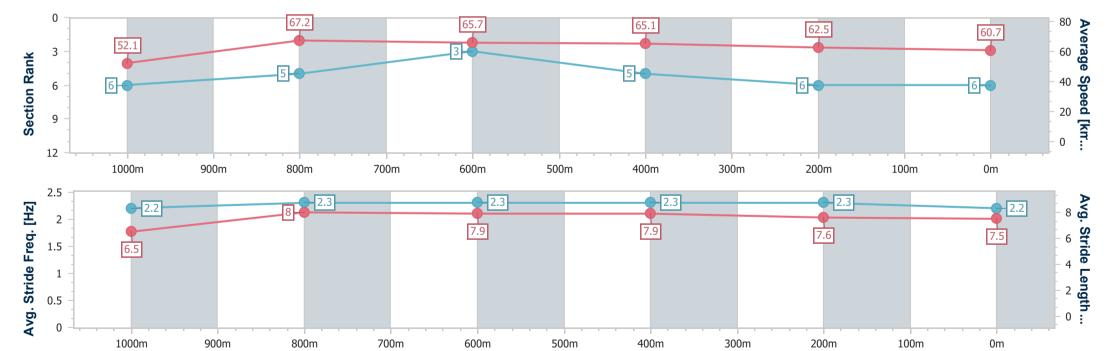
Race 1: Perpetual Tricia Nan O'Brien QTIS Two-Year-Old Maiden Handicap - 1200m



29 June 2024 - 12:35

Track Rating: Synthetic, Weather: Fine, Rail Position: True





Report Created: Sat 29 June 2024 12:57 GMT+10

[] Ranking at each section and finish

-:--.- No data available at this section

NA No data available



Page 7/10



| Horse/Jockey Name | l'ma Charmer |
|--------------------------------|-----------------|
| Final Rank | 7 |
| Fastest Section Time (Section) | 0:10.96 (1000m) |
| Top Speed [km/h] (Section) | 67.1 (Overall) |
| Race State | Finished |



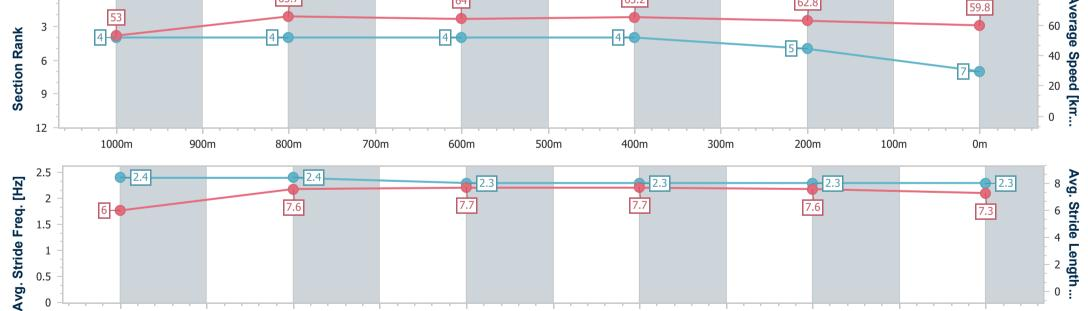
Race 1: Perpetual Tricia Nan O'Brien QTIS Two-Year-Old Maiden Handicap - 1200m



29 June 2024 - 12:35

Track Rating: Synthetic, Weather: Fine, Rail Position: True

| Section | Overall | 1000m | 800m | 600m | 400m | 200m | | | | |
|------------------------|--------------------------|--------------------------|--------------------------|--------------------------|--------------------------|--------------------------|--|--|--|--|
| Section Times | 1:10.47 [7] (0:13.57) | 0:56.90 [4] (0:10.96) | 0:45.94 [4] (0:11.24) | 0:34.70 [4] (0:11.09) | 0:23.61 [4] (0:11.53) | 0:12.08 [5] (0:12.08) | | | | |
| Average Speed [km/h] | 53.0 | 65.7 | 64.0 | 65.2 | 62.8 | 59.8 | | | | |
| Top Speed [km/h] | 67.1 | 66.9 | 66.0 | 66.8 | 64.0 | 60.8 | | | | |
| Avg. Dist. to Rail [m] | 0.4 | 0.2 | 0.2 | 0.5 | 1.4 | 1.1 | | | | |
| Avg. Stride Freq. [Hz] | 2.4 | 2.4 | 2.3 | 2.3 | 2.3 | 2.3 | | | | |
| Avg. Stride Length [m] | 6.0 | 7.6 | 7.7 | 7.7 | 7.6 | 7.3 | | | | |



500m

400m

300m

200m

Report Created: Sat 29 June 2024 12:57 GMT+10

900m

800m

700m

600m

[] Ranking at each section and finish

-:--- No data available at this section

1000m

NA No data available



0m

Page 8/10

100m



| Horse/Jockey Name | Vanilla Twist |
|--------------------------------|-----------------|
| Final Rank | 8 |
| Fastest Section Time (Section) | 0:10.82 (1000m) |
| Top Speed [km/h] (Section) | 68.0 (1000m) |
| Race State | Finished |



Race 1: Perpetual Tricia Nan O'Brien QTIS Two-Year-Old Maiden Handicap - 1200m



29 June 2024 - 12:35

Track Rating: Synthetic, Weather: Fine, Rail Position: True

| | | | | | | | | g. | ,,,,,,,,,,,,,,,,,,,,,,,,,,,,,,,,,,,,,,, | | | |
|---|--------------------------|--------------------------|--------------------------|--------------------------|--------------------------|--------------------------|------|------|---|------|------|-------------------------------------|
| Section | Overall | 1000m | 800m | 600m | 400m | 200m | | | | | | |
| Section Times | 1:10.54 [8] (0:14.21) | 0:56.33 [8] (0:10.82) | 0:45.51 [8] (0:11.38) | 0:34.13 [9] (0:11.20) | 0:22.93 [9] (0:11.34) | 0:11.59 [9] (0:11.59) | | | | | | |
| verage Speed [km/h] | 50.8 | 67.0 | 63.8 | 65.4 | 63.8 | 62.3 | | | | | | |
| Top Speed [km/h] | 67.4 | 68.0 | 65.3 | 66.3 | 65.2 | 64.6 | | | · | | · | |
| Avg. Dist. to Rail [m] | 4.6 | 2.2 | 1.9 | 2.3 | 5.7 | 7.2 | | | | | | |
| Avg. Stride Freq. [Hz] | 2.4 | 2.5 | 2.4 | 2.4 | 2.4 | 2.3 | | | | | | |
| vg. Stride Length [m] | 5.9 | 7.5 | 7.5 | 7.6 | 7.4 | 7.5 | | | | | | |
| 3 50.8 6 9 | | 8 | | | 63.8 | | 9 | | 9 | | 62.3 | - 80 - 60 - 40 - 20 - 0 |
| 1000m | 900m | 800 |)m | 700m | 600m | 500m | 400m | 300m | 200m | 100m | 0m | |
| 2.5 - 2.4 2 - 1.5 - 5.9 1 - 0.5 - 0 | | 7 | 2.5 | | 7.5 | | 7.6 | | 7.4 | | 7.5 | - 8 - 6 - 4 - 2 - 0 |

500m

400m

300m

200m

Report Created: Sat 29 June 2024 12:57 GMT+10

900m

800m

700m

600m

[] Ranking at each section and finish

-:--- No data available at this section

1000m

NA No data available



0m

Page 9/10

100m



| Horse/Jockey Name | Mishani Brazilian |
|--------------------------------|-------------------|
| Final Rank | 9 |
| Fastest Section Time (Section) | 0:10.85 (1000m) |
| Top Speed [km/h] (Section) | 68.8 (1000m) |
| Race State | Finished |



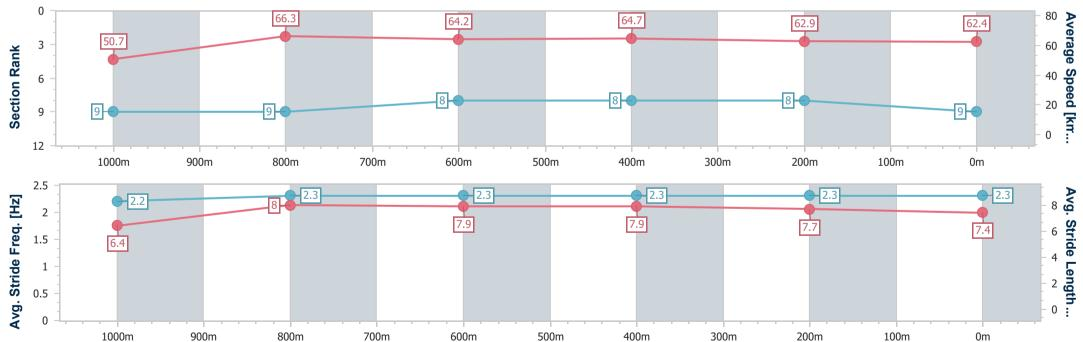
Race 1: Perpetual Tricia Nan O'Brien QTIS Two-Year-Old Maiden Handicap - 1200m



29 June 2024 - 12:35

Track Rating: Synthetic, Weather: Fine, Rail Position: True

| Section | Overall | 1000m | 800m | 600m | 400m | 200m | | | | |
|------------------------|--------------------------|--------------------------|--------------------------|--------------------------|--------------------------|--------------------------|--|--|--|--|
| Section Times | 1:10.58 [9] (0:14.25) | 0:56.33 [9] (0:10.85) | 0:45.48 [9] (0:11.21) | 0:34.27 [8] (0:11.17) | 0:23.10 [8] (0:11.47) | 0:11.63 [8] (0:11.63) | | | | |
| Average Speed [km/h] | 50.7 | 66.3 | 64.2 | 64.7 | 62.9 | 62.4 | | | | |
| Top Speed [km/h] | 68.4 | 68.8 | 66.4 | 66.5 | 63.8 | 64.1 | | | | |
| Avg. Dist. to Rail [m] | 3.9 | 0.6 | 0.3 | 0.4 | 1.3 | 2.4 | | | | |
| Avg. Stride Freq. [Hz] | 2.2 | 2.3 | 2.3 | 2.3 | 2.3 | 2.3 | | | | |
| Avg. Stride Length [m] | 6.4 | 8.0 | 7.9 | 7.9 | 7.7 | 7.4 | | | | |



Report Created: Sat 29 June 2024 12:57 GMT+10

[] Ranking at each section and finish

-:--- No data available at this section

NA No data available



Page 10/10



Race 2: THE TERRIFIC TESS Maiden Handicap - 1050m



29 June 2024 - 13:09

Track Rating: Synthetic, Weather: Fine, Rail Position: True

| Sectio Field 1 | | | | | | Overall 1:00.30 (0:05.03) | 1000m 0:55.27 (0:10.57) | 800m 0:44.70 (0:10.52) | 600m 0:34.18 (0:10.88) | 400m 0:23.30 (0:11.23) | 200m 0:12.07 (0:12.07) | | Last 600m 0:34.18 | |
|-------------------|-----|----------------------|---------|---------------------|--------------------|---------------------------------|-------------------------------|------------------------------|------------------------------|------------------------------|------------------------------|---------|----------------------|---------------------------|
| Rank | TAB | Horse/Jockey | Barrier | Top Speed [km/h] | Fastest Section | | | | | | | Margin | | Distance Travelled [m] |
| 1 | 3 | VELOCE METEOR | 1 | 69.1 | 0:05.15 | 1:00.30 [1] | 0:55.15 [4] | 0:44.30 [3] | 0:33.69 [3] | 0:22.93 [2] | 0:11.77 [2] | 1:00.30 | 0:33.69 | |
| | | Noel Callow | | 1000m | Overall | (0:05.15) | (0:10.85) | (0:10.61) | (0:10.76) | (0:11.16) | (0:11.77) | | | |
| 2 | 2 | MAWSONS EXPEDITION | 3 | 70.4 | 0:05.07 | 1:00.32 [2] | 0:55.25 [2] | 0:44.72 [1] | 0:34.20 [1] | 0:23.32 [1] | 0:12.09 [1] | 0.1L | 0:34.20 | +2 |
| | | Noriyuki Masuda | | 1000m | Overall | (0:05.07) | (0:10.53) | (0:10.52) | (0:10.88) | (0:11.23) | (0:12.09) | | | |
| 3 | 4 | DOMINANCE | 2 | 69.6 | 0:05.26 | 1:00.98 [3] | 0:55.72 [5] | 0:44.85 [4] | 0:34.19 [4] | 0:23.24 [4] | 0:11.96 [3] | 3.9L | 0:34.19 | +5 |
| | | Jag Guthmann-Chester | | 800m | Overall | (0:05.26) | (0:10.87) | (0:10.66) | (0:10.95) | (0:11.28) | (0:11.96) | | | |
| 4 | 5 | VIGANOTTO | 8 | 68.8 | 0:05.12 | 1:01.13 [4] | 0:56.01 [3] | 0:44.81 [5] | 0:33.98 [6] | 0:22.99 [6] | 0:11.64 [6] | 4.7L | 0:33.98 | +8 |
| | | Andrew Spinks | | 600m | Overall | (0:05.12) | (0:11.20) | (0:10.83) | (0:10.99) | (0:11.35) | (0:11.64) | | | |
| 5 | 6 | LITERACY | 6 | 69.6 | 0:05.03 | 1:01.25 [5] | 0:56.22 [1] | 0:45.42 [2] | 0:34.69 [2] | 0:23.68 [3] | 0:12.02 [4] | 5.2L | 0:34.69 | +5 |
| | | Casey Waddell | | 1000m | Overall | (0:05.03) | (0:10.80) | (0:10.73) | (0:11.01) | (0:11.66) | (0:12.02) | | | |
| 6 | 1 | JANNIK | 7 | 69.0 | 0:05.38 | 1:01.31 [6] | 0:55.93 [7] | 0:44.66 [7] | 0:34.06 [7] | 0:23.12 [7] | 0:11.85 [5] | 5.4L | 0:34.06 | +5 |
| | | Cody Collis | | 800m | Overall | (0:05.38) | (0:11.27) | (0:10.60) | (0:10.94) | (0:11.27) | (0:11.85) | | | |
| 7 | 7 | QUEEN OF THE SKIES | 4 | 68.1 | 0:05.33 | 1:02.84 [7] | 0:57.51 [6] | 0:46.51 [6] | 0:35.88 [5] | 0:24.72 [5] | 0:13.05 [7] | 14.4L | 0:35.88 | +0 |
| | | Wayne O'Connell | | 800m | Overall | (0:05.33) | (0:11.00) | (0:10.63) | (0:11.16) | (0:11.67) | (0:13.05) | | | |

Scratched: Starspangle Planet (#8)

Report Created: Sat 29 June 2024 13:23 GMT+10 (Note: Timing is based on position data)

[] Ranking at each section and finish .:-.- No data available at this section

No data available

NA

SCN Saddle cloth number

DNF Did not finish

DNF Did not finishDNT Did not track





Horse/Jockey Name Final Rank Fastest Section Time (Section) Top Speed [km/h] (Section) Race State Veloce Meteor 1 0:05.15 (Overall) 69.1 (1000m) Finished



Aquis Park Gold Coast Poly QLD Professional

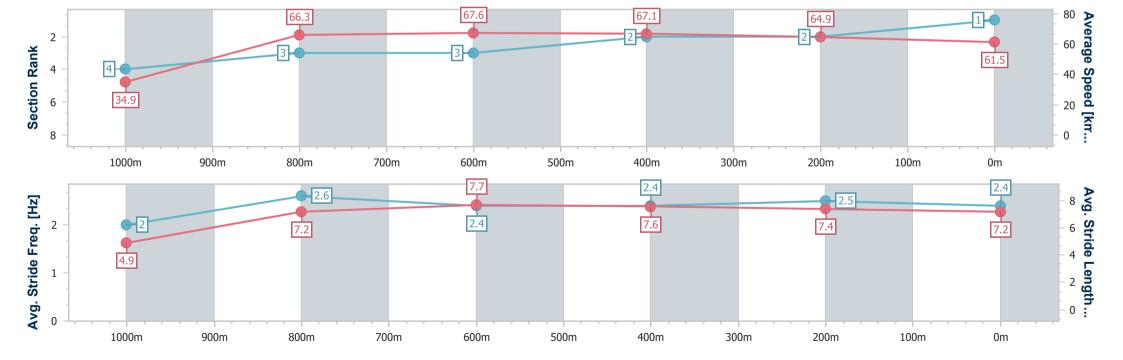
Race 2: THE TERRIFIC TESS Maiden Handicap - 1050m



29 June 2024 - 13:09

Track Rating: Synthetic, Weather: Fine, Rail Position: True

| Section | Overall | 1000m | 800m | 600m | 400m | 200m |
|------------------------|--------------------------|--------------------------|--------------------------|--------------------------|--------------------------|--------------------------|
| Section Times | 1:00.30 [1] (0:05.15) | 0:55.15 [4] (0:10.85) | 0:44.30 [3] (0:10.61) | 0:33.69 [3] (0:10.76) | 0:22.93 [2] (0:11.16) | 0:11.77 [2] (0:11.77) |
| Average Speed [km/h] | 34.9 | 66.3 | 67.6 | 67.1 | 64.9 | 61.5 |
| Top Speed [km/h] | 56.9 | 69.1 | 69.0 | 68.4 | 65.6 | 64.7 |
| Avg. Dist. to Rail [m] | 0.6 | 0.6 | 0.5 | 0.6 | 2.6 | 5.8 |
| Avg. Stride Freq. [Hz] | 2.0 | 2.6 | 2.4 | 2.4 | 2.5 | 2.4 |
| Avg. Stride Length [m] | 4.9 | 7.2 | 7.7 | 7.6 | 7.4 | 7.2 |



Report Created: Sat 29 June 2024 13:23 GMT+10

[] Ranking at each section and finish

-:--- No data available at this section **NA** No data available







| Horse/Jockey Name | Mawsons Expedition |
|--------------------------------|--------------------|
| Final Rank | 2 |
| Fastest Section Time (Section) | 0:05.07 (Overall) |
| Top Speed [km/h] (Section) | 70.4 (1000m) |
| Race State | Finished |



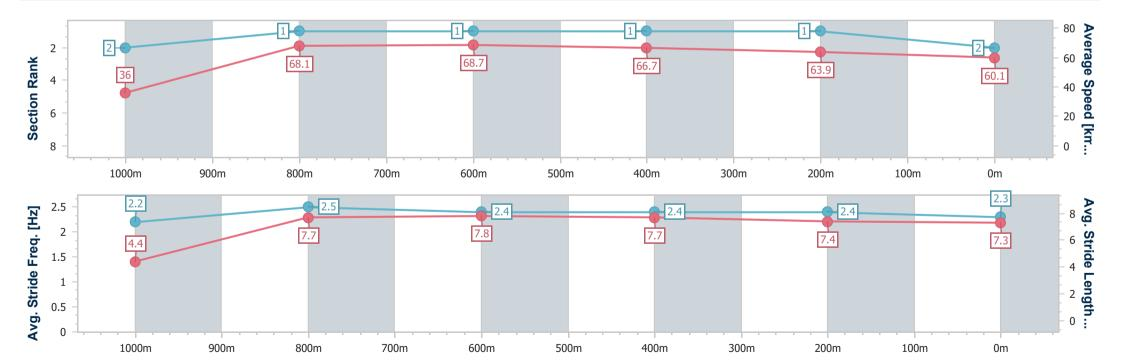
Race 2: THE TERRIFIC TESS Maiden Handicap - 1050m



29 June 2024 - 13:09

Track Rating: Synthetic, Weather: Fine, Rail Position: True

| Section | Overall | 1000m | 800m | 600m | 400m | 200m |
|------------------------|--------------------------|--------------------------|--------------------------|--------------------------|--------------------------|--------------------------|
| Section Times | 1:00.32 [2] (0:05.07) | 0:55.25 [2] (0:10.53) | 0:44.72 [1] (0:10.52) | 0:34.20 [1] (0:10.88) | 0:23.32 [1] (0:11.23) | 0:12.09 [1] (0:12.09) |
| Average Speed [km/h] | 36.0 | 68.1 | 68.7 | 66.7 | 63.9 | 60.1 |
| Top Speed [km/h] | 58.5 | 70.4 | 70.3 | 68.7 | 65.8 | 65.3 |
| Avg. Dist. to Rail [m] | 2.0 | 1.0 | 0.7 | 1.3 | 0.6 | 1.2 |
| Avg. Stride Freq. [Hz] | 2.2 | 2.5 | 2.4 | 2.4 | 2.4 | 2.3 |
| Avg. Stride Length [m] | 4.4 | 7.7 | 7.8 | 7.7 | 7.4 | 7.3 |



Report Created: Sat 29 June 2024 13:23 GMT+10

Ranking at each section and finish [] No data available at this section

No data available NA

-:----





Horse/Jockey Name Final Rank Fastest Section Time (Section) Top Speed [km/h] (Section) Race State Dominance 0:05.26 (Overall) 69.6 (800m) Finished



Aquis Park Gold Coast Poly QLD Professional

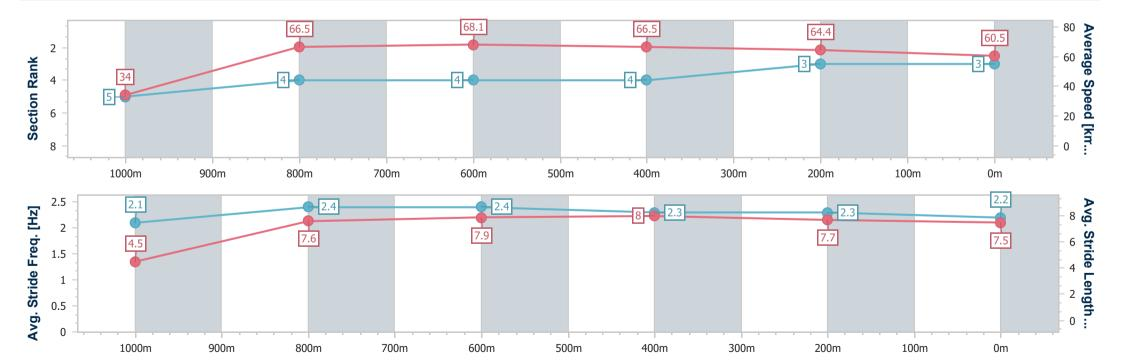
Race 2: THE TERRIFIC TESS Maiden Handicap - 1050m



29 June 2024 - 13:09

Track Rating: Synthetic, Weather: Fine, Rail Position: True

| Section | Overall | 1000m | 800m | 600m | 400m | 200m |
|------------------------|--------------------------|--------------------------|--------------------------|--------------------------|--------------------------|--------------------------|
| Section Times | 1:00.98 [3] (0:05.26) | 0:55.72 [5] (0:10.87) | 0:44.85 [4] (0:10.66) | 0:34.19 [4] (0:10.95) | 0:23.24 [4] (0:11.28) | 0:11.96 [3] (0:11.96) |
| Average Speed [km/h] | 34.0 | 66.5 | 68.1 | 66.5 | 64.4 | 60.5 |
| Top Speed [km/h] | 57.4 | 69.3 | 69.6 | 68.0 | 65.5 | 63.4 |
| Avg. Dist. to Rail [m] | 1.1 | 0.9 | 1.9 | 2.4 | 4.6 | 5.8 |
| Avg. Stride Freq. [Hz] | 2.1 | 2.4 | 2.4 | 2.3 | 2.3 | 2.2 |
| Avg. Stride Length [m] | 4.5 | 7.6 | 7.9 | 8.0 | 7.7 | 7.5 |



Report Created: Sat 29 June 2024 13:23 GMT+10

[] Ranking at each section and finish

-:--.- No data available at this section

NA No data available



Page 4/8



Horse/Jockey Name Viganotto **Final Rank Fastest Section Time (Section)** 0:05.12 (Overall) Top Speed [km/h] (Section) 68.8 (600m) Race State Finished



Aguis Park Gold Coast Poly QLD Professional

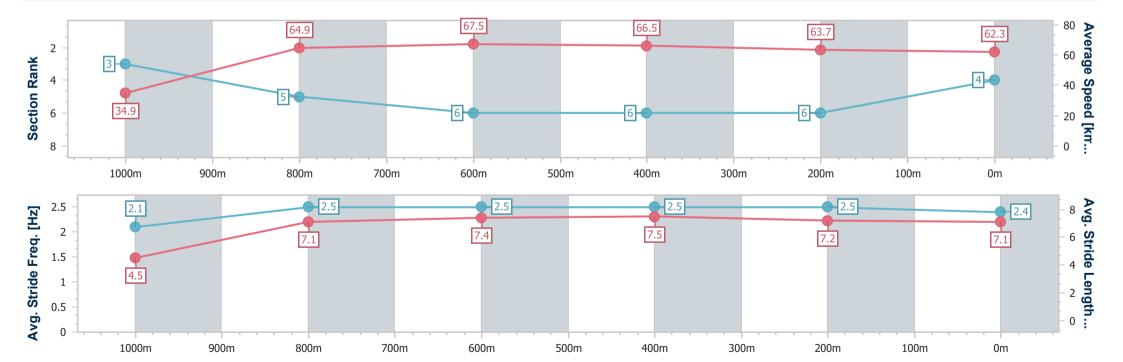
Race 2: THE TERRIFIC TESS Maiden Handicap - 1050m



29 June 2024 - 13:09

Track Rating: Synthetic, Weather: Fine, Rail Position: True

| Section | Overall | 1000m | 800m | 600m | 400m | 200m |
|------------------------|--------------------------|--------------------------|--------------------------|--------------------------|--------------------------|--------------------------|
| Section Times | 1:01.13 [4] (0:05.12) | 0:56.01 [3] (0:11.20) | 0:44.81 [5] (0:10.83) | 0:33.98 [6] (0:10.99) | 0:22.99 [6] (0:11.35) | 0:11.64 [6] (0:11.64) |
| Average Speed [km/h] | 34.9 | 64.9 | 67.5 | 66.5 | 63.7 | 62.3 |
| Top Speed [km/h] | 56.7 | 67.4 | 67.7 | 68.8 | 64.7 | 64.3 |
| Avg. Dist. to Rail [m] | 6.1 | 3.7 | 3.1 | 3.2 | 2.5 | 3.3 |
| Avg. Stride Freq. [Hz] | 2.1 | 2.5 | 2.5 | 2.5 | 2.5 | 2.4 |
| Avg. Stride Length [m] | 4.5 | 7.1 | 7.4 | 7.5 | 7.2 | 7.1 |



Report Created: Sat 29 June 2024 13:23 GMT+10

[] Ranking at each section and finish No data available at this section

No data available NA

-0----





| Horse/Jockey Name | Literacy |
|--------------------------------|-------------------|
| Final Rank | 5 |
| Fastest Section Time (Section) | 0:05.03 (Overall) |
| Top Speed [km/h] (Section) | 69.6 (1000m) |
| Race State | Finished |



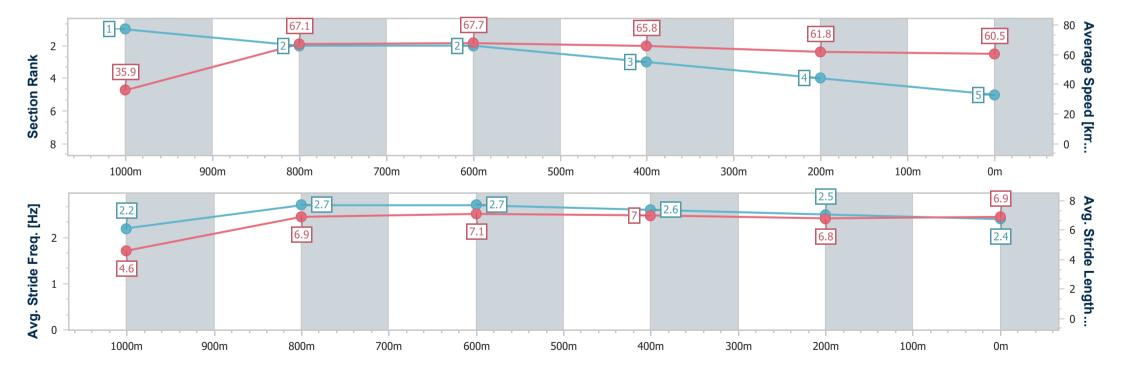
Race 2: THE TERRIFIC TESS Maiden Handicap - 1050m



29 June 2024 - 13:09

Track Rating: Synthetic, Weather: Fine, Rail Position: True

| Section | Overall | 1000m | 800m | 600m | 400m | 200m |
|------------------------|--------------------------|--------------------------|--------------------------|--------------------------|--------------------------|--------------------------|
| Section Times | 1:01.25 [5] (0:05.03) | 0:56.22 [1] (0:10.80) | 0:45.42 [2] (0:10.73) | 0:34.69 [2] (0:11.01) | 0:23.68 [3] (0:11.66) | 0:12.02 [4] (0:12.02) |
| Average Speed [km/h] | 35.9 | 67.1 | 67.7 | 65.8 | 61.8 | 60.5 |
| Top Speed [km/h] | 56.8 | 69.6 | 68.9 | 67.4 | 63.0 | 62.3 |
| Avg. Dist. to Rail [m] | 3.8 | 2.4 | 2.2 | 1.3 | 2.9 | 6.1 |
| Avg. Stride Freq. [Hz] | 2.2 | 2.7 | 2.7 | 2.6 | 2.5 | 2.4 |
| Avg. Stride Length [m] | 4.6 | 6.9 | 7.1 | 7.0 | 6.8 | 6.9 |



Report Created: Sat 29 June 2024 13:23 GMT+10

No data available at this section

[] Ranking at each section and finish

NA No data available

-:----





| Horse/Jockey Name | Jannik |
|--------------------------------|-------------------|
| Final Rank | 6 |
| Fastest Section Time (Section) | 0:05.38 (Overall) |
| Top Speed [km/h] (Section) | 69.0 (800m) |
| Race State | Finished |



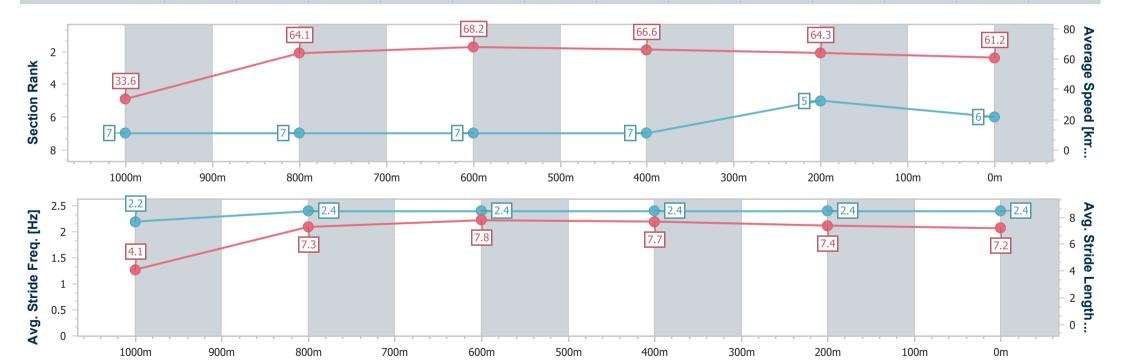
Race 2: THE TERRIFIC TESS Maiden Handicap - 1050m



29 June 2024 - 13:09

Track Rating: Synthetic, Weather: Fine, Rail Position: True

| Section | Overall | 1000m | 800m | 600m | 400m | 200m |
|------------------------|--------------------------|--------------------------|--------------------------|--------------------------|--------------------------|--------------------------|
| Section Times | 1:01.31 [6] (0:05.38) | 0:55.93 [7] (0:11.27) | 0:44.66 [7] (0:10.60) | 0:34.06 [7] (0:10.94) | 0:23.12 [7] (0:11.27) | 0:11.85 [5] (0:11.85) |
| Average Speed [km/h] | 33.6 | 64.1 | 68.2 | 66.6 | 64.3 | 61.2 |
| Top Speed [km/h] | 54.6 | 68.4 | 69.0 | 67.6 | 66.1 | 63.9 |
| Avg. Dist. to Rail [m] | 5.0 | 2.0 | 0.6 | 2.2 | 5.5 | 8.4 |
| Avg. Stride Freq. [Hz] | 2.2 | 2.4 | 2.4 | 2.4 | 2.4 | 2.4 |
| Avg. Stride Length [m] | 4.1 | 7.3 | 7.8 | 7.7 | 7.4 | 7.2 |



Report Created: Sat 29 June 2024 13:23 GMT+10

Ranking at each section and finish [] No data available at this section

No data available NA

-:----





| Horse/Jockey Name | Queen Of The Skies |
|--------------------------------|--------------------|
| Final Rank | 7 |
| Fastest Section Time (Section) | 0:05.33 (Overall) |
| Top Speed [km/h] (Section) | 68.1 (800m) |
| Race State | Finished |



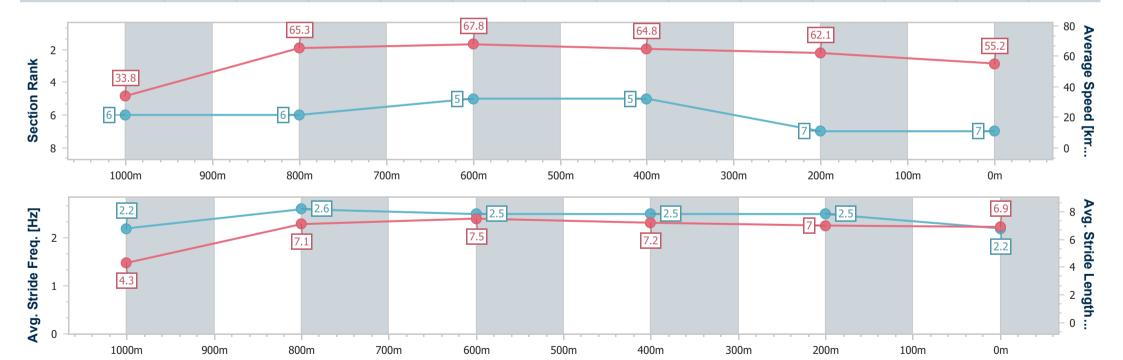
Race 2: THE TERRIFIC TESS Maiden Handicap - 1050m



29 June 2024 - 13:09

Track Rating: Synthetic, Weather: Fine, Rail Position: True

| Section | Overall | 1000m | 800m | 600m | 400m | 200m | | | |
|------------------------|--------------------------|--------------------------|--------------------------|--------------------------|--------------------------|--------------------------|--|--|--|
| Section Times | 1:02.84 [7] (0:05.33) | 0:57.51 [6] (0:11.00) | 0:46.51 [6] (0:10.63) | 0:35.88 [5] (0:11.16) | 0:24.72 [5] (0:11.67) | 0:13.05 [7] (0:13.05) | | | |
| Average Speed [km/h] | 33.8 | 65.3 | 67.8 | 64.8 | 62.1 | 55.2 | | | |
| Top Speed [km/h] | 56.7 | 67.9 | 68.1 | 67.0 | 63.1 | 59.3 | | | |
| Avg. Dist. to Rail [m] | 3.0 | 1.2 | 0.7 | 1.7 | 1.9 | 2.7 | | | |
| Avg. Stride Freq. [Hz] | 2.2 | 2.6 | 2.5 | 2.5 | 2.5 | 2.2 | | | |
| Avg. Stride Length [m] | 4.3 | 7.1 | 7.5 | 7.2 | 7.0 | 6.9 | | | |



Report Created: Sat 29 June 2024 13:23 GMT+10

Ranking at each section and finish [] No data available at this section

No data available NA

-:----



Page 8/8



Race 3: ROLLICKING RACHIE HARMSTON Maiden Handicap - 2000m



29 June 2024 - 13:46

Track Rating: Synthetic, Weather: Fine, Rail Position: True

| Section Field | | 5 | | | | Overall 2:04.12 (0:13.78) | 1800m 1:50.34 (0:11.49) | 1600m 1:38.85 (0:12.32) | 1400m 1:26.53 (0:12.77) | 1200m 1:13.76 (0:12.69) | 1000m 1:01.07 (0:12.48) | 800m 0:48.59 (0:12.00) | Last 600m 0:36.59 | |
|---------------|-----|----------------------|---------|---------------------|--------------------|---------------------------------|-------------------------------|-------------------------------|-------------------------------|-------------------------------|-------------------------------|------------------------------|----------------------|---------------------------|
| Rank | TAB | B Horse/Jockey | Barrier | Top Speed [km/h] | Fastest Section | | | | | | | | | Distance Travelled [m] |
| 1 | 2 | FLAMINGO BEACH | 5 | 65.2 | 0:11.39 | 2:04.12 [1] | 1:50.05 [2] | 1:38.66 [2] | 1:26.53 [1] | 1:13.73 [2] | 1:00.90 [3] | 0:48.27 [4] | 0:36.31 | |
| | | Cody Collis | | 1800m | 1800m | (0:14.07) | (0:11.39) | (0:12.13) | (0:12.80) | (0:12.83) | (0:12.63) | (0:11.96) | | |
| 2 | 5 | SMOKIN MATCH | 10 | 65.9 | 0:11.32 | 2:04.49 [2] | 1:49.91 [10] | 1:38.59 [6] | 1:26.77 [3] | 1:13.90 [3] | 1:01.41 [2] | 0:48.81 [3] | 0:36.89 | +6 |
| | | Andrew Spinks | | 1800m | 1800m | (0:14.58) | (0:11.32) | (0:11.82) | (0:12.87) | (0:12.49) | (0:12.60) | (0:11.92) | | |
| 3 | 8 | BETTER THAN LOVE | 3 | 63.8 | 0:11.72 | 2:04.56 [3] | 1:50.00 [9] | 1:38.28 [10] | 1:26.18 [10] | 1:13.34 [9] | 1:00.53 [10] | 0:48.27 [9] | 0:36.31 | -10 |
| | | Yvette Lewis | | Overall | 1800m | (0:14.56) | (0:11.72) | (0:12.10) | (0:12.84) | (0:12.81) | (0:12.26) | (0:11.96) | | |
| 4 | 3 | HOW YA BEEN ANYWAY | 9 | 64.5 | 0:11.49 | 2:04.57 [4] | 1:50.09 [7] | 1:38.60 [8] | 1:26.56 [7] | 1:13.60 [8] | 1:01.03 [6] | 0:48.91 [2] | 0:36.85 | +5 |
| | | Noel Callow | | 1800m | 1800m | (0:14.48) | (0:11.49) | (0:12.04) | (0:12.96) | (0:12.57) | (0:12.12) | (0:12.06) | | |
| 5 | 4 | MINISTER GARRETT | 1 | 63.5 | 0:11.65 | 2:04.96 [5] | 1:50.68 [6] | 1:39.03 [7] | 1:26.86 [8] | 1:14.03 [7] | 1:01.20 [8] | 0:48.85 [7] | 0:36.94 | -2 |
| | | Noriyuki Masuda | | 1800m | 1800m | (0:14.28) | (0:11.65) | (0:12.17) | (0:12.83) | (0:12.83) | (0:12.35) | (0:11.91) | | |
| 6 | 9 | PRIDE OF PASSION | 4 | 64.4 | 0:11.46 | 2:05.04 [6] | 1:50.90 [4] | 1:39.44 [3] | 1:27.18 [4] | 1:14.34 [4] | 1:01.55 [4] | 0:49.10 [5] | 0:37.03 | -16 |
| | | Amy Graham | | 1800m | 1800m | (0:14.14) | (0:11.46) | (0:12.26) | (0:12.84) | (0:12.79) | (0:12.45) | (0:12.07) | | |
| 7 | 10 | STILETTOS | 8 | 63.4 | 0:11.68 | 2:05.35 [7] | 1:51.27 [3] | 1:39.59 [4] | 1:27.47 [5] | 1:14.55 [5] | 1:01.86 [5] | 0:49.40 [6] | 0:37.38 | +0 |
| | | Michael Cahill | | 1800m | 1800m | (0:14.08) | (0:11.68) | (0:12.12) | (0:12.92) | (0:12.69) | (0:12.46) | (0:12.02) | | |
| 8 | 6 | HIMEJI | 6 | 64.1 | 0:11.56 | 2:05.42 [8] | 1:50.92 [8] | 1:39.36 [9] | 1:27.12 [9] | 1:14.06 [11] | 1:01.31 [11] | 0:48.96 [11] | 0:36.94 | -2 |
| | | Gregory Walters | | 1800m | 1800m | (0:14.50) | (0:11.56) | (0:12.24) | (0:13.06) | (0:12.75) | (0:12.35) | (0:12.02) | | |
| 9 | 1 | ALWAYS SPLIT TENS | 11 | 64.5 | 0:11.49 | 2:05.42 [9] | 1:51.64 [1] | 1:40.15 [1] | 1:27.80 [2] | 1:15.06 [1] | 1:02.37 [1] | 0:49.89 [1] | 0:37.89 | -7 |
| | | Jag Guthmann-Chester | | 1800m | 1800m | (0:13.78) | (0:11.49) | (0:12.35) | (0:12.74) | (0:12.69) | (0:12.48) | (0:12.00) | | |
| 10 | 11 | THE HIPPY | 2 | 63.4 | 0:11.63 | 2:06.14 [10] | 1:51.88 [5] | 1:40.25 [5] | 1:28.16 [6] | 1:15.24 [6] | 1:02.46 [7] | 0:50.01 [8] | 0:38.08 | +7 |
| | | Shania Willis | | 1800m | 1800m | (0:14.26) | (0:11.63) | (0:12.09) | (0:12.92) | (0:12.78) | (0:12.45) | (0:11.93) | | |

Report Created: Sat 29 June 2024 14:11 GMT+10 (Note: Timing is based on position data)

[] Ranking at each section and finish .:-..- No data available at this section

No data available

NA





Race 3: ROLLICKING RACHIE HARMSTON Maiden Handicap - 2000m



29 June 2024 - 13:46

Track Rating: Synthetic, Weather: Fine, Rail Position: True

| Sect Field | | nes | | | | | Overall 2:04.12 (0:13.78) | 1800m 1:50.34 (0:11.49) | 1600m 1:38.85 (0:12.32) | 1400m 1:26.53 (0:12.77) | 1200m 1:13.76 (0:12.69) | 1000m 1:01.07 (0:12.48) | 800m 0:48.59 (0:12.00) | Last 600m 0:36.59 | |
|---------------|-----|-----|---------------|---------|---------------------|--------------------|---------------------------------|-------------------------------|-------------------------------|-------------------------------|-------------------------------|-------------------------------|------------------------------|----------------------|---------------------------|
| Ran | k T | AB | Horse/Jockey | Barrier | Top Speed [km/h] | Fastest Section | | | | | | | | | Distance Travelled [m] |
| 11 | | 7 | THE GARF | 7 | 63.0 | 0:11.64 | 2:06.45 [11] | 1:51.70 [11] | 1:40.06 [11] | 1:27.95 [11] | 1:15.10 [10] | 1:02.47 [9] | 0:50.11 [10] | 0:38.02 | +3 |
| | | | Casey Waddell | | 600m | 1800m | (0:14.75) | (0:11.64) | (0:12.11) | (0:12.85) | (0:12.63) | (0:12.36) | (0:12.09) | | |

Report Created: Sat 29 June 2024 14:11 GMT+10 (Note: Timing is based on position data)

[]

NA

Ranking at each section and finish No data available at this section

No data available at this section No data available





Race 3: ROLLICKING RACHIE HARMSTON Maiden Handicap - 2000m



29 June 2024 - 13:46

Track Rating: Synthetic, Weather: Fine, Rail Position: True

| Section Field | | 5 | | | | 600m 0:36.59 (0:11.98) | 400m 0:24.61 (0:12.38) | 200m 0:12.23 (0:12.23) | | Last 600m 0:36.59 | ı |
|---------------|-----|----------------------|---------|---------------------|--------------------|------------------------------|------------------------------|------------------------------|---------|----------------------|---------------------------|
| Rank | TAE | B Horse/Jockey | Barrier | Top Speed [km/h] | Fastest Section | | | | Margin | | Distance Travelled [m] |
| 1 | 2 | FLAMINGO BEACH | 5 | 65.2 | 0:11.39 | 0:36.31 [4] | 0:24.33 [4] | 0:12.22 [2] | 2:04.12 | 0:36.31 | |
| | | Cody Collis | | 1800m | 1800m | (0:11.98) | (0:12.11) | (0:12.22) | | | |
| 2 | 5 | SMOKIN MATCH | 10 | 65.9 | 0:11.32 | 0:36.89 [2] | 0:24.98 [1] | 0:12.58 [3] | 2L | 0:36.89 | +6 |
| | | Andrew Spinks | | 1800m | 1800m | (0:11.91) | (0:12.40) | (0:12.58) | | | |
| 3 | 8 | BETTER THAN LOVE | 3 | 63.8 | 0:11.72 | 0:36.31 [9] | 0:24.50 [7] | 0:12.39 [4] | 2.3L | 0:36.31 | -10 |
| | | Yvette Lewis | | Overall | 1800m | (0:11.81) | (0:12.11) | (0:12.39) | | | |
| 4 | 3 | HOW YA BEEN ANYWAY | 9 | 64.5 | 0:11.49 | 0:36.85 [3] | 0:24.99 [2] | 0:12.68 [1] | 2.4L | 0:36.85 | +5 |
| | | Noel Callow | | 1800m | 1800m | (0:11.86) | (0:12.31) | (0:12.68) | | | |
| 5 | 4 | MINISTER GARRETT | 1 | 63.5 | 0:11.65 | 0:36.94 [7] | 0:24.95 [6] | 0:12.62 [7] | 4.7L | 0:36.94 | -2 |
| | | Noriyuki Masuda | | 1800m | 1800m | (0:11.99) | (0:12.33) | (0:12.62) | | | |
| 6 | 9 | PRIDE OF PASSION | 4 | 64.4 | 0:11.46 | 0:37.03 [6] | 0:24.96 [8] | 0:12.52 [8] | 5.1L | 0:37.03 | -16 |
| | | Amy Graham | | 1800m | 1800m | (0:12.07) | (0:12.44) | (0:12.52) | | | |
| 7 | 10 | STILETTOS | 8 | 63.4 | 0:11.68 | 0:37.38 [5] | 0:25.49 [5] | 0:13.15 [5] | 6.9L | 0:37.38 | +0 |
| | | Michael Cahill | | 1800m | 1800m | (0:11.89) | (0:12.34) | (0:13.15) | | | |
| 8 | 6 | HIMEJI | 6 | 64.1 | 0:11.56 | 0:36.94 [11] | 0:25.01 [10] | 0:12.69 [9] | 7.3L | 0:36.94 | -2 |
| | | Gregory Walters | | 1800m | 1800m | (0:11.93) | (0:12.32) | (0:12.69) | | | |
| 9 | 1 | ALWAYS SPLIT TENS | 11 | 64.5 | 0:11.49 | 0:37.89 [1] | 0:25.67 [3] | 0:13.09 [6] | 7.4L | 0:37.89 | -7 |
| | | Jag Guthmann-Chester | | 1800m | 1800m | (0:12.22) | (0:12.58) | (0:13.09) | | | |
| 10 | 11 | THE HIPPY | 2 | 63.4 | 0:11.63 | 0:38.08 [8] | 0:25.76 [9] | 0:12.96 [10] | 11.4L | 0:38.08 | +7 |
| | | Shania Willis | | 1800m | 1800m | (0:12.32) | (0:12.80) | (0:12.96) | | | |

Report Created: Sat 29 June 2024 14:11 GMT+10 (Note: Timing is based on position data)

[] Ranking at each section and finish .:-..- No data available at this section

No data available

NA





Casey Waddell

600m

1800m

(0:12.21)

Aquis Park Gold Coast Poly QLD Professional

Race 3: ROLLICKING RACHIE HARMSTON Maiden Handicap - 2000m



29 June 2024 - 13:46

Track Rating: Synthetic, Weather: Fine, Rail Position: True

| | ectio | | | | | | 600m | 400m | 200m | | Last 600m | |
|---|--------|------|--------------|---------|---------------------|--------------------|----------------------|----------------------|----------------------|--------|-----------|---------------------------|
| - | ield I | imes | | | | | 0:36.59 (0:11.98) | 0:24.61 (0:12.38) | 0:12.23 (0:12.23) | | 0:36.59 | |
| F | Rank | TAB | Horse/Jockey | Barrier | Top Speed [km/h] | Fastest Section | | | | Margin | | Distance Travelled [m] |
| | | | THE GARF | | 63.0 | 0:11.64 | 0:38.02 [10] | 0:25.81 [11] | 0:13.08 [11] | 13.2L | 0:38.02 | +3 |

(0:13.08)

(0:12.73)



[] Ranking at each section and finish:---- No data available at this sectionNA No data available





Horse/Jockey Name Flamingo Beach **Final Rank Fastest Section Time (Section)** 0:11.39 (1800m) Top Speed [km/h] (Section) 65.2 (1800m) Race State Finished



Aguis Park Gold Coast Poly QLD Professional

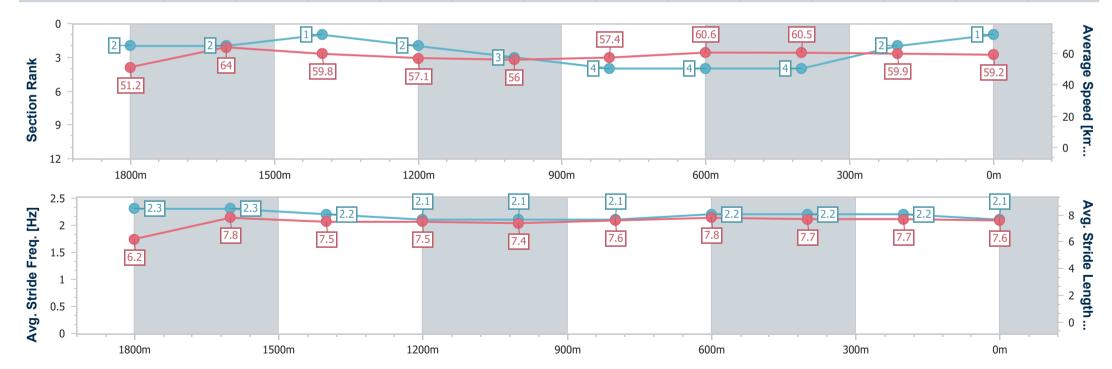
Race 3: ROLLICKING RACHIE HARMSTON Maiden Handicap - AQUIS PARK 2000m



29 June 2024 - 13:46

Track Rating: Synthetic, Weather: Fine, Rail Position: True

| Section | Overall | 1800m | 1600m | 1400m | 1200m | 1000m | 800m | 600m | 400m | 200m | | |
|------------------------|--------------------------|--------------------------|--------------------------|--------------------------|--------------------------|--------------------------|--------------------------|--------------------------|--------------------------|--------------------------|--|--|
| Section Times | 2:04.12 [1] (0:14.07) | 1:50.05 [2] (0:11.39) | 1:38.66 [2] (0:12.13) | 1:26.53 [1] (0:12.80) | 1:13.73 [2] (0:12.83) | 1:00.90 [3] (0:12.63) | 0:48.27 [4] (0:11.96) | 0:36.31 [4] (0:11.98) | 0:24.33 [4] (0:12.11) | 0:12.22 [2] (0:12.22) | | |
| Average Speed [km/h] | 51.2 | 64.0 | 59.8 | 57.1 | 56.0 | 57.4 | 60.6 | 60.5 | 59.9 | 59.2 | | |
| Top Speed [km/h] | 64.1 | 65.2 | 61.6 | 57.9 | 57.4 | 59.0 | 61.3 | 62.0 | 60.5 | 60.0 | | |
| Avg. Dist. to Rail [m] | 4.4 | 3.8 | 2.2 | 1.7 | 1.8 | 1.9 | 1.5 | 1.7 | 2.7 | 5.1 | | |
| Avg. Stride Freq. [Hz] | 2.3 | 2.3 | 2.2 | 2.1 | 2.1 | 2.1 | 2.2 | 2.2 | 2.2 | 2.1 | | |
| Avg. Stride Length [m] | 6.2 | 7.8 | 7.5 | 7.5 | 7.4 | 7.6 | 7.8 | 7.7 | 7.7 | 7.6 | | |



Report Created: Sat 29 June 2024 14:11 GMT+10

[] Ranking at each section and finish

No data available at this section -0----

NA No data available



Page 5/15



| Horse/Jockey Name | Smokin Match |
|--------------------------------|-----------------|
| Final Rank | 2 |
| Fastest Section Time (Section) | 0:11.32 (1800m) |
| Top Speed [km/h] (Section) | 65.9 (1800m) |
| Raco Stato | Finished |



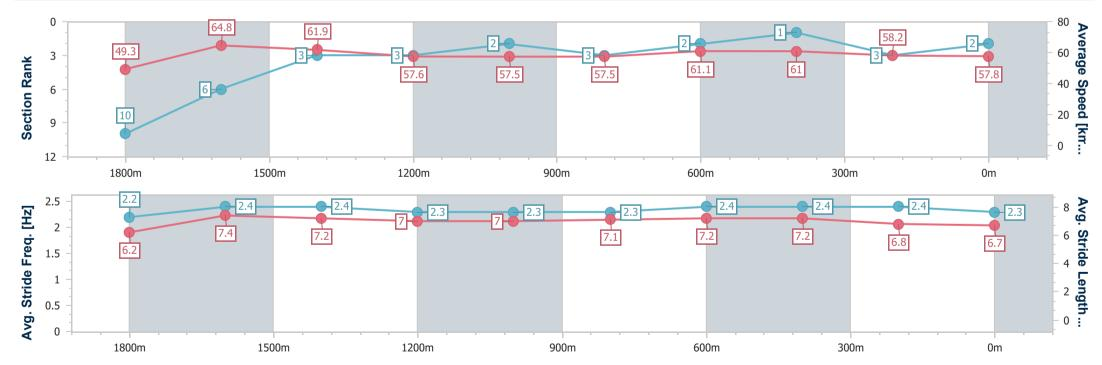
Race 3: ROLLICKING RACHIE HARMSTON Maiden Handicap - AQUIS PARK 2000m



29 June 2024 - 13:46

Track Rating: Synthetic, Weather: Fine, Rail Position: True

| Section | Overall | 1800m | 1600m | 1400m | 1200m | 1000m | 800m | 600m | 400m | 200m | | |
|------------------------|--------------------------|---------------------------|--------------------------|--------------------------|--------------------------|--------------------------|--------------------------|--------------------------|--------------------------|--------------------------|--|--|
| Section Times | 2:04.49 [2] (0:14.58) | 1:49.91 [10] (0:11.32) | 1:38.59 [6] (0:11.82) | 1:26.77 [3] (0:12.87) | 1:13.90 [3] (0:12.49) | 1:01.41 [2] (0:12.60) | 0:48.81 [3] (0:11.92) | 0:36.89 [2] (0:11.91) | 0:24.98 [1] (0:12.40) | 0:12.58 [3] (0:12.58) | | |
| Average Speed [km/h] | 49.3 | 64.8 | 61.9 | 57.6 | 57.5 | 57.5 | 61.1 | 61.0 | 58.2 | 57.8 | | |
| Top Speed [km/h] | 63.5 | 65.9 | 63.6 | 60.0 | 60.4 | 60.3 | 62.5 | 62.6 | 58.8 | 60.2 | | |
| Avg. Dist. to Rail [m] | 7.5 | 4.2 | 4.7 | 3.4 | 3.7 | 2.5 | 1.7 | 1.8 | 3.1 | 6.3 | | |
| Avg. Stride Freq. [Hz] | 2.2 | 2.4 | 2.4 | 2.3 | 2.3 | 2.3 | 2.4 | 2.4 | 2.4 | 2.3 | | |
| Avg. Stride Length [m] | 6.2 | 7.4 | 7.2 | 7.0 | 7.0 | 7.1 | 7.2 | 7.2 | 6.8 | 6.7 | | |



Report Created: Sat 29 June 2024 14:11 GMT+10

[] Ranking at each section and finish

No data available at this section -0----

No data available NA



Page 6/15



| Horse/Jockey Name | Better Than Love |
|--------------------------------|------------------|
| Final Rank | 3 |
| Fastest Section Time (Section) | 0:11.72 (1800m) |
| Top Speed [km/h] (Section) | 63.8 (Overall) |
| Race State | Finished |



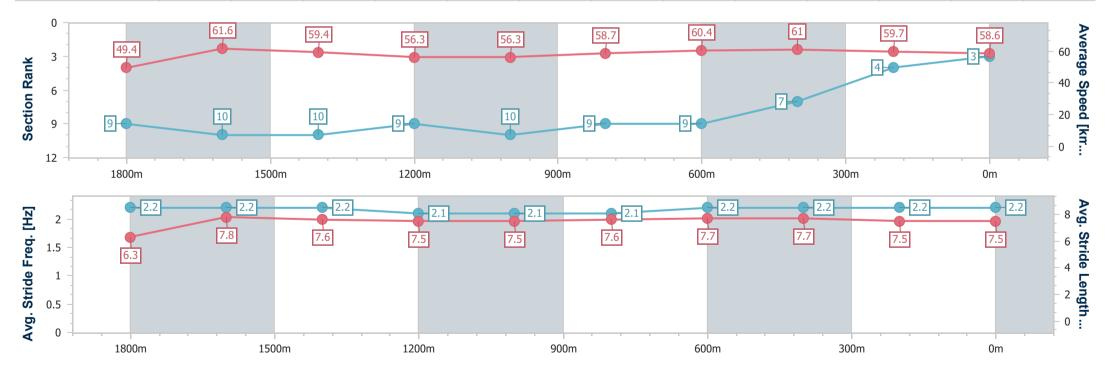
Race 3: ROLLICKING RACHIE HARMSTON Maiden Handicap - AQUIS PARK



29 June 2024 - 13:46

Track Rating: Synthetic, Weather: Fine, Rail Position: True

| Section | Overall | 1800m | 1600m | 1400m | 1200m | 1000m | 800m | 600m | 400m | 200m | | |
|------------------------|--------------------------|--------------------------|---------------------------|---------------------------|--------------------------|---------------------------|--------------------------|--------------------------|--------------------------|--------------------------|--|--|
| Section Times | 2:04.56 [3] (0:14.56) | 1:50.00 [9] (0:11.72) | 1:38.28 [10] (0:12.10) | 1:26.18 [10] (0:12.84) | 1:13.34 [9] (0:12.81) | 1:00.53 [10] (0:12.26) | 0:48.27 [9] (0:11.96) | 0:36.31 [9] (0:11.81) | 0:24.50 [7] (0:12.11) | 0:12.39 [4] (0:12.39) | | |
| Average Speed [km/h] | 49.4 | 61.6 | 59.4 | 56.3 | 56.3 | 58.7 | 60.4 | 61.0 | 59.7 | 58.6 | | |
| Top Speed [km/h] | 63.8 | 62.5 | 60.7 | 58.4 | 58.0 | 60.4 | 63.4 | 63.4 | 60.8 | 59.0 | | |
| Avg. Dist. to Rail [m] | 1.4 | 0.4 | 0.6 | 0.4 | 0.9 | 0.7 | 0.3 | 0.5 | 3.4 | 3.6 | | |
| Avg. Stride Freq. [Hz] | 2.2 | 2.2 | 2.2 | 2.1 | 2.1 | 2.1 | 2.2 | 2.2 | 2.2 | 2.2 | | |
| Avg. Stride Length [m] | 6.3 | 7.8 | 7.6 | 7.5 | 7.5 | 7.6 | 7.7 | 7.7 | 7.5 | 7.5 | | |



Report Created: Sat 29 June 2024 14:11 GMT+10

[] Ranking at each section and finish

No data available at this section -0----

No data available NA



Page 7/15



| Horse/Jockey Name | How Ya Been Anyway |
|--------------------------------|--------------------|
| Final Rank | 4 |
| Fastest Section Time (Section) | 0:11.49 (1800m) |
| Top Speed [km/h] (Section) | 64.5 (1800m) |
| Pace State | Finished |



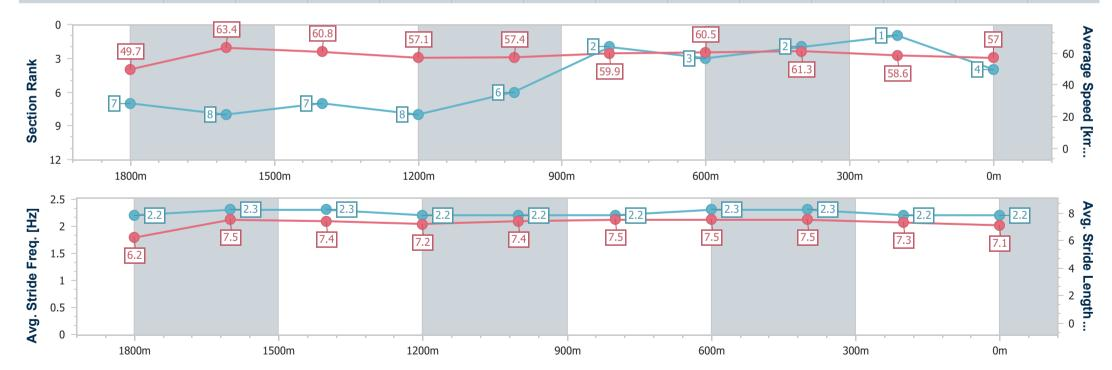
Race 3: ROLLICKING RACHIE HARMSTON Maiden Handicap - AQUIS PARK 2000m



29 June 2024 - 13:46

Track Rating: Synthetic, Weather: Fine, Rail Position: True

| Section | Overall | 1800m | 1600m | 1400m | 1200m | 1000m | 800m | 600m | 400m | 200m | | |
|------------------------|--------------------------|--------------------------|--------------------------|--------------------------|--------------------------|--------------------------|--------------------------|--------------------------|--------------------------|--------------------------|--|--|
| Section Times | 2:04.57 [4] (0:14.48) | 1:50.09 [7] (0:11.49) | 1:38.60 [8] (0:12.04) | 1:26.56 [7] (0:12.96) | 1:13.60 [8] (0:12.57) | 1:01.03 [6] (0:12.12) | 0:48.91 [2] (0:12.06) | 0:36.85 [3] (0:11.86) | 0:24.99 [2] (0:12.31) | 0:12.68 [1] (0:12.68) | | |
| Average Speed [km/h] | 49.7 | 63.4 | 60.8 | 57.1 | 57.4 | 59.9 | 60.5 | 61.3 | 58.6 | 57.0 | | |
| Top Speed [km/h] | 62.5 | 64.5 | 62.2 | 59.0 | 59.4 | 61.2 | 61.4 | 62.0 | 59.7 | 58.0 | | |
| Avg. Dist. to Rail [m] | 6.5 | 3.2 | 4.1 | 3.7 | 3.4 | 3.0 | 2.7 | 1.6 | 2.9 | 6.3 | | |
| Avg. Stride Freq. [Hz] | 2.2 | 2.3 | 2.3 | 2.2 | 2.2 | 2.2 | 2.3 | 2.3 | 2.2 | 2.2 | | |
| Avg. Stride Length [m] | 6.2 | 7.5 | 7.4 | 7.2 | 7.4 | 7.5 | 7.5 | 7.5 | 7.3 | 7.1 | | |



Report Created: Sat 29 June 2024 14:11 GMT+10

[] Ranking at each section and finish

No data available at this section -0----

No data available NA



Page 8/15



| Horse/Jockey Name | Minister Garrett |
|--------------------------------|------------------|
| Final Rank | 5 |
| Fastest Section Time (Section) | 0:11.65 (1800m) |
| Top Speed [km/h] (Section) | 63.5 (1800m) |
| Race State | Finished |



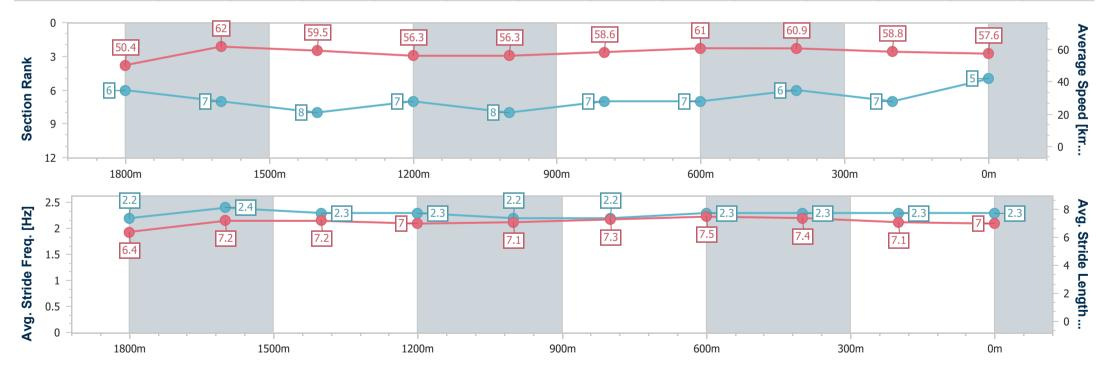
Race 3: ROLLICKING RACHIE HARMSTON Maiden Handicap - AQUIS PARK



29 June 2024 - 13:46

Track Rating: Synthetic, Weather: Fine, Rail Position: True

| Section | Overall | 1800m | 1600m | 1400m | 1200m | 1000m | 800m | 600m | 400m | 200m | | |
|------------------------|--------------------------|--------------------------|--------------------------|--------------------------|--------------------------|--------------------------|--------------------------|--------------------------|--------------------------|--------------------------|--|--|
| Section Times | 2:04.96 [5] (0:14.28) | 1:50.68 [6] (0:11.65) | 1:39.03 [7] (0:12.17) | 1:26.86 [8] (0:12.83) | 1:14.03 [7] (0:12.83) | 1:01.20 [8] (0:12.35) | 0:48.85 [7] (0:11.91) | 0:36.94 [7] (0:11.99) | 0:24.95 [6] (0:12.33) | 0:12.62 [7] (0:12.62) | | |
| Average Speed [km/h] | 50.4 | 62.0 | 59.5 | 56.3 | 56.3 | 58.6 | 61.0 | 60.9 | 58.8 | 57.6 | | |
| Top Speed [km/h] | 61.8 | 63.5 | 61.3 | 57.4 | 57.6 | 60.2 | 62.1 | 62.7 | 59.6 | 58.5 | | |
| Avg. Dist. to Rail [m] | 1.0 | 0.9 | 1.1 | 0.8 | 1.2 | 1.9 | 1.9 | 2.9 | 6.2 | 9.5 | | |
| Avg. Stride Freq. [Hz] | 2.2 | 2.4 | 2.3 | 2.3 | 2.2 | 2.2 | 2.3 | 2.3 | 2.3 | 2.3 | | |
| Avg. Stride Length [m] | 6.4 | 7.2 | 7.2 | 7.0 | 7.1 | 7.3 | 7.5 | 7.4 | 7.1 | 7.0 | | |



Report Created: Sat 29 June 2024 14:11 GMT+10

[] Ranking at each section and finish

No data available at this section -0----

No data available NA



Page 9/15



| Horse/Jockey Name | Pride Of Passion |
|--------------------------------|------------------|
| Final Rank | 6 |
| Fastest Section Time (Section) | 0:11.46 (1800m) |
| Top Speed [km/h] (Section) | 64.4 (1800m) |
| Pace State | Finished |



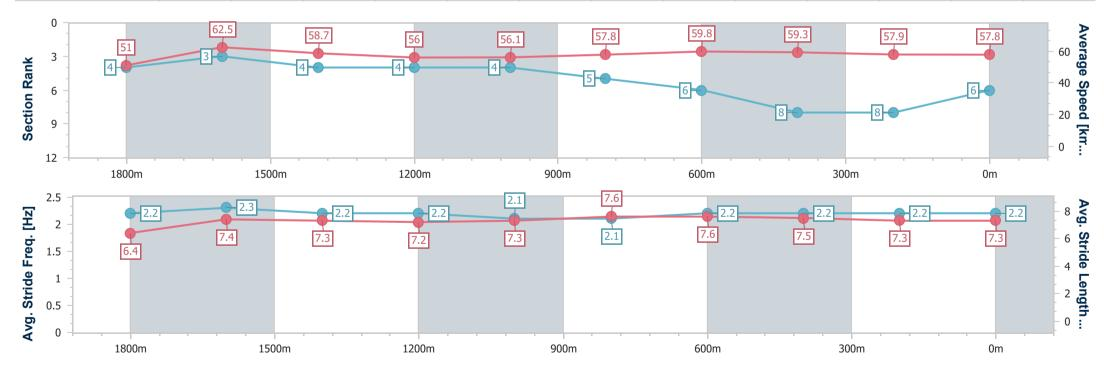
Race 3: ROLLICKING RACHIE HARMSTON Maiden Handicap - AQUIS PARK 2000m



29 June 2024 - 13:46

Track Rating: Synthetic, Weather: Fine, Rail Position: True

| Section | Overall | 1800m | 1600m | 1400m | 1200m | 1000m | 800m | 600m | 400m | 200m | | |
|------------------------|--------------------------|--------------------------|--------------------------|--------------------------|--------------------------|--------------------------|--------------------------|--------------------------|--------------------------|--------------------------|--|--|
| Section Times | 2:05.04 [6] (0:14.14) | 1:50.90 [4] (0:11.46) | 1:39.44 [3] (0:12.26) | 1:27.18 [4] (0:12.84) | 1:14.34 [4] (0:12.79) | 1:01.55 [4] (0:12.45) | 0:49.10 [5] (0:12.07) | 0:37.03 [6] (0:12.07) | 0:24.96 [8] (0:12.44) | 0:12.52 [8] (0:12.52) | | |
| Average Speed [km/h] | 51.0 | 62.5 | 58.7 | 56.0 | 56.1 | 57.8 | 59.8 | 59.3 | 57.9 | 57.8 | | |
| Top Speed [km/h] | 64.3 | 64.4 | 60.4 | 58.6 | 57.7 | 58.4 | 61.1 | 60.8 | 58.5 | 59.3 | | |
| Avg. Dist. to Rail [m] | 2.1 | 0.4 | 0.4 | 0.3 | 0.6 | 0.4 | 0.3 | 0.5 | 1.0 | 1.3 | | |
| Avg. Stride Freq. [Hz] | 2.2 | 2.3 | 2.2 | 2.2 | 2.1 | 2.1 | 2.2 | 2.2 | 2.2 | 2.2 | | |
| Avg. Stride Length [m] | 6.4 | 7.4 | 7.3 | 7.2 | 7.3 | 7.6 | 7.6 | 7.5 | 7.3 | 7.3 | | |



Report Created: Sat 29 June 2024 14:11 GMT+10

[] Ranking at each section and finish

No data available at this section -0----

No data available NA



Page 10/15



| Horse/Jockey Name | Stilettos |
|--------------------------------|-----------------|
| Final Rank | 7 |
| Fastest Section Time (Section) | 0:11.68 (1800m) |
| Top Speed [km/h] (Section) | 63.4 (1800m) |
| Race State | Finished |



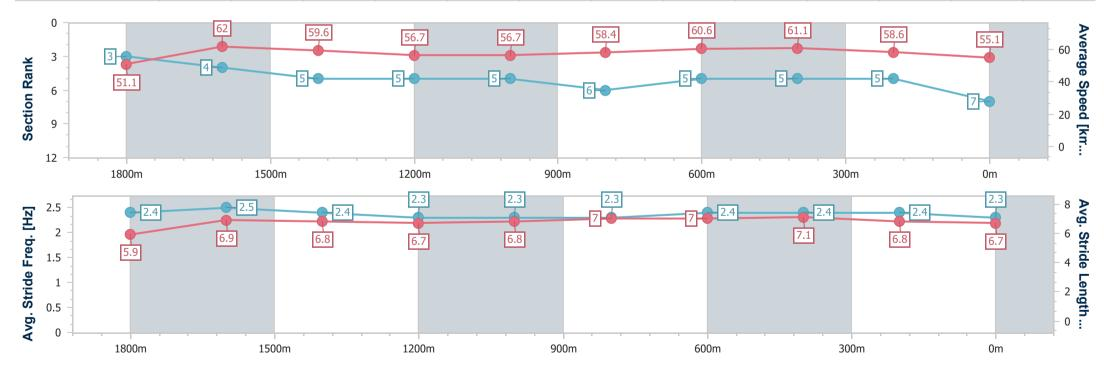
Race 3: ROLLICKING RACHIE HARMSTON Maiden Handicap - AQUIS PARK 2000m



29 June 2024 - 13:46

Track Rating: Synthetic, Weather: Fine, Rail Position: True

| Section | Overall | 1800m | 1600m | 1400m | 1200m | 1000m | 800m | 600m | 400m | 200m | | |
|------------------------|--------------------------|--------------------------|--------------------------|--------------------------|--------------------------|--------------------------|--------------------------|--------------------------|--------------------------|--------------------------|--|--|
| Section Times | 2:05.35 [7] (0:14.08) | 1:51.27 [3] (0:11.68) | 1:39.59 [4] (0:12.12) | 1:27.47 [5] (0:12.92) | 1:14.55 [5] (0:12.69) | 1:01.86 [5] (0:12.46) | 0:49.40 [6] (0:12.02) | 0:37.38 [5] (0:11.89) | 0:25.49 [5] (0:12.34) | 0:13.15 [5] (0:13.15) | | |
| Average Speed [km/h] | 51.1 | 62.0 | 59.6 | 56.7 | 56.7 | 58.4 | 60.6 | 61.1 | 58.6 | 55.1 | | |
| Top Speed [km/h] | 63.0 | 63.4 | 60.9 | 58.4 | 58.1 | 59.7 | 61.5 | 62.4 | 59.7 | 56.9 | | |
| Avg. Dist. to Rail [m] | 5.0 | 0.9 | 1.7 | 1.9 | 2.2 | 2.8 | 2.5 | 1.8 | 4.1 | 7.6 | | |
| Avg. Stride Freq. [Hz] | 2.4 | 2.5 | 2.4 | 2.3 | 2.3 | 2.3 | 2.4 | 2.4 | 2.4 | 2.3 | | |
| Avg. Stride Length [m] | 5.9 | 6.9 | 6.8 | 6.7 | 6.8 | 7.0 | 7.0 | 7.1 | 6.8 | 6.7 | | |



Report Created: Sat 29 June 2024 14:11 GMT+10

[] Ranking at each section and finish

No data available at this section -0----

No data available NA



Page 11/15



| Horse/Jockey Name | Himeji |
|--------------------------------|-----------------|
| Final Rank | 8 |
| Fastest Section Time (Section) | 0:11.56 (1800m) |
| Top Speed [km/h] (Section) | 64.1 (1800m) |
| Race State | Finished |



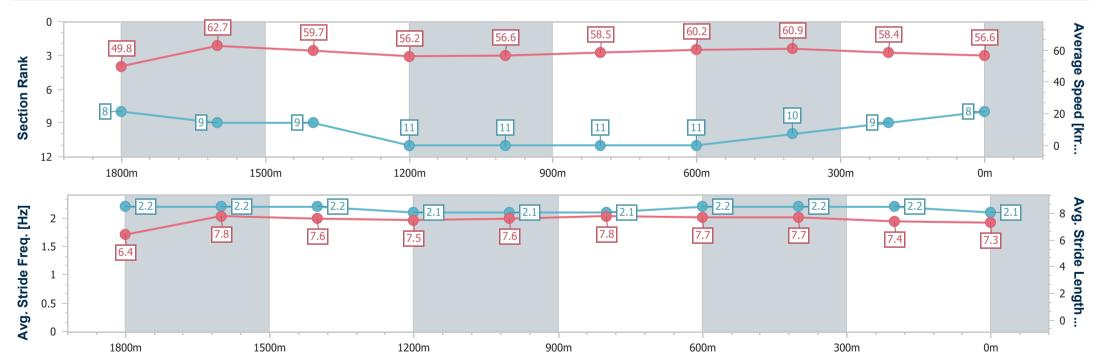
Race 3: ROLLICKING RACHIE HARMSTON Maiden Handicap - AQUIS PARK 2000m



29 June 2024 - 13:46

Track Rating: Synthetic, Weather: Fine, Rail Position: True

| Section | Overall | 1800m | 1600m | 1400m | 1200m | 1000m | 800m | 600m | 400m | 200m | | |
|------------------------|--------------------------|--------------------------|--------------------------|--------------------------|---------------------------|---------------------------|---------------------------|---------------------------|---------------------------|--------------------------|--|--|
| Section Times | 2:05.42 [8] (0:14.50) | 1:50.92 [8] (0:11.56) | 1:39.36 [9] (0:12.24) | 1:27.12 [9] (0:13.06) | 1:14.06 [11] (0:12.75) | 1:01.31 [11] (0:12.35) | 0:48.96 [11] (0:12.02) | 0:36.94 [11] (0:11.93) | 0:25.01 [10] (0:12.32) | 0:12.69 [9] (0:12.69) | | |
| Average Speed [km/h] | 49.8 | 62.7 | 59.7 | 56.2 | 56.6 | 58.5 | 60.2 | 60.9 | 58.4 | 56.6 | | |
| Top Speed [km/h] | 62.4 | 64.1 | 62.8 | 57.4 | 57.7 | 59.7 | 62.9 | 63.2 | 59.1 | 59.2 | | |
| Avg. Dist. to Rail [m] | 3.5 | 2.0 | 3.3 | 2.5 | 1.9 | 1.5 | 1.3 | 1.4 | 1.1 | 4.9 | | |
| Avg. Stride Freq. [Hz] | 2.2 | 2.2 | 2.2 | 2.1 | 2.1 | 2.1 | 2.2 | 2.2 | 2.2 | 2.1 | | |
| Avg. Stride Length [m] | 6.4 | 7.8 | 7.6 | 7.5 | 7.6 | 7.8 | 7.7 | 7.7 | 7.4 | 7.3 | | |



Report Created: Sat 29 June 2024 14:11 GMT+10

[] Ranking at each section and finish

No data available at this section -0----

No data available NA





Horse/Jockey Name **Always Split Tens Final Rank** 9 0:11.49 (1800m) **Fastest Section Time (Section)** Top Speed [km/h] (Section) 64.5 (1800m) Race State Finished



Aguis Park Gold Coast Poly QLD Professional

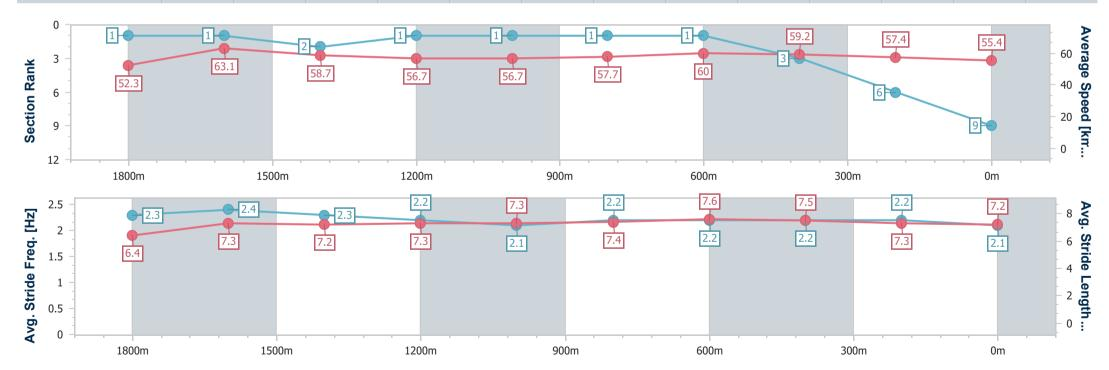
Race 3: ROLLICKING RACHIE HARMSTON Maiden Handicap - AQUIS PARK 2000m



29 June 2024 - 13:46

Track Rating: Synthetic, Weather: Fine, Rail Position: True

| Section | Overall | 1800m | 1600m | 1400m | 1200m | 1000m | 800m | 600m | 400m | 200m | | |
|------------------------|--------------------------|--------------------------|--------------------------|--------------------------|--------------------------|--------------------------|--------------------------|--------------------------|--------------------------|--------------------------|--|--|
| Section Times | 2:05.42 [9] (0:13.78) | 1:51.64 [1] (0:11.49) | 1:40.15 [1] (0:12.35) | 1:27.80 [2] (0:12.74) | 1:15.06 [1] (0:12.69) | 1:02.37 [1] (0:12.48) | 0:49.89 [1] (0:12.00) | 0:37.89 [1] (0:12.22) | 0:25.67 [3] (0:12.58) | 0:13.09 [6] (0:13.09) | | |
| Average Speed [km/h] | 52.3 | 63.1 | 58.7 | 56.7 | 56.7 | 57.7 | 60.0 | 59.2 | 57.4 | 55.4 | | |
| Top Speed [km/h] | 64.2 | 64.5 | 60.2 | 59.1 | 57.8 | 58.2 | 61.4 | 61.0 | 58.0 | 56.9 | | |
| Avg. Dist. to Rail [m] | 8.1 | 2.6 | 1.8 | 0.8 | 0.1 | 0.1 | 0.5 | 0.8 | 1.9 | 4.9 | | |
| Avg. Stride Freq. [Hz] | 2.3 | 2.4 | 2.3 | 2.2 | 2.1 | 2.2 | 2.2 | 2.2 | 2.2 | 2.1 | | |
| Avg. Stride Length [m] | 6.4 | 7.3 | 7.2 | 7.3 | 7.3 | 7.4 | 7.6 | 7.5 | 7.3 | 7.2 | | |



Report Created: Sat 29 June 2024 14:11 GMT+10

[] Ranking at each section and finish

No data available at this section -:----

NA No data available



Page 13/15



| Horse/Jockey Name | The Hippy |
|--------------------------------|-----------------|
| Final Rank | 10 |
| Fastest Section Time (Section) | 0:11.63 (1800m) |
| Top Speed [km/h] (Section) | 63.4 (1800m) |
| Race State | Finished |



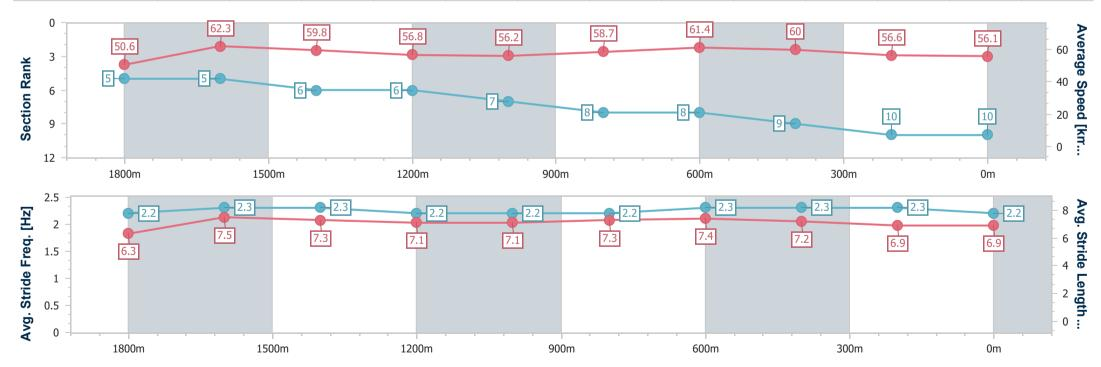
Race 3: ROLLICKING RACHIE HARMSTON Maiden Handicap - AQUIS PARK 2000m



29 June 2024 - 13:46

Track Rating: Synthetic, Weather: Fine, Rail Position: True

| Section | Overall | 1800m | 1600m | 1400m | 1200m | 1000m | 800m | 600m | 400m | 200m | | |
|------------------------|---------------------------|--------------------------|--------------------------|--------------------------|--------------------------|--------------------------|--------------------------|--------------------------|--------------------------|---------------------------|--|--|
| Section Times | 2:06.14 [10] (0:14.26) | 1:51.88 [5] (0:11.63) | 1:40.25 [5] (0:12.09) | 1:28.16 [6] (0:12.92) | 1:15.24 [6] (0:12.78) | 1:02.46 [7] (0:12.45) | 0:50.01 [8] (0:11.93) | 0:38.08 [8] (0:12.32) | 0:25.76 [9] (0:12.80) | 0:12.96 [10] (0:12.96) | | |
| Average Speed [km/h] | 50.6 | 62.3 | 59.8 | 56.8 | 56.2 | 58.7 | 61.4 | 60.0 | 56.6 | 56.1 | | |
| Top Speed [km/h] | 63.1 | 63.4 | 62.4 | 58.0 | 57.1 | 60.1 | 62.7 | 62.4 | 57.7 | 58.9 | | |
| Avg. Dist. to Rail [m] | 1.9 | 1.2 | 2.3 | 2.3 | 2.8 | 3.3 | 3.6 | 5.1 | 5.4 | 5.5 | | |
| Avg. Stride Freq. [Hz] | 2.2 | 2.3 | 2.3 | 2.2 | 2.2 | 2.2 | 2.3 | 2.3 | 2.3 | 2.2 | | |
| Avg. Stride Length [m] | 6.3 | 7.5 | 7.3 | 7.1 | 7.1 | 7.3 | 7.4 | 7.2 | 6.9 | 6.9 | | |



Report Created: Sat 29 June 2024 14:11 GMT+10

[] Ranking at each section and finish

No data available at this section -0----

No data available NA



Page 14/15



| Horse/Jockey Name | The Garf |
|--------------------------------|-----------------|
| Final Rank | 11 |
| Fastest Section Time (Section) | 0:11.64 (1800m) |
| Top Speed [km/h] (Section) | 63.0 (600m) |
| Race State | Finished |



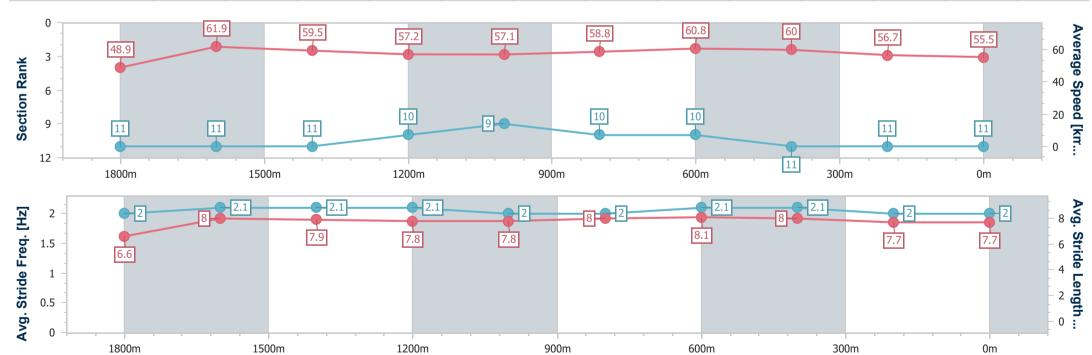
Race 3: ROLLICKING RACHIE HARMSTON Maiden Handicap - AQUIS PARK 2000m



29 June 2024 - 13:46

Track Rating: Synthetic, Weather: Fine, Rail Position: True

| Section | Overall | 1800m | 1600m | 1400m | 1200m | 1000m | 800m | 600m | 400m | 200m | | |
|------------------------|---------------------------|---------------------------|---------------------------|---------------------------|---------------------------|--------------------------|---------------------------|---------------------------|---------------------------|---------------------------|--|--|
| Section Times | 2:06.45 [11] (0:14.75) | 1:51.70 [11] (0:11.64) | 1:40.06 [11] (0:12.11) | 1:27.95 [11] (0:12.85) | 1:15.10 [10] (0:12.63) | 1:02.47 [9] (0:12.36) | 0:50.11 [10] (0:12.09) | 0:38.02 [10] (0:12.21) | 0:25.81 [11] (0:12.73) | 0:13.08 [11] (0:13.08) | | |
| Average Speed [km/h] | 48.9 | 61.9 | 59.5 | 57.2 | 57.1 | 58.8 | 60.8 | 60.0 | 56.7 | 55.5 | | |
| Top Speed [km/h] | 62.2 | 62.8 | 60.8 | 58.9 | 58.9 | 60.2 | 63.0 | 63.0 | 57.1 | 56.5 | | |
| Avg. Dist. to Rail [m] | 4.4 | 1.0 | 0.9 | 2.9 | 4.2 | 4.1 | 3.5 | 3.6 | 2.6 | 3.3 | | |
| Avg. Stride Freq. [Hz] | 2.0 | 2.1 | 2.1 | 2.1 | 2.0 | 2.0 | 2.1 | 2.1 | 2.0 | 2.0 | | |
| Avg. Stride Length [m] | 6.6 | 8.0 | 7.9 | 7.8 | 7.8 | 8.0 | 8.1 | 8.0 | 7.7 | 7.7 | | |



Report Created: Sat 29 June 2024 14:11 GMT+10

[] Ranking at each section and finish

No data available at this section -0----

No data available NA





Race 4: HARMY'S GOLDY FIVE-0 BENCHMARK 65 Handicap - 1050m



29 June 2024 - 14:25

Track Rating: Synthetic, Weather: Fine, Rail Position: True

| Section Field | | 3 | | | | Overall 0:59.81 (0:04.65) | 1000m 0:55.16 (0:10.79) | 800m 0:44.37 (0:10.49) | 600m 0:33.88 (0:10.85) | 400m 0:23.03 (0:11.50) | 200m 0:11.53 (0:11.53) | | Last 600m 0:33.88 | |
|---------------|-----|----------------------|---------|---------------------|--------------------|---------------------------------|-------------------------------|------------------------------|------------------------------|------------------------------|------------------------------|---------|----------------------|---------------------------|
| Rank | TAB | Horse/Jockey | Barrier | Top Speed [km/h] | Fastest Section | | | | | | | Margin | | Distance Travelled [m] |
| 1 | 5 | CLOVER'S PRINCE | 9 | 70.6 | 0:04.85 | 0:59.81 [1] | 0:54.96 [2] | 0:44.32 [2] | 0:33.72 [2] | 0:22.83 [2] | 0:11.53 [1] | 0:59.81 | 0:33.72 | |
| | | Noel Callow | | 1000m | Overall | (0:04.85) | (0:10.64) | (0:10.60) | (0:10.89) | (0:11.30) | (0:11.53) | | | |
| 2 | 10 | LADY SHOTGUN | 6 | 70.5 | 0:05.06 | 0:59.97 [2] | 0:54.91 [7] | 0:43.72 [8] | 0:33.24 [9] | 0:22.38 [8] | 0:11.29 [7] | 0.8L | 0:33.24 | -4 |
| | | Yvette Lewis | | 800m | Overall | (0:05.06) | (0:11.19) | (0:10.48) | (0:10.86) | (0:11.09) | (0:11.29) | | | |
| 3 | 4 | MY DOG DIESEL | 8 | 70.0 | 0:04.87 | 1:00.23 [3] | 0:55.36 [3] | 0:44.24 [5] | 0:33.68 [5] | 0:22.92 [6] | 0:11.59 [6] | 2.3L | 0:33.68 | -3 |
| | | Dan McGillivray | | 600m | Overall | (0:04.87) | (0:11.12) | (0:10.56) | (0:10.76) | (0:11.33) | (0:11.59) | | | |
| 4 | 6 | GHOST HUNTER | 10 | 70.3 | 0:04.88 | 1:00.51 [4] | 0:55.63 [4] | 0:44.86 [3] | 0:34.25 [3] | 0:23.29 [4] | 0:11.92 [4] | 3.8L | 0:34.25 | +0 |
| | | Jai Williams | | 1000m | Overall | (0:04.88) | (0:10.77) | (0:10.61) | (0:10.96) | (0:11.37) | (0:11.92) | | | |
| 5 | 3 | GET WHAT YOU GIVE | 7 | 71.3 | 0:05.24 | 1:00.58 [5] | 0:55.34 [9] | 0:44.25 [9] | 0:33.89 [8] | 0:23.35 [5] | 0:12.10 [3] | 4.2L | 0:33.89 | +4 |
| | | Cody Collis | | 800m | Overall | (0:05.24) | (0:11.09) | (0:10.36) | (0:10.54) | (0:11.25) | (0:12.10) | | | |
| 6 | 9 | MAGURO | 5 | 70.3 | 0:04.65 | 1:00.81 [6] | 0:56.16 [1] | 0:45.37 [1] | 0:34.88 [1] | 0:24.03 [1] | 0:12.53 [2] | 5.5L | 0:34.88 | -7 |
| | | Jag Guthmann-Chester | | 800m | Overall | (0:04.65) | (0:10.79) | (0:10.49) | (0:10.85) | (0:11.50) | (0:12.53) | | | |
| 7 | 8 | HIDDEN HAIL | 4 | 69.6 | 0:04.92 | 1:00.88 [7] | 0:55.96 [5] | 0:45.05 [4] | 0:34.50 [4] | 0:23.68 [3] | 0:12.26 [5] | 5.8L | 0:34.50 | -6 |
| | | Danny Peisley | | 1000m | Overall | (0:04.92) | (0:10.91) | (0:10.55) | (0:10.82) | (0:11.42) | (0:12.26) | | | |
| 8 | 11 | AIRSTRIKE | 2 | 69.9 | 0:05.09 | 1:01.07 [8] | 0:55.98 [8] | 0:45.05 [6] | 0:34.47 [6] | 0:23.53 [7] | 0:12.11 [8] | 6.8L | 0:34.47 | -1 |
| | | Andrew Spinks | | 600m | Overall | (0:05.09) | (0:10.93) | (0:10.58) | (0:10.94) | (0:11.42) | (0:12.11) | | | |
| 9 | 2 | BAUHINIA ROCK | 11 | 70.4 | 0:05.00 | 1:01.20 [9] | 0:56.20 [6] | 0:45.06 [7] | 0:34.57 [7] | 0:23.59 [9] | 0:12.08 [9] | 7.6L | 0:34.57 | +3 |
| | | Michael Cahill | | 800m | Overall | (0:05.00) | (0:11.14) | (0:10.49) | (0:10.98) | (0:11.51) | (0:12.08) | | | |

Scratched: Dare To Share (#1), Cosmic Serenade (#7)

Report Created: Sat 29 June 2024 14:44 GMT+10 (Note: Timing is based on position data)

[] Ranking at each section and finish .:-..- No data available at this section

No data available

NA





| Horse/Jockey Name | Clover's Prince |
|--------------------------------|-------------------|
| Final Rank | 1 |
| Fastest Section Time (Section) | 0:04.85 (Overall) |
| Top Speed [km/h] (Section) | 70.6 (1000m) |
| Race State | Finished |



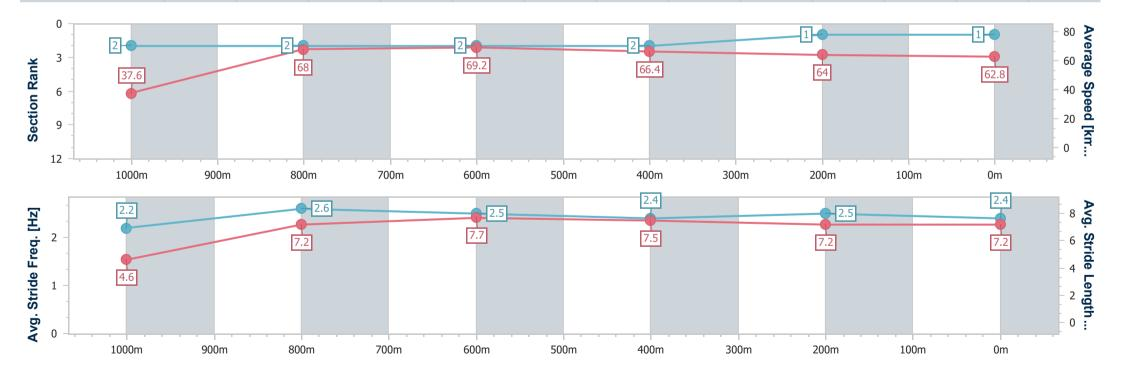
Race 4: HARMY'S GOLDY FIVE-0 BENCHMARK 65 Handicap - AQUIS PARK 1050m



29 June 2024 - 14:25

Track Rating: Synthetic, Weather: Fine, Rail Position: True

| Section | Overall | 1000m | 800m | 600m | 400m | 200m |
|------------------------|--------------------------|--------------------------|--------------------------|--------------------------|--------------------------|--------------------------|
| Section Times | 0:59.81 [1] (0:04.85) | 0:54.96 [2] (0:10.64) | 0:44.32 [2] (0:10.60) | 0:33.72 [2] (0:10.89) | 0:22.83 [2] (0:11.30) | 0:11.53 [1] (0:11.53) |
| Average Speed [km/h] | 37.6 | 68.0 | 69.2 | 66.4 | 64.0 | 62.8 |
| Top Speed [km/h] | 58.3 | 70.6 | 69.8 | 68.4 | 65.6 | 64.2 |
| Avg. Dist. to Rail [m] | 6.5 | 2.9 | 3.3 | 1.7 | 2.7 | 4.5 |
| Avg. Stride Freq. [Hz] | 2.2 | 2.6 | 2.5 | 2.4 | 2.5 | 2.4 |
| Avg. Stride Length [m] | 4.6 | 7.2 | 7.7 | 7.5 | 7.2 | 7.2 |



Report Created: Sat 29 June 2024 14:44 GMT+10

[] Ranking at each section and finish

No data available at this section -:----

No data available NA



Page 2/10



| Horse/Jockey Name | Lady Shotgun |
|--------------------------------|-------------------|
| Final Rank | 2 |
| Fastest Section Time (Section) | 0:05.06 (Overall) |
| Top Speed [km/h] (Section) | 70.5 (800m) |
| Race State | Finished |



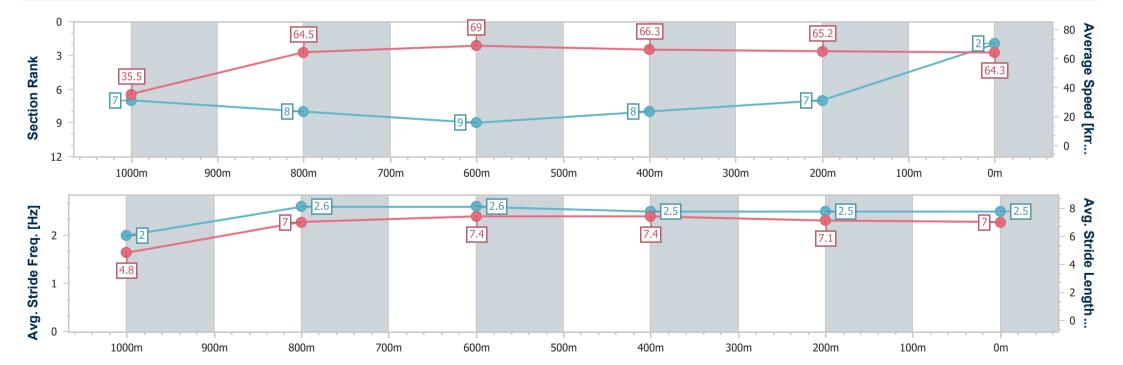
Race 4: HARMY'S GOLDY FIVE-0 BENCHMARK 65 Handicap - AQUIS PARK 1050m



29 June 2024 - 14:25

Track Rating: Synthetic, Weather: Fine, Rail Position: True

| 9 11 | | 4000 | | | 400 | |
|------------------------|--------------------------|--------------------------|--------------------------|--------------------------|--------------------------|--------------------------|
| Section | Overall | 1000m | 800m | 600m | 400m | 200m |
| Section Times | 0:59.97 [2] (0:05.06) | 0:54.91 [7] (0:11.19) | 0:43.72 [8] (0:10.48) | 0:33.24 [9] (0:10.86) | 0:22.38 [8] (0:11.09) | 0:11.29 [7] (0:11.29) |
| Average Speed [km/h] | 35.5 | 64.5 | 69.0 | 66.3 | 65.2 | 64.3 |
| Top Speed [km/h] | 55.9 | 68.9 | 70.5 | 68.6 | 66.3 | 65.2 |
| Avg. Dist. to Rail [m] | 3.6 | 1.1 | 0.7 | 0.3 | 4.3 | 6.4 |
| Avg. Stride Freq. [Hz] | 2.0 | 2.6 | 2.6 | 2.5 | 2.5 | 2.5 |
| Avg. Stride Length [m] | 4.8 | 7.0 | 7.4 | 7.4 | 7.1 | 7.0 |



Report Created: Sat 29 June 2024 14:44 GMT+10

[] Ranking at each section and finish

No data available at this section -:----

No data available NA



Page 3/10



| Horse/Jockey Name | My Dog Diesel |
|--------------------------------|-------------------|
| Final Rank | 3 |
| Fastest Section Time (Section) | 0:04.87 (Overall) |
| Top Speed [km/h] (Section) | 70.0 (600m) |
| Pace State | Finished |



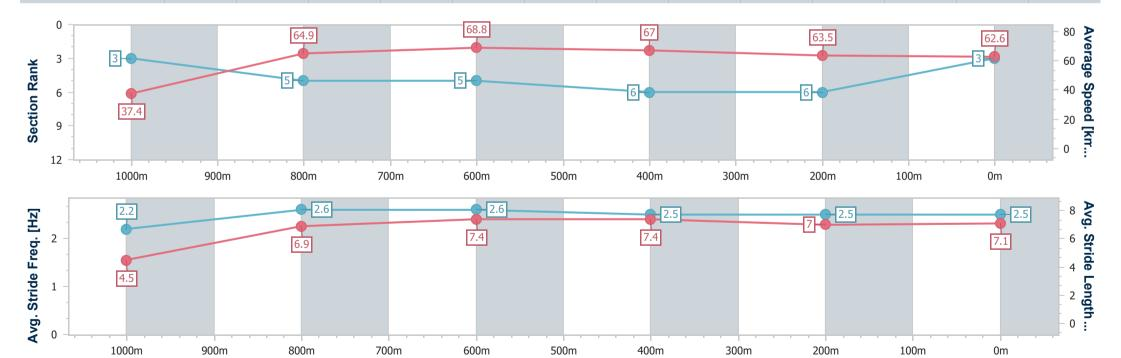
Race 4: HARMY'S GOLDY FIVE-0 BENCHMARK 65 Handicap - AQUIS PARK 1050m



29 June 2024 - 14:25

Track Rating: Synthetic, Weather: Fine, Rail Position: True

| Section | Overall | 1000m | 800m | 600m | 400m | 200m | | | | |
|------------------------|--------------------------|--------------------------|--------------------------|--------------------------|--------------------------|--------------------------|--|--|--|--|
| Section Times | 1:00.23 [3] (0:04.87) | 0:55.36 [3] (0:11.12) | 0:44.24 [5] (0:10.56) | 0:33.68 [5] (0:10.76) | 0:22.92 [6] (0:11.33) | 0:11.59 [6] (0:11.59) | | | | |
| Average Speed [km/h] | 37.4 | 64.9 | 68.8 | 67.0 | 63.5 | 62.6 | | | | |
| Top Speed [km/h] | 56.3 | 69.1 | 69.9 | 70.0 | 65.1 | 64.0 | | | | |
| Avg. Dist. to Rail [m] | 5.0 | 1.9 | 1.2 | 0.5 | 2.0 | 2.5 | | | | |
| Avg. Stride Freq. [Hz] | 2.2 | 2.6 | 2.6 | 2.5 | 2.5 | 2.5 | | | | |
| Avg. Stride Length [m] | 4.5 | 6.9 | 7.4 | 7.4 | 7.0 | 7.1 | | | | |



Report Created: Sat 29 June 2024 14:44 GMT+10

[] Ranking at each section and finish

No data available at this section -:----

No data available NA



Page 4/10



| Horse/Jockey Name | Ghost Hunter |
|--------------------------------|-------------------|
| Final Rank | 4 |
| Fastest Section Time (Section) | 0:04.88 (Overall) |
| Top Speed [km/h] (Section) | 70.3 (1000m) |
| Race State | Finished |

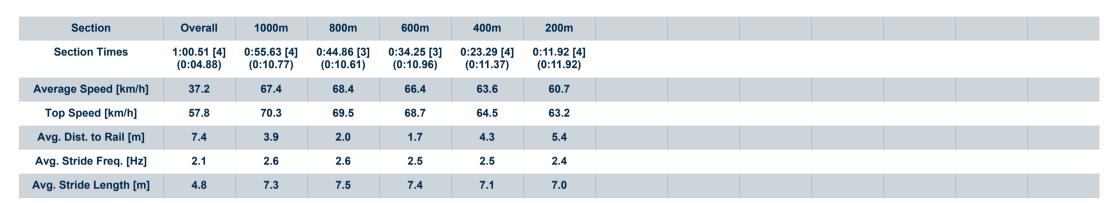


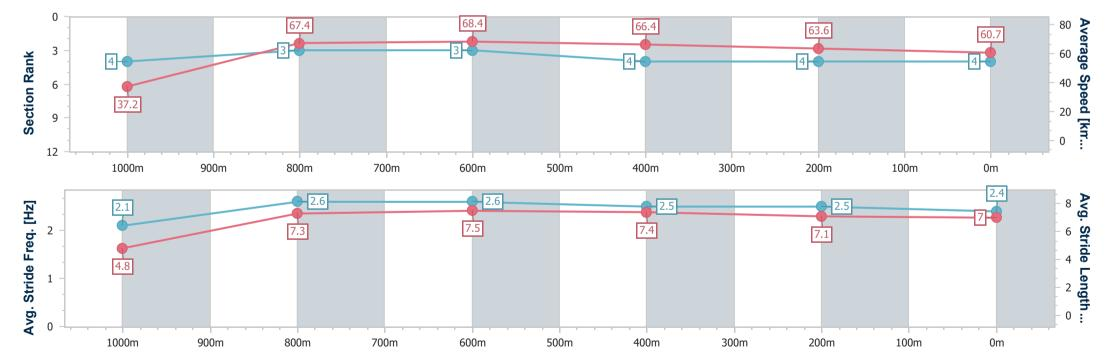
Race 4: HARMY'S GOLDY FIVE-0 BENCHMARK 65 Handicap - AQUIS PARK 1050m



29 June 2024 - 14:25

Track Rating: Synthetic, Weather: Fine, Rail Position: True





Report Created: Sat 29 June 2024 14:44 GMT+10

[] Ranking at each section and finish

No data available at this section

NA No data available



Page 5/10



| Horse/Jockey Name | Get What You Give |
|--------------------------------|-------------------|
| Final Rank | 5 |
| Fastest Section Time (Section) | 0:05.24 (Overall) |
| Top Speed [km/h] (Section) | 71.3 (800m) |
| Race State | Finished |



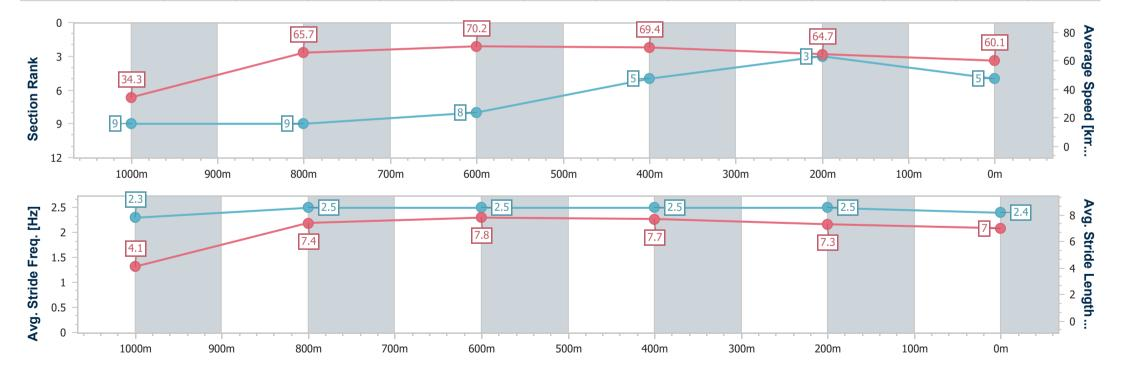
Race 4: HARMY'S GOLDY FIVE-0 BENCHMARK 65 Handicap - AQUIS PARK 1050m



29 June 2024 - 14:25

Track Rating: Synthetic, Weather: Fine, Rail Position: True

| Section | Overall | 1000m | 800m | 600m | 400m | 200m |
|------------------------|--------------------------|--------------------------|--------------------------|--------------------------|--------------------------|--------------------------|
| Section | Overall | 1000111 | 800111 | 000111 | 400111 | 200111 |
| Section Times | 1:00.58 [5] (0:05.24) | 0:55.34 [9] (0:11.09) | 0:44.25 [9] (0:10.36) | 0:33.89 [8] (0:10.54) | 0:23.35 [5] (0:11.25) | 0:12.10 [3] (0:12.10) |
| Average Speed [km/h] | 34.3 | 65.7 | 70.2 | 69.4 | 64.7 | 60.1 |
| Top Speed [km/h] | 56.5 | 69.8 | 71.3 | 70.6 | 67.4 | 63.4 |
| Avg. Dist. to Rail [m] | 4.7 | 2.7 | 2.6 | 2.5 | 7.3 | 9.0 |
| Avg. Stride Freq. [Hz] | 2.3 | 2.5 | 2.5 | 2.5 | 2.5 | 2.4 |
| Avg. Stride Length [m] | 4.1 | 7.4 | 7.8 | 7.7 | 7.3 | 7.0 |



Report Created: Sat 29 June 2024 14:44 GMT+10

[] Ranking at each section and finish

No data available at this section -:----

No data available NA



Page 6/10



| Horse/Jockey Name | Maguro |
|--------------------------------|-------------------|
| Final Rank | 6 |
| Fastest Section Time (Section) | 0:04.65 (Overall) |
| Top Speed [km/h] (Section) | 70.3 (800m) |
| Race State | Finished |



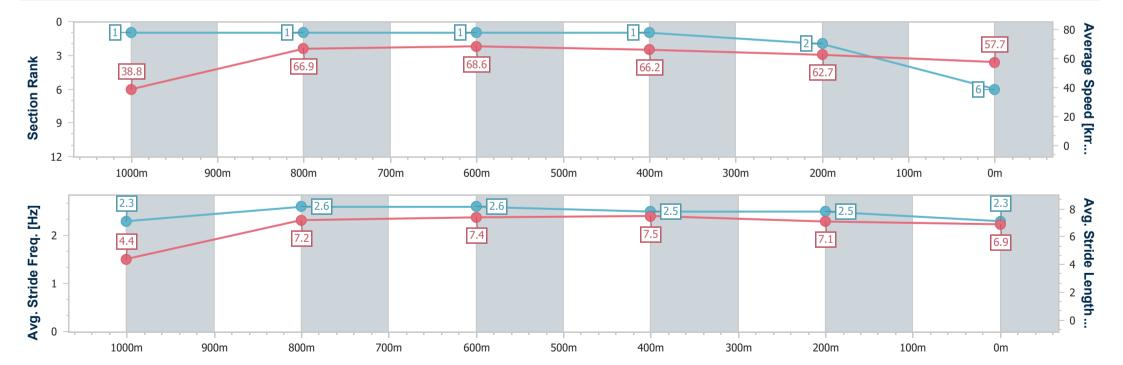
Race 4: HARMY'S GOLDY FIVE-0 BENCHMARK 65 Handicap - AQUIS PARK 1050m



29 June 2024 - 14:25

Track Rating: Synthetic, Weather: Fine, Rail Position: True

| Section | Overall | 1000m | 800m | 600m | 400m | 200m |
|------------------------|--------------------------|--------------------------|--------------------------|--------------------------|--------------------------|--------------------------|
| Section Times | 1:00.81 [6] (0:04.65) | 0:56.16 [1] (0:10.79) | 0:45.37 [1] (0:10.49) | 0:34.88 [1] (0:10.85) | 0:24.03 [1] (0:11.50) | 0:12.53 [2] (0:12.53) |
| Average Speed [km/h] | 38.8 | 66.9 | 68.6 | 66.2 | 62.7 | 57.7 |
| Top Speed [km/h] | 58.3 | 70.3 | 70.3 | 68.3 | 64.0 | 61.3 |
| Avg. Dist. to Rail [m] | 2.4 | 0.7 | 0.6 | 0.7 | 2.2 | 2.0 |
| Avg. Stride Freq. [Hz] | 2.3 | 2.6 | 2.6 | 2.5 | 2.5 | 2.3 |
| Avg. Stride Length [m] | 4.4 | 7.2 | 7.4 | 7.5 | 7.1 | 6.9 |



Report Created: Sat 29 June 2024 14:44 GMT+10

[] Ranking at each section and finish

No data available at this section -0----

No data available NA



Page 7/10



| Horse/Jockey Name | Hidden Hail |
|--------------------------------|-------------------|
| Final Rank | 7 |
| Fastest Section Time (Section) | 0:04.92 (Overall) |
| Top Speed [km/h] (Section) | 69.6 (1000m) |
| Race State | Finished |



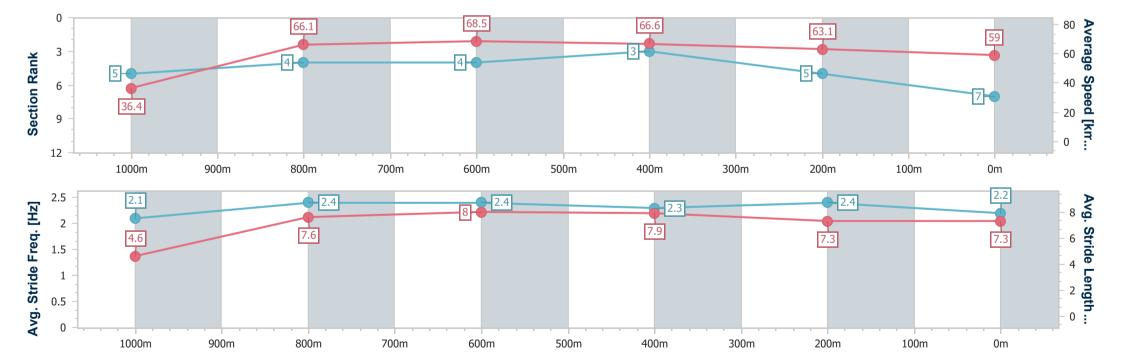
Race 4: HARMY'S GOLDY FIVE-0 BENCHMARK 65 Handicap - AQUIS PARK 1050m



29 June 2024 - 14:25

Track Rating: Synthetic, Weather: Fine, Rail Position: True

| Section | Overall | 1000m | 800m | 600m | 400m | 200m |
|------------------------|--------------------------|--------------------------|--------------------------|--------------------------|--------------------------|--------------------------|
| Section Times | 1:00.88 [7] (0:04.92) | 0:55.96 [5] (0:10.91) | 0:45.05 [4] (0:10.55) | 0:34.50 [4] (0:10.82) | 0:23.68 [3] (0:11.42) | 0:12.26 [5] (0:12.26) |
| Average Speed [km/h] | 36.4 | 66.1 | 68.5 | 66.6 | 63.1 | 59.0 |
| Top Speed [km/h] | 57.6 | 69.6 | 69.5 | 68.4 | 65.2 | 61.6 |
| Avg. Dist. to Rail [m] | 1.8 | 0.4 | 0.3 | 0.2 | 3.1 | 4.4 |
| Avg. Stride Freq. [Hz] | 2.1 | 2.4 | 2.4 | 2.3 | 2.4 | 2.2 |
| Avg. Stride Length [m] | 4.6 | 7.6 | 8.0 | 7.9 | 7.3 | 7.3 |



Report Created: Sat 29 June 2024 14:44 GMT+10

[] Ranking at each section and finish

No data available at this section -0----

No data available NA



Page 8/10



| Horse/Jockey Name | Airstrike |
|--------------------------------|-------------------|
| Final Rank | 8 |
| Fastest Section Time (Section) | 0:05.09 (Overall) |
| Top Speed [km/h] (Section) | 69.9 (600m) |
| Race State | Finished |



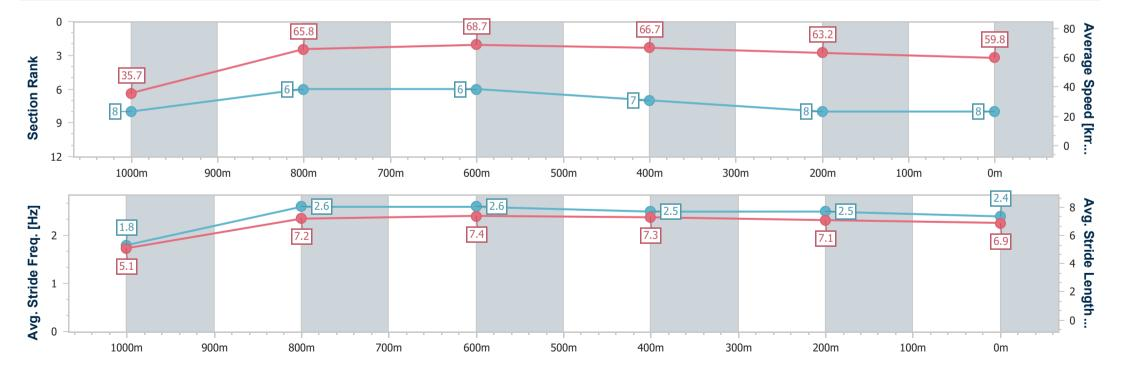
Race 4: HARMY'S GOLDY FIVE-0 BENCHMARK 65 Handicap - AQUIS PARK
1050m



29 June 2024 - 14:25

Track Rating: Synthetic, Weather: Fine, Rail Position: True

| Section | Overall | 1000m | 800m | 600m | 400m | 200m |
|------------------------|--------------------------|--------------------------|--------------------------|--------------------------|--------------------------|--------------------------|
| Section Times | 1:01.07 [8] (0:05.09) | 0:55.98 [8] (0:10.93) | 0:45.05 [6] (0:10.58) | 0:34.47 [6] (0:10.94) | 0:23.53 [7] (0:11.42) | 0:12.11 [8] (0:12.11) |
| Average Speed [km/h] | 35.7 | 65.8 | 68.7 | 66.7 | 63.2 | 59.8 |
| Top Speed [km/h] | 55.4 | 69.2 | 69.8 | 69.9 | 64.3 | 62.0 |
| Avg. Dist. to Rail [m] | 0.6 | 0.4 | 1.5 | 2.4 | 1.4 | 1.9 |
| Avg. Stride Freq. [Hz] | 1.8 | 2.6 | 2.6 | 2.5 | 2.5 | 2.4 |
| Avg. Stride Length [m] | 5.1 | 7.2 | 7.4 | 7.3 | 7.1 | 6.9 |



Report Created: Sat 29 June 2024 14:44 GMT+10

[] Ranking at each section and finish

No data available at this section -:----

No data available NA



Page 9/10



| Horse/Jockey Name | Bauhinia Rock |
|--------------------------------|-------------------|
| Final Rank | 9 |
| Fastest Section Time (Section) | 0:05.00 (Overall) |
| Top Speed [km/h] (Section) | 70.4 (800m) |
| Race State | Finished |



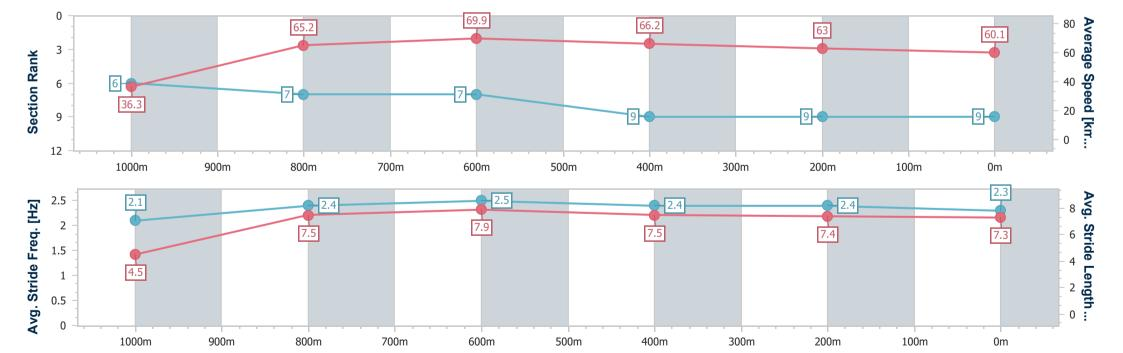
Race 4: HARMY'S GOLDY FIVE-0 BENCHMARK 65 Handicap - AQUIS PARK 1050m



29 June 2024 - 14:25

Track Rating: Synthetic, Weather: Fine, Rail Position: True

| Section | Overall | 1000m | 800m | 600m | 400m | 200m | | | |
|------------------------|--------------------------|--------------------------|--------------------------|--------------------------|--------------------------|--------------------------|--|--|--|
| Section Times | 1:01.20 [9] (0:05.00) | 0:56.20 [6] (0:11.14) | 0:45.06 [7] (0:10.49) | 0:34.57 [7] (0:10.98) | 0:23.59 [9] (0:11.51) | 0:12.08 [9] (0:12.08) | | | |
| Average Speed [km/h] | 36.3 | 65.2 | 69.9 | 66.2 | 63.0 | 60.1 | | | |
| Top Speed [km/h] | 54.1 | 69.7 | 70.4 | 69.4 | 65.8 | 61.9 | | | |
| Avg. Dist. to Rail [m] | 8.0 | 3.8 | 3.0 | 2.9 | 5.7 | 6.9 | | | |
| Avg. Stride Freq. [Hz] | 2.1 | 2.4 | 2.5 | 2.4 | 2.4 | 2.3 | | | |
| Avg. Stride Length [m] | 4.5 | 7.5 | 7.9 | 7.5 | 7.4 | 7.3 | | | |



Report Created: Sat 29 June 2024 14:44 GMT+10

[] Ranking at each section and finish

No data available at this section -:----

No data available NA



Page 10/10



Race 5: QUEEN JEBBIE BENCHMARK 75 Handicap - 1540m



29 June 2024 - 15:04

Track Rating: Synthetic, Weather: Fine, Rail Position: True

| Section Field | | 5 | | | | Overall 1:29.88 (0:10.14) | 1400m 1:19.74 (0:11.01) | 1200m 1:08.73 (0:10.76) | 1000m 0:57.97 (0:11.31) | 800m 0:46.66 (0:11.64) | 600m 0:35.02 (0:11.67) | 400m 0:23.35 (0:11.58) | Last 600m 0:35.02 | |
|---------------|-----|----------------------|---------|---------------------|--------------------|---------------------------------|-------------------------------|-------------------------------|-------------------------------|------------------------------|------------------------------|------------------------------|----------------------|---------------------------|
| Rank | TAE | 3 Horse/Jockey | Barrier | Top Speed [km/h] | Fastest Section | | | | | | | | | Distance Travelled [m] |
| 1 | 4 | CINQUE TORRI | 6 | 68.8 | 0:10.17 | 1:29.88 [1] | 1:19.71 [2] | 1:08.73 [1] | 0:57.97 [1] | 0:46.66 [1] | 0:35.02 [1] | 0:23.35 [1] | 0:35.02 | |
| | | Michael Cahill | | 1200m | Overall | (0:10.17) | (0:10.98) | (0:10.76) | (0:11.31) | (0:11.64) | (0:11.67) | (0:11.58) | | |
| 2 | 8 | PERNELL | 5 | 68.0 | 0:10.61 | 1:31.13 [2] | 1:20.52 [10] | 1:08.94 [11] | 0:58.13 [11] | 0:46.93 [11] | 0:35.53 [9] | 0:24.06 [6] | 0:35.53 | +0 |
| | | Jai Williams | | 1200m | Overall | (0:10.61) | (0:11.58) | (0:10.81) | (0:11.20) | (0:11.40) | (0:11.47) | (0:11.69) | | |
| 3 | 7 | JOVITA | 4 | 67.7 | 0:10.24 | 1:31.21 [3] | 1:20.97 [5] | 1:09.47 [7] | 0:58.58 [7] | 0:47.35 [7] | 0:35.81 [6] | 0:24.12 [7] | 0:35.81 | +8 |
| | | Jag Guthmann-Chester | | 1200m | Overall | (0:10.24) | (0:11.50) | (0:10.89) | (0:11.23) | (0:11.54) | (0:11.69) | (0:11.94) | | |
| 4 | 5 | EARLY THOUGHTS | 2 | 68.5 | 0:10.27 | 1:31.25 [4] | 1:20.98 [6] | 1:10.01 [2] | 0:59.15 [3] | 0:47.83 [3] | 0:36.06 [4] | 0:24.33 [2] | 0:36.06 | +3 |
| | | Cody Collis | | 1200m | Overall | (0:10.27) | (0:10.97) | (0:10.86) | (0:11.32) | (0:11.77) | (0:11.73) | (0:11.98) | | |
| 5 | 3 | THIS'LLBETHEONE | 9 | 67.2 | 0:10.14 | 1:31.39 [5] | 1:21.25 [1] | 1:10.04 [5] | 0:59.15 [5] | 0:47.89 [4] | 0:36.25 [3] | 0:24.45 [3] | 0:36.25 | +10 |
| | | Shania Willis | | 1400m | Overall | (0:10.14) | (0:11.21) | (0:10.89) | (0:11.26) | (0:11.64) | (0:11.80) | (0:12.05) | | |
| 6 | 1 | AVENUE OF STARS | 8 | 66.8 | 0:10.34 | 1:31.41 [6] | 1:21.07 [8] | 1:09.52 [8] | 0:58.63 [9] | 0:47.39 [9] | 0:35.71 [11] | 0:24.10 [11] | 0:35.71 | +9 |
| | | Noel Callow | | 1200m | Overall | (0:10.34) | (0:11.55) | (0:10.89) | (0:11.24) | (0:11.68) | (0:11.61) | (0:11.97) | | |
| 7 | 9 | SILVER WARRIOR | 3 | 67.1 | 0:10.23 | 1:31.49 [7] | 1:21.26 [4] | 1:09.99 [6] | 0:59.06 [6] | 0:47.72 [6] | 0:36.03 [8] | 0:24.28 [10] | 0:36.03 | +1 |
| | | Scott Galloway | | 1200m | Overall | (0:10.23) | (0:11.27) | (0:10.93) | (0:11.34) | (0:11.69) | (0:11.75) | (0:11.96) | | |
| 8 | 10 | REDENTE CHOICE | 10 | 68.0 | 0:10.42 | 1:31.63 [8] | 1:21.21 [9] | 1:09.72 [9] | 0:58.92 [8] | 0:47.72 [8] | 0:36.18 [7] | 0:24.51 [8] | 0:36.18 | +11 |
| | | Amy Graham | | 1200m | Overall | (0:10.42) | (0:11.49) | (0:10.80) | (0:11.20) | (0:11.54) | (0:11.67) | (0:12.11) | | |
| 9 | 6 | BEEF WEEK PRINCESS | 1 | 68.3 | 0:10.32 | 1:32.28 [9] | 1:21.96 [7] | 1:10.97 [4] | 1:00.10 [4] | 0:48.72 [5] | 0:37.06 [5] | 0:25.33 [4] | 0:37.06 | -7 |
| | | Danny Peisley | | 1200m | Overall | (0:10.32) | (0:10.99) | (0:10.87) | (0:11.38) | (0:11.66) | (0:11.73) | (0:12.40) | | |
| 10 | 2 | KORDIA | 11 | 67.7 | 0:10.68 | 1:32.47 [10] | 1:21.79 [11] | 1:10.32 [10] | 0:59.56 [10] | 0:48.38 [10] | 0:36.82 [10] | 0:25.26 [9] | 0:36.82 | +11 |
| | | Paul Hammersley | | 1200m | Overall | (0:10.68) | (0:11.47) | (0:10.76) | (0:11.18) | (0:11.56) | (0:11.56) | (0:12.15) | | |

Report Created: Sat 29 June 2024 15:26 GMT+10 (Note: Timing is based on position data)

[] Ranking at each section and finish No data available at this section

No data available

NA

SCN Saddle cloth number DNF Did not finish Did not track

DNT





Race 5: QUEEN JEBBIE BENCHMARK 75 Handicap - 1540m



29 June 2024 - 15:04

Track Rating: Synthetic, Weather: Fine, Rail Position: True

| Section Field | | 5 | | | | Overall 1:29.88 (0:10.14) | 1400m 1:19.74 (0:11.01) | 1200m 1:08.73 (0:10.76) | 1000m 0:57.97 (0:11.31) | 800m 0:46.66 (0:11.64) | 600m 0:35.02 (0:11.67) | 400m 0:23.35 (0:11.58) | Last 600m 0:35.02 | |
|---------------|-----|----------------|---------|---------------------|--------------------|---------------------------------|-------------------------------|-------------------------------|-------------------------------|------------------------------|------------------------------|------------------------------|----------------------|---------------------------|
| Rank | TAE | B Horse/Jockey | Barrier | Top Speed [km/h] | Fastest Section | | | | | | | | | Distance Travelled [m] |
| 11 | 11 | MAGIC OF MILLO | 7 | 68.4 | 0:10.18 | 1:33.90 [11] | 1:23.72 [3] | 1:12.61 [3] | 1:01.83 [2] | 0:50.52 [2] | 0:38.85 [2] | 0:26.87 [5] | 0:38.85 | +2 |
| | | Casey Waddell | | 1400m | Overall | (0:10.18) | (0:11.11) | (0:10.78) | (0:11.31) | (0:11.67) | (0:11.98) | (0:12.63) | | |

Ranking at each section and finish No data available at this section

No data available

DNF Did not finish DNT Did not track



Page 2/15



Race 5: QUEEN JEBBIE BENCHMARK 75 Handicap - 1540m



29 June 2024 - 15:04

Track Rating: Synthetic, Weather: Fine, Rail Position: True

 Section
 200m
 Last 600m

 Field Times
 0:11.77 (0:11.77)
 0:35.02

| Rank | TAB | 3 Horse/Jockey | Barrier | Top Speed [km/h] | Fastest Section | | Margin | | Distance Travelled [m] |
|------|-----|----------------------|---------|---------------------|--------------------|--------------|---------|---------|---------------------------|
| 1 | 4 | CINQUE TORRI | 6 | 68.8 | 0:10.17 | 0:11.77 [1] | 1:29.88 | 0:35.02 | |
| | | Michael Cahill | | 1200m | Overall | (0:11.77) | | | |
| 2 | 8 | PERNELL | 5 | 68.0 | 0:10.61 | 0:12.37 [2] | 7.3L | 0:35.53 | +0 |
| | | Jai Williams | | 1200m | Overall | (0:12.37) | | | |
| 3 | 7 | JOVITA | 4 | 67.7 | 0:10.24 | 0:12.18 [5] | 7.8L | 0:35.81 | +8 |
| | | Jag Guthmann-Chester | | 1200m | Overall | (0:12.18) | | | |
| 4 | 5 | EARLY THOUGHTS | 2 | 68.5 | 0:10.27 | 0:12.35 [3] | 8L | 0:36.06 | +3 |
| | | Cody Collis | | 1200m | Overall | (0:12.35) | | | |
| 5 | 3 | THIS'LLBETHEONE | 9 | 67.2 | 0:10.14 | 0:12.40 [4] | 8.8L | 0:36.25 | +10 |
| | | Shania Willis | | 1400m | Overall | (0:12.40) | | | |
| 6 | 1 | AVENUE OF STARS | 8 | 66.8 | 0:10.34 | 0:12.13 [8] | 8.9L | 0:35.71 | +9 |
| | | Noel Callow | | 1200m | Overall | (0:12.13) | | | |
| 7 | 9 | SILVER WARRIOR | 3 | 67.1 | 0:10.23 | 0:12.32 [6] | 9.4L | 0:36.03 | +1 |
| | | Scott Galloway | | 1200m | Overall | (0:12.32) | | | |
| 8 | 10 | REDENTE CHOICE | 10 | 68.0 | 0:10.42 | 0:12.40 [7] | 10.2L | 0:36.18 | +11 |
| | | Amy Graham | | 1200m | Overall | (0:12.40) | | | |
| 9 | 6 | BEEF WEEK PRINCESS | 1 | 68.3 | 0:10.32 | 0:12.93 [9] | 14L | 0:37.06 | -7 |
| | | Danny Peisley | | 1200m | Overall | (0:12.93) | | | |
| 10 | 2 | KORDIA | 11 | 67.7 | 0:10.68 | 0:13.11 [10] | 15L | 0:36.82 | +11 |
| | | Paul Hammersley | | 1200m | Overall | (0:13.11) | | | |

Report Created: Sat 29 June 2024 15:26 GMT+10 (Note: Timing is based on position data)

[] Ranking at each section and finish .:-..- No data available at this section

No data available

NA

SCN Saddle cloth number
DNF Did not finish
DNT Did not track



Page 3/15



Race 5: QUEEN JEBBIE BENCHMARK 75 Handicap - 1540m



29 June 2024 - 15:04

Track Rating: Synthetic, Weather: Fine, Rail Position: True

 Section
 200m
 Last 600m

 Field Times
 0:11.77 (0:11.77)
 0:35.02

| Ra | ank | TAB | Horse/Jockey | Barrier | Top Speed [km/h] | Fastest Section | | Margin | | Distance Travelled [m] |
|----|-----|-----|----------------|---------|---------------------|--------------------|--------------|--------|---------|---------------------------|
| 1 | 11 | 11 | MAGIC OF MILLO | 7 | 68.4 | 0:10.18 | 0:14.24 [11] | 23.3L | 0:38.85 | +2 |
| | | | Casey Waddell | | 1400m | Overall | (0:14.24) | | | |

Report Created: Sat 29 June 2024 15:26 GMT+10 (Note: Timing is based on position data)

[] Ranking at each section and finish SCN Saddle cloth numb

No data available

NA

No data available at this section

SCN Saddle cloth number
DNF Did not finish
DNT Did not track





| Horse/Jockey Name | Cinque Torri |
|--------------------------------|-------------------|
| Final Rank | 1 |
| Fastest Section Time (Section) | 0:10.17 (Overall) |
| Top Speed [km/h] (Section) | 68.8 (1200m) |
| Race State | Finished |



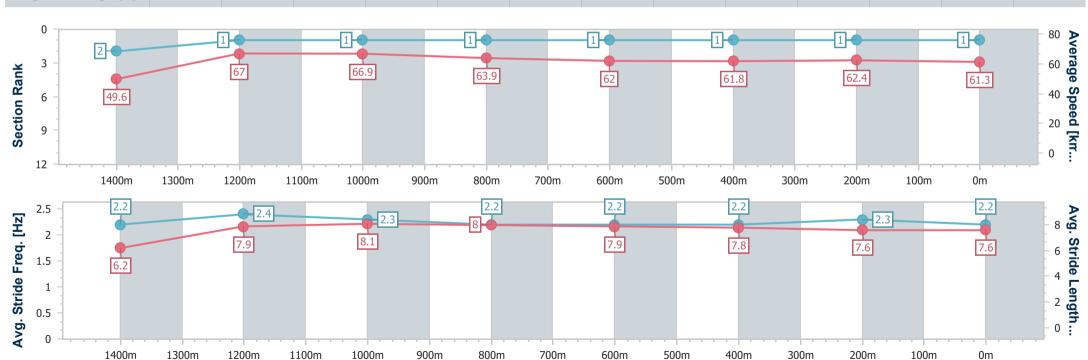
Race 5: QUEEN JEBBIE BENCHMARK 75 Handicap - 1540m



29 June 2024 - 15:04

Track Rating: Synthetic, Weather: Fine, Rail Position: True

| Section | Overall | 1400m | 1200m | 1000m | 800m | 600m | 400m | 200m | | | |
|------------------------|--------------------------|--------------------------|--------------------------|--------------------------|--------------------------|--------------------------|--------------------------|--------------------------|--|--|--|
| Section Times | 1:29.88 [1] (0:10.17) | 1:19.71 [2] (0:10.98) | 1:08.73 [1] (0:10.76) | 0:57.97 [1] (0:11.31) | 0:46.66 [1] (0:11.64) | 0:35.02 [1] (0:11.67) | 0:23.35 [1] (0:11.58) | 0:11.77 [1] (0:11.77) | | | |
| Average Speed [km/h] | 49.6 | 67.0 | 66.9 | 63.9 | 62.0 | 61.8 | 62.4 | 61.3 | | | |
| Top Speed [km/h] | 65.6 | 68.5 | 68.8 | 65.5 | 62.3 | 63.0 | 63.5 | 62.7 | | | |
| Avg. Dist. to Rail [m] | 5.1 | 2.7 | 2.6 | 1.5 | 0.5 | 0.5 | 0.7 | 0.7 | | | |
| Avg. Stride Freq. [Hz] | 2.2 | 2.4 | 2.3 | 2.2 | 2.2 | 2.2 | 2.3 | 2.2 | | | |
| Avg. Stride Length [m] | 6.2 | 7.9 | 8.1 | 8.0 | 7.9 | 7.8 | 7.6 | 7.6 | | | |



Report Created: Sat 29 June 2024 15:26 GMT+10

[] Ranking at each section and finish

-:--- No data available at this section

NA No data available



Page 5/15



| Horse/Jockey Name | Pernell |
|--------------------------------|-------------------|
| Final Rank | 2 |
| Fastest Section Time (Section) | 0:10.61 (Overall) |
| Top Speed [km/h] (Section) | 68.0 (1200m) |
| Race State | Finished |



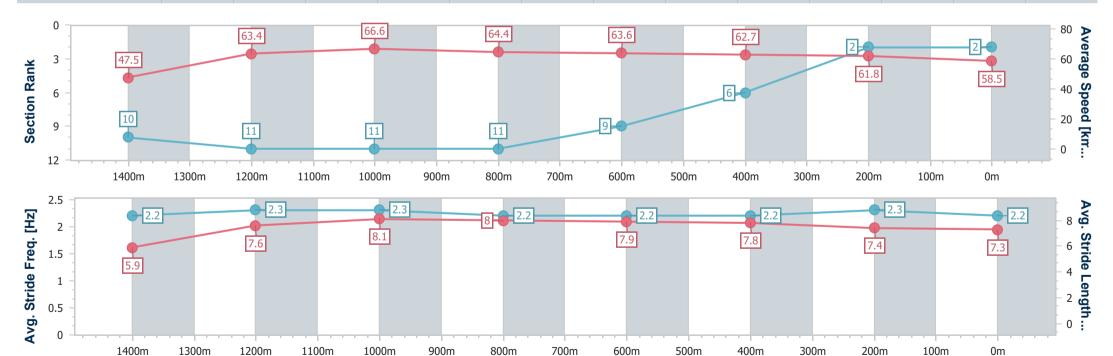
Race 5: QUEEN JEBBIE BENCHMARK 75 Handicap - 1540m



29 June 2024 - 15:04

Track Rating: Synthetic, Weather: Fine, Rail Position: True

| Section | Overall | 1400m | 1200m | 1000m | 800m | 600m | 400m | 200m | | | |
|------------------------|--------------------------|---------------------------|---------------------------|---------------------------|---------------------------|--------------------------|--------------------------|--------------------------|--|--|--|
| Section Times | 1:31.13 [2] (0:10.61) | 1:20.52 [10] (0:11.58) | 1:08.94 [11] (0:10.81) | 0:58.13 [11] (0:11.20) | 0:46.93 [11] (0:11.40) | 0:35.53 [9] (0:11.47) | 0:24.06 [6] (0:11.69) | 0:12.37 [2] (0:12.37) | | | |
| Average Speed [km/h] | 47.5 | 63.4 | 66.6 | 64.4 | 63.6 | 62.7 | 61.8 | 58.5 | | | |
| Top Speed [km/h] | 62.6 | 66.7 | 68.0 | 65.8 | 65.4 | 65.8 | 63.0 | 60.9 | | | |
| Avg. Dist. to Rail [m] | 4.6 | 2.1 | 0.4 | 0.6 | 1.2 | 0.5 | 2.6 | 1.9 | | | |
| Avg. Stride Freq. [Hz] | 2.2 | 2.3 | 2.3 | 2.2 | 2.2 | 2.2 | 2.3 | 2.2 | | | |
| Avg. Stride Length [m] | 5.9 | 7.6 | 8.1 | 8.0 | 7.9 | 7.8 | 7.4 | 7.3 | | | |



Report Created: Sat 29 June 2024 15:26 GMT+10

[] Ranking at each section and finish

-:--- No data available at this section

NA No data available



Page 6/15



| Horse/Jockey Name | Jovita |
|--------------------------------|-------------------|
| Final Rank | 3 |
| Fastest Section Time (Section) | 0:10.24 (Overall) |
| Top Speed [km/h] (Section) | 67.7 (1200m) |
| Race State | Finished |



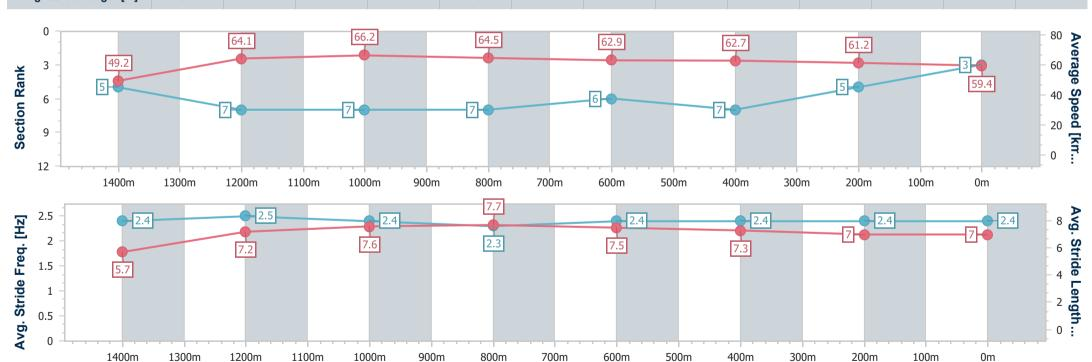
Race 5: QUEEN JEBBIE BENCHMARK 75 Handicap - 1540m



29 June 2024 - 15:04

Track Rating: Synthetic, Weather: Fine, Rail Position: True

| Section | Overall | 1400m | 1200m | 1000m | 800m | 600m | 400m | 200m | | | |
|------------------------|--------------------------|--------------------------|--------------------------|--------------------------|--------------------------|--------------------------|--------------------------|--------------------------|--|--|--|
| Section Times | 1:31.21 [3] (0:10.24) | 1:20.97 [5] (0:11.50) | 1:09.47 [7] (0:10.89) | 0:58.58 [7] (0:11.23) | 0:47.35 [7] (0:11.54) | 0:35.81 [6] (0:11.69) | 0:24.12 [7] (0:11.94) | 0:12.18 [5] (0:12.18) | | | |
| Average Speed [km/h] | 49.2 | 64.1 | 66.2 | 64.5 | 62.9 | 62.7 | 61.2 | 59.4 | | | |
| Top Speed [km/h] | 63.1 | 66.6 | 67.7 | 65.8 | 64.7 | 64.5 | 62.2 | 61.2 | | | |
| Avg. Dist. to Rail [m] | 3.8 | 3.1 | 3.4 | 2.1 | 2.2 | 3.3 | 6.9 | 8.0 | | | |
| Avg. Stride Freq. [Hz] | 2.4 | 2.5 | 2.4 | 2.3 | 2.4 | 2.4 | 2.4 | 2.4 | | | |
| Avg. Stride Length [m] | 5.7 | 7.2 | 7.6 | 7.7 | 7.5 | 7.3 | 7.0 | 7.0 | | | |



Report Created: Sat 29 June 2024 15:26 GMT+10

[] Ranking at each section and finish

-:--- No data available at this section

NA No data available



Page 7/15



Horse/Jockey Name Early Thoughts Final Rank 4 Fastest Section Time (Section) 0:10.27 (Overall) Top Speed [km/h] (Section) 68.5 (1200m) Race State Finished



Aquis Park Gold Coast Poly QLD Professional

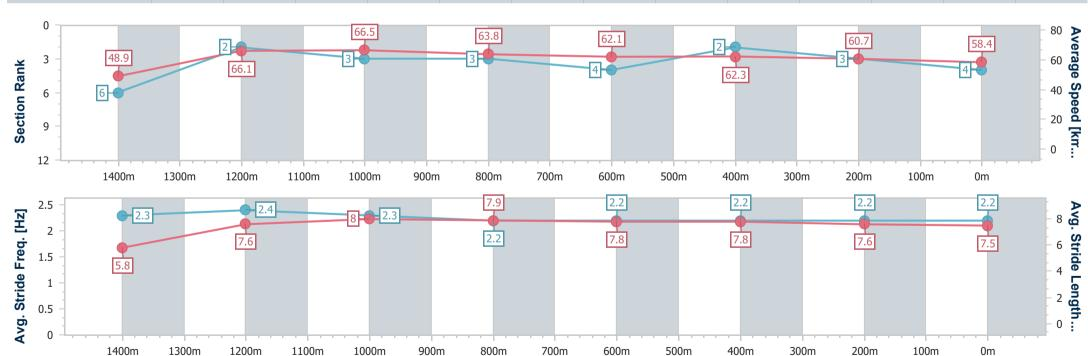
Race 5: QUEEN JEBBIE BENCHMARK 75 Handicap - 1540m



29 June 2024 - 15:04

Track Rating: Synthetic, Weather: Fine, Rail Position: True

| Section | Overall | 1400m | 1200m | 1000m | 800m | 600m | 400m | 200m | | | |
|------------------------|--------------------------|--------------------------|--------------------------|--------------------------|--------------------------|--------------------------|--------------------------|--------------------------|--|--|--|
| Section Times | 1:31.25 [4] (0:10.27) | 1:20.98 [6] (0:10.97) | 1:10.01 [2] (0:10.86) | 0:59.15 [3] (0:11.32) | 0:47.83 [3] (0:11.77) | 0:36.06 [4] (0:11.73) | 0:24.33 [2] (0:11.98) | 0:12.35 [3] (0:12.35) | | | |
| Average Speed [km/h] | 48.9 | 66.1 | 66.5 | 63.8 | 62.1 | 62.3 | 60.7 | 58.4 | | | |
| Top Speed [km/h] | 63.9 | 68.2 | 68.5 | 64.9 | 63.1 | 63.3 | 61.1 | 60.8 | | | |
| Avg. Dist. to Rail [m] | 1.4 | 1.1 | 2.2 | 2.2 | 2.7 | 3.2 | 2.6 | 1.5 | | | |
| Avg. Stride Freq. [Hz] | 2.3 | 2.4 | 2.3 | 2.2 | 2.2 | 2.2 | 2.2 | 2.2 | | | |
| Avg. Stride Length [m] | 5.8 | 7.6 | 8.0 | 7.9 | 7.8 | 7.8 | 7.6 | 7.5 | | | |



Report Created: Sat 29 June 2024 15:26 GMT+10

[] Ranking at each section and finish

-:--- No data available at this section

NA No data available



Page 8/15



Horse/Jockey Name Final Rank 5 Fastest Section Time (Section) Top Speed [km/h] (Section) 67.2 (1400m) Race State Finished



Aquis Park Gold Coast Poly QLD Professional

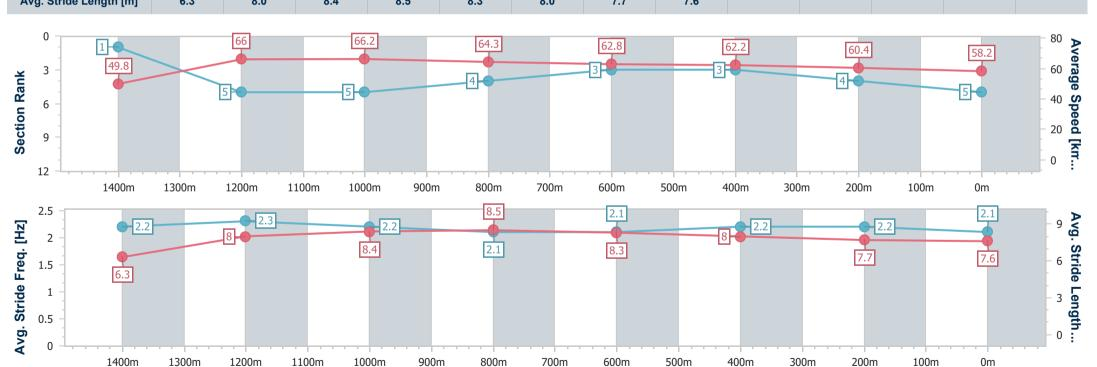
Race 5: QUEEN JEBBIE BENCHMARK 75 Handicap - 1540m



29 June 2024 - 15:04

Track Rating: Synthetic, Weather: Fine, Rail Position: True

| Section | Overall | 1400m | 1200m | 1000m | 800m | 600m | 400m | 200m | | | |
|------------------------|--------------------------|--------------------------|--------------------------|--------------------------|--------------------------|--------------------------|--------------------------|--------------------------|--|--|--|
| Section Times | 1:31.39 [5] (0:10.14) | 1:21.25 [1] (0:11.21) | 1:10.04 [5] (0:10.89) | 0:59.15 [5] (0:11.26) | 0:47.89 [4] (0:11.64) | 0:36.25 [3] (0:11.80) | 0:24.45 [3] (0:12.05) | 0:12.40 [4] (0:12.40) | | | |
| Average Speed [km/h] | 49.8 | 66.0 | 66.2 | 64.3 | 62.8 | 62.2 | 60.4 | 58.2 | | | |
| Top Speed [km/h] | 65.4 | 67.2 | 66.5 | 65.3 | 63.5 | 62.8 | 61.2 | 60.0 | | | |
| Avg. Dist. to Rail [m] | 7.7 | 4.0 | 3.0 | 2.3 | 2.7 | 3.4 | 5.3 | 5.3 | | | |
| Avg. Stride Freq. [Hz] | 2.2 | 2.3 | 2.2 | 2.1 | 2.1 | 2.2 | 2.2 | 2.1 | | | |
| Avg. Stride Length [m] | 6.3 | 8.0 | 8.4 | 8.5 | 8.3 | 8.0 | 7.7 | 7.6 | | | |



Report Created: Sat 29 June 2024 15:26 GMT+10

[] Ranking at each section and finish

-:--.- No data available at this section

NA No data available



Page 9/15



| Horse/Jockey Name | Avenue Of Stars |
|--------------------------------|-------------------|
| Final Rank | 6 |
| Fastest Section Time (Section) | 0:10.34 (Overall) |
| Top Speed [km/h] (Section) | 66.8 (1200m) |
| Race State | Finished |



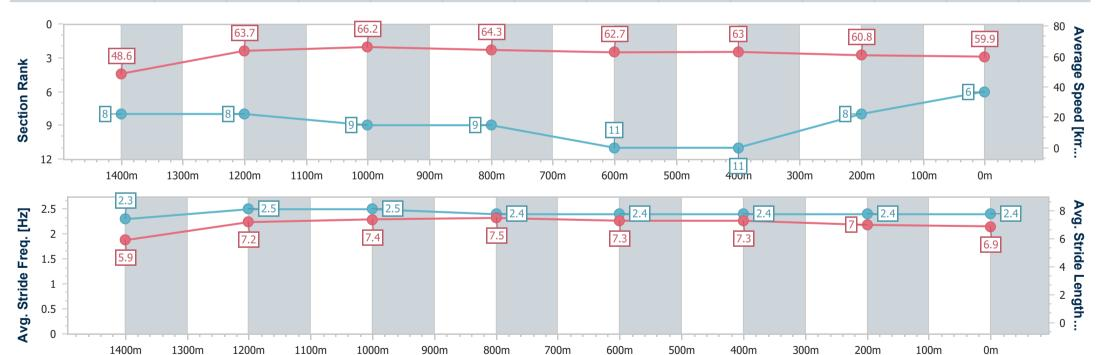
Race 5: QUEEN JEBBIE BENCHMARK 75 Handicap - 1540m



29 June 2024 - 15:04

Track Rating: Synthetic, Weather: Fine, Rail Position: True

| Section | Overall | 1400m | 1200m | 1000m | 800m | 600m | 400m | 200m | | | |
|------------------------|--------------------------|--------------------------|--------------------------|--------------------------|--------------------------|---------------------------|---------------------------|--------------------------|--|--|--|
| Section Times | 1:31.41 [6] (0:10.34) | 1:21.07 [8] (0:11.55) | 1:09.52 [8] (0:10.89) | 0:58.63 [9] (0:11.24) | 0:47.39 [9] (0:11.68) | 0:35.71 [11] (0:11.61) | 0:24.10 [11] (0:11.97) | 0:12.13 [8] (0:12.13) | | | |
| Average Speed [km/h] | 48.6 | 63.7 | 66.2 | 64.3 | 62.7 | 63.0 | 60.8 | 59.9 | | | |
| Top Speed [km/h] | 63.4 | 66.1 | 66.8 | 65.4 | 64.9 | 65.3 | 61.9 | 61.2 | | | |
| Avg. Dist. to Rail [m] | 7.2 | 2.5 | 2.0 | 2.2 | 2.8 | 3.4 | 6.1 | 5.3 | | | |
| Avg. Stride Freq. [Hz] | 2.3 | 2.5 | 2.5 | 2.4 | 2.4 | 2.4 | 2.4 | 2.4 | | | |
| Avg. Stride Length [m] | 5.9 | 7.2 | 7.4 | 7.5 | 7.3 | 7.3 | 7.0 | 6.9 | | | |



Report Created: Sat 29 June 2024 15:26 GMT+10

[] Ranking at each section and finish

-:--- No data available at this section

NA No data available



Page 10/15



| Horse/Jockey Name | Silver Warrior |
|--------------------------------|-------------------|
| Final Rank | 7 |
| Fastest Section Time (Section) | 0:10.23 (Overall) |
| Top Speed [km/h] (Section) | 67.1 (1200m) |
| Race State | Finished |



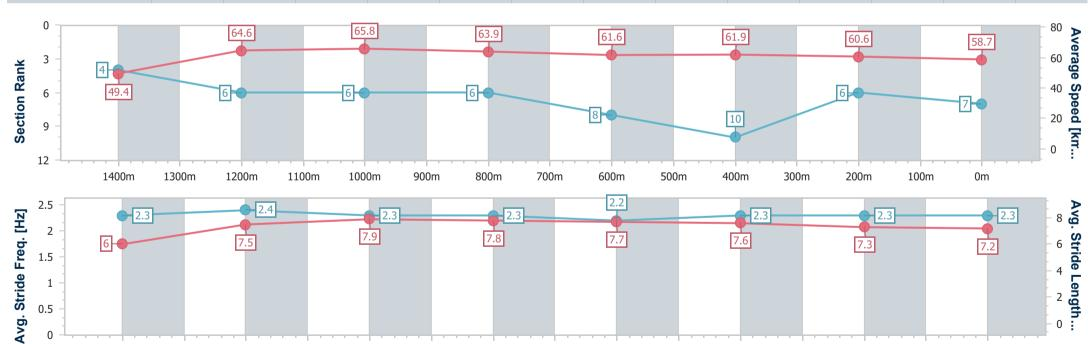
Race 5: QUEEN JEBBIE BENCHMARK 75 Handicap - 1540m



29 June 2024 - 15:04

Track Rating: Synthetic, Weather: Fine, Rail Position: True

| Section | Overall | 1400m | 1200m | 1000m | 800m | 600m | 400m | 200m | | | |
|------------------------|--------------------------|--------------------------|--------------------------|--------------------------|--------------------------|--------------------------|---------------------------|--------------------------|--|--|--|
| Section Times | 1:31.49 [7] (0:10.23) | 1:21.26 [4] (0:11.27) | 1:09.99 [6] (0:10.93) | 0:59.06 [6] (0:11.34) | 0:47.72 [6] (0:11.69) | 0:36.03 [8] (0:11.75) | 0:24.28 [10] (0:11.96) | 0:12.32 [6] (0:12.32) | | | |
| Average Speed [km/h] | 49.4 | 64.6 | 65.8 | 63.9 | 61.6 | 61.9 | 60.6 | 58.7 | | | |
| Top Speed [km/h] | 65.2 | 66.4 | 67.1 | 65.0 | 63.2 | 63.7 | 61.8 | 60.8 | | | |
| Avg. Dist. to Rail [m] | 2.7 | 1.6 | 1.3 | 1.2 | 0.8 | 1.5 | 4.5 | 3.8 | | | |
| Avg. Stride Freq. [Hz] | 2.3 | 2.4 | 2.3 | 2.3 | 2.2 | 2.3 | 2.3 | 2.3 | | | |
| Avg. Stride Length [m] | 6.0 | 7.5 | 7.9 | 7.8 | 7.7 | 7.6 | 7.3 | 7.2 | | | |



700m

600m

500m

400m

300m

200m

Report Created: Sat 29 June 2024 15:26 GMT+10

1300m

1200m

1100m

1000m

900m

800m

[] Ranking at each section and finish

No data available at this section -0----No data available

NA

1400m



100m



Horse/Jockey Name Redente Choice Final Rank 8 Fastest Section Time (Section) Top Speed [km/h] (Section) 68.0 (1200m) Race State Finished



Aquis Park Gold Coast Poly QLD Professional

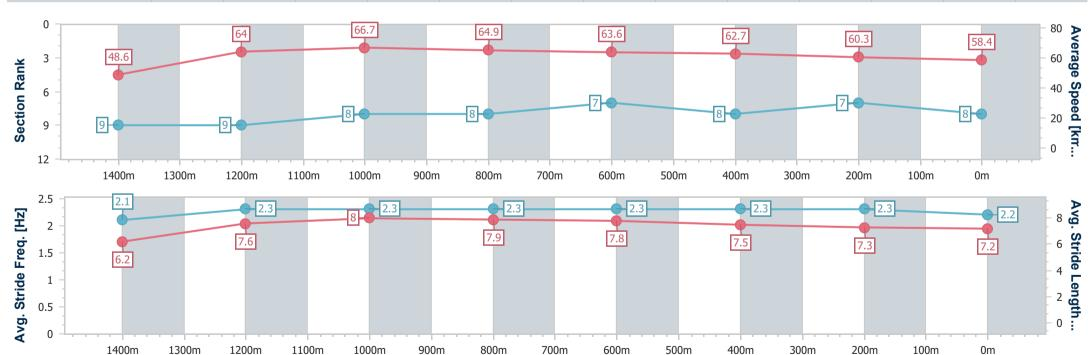
Race 5: QUEEN JEBBIE BENCHMARK 75 Handicap - 1540m



29 June 2024 - 15:04

Track Rating: Synthetic, Weather: Fine, Rail Position: True

| Section | Overall | 1400m | 1200m | 1000m | 800m | 600m | 400m | 200m | | | |
|------------------------|--------------------------|--------------------------|--------------------------|--------------------------|--------------------------|--------------------------|--------------------------|--------------------------|--|--|--|
| Section Times | 1:31.63 [8] (0:10.42) | 1:21.21 [9] (0:11.49) | 1:09.72 [9] (0:10.80) | 0:58.92 [8] (0:11.20) | 0:47.72 [8] (0:11.54) | 0:36.18 [7] (0:11.67) | 0:24.51 [8] (0:12.11) | 0:12.40 [7] (0:12.40) | | | |
| Average Speed [km/h] | 48.6 | 64.0 | 66.7 | 64.9 | 63.6 | 62.7 | 60.3 | 58.4 | | | |
| Top Speed [km/h] | 63.3 | 67.5 | 68.0 | 66.1 | 65.4 | 64.6 | 61.1 | 60.4 | | | |
| Avg. Dist. to Rail [m] | 9.1 | 3.2 | 3.5 | 3.0 | 3.1 | 3.4 | 6.9 | 7.3 | | | |
| Avg. Stride Freq. [Hz] | 2.1 | 2.3 | 2.3 | 2.3 | 2.3 | 2.3 | 2.3 | 2.2 | | | |
| Avg. Stride Length [m] | 6.2 | 7.6 | 8.0 | 7.9 | 7.8 | 7.5 | 7.3 | 7.2 | | | |



Report Created: Sat 29 June 2024 15:26 GMT+10

[] Ranking at each section and finish

-:--.- No data available at this section

NA No data available



Page 12/15



Horse/Jockey Name Final Rank 9 Fastest Section Time (Section) Top Speed [km/h] (Section) Race State Beef Week Princess 9 6:10.32 (Overall) 68.3 (1200m) Finished



Aquis Park Gold Coast Poly QLD Professional

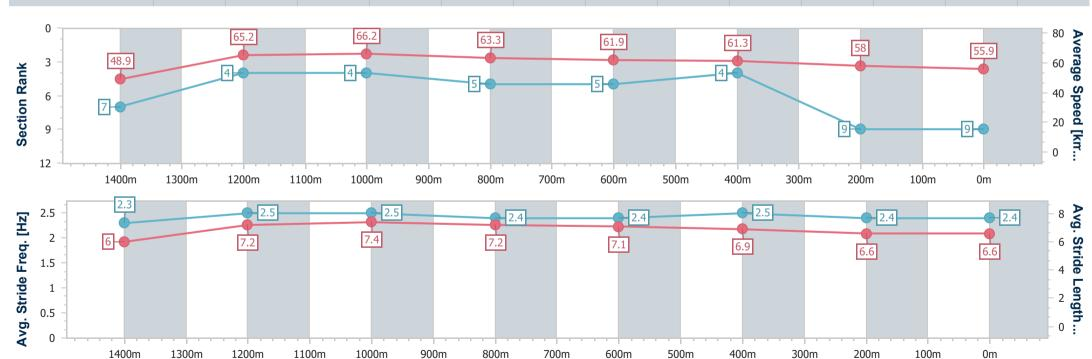
Race 5: QUEEN JEBBIE BENCHMARK 75 Handicap - 1540m



29 June 2024 - 15:04

Track Rating: Synthetic, Weather: Fine, Rail Position: True

| Section | Overall | 1400m | 1200m | 1000m | 800m | 600m | 400m | 200m | | | |
|------------------------|--------------------------|--------------------------|--------------------------|--------------------------|--------------------------|--------------------------|--------------------------|--------------------------|--|--|--|
| Section Times | 1:32.28 [9] (0:10.32) | 1:21.96 [7] (0:10.99) | 1:10.97 [4] (0:10.87) | 1:00.10 [4] (0:11.38) | 0:48.72 [5] (0:11.66) | 0:37.06 [5] (0:11.73) | 0:25.33 [4] (0:12.40) | 0:12.93 [9] (0:12.93) | | | |
| Average Speed [km/h] | 48.9 | 65.2 | 66.2 | 63.3 | 61.9 | 61.3 | 58.0 | 55.9 | | | |
| Top Speed [km/h] | 65.5 | 67.3 | 68.3 | 65.2 | 63.6 | 63.0 | 59.1 | 57.5 | | | |
| Avg. Dist. to Rail [m] | 0.7 | 0.8 | 0.5 | 0.9 | 0.6 | 0.7 | 0.4 | 0.8 | | | |
| Avg. Stride Freq. [Hz] | 2.3 | 2.5 | 2.5 | 2.4 | 2.4 | 2.5 | 2.4 | 2.4 | | | |
| Avg. Stride Length [m] | 6.0 | 7.2 | 7.4 | 7.2 | 7.1 | 6.9 | 6.6 | 6.6 | | | |



Report Created: Sat 29 June 2024 15:26 GMT+10

[] Ranking at each section and finish

-:--- No data available at this section

NA No data available



Page 13/15



Horse/Jockey Name Final Rank Fastest Section Time (Section) Top Speed [km/h] (Section) Race State Kordia 10 0:10.68 (Overall) 67.7 (1200m) Finished



Aquis Park Gold Coast Poly QLD Professional

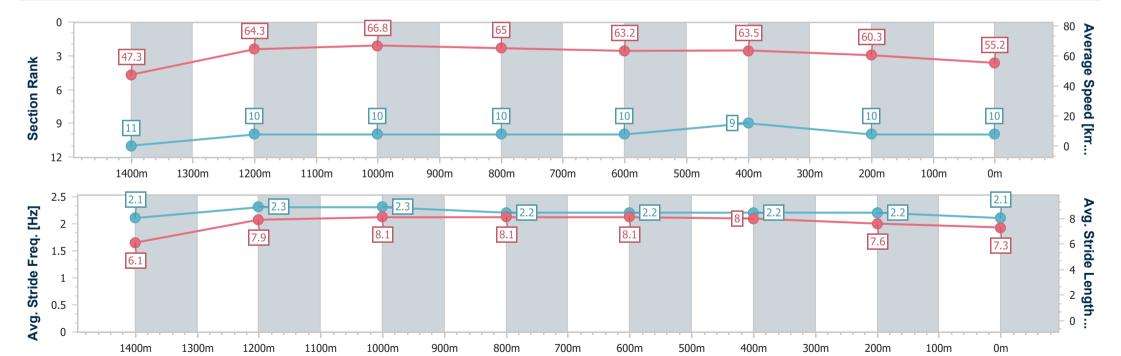
Race 5: QUEEN JEBBIE BENCHMARK 75 Handicap - 1540m



29 June 2024 - 15:04

Track Rating: Synthetic, Weather: Fine, Rail Position: True

| Section | Overall | 1400m | 1200m | 1000m | 800m | 600m | 400m | 200m | | | |
|------------------------|---------------------------|---------------------------|---------------------------|---------------------------|---------------------------|---------------------------|--------------------------|---------------------------|--|--|--|
| Section Times | 1:32.47 [10] (0:10.68) | 1:21.79 [11] (0:11.47) | 1:10.32 [10] (0:10.76) | 0:59.56 [10] (0:11.18) | 0:48.38 [10] (0:11.56) | 0:36.82 [10] (0:11.56) | 0:25.26 [9] (0:12.15) | 0:13.11 [10] (0:13.11) | | | |
| Average Speed [km/h] | 47.3 | 64.3 | 66.8 | 65.0 | 63.2 | 63.5 | 60.3 | 55.2 | | | |
| Top Speed [km/h] | 63.4 | 67.1 | 67.7 | 66.6 | 64.7 | 65.4 | 61.7 | 58.9 | | | |
| Avg. Dist. to Rail [m] | 9.2 | 3.2 | 3.3 | 2.7 | 2.7 | 3.9 | 8.5 | 8.7 | | | |
| Avg. Stride Freq. [Hz] | 2.1 | 2.3 | 2.3 | 2.2 | 2.2 | 2.2 | 2.2 | 2.1 | | | |
| Avg. Stride Length [m] | 6.1 | 7.9 | 8.1 | 8.1 | 8.1 | 8.0 | 7.6 | 7.3 | | | |



Report Created: Sat 29 June 2024 15:26 GMT+10

[] Ranking at each section and finish

-:--- No data available at this section

NA No data available



Page 14/15



Horse/Jockey Name Magic Of Millo Final Rank 11 Fastest Section Time (Section) 0:10.18 (Overall) Top Speed [km/h] (Section) 68.4 (1400m) Race State Finished



Aquis Park Gold Coast Poly QLD Professional

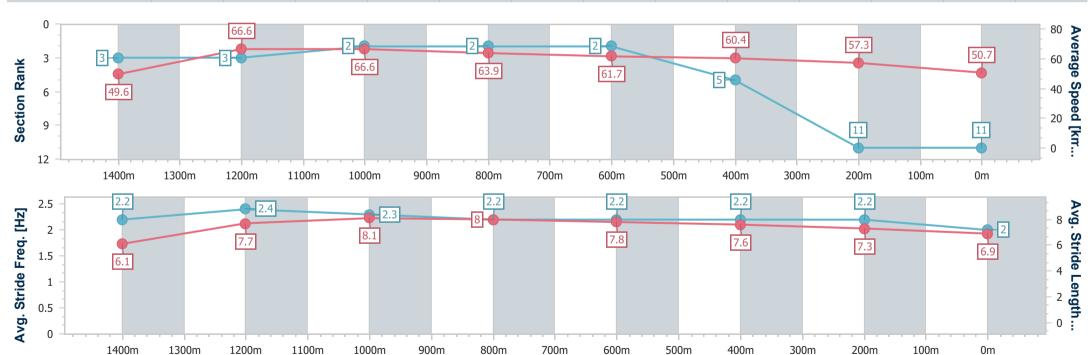
Race 5: QUEEN JEBBIE BENCHMARK 75 Handicap - 1540m



29 June 2024 - 15:04

Track Rating: Synthetic, Weather: Fine, Rail Position: True

| Section | Overall | 1400m | 1200m | 1000m | 800m | 600m | 400m | 200m | |
|------------------------|---------------------------|--------------------------|--------------------------|--------------------------|--------------------------|--------------------------|--------------------------|---------------------------|--|
| Section Times | 1:33.90 [11] (0:10.18) | 1:23.72 [3] (0:11.11) | 1:12.61 [3] (0:10.78) | 1:01.83 [2] (0:11.31) | 0:50.52 [2] (0:11.67) | 0:38.85 [2] (0:11.98) | 0:26.87 [5] (0:12.63) | 0:14.24 [11] (0:14.24) | |
| Average Speed [km/h] | 49.6 | 66.6 | 66.6 | 63.9 | 61.7 | 60.4 | 57.3 | 50.7 | |
| Top Speed [km/h] | 66.0 | 68.4 | 67.8 | 65.6 | 62.7 | 62.5 | 59.3 | 55.0 | |
| Avg. Dist. to Rail [m] | 6.0 | 3.3 | 1.9 | 0.8 | 0.4 | 1.0 | 3.0 | 3.5 | |
| Avg. Stride Freq. [Hz] | 2.2 | 2.4 | 2.3 | 2.2 | 2.2 | 2.2 | 2.2 | 2.0 | |
| Avg. Stride Length [m] | 6.1 | 7.7 | 8.1 | 8.0 | 7.8 | 7.6 | 7.3 | 6.9 | |



Report Created: Sat 29 June 2024 15:26 GMT+10

[] Ranking at each section and finish

-:--.- No data available at this section

NA No data available



Page 15/15



Aguis Park Gold Coast Poly QLD Professional Race 6: THE ALEXIS AND VIVIEN HARMSTON BENCHMARK 58 Handicap - 1200m

AQUIS PARK

29 June 2024 - 15:40

Track Rating: Synthetic, Weather: Fine, Rail Position: True

| Section Field | | ; | | | | Overall 1:09.00 (0:13.12) | 1000m 0:55.88 (0:10.42) | 800m 0:45.46 (0:10.80) | 600m 0:34.66 (0:11.25) | 400m 0:23.41 (0:11.57) | 200m 0:11.84 (0:11.84) | | Last 600m 0:34.66 | |
|---------------|-----|----------------------|---------|---------------------|--------------------|---------------------------------|-------------------------------|------------------------------|------------------------------|------------------------------|------------------------------|---------|----------------------|---------------------------|
| Rank | TAE | B Horse/Jockey | Barrier | Top Speed [km/h] | Fastest Section | | | | | | | Margin | | Distance Travelled [m] |
| 1 | 6 | NOBLE STYLE | 1 | 69.4 | 0:10.62 | 1:09.00 [1] | 0:55.88 [1] | 0:45.26 [2] | 0:34.38 [2] | 0:23.30 [2] | 0:11.84 [1] | 1:09.00 | 0:34.38 | |
| | | Jai Williams | | 1000m | 1000m | (0:13.12) | (0:10.62) | (0:10.88) | (0:11.08) | (0:11.46) | (0:11.84) | | | |
| 2 | 8 | DUSKY DANCER | 12 | 70.7 | 0:10.41 | 1:09.40 [2] | 0:56.27 [2] | 0:45.86 [1] | 0:35.06 [1] | 0:23.81 [1] | 0:12.22 [2] | 2.3L | 0:35.06 | +1 |
| | | Amy Graham | | 1000m | 1000m | (0:13.13) | (0:10.41) | (0:10.80) | (0:11.25) | (0:11.59) | (0:12.22) | | | |
| 3 | 3 | ALMIGHTY RISING | 7 | 69.4 | 0:10.53 | 1:09.55 [3] | 0:56.12 [4] | 0:45.59 [4] | 0:34.76 [4] | 0:23.64 [4] | 0:12.08 [4] | 3.1L | 0:34.76 | +5 |
| | | Michael Cahill | | 1000m | 1000m | (0:13.43) | (0:10.53) | (0:10.83) | (0:11.12) | (0:11.56) | (0:12.08) | | | |
| 4 | 2 | COSMIC SERENADE | 2 | 69.8 | 0:10.58 | 1:09.66 [4] | 0:56.35 [3] | 0:45.77 [3] | 0:34.94 [3] | 0:23.91 [3] | 0:12.29 [3] | 3.6L | 0:34.94 | +3 |
| | | Jag Guthmann-Chester | | 1000m | 1000m | (0:13.31) | (0:10.58) | (0:10.83) | (0:11.03) | (0:11.62) | (0:12.29) | | | |
| 5 | 7 | TARGETED | 6 | 69.3 | 0:10.75 | 1:09.86 [5] | 0:56.07 [9] | 0:45.32 [10] | 0:34.41 [11] | 0:23.38 [9] | 0:11.90 [5] | 4.6L | 0:34.41 | +6 |
| | | Cody Collis | | 1000m | 1000m | (0:13.79) | (0:10.75) | (0:10.91) | (0:11.03) | (0:11.48) | (0:11.90) | | | |
| 6 | 9 | GOING TO THE SUN | 11 | 70.4 | 0:10.55 | 1:10.28 [6] | 0:56.61 [7] | 0:46.06 [5] | 0:35.06 [6] | 0:23.90 [6] | 0:12.14 [8] | 6.9L | 0:35.06 | +6 |
| | | Luke Miller | | 1000m | 1000m | (0:13.67) | (0:10.55) | (0:11.00) | (0:11.16) | (0:11.76) | (0:12.14) | | | |
| 7 | 5 | MISSION TO WIN | 4 | 69.0 | 0:10.61 | 1:10.29 [7] | 0:56.64 [6] | 0:46.03 [7] | 0:35.05 [7] | 0:23.89 [7] | 0:12.17 [7] | 7L | 0:35.05 | +6 |
| | | Noel Callow | | 1000m | 1000m | (0:13.65) | (0:10.61) | (0:10.98) | (0:11.16) | (0:11.72) | (0:12.17) | | | |
| 8 | 4 | STOINKA | 3 | 69.1 | 0:10.59 | 1:10.41 [8] | 0:56.77 [5] | 0:46.18 [6] | 0:35.41 [5] | 0:24.27 [5] | 0:12.43 [6] | 7.5L | 0:35.41 | -3 |
| | | Danny Peisley | | 1000m | 1000m | (0:13.64) | (0:10.59) | (0:10.77) | (0:11.14) | (0:11.84) | (0:12.43) | | | |
| 9 | 11 | RAPID DUDE | 5 | 68.8 | 0:10.58 | 1:10.45 [9] | 0:56.54 [10] | 0:45.96 [9] | 0:35.14 [8] | 0:23.98 [8] | 0:12.13 [9] | 7.7L | 0:35.14 | -2 |
| | | Taylor Marshall | | 1000m | 1000m | (0:13.91) | (0:10.58) | (0:10.82) | (0:11.16) | (0:11.85) | (0:12.13) | | | |
| 10 | 10 | SHOTGUN DIVA | 10 | 68.5 | 0:10.67 | 1:10.48 [10] | 0:56.74 [8] | 0:46.07 [8] | 0:35.08 [10] | 0:23.94 [10] | 0:12.14 [10] | 7.9L | 0:35.08 | +7 |
| | | Yvette Lewis | | 1000m | 1000m | (0:13.74) | (0:10.67) | (0:10.99) | (0:11.14) | (0:11.80) | (0:12.14) | | | |

Scratched: My Dog Diesel (#1)

Report Created: Sat 29 June 2024 15:59 GMT+10 (Note: Timing is based on position data)

[] Ranking at each section and finish No data available at this section

NA No data available SCN Saddle cloth number Did not finish

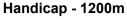
DNF DNT Did not track



Page 1/13



Aquis Park Gold Coast Poly QLD Professional Race 6: THE ALEXIS AND VIVIEN HARMSTON BENCHMARK 58





29 June 2024 - 15:40

Track Rating: Synthetic, Weather: Fine, Rail Position: True

| Section Field Times | | | | Overall 1:09.00 (0:13.12) | 1000m 0:55.88 (0:10.42) | 800m 0:45.46 (0:10.80) | 600m 0:34.66 (0:11.25) | 400m 0:23.41 (0:11.57) | 200m 0:11.84 (0:11.84) | | Last 600m 0:34.66 | |
|------------------------|---------|---------------------|--------------------|---------------------------------|-------------------------------|------------------------------|------------------------------|------------------------------|------------------------------|--------|----------------------|---------------------------|
| Rank TAB Horse/Jockey | Barrier | Top Speed [km/h] | Fastest Section | | | | | | | Margin | | Distance Travelled [m] |
| 11 12 CLAUDIUS | 8 | 71.4 | 0:10.35 | 1:10.74 [11] | 0:56.52 [11] | 0:46.17 [11] | 0:35.42 [9] | 0:24.18 [11] | 0:12.33 [11] | 9.4L | 0:35.42 | +8 |
| Shania Willis | | 1000m | 1000m | (0:14.22) | (0:10.35) | (0:10.75) | (0:11.24) | (0:11.85) | (0:12.33) | | | |

Scratched: My Dog Diesel (#1)

Report Created: Sat 29 June 2024 15:59 GMT+10 (Note: Timing is based on position data)

Ranking at each section and finish

[]

NA

No data available at this section No data available SCN Saddle cloth number
DNF Did not finish
DNT Did not track





| Horse/Jockey Name | Noble Style |
|--------------------------------|-----------------|
| Final Rank | 1 |
| Fastest Section Time (Section) | 0:10.62 (1000m) |
| Top Speed [km/h] (Section) | 69.4 (1000m) |
| Race State | Finished |

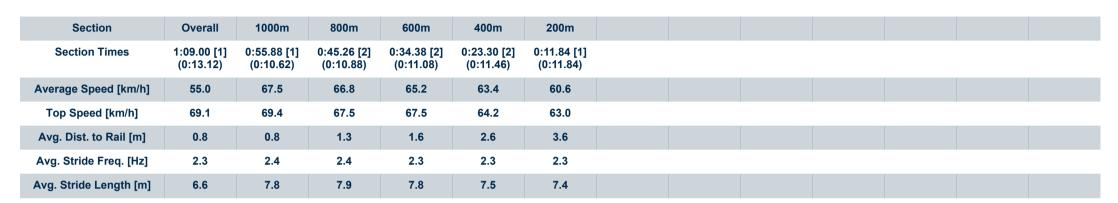


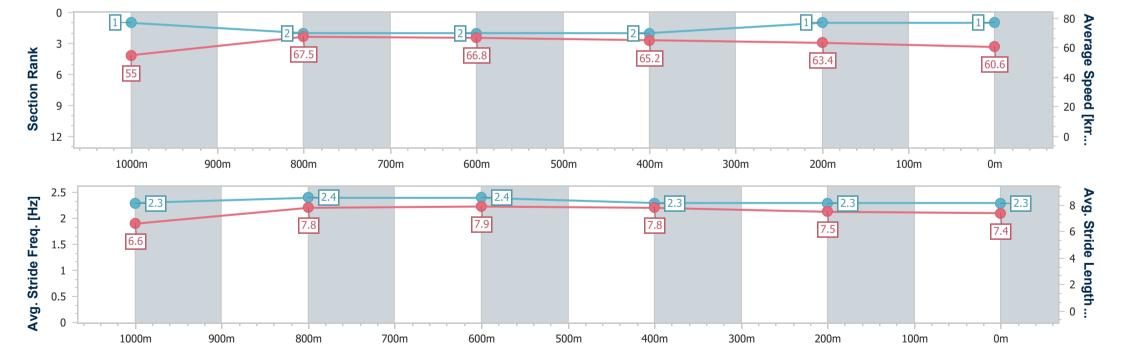
Race 6: THE ALEXIS AND VIVIEN HARMSTON BENCHMARK 58 AQUIS PARK Handicap - 1200m



29 June 2024 - 15:40

Track Rating: Synthetic, Weather: Fine, Rail Position: True





Report Created: Sat 29 June 2024 15:59 GMT+10

[] Ranking at each section and finish

No data available at this section -:----

NA No data available



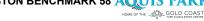
Page 3/13



| Horse/Jockey Name | Dusky Dancer |
|--------------------------------|-----------------|
| Final Rank | 2 |
| Fastest Section Time (Section) | 0:10.41 (1000m) |
| Top Speed [km/h] (Section) | 70.7 (1000m) |
| Race State | Finished |

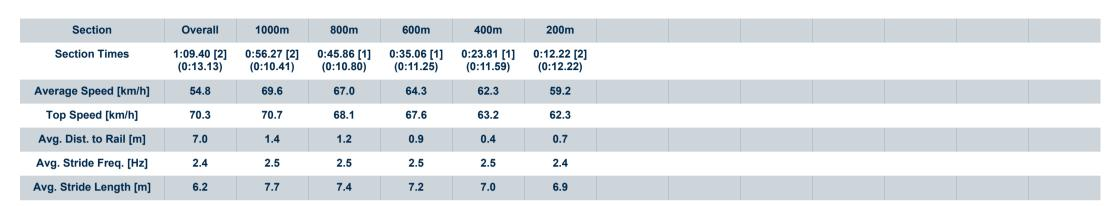


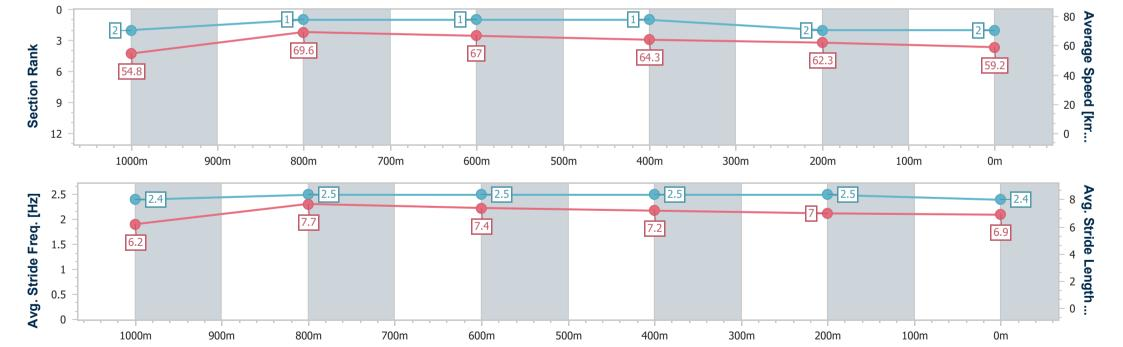
Race 6: THE ALEXIS AND VIVIEN HARMSTON BENCHMARK 58 AQUIS PARK Handicap - 1200m



29 June 2024 - 15:40

Track Rating: Synthetic, Weather: Fine, Rail Position: True





Report Created: Sat 29 June 2024 15:59 GMT+10

[] Ranking at each section and finish

No data available at this section -:----

NA No data available



Page 4/13



| Horse/Jockey Name | Almighty Rising |
|--------------------------------|-----------------|
| Final Rank | 3 |
| Fastest Section Time (Section) | 0:10.53 (1000m) |
| Top Speed [km/h] (Section) | 69.4 (1000m) |
| Race State | Finished |

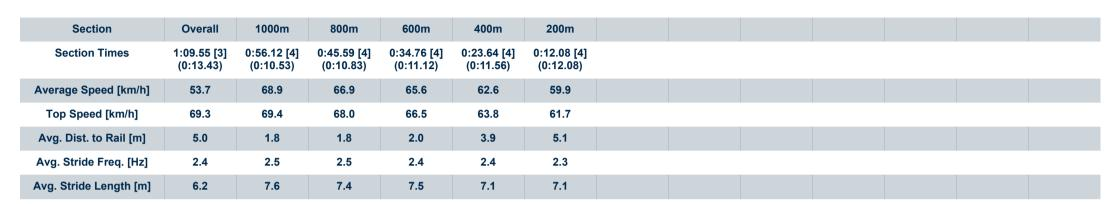


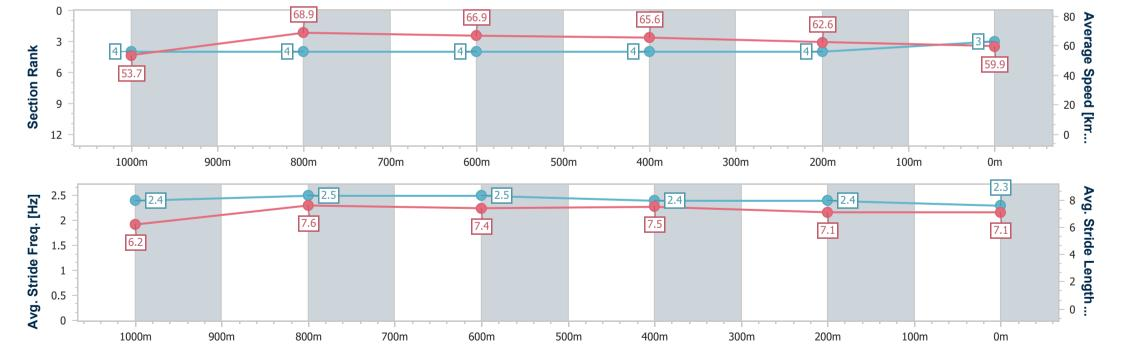
Race 6: THE ALEXIS AND VIVIEN HARMSTON BENCHMARK 58 AQUIS PARK Handicap - 1200m



29 June 2024 - 15:40

Track Rating: Synthetic, Weather: Fine, Rail Position: True





Report Created: Sat 29 June 2024 15:59 GMT+10

[] Ranking at each section and finish

No data available at this section -:----

NA No data available





| Horse/Jockey Name | Cosmic Serenade |
|--------------------------------|-----------------|
| Final Rank | 4 |
| Fastest Section Time (Section) | 0:10.58 (1000m) |
| Top Speed [km/h] (Section) | 69.8 (1000m) |
| Race State | Finished |

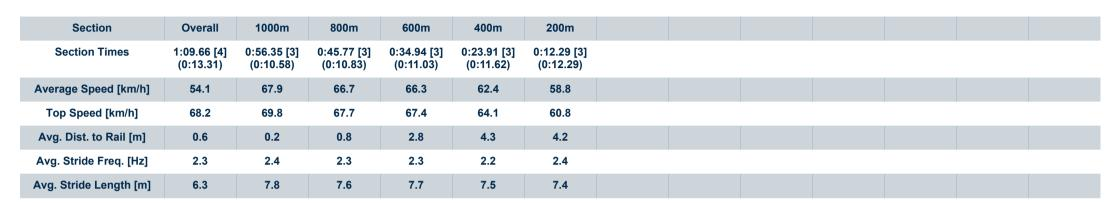


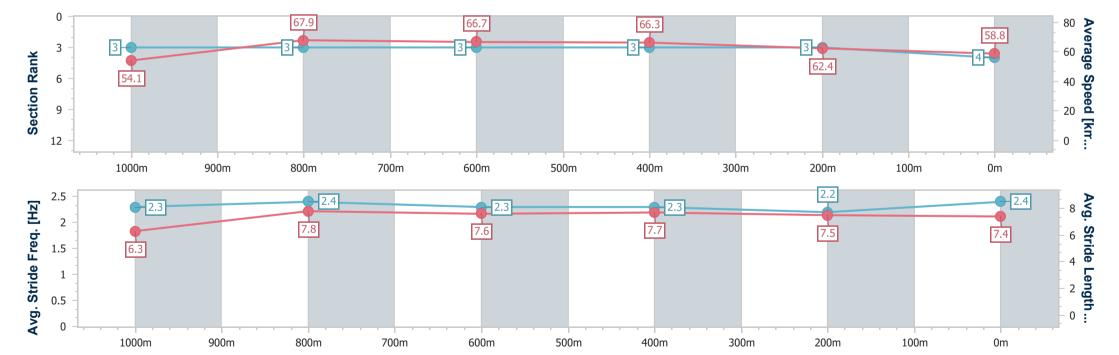
Race 6: THE ALEXIS AND VIVIEN HARMSTON BENCHMARK 58 AQUIS PARK Handicap - 1200m



29 June 2024 - 15:40

Track Rating: Synthetic, Weather: Fine, Rail Position: True





Report Created: Sat 29 June 2024 15:59 GMT+10

[] Ranking at each section and finish

No data available at this section -:----

NA No data available



Page 6/13



| Horse/Jockey Name | Targeted |
|--------------------------------|-----------------|
| Final Rank | 5 |
| Fastest Section Time (Section) | 0:10.75 (1000m) |
| Top Speed [km/h] (Section) | 69.3 (1000m) |
| Race State | Finished |



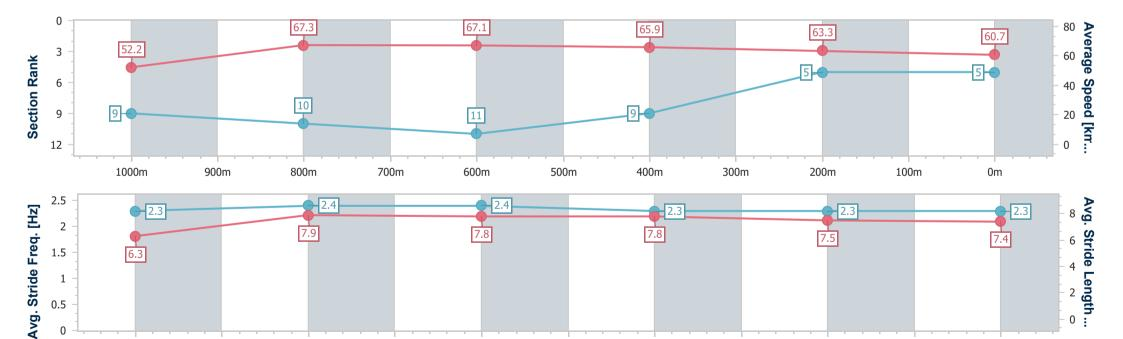
Race 6: THE ALEXIS AND VIVIEN HARMSTON BENCHMARK 58 AQUIS PARK Handicap - 1200m



29 June 2024 - 15:40

Track Rating: Synthetic, Weather: Fine, Rail Position: True

| Section | Overall | 1000m | 800m | 600m | 400m | 200m | | | |
|------------------------|--------------------------|--------------------------|---------------------------|---------------------------|--------------------------|--------------------------|--|--|--|
| Section Times | 1:09.86 [5] (0:13.79) | 0:56.07 [9] (0:10.75) | 0:45.32 [10] (0:10.91) | 0:34.41 [11] (0:11.03) | 0:23.38 [9] (0:11.48) | 0:11.90 [5] (0:11.90) | | | |
| Average Speed [km/h] | 52.2 | 67.3 | 67.1 | 65.9 | 63.3 | 60.7 | | | |
| Top Speed [km/h] | 66.4 | 69.3 | 68.3 | 67.2 | 65.1 | 64.1 | | | |
| Avg. Dist. to Rail [m] | 4.5 | 1.6 | 2.4 | 2.5 | 4.0 | 2.6 | | | |
| Avg. Stride Freq. [Hz] | 2.3 | 2.4 | 2.4 | 2.3 | 2.3 | 2.3 | | | |
| Avg. Stride Length [m] | 6.3 | 7.9 | 7.8 | 7.8 | 7.5 | 7.4 | | | |



500m

400m

300m

200m

Report Created: Sat 29 June 2024 15:59 GMT+10

900m

800m

700m

600m

[] Ranking at each section and finish

No data available at this section -0----

1000m

No data available NA



0m

Page 7/13



| Horse/Jockey Name | Going To The Sun |
|--------------------------------|------------------|
| Final Rank | 6 |
| Fastest Section Time (Section) | 0:10.55 (1000m) |
| Top Speed [km/h] (Section) | 70.4 (1000m) |
| Race State | Finished |

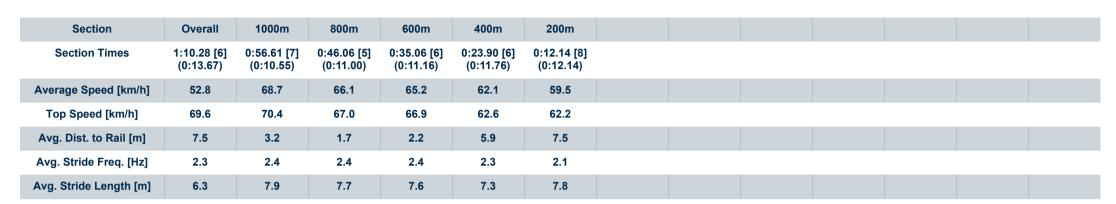


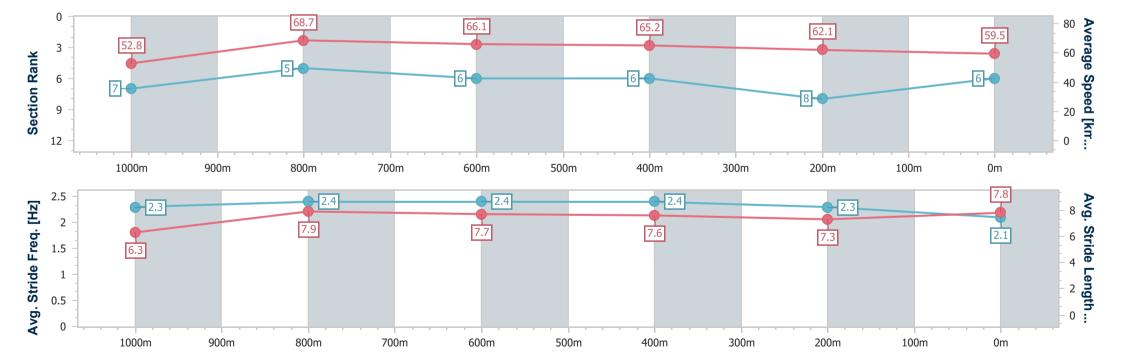
Race 6: THE ALEXIS AND VIVIEN HARMSTON BENCHMARK 58 AQUIS PARK Handicap - 1200m



29 June 2024 - 15:40

Track Rating: Synthetic, Weather: Fine, Rail Position: True





Report Created: Sat 29 June 2024 15:59 GMT+10

[] Ranking at each section and finish

No data available at this section -:----

NA No data available



Page 8/13



| Horse/Jockey Name | Mission To Win |
|--------------------------------|-----------------|
| Final Rank | 7 |
| Fastest Section Time (Section) | 0:10.61 (1000m) |
| Top Speed [km/h] (Section) | 69.0 (1000m) |
| Race State | Finished |

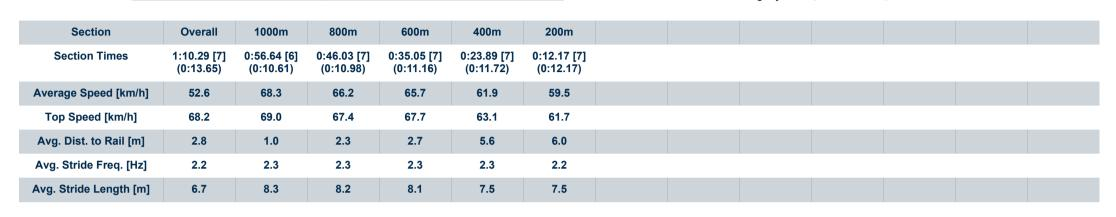


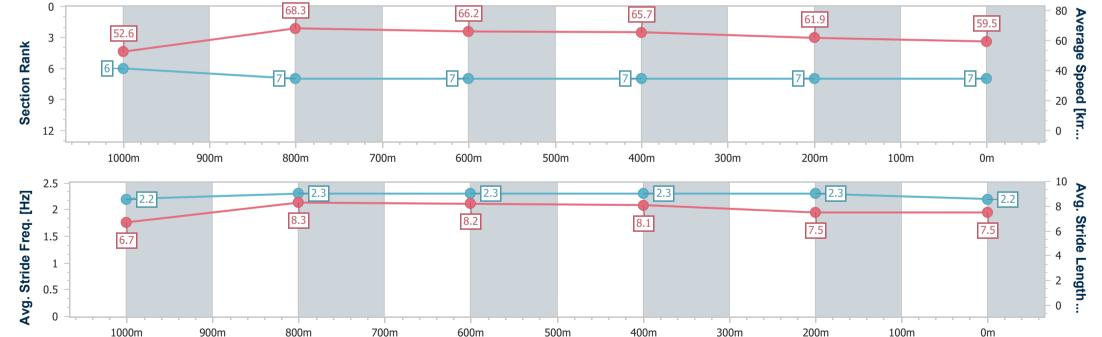
Race 6: THE ALEXIS AND VIVIEN HARMSTON BENCHMARK 58 AQUIS PARK Handicap - 1200m



29 June 2024 - 15:40

Track Rating: Synthetic, Weather: Fine, Rail Position: True





Report Created: Sat 29 June 2024 15:59 GMT+10

[] Ranking at each section and finish

No data available at this section -:----

NA No data available



Page 9/13



| Horse/Jockey Name | Stoinka |
|--------------------------------|-----------------|
| Final Rank | 8 |
| Fastest Section Time (Section) | 0:10.59 (1000m) |
| Top Speed [km/h] (Section) | 69.1 (1000m) |
| Race State | Finished |

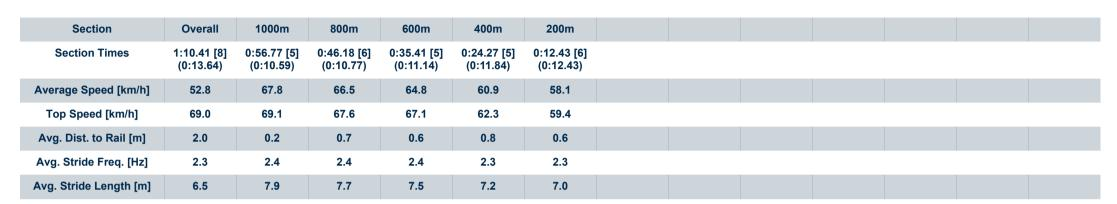


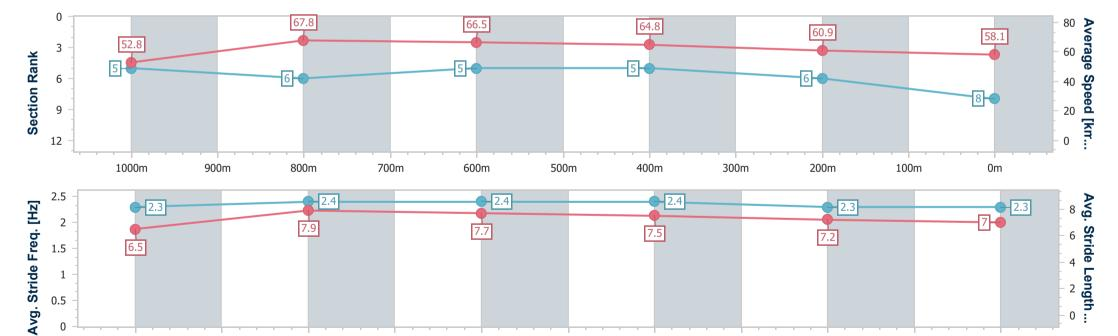
Race 6: THE ALEXIS AND VIVIEN HARMSTON BENCHMARK 58 AQUIS PARK Handicap - 1200m



29 June 2024 - 15:40

Track Rating: Synthetic, Weather: Fine, Rail Position: True





500m

400m

300m

200m

Report Created: Sat 29 June 2024 15:59 GMT+10

900m

800m

700m

600m

[] Ranking at each section and finish

No data available at this section -:----

1000m

NA No data available



0m

Page 10/13



| Horse/Jockey Name | Rapid Dude |
|--------------------------------|-----------------|
| Final Rank | 9 |
| Fastest Section Time (Section) | 0:10.58 (1000m) |
| Top Speed [km/h] (Section) | 68.8 (1000m) |
| Pace State | Finished |

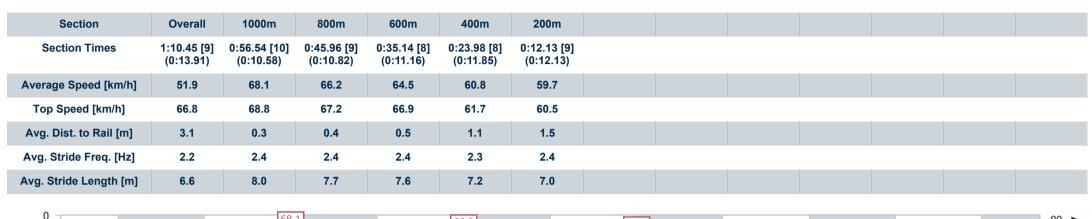


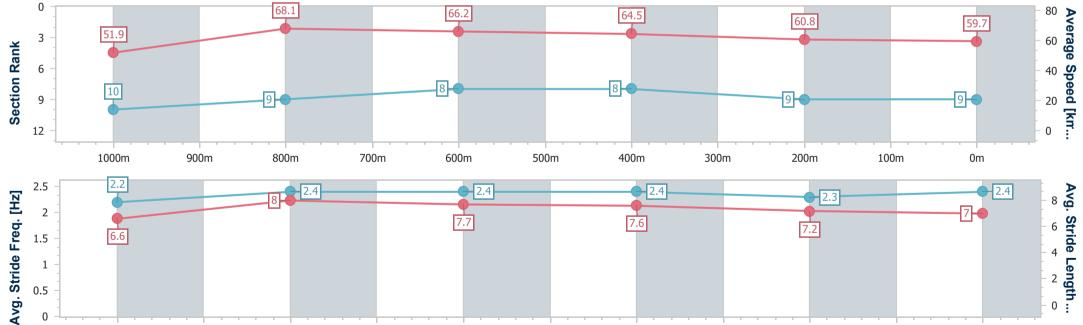
Race 6: THE ALEXIS AND VIVIEN HARMSTON BENCHMARK 58 AQUIS PARK Handicap - 1200m



29 June 2024 - 15:40

Track Rating: Synthetic, Weather: Fine, Rail Position: True





500m

400m

300m

200m

Report Created: Sat 29 June 2024 15:59 GMT+10

900m

800m

700m

600m

[] Ranking at each section and finish

No data available at this section -:----

1000m

NA No data available

0



0m

Page 11/13



| Horse/Jockey Name | Shotgun Diva |
|--------------------------------|-----------------|
| Final Rank | 10 |
| Fastest Section Time (Section) | 0:10.67 (1000m) |
| Top Speed [km/h] (Section) | 68.5 (1000m) |
| Race State | Finished |

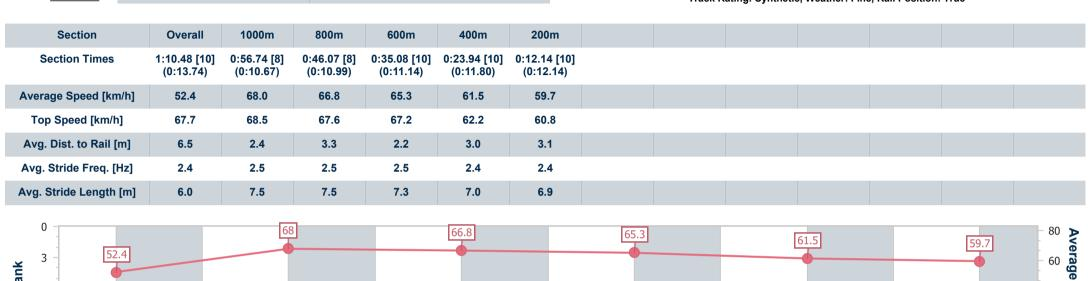


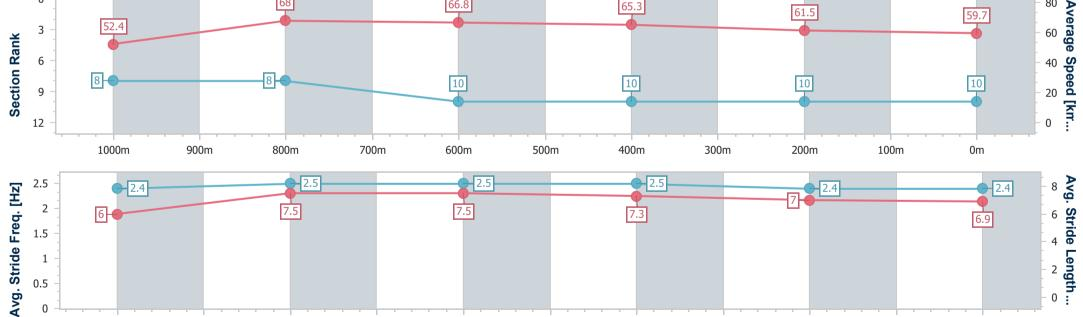
Race 6: THE ALEXIS AND VIVIEN HARMSTON BENCHMARK 58 AQUIS PARK Handicap - 1200m



29 June 2024 - 15:40

Track Rating: Synthetic, Weather: Fine, Rail Position: True





500m

400m

300m

200m

Report Created: Sat 29 June 2024 15:59 GMT+10

900m

800m

700m

600m

[] Ranking at each section and finish

No data available at this section -:----

1000m

NA No data available



0m

Page 12/13



| Horse/Jockey Name | Claudius |
|--------------------------------|-----------------|
| Final Rank | 11 |
| Fastest Section Time (Section) | 0:10.35 (1000m) |
| Top Speed [km/h] (Section) | 71.4 (1000m) |
| Race State | Finished |

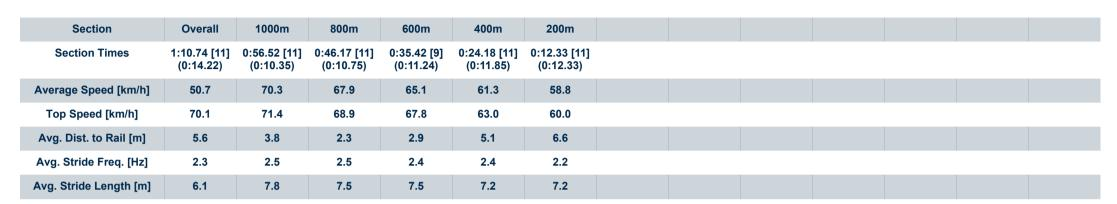


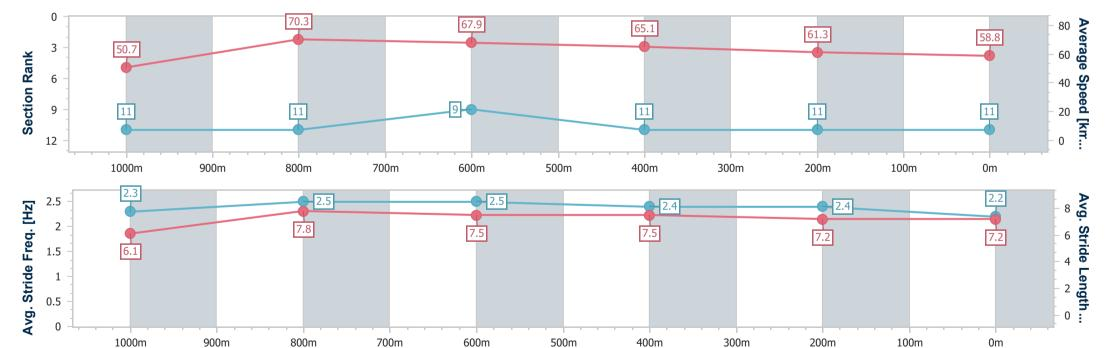
Race 6: THE ALEXIS AND VIVIEN HARMSTON BENCHMARK 58 AQUIS PARK Handicap - 1200m



29 June 2024 - 15:40

Track Rating: Synthetic, Weather: Fine, Rail Position: True





Report Created: Sat 29 June 2024 15:59 GMT+10

[] Ranking at each section and finish

No data available at this section -:----

NA No data available



Page 13/13



Race 7: THE ALCHEMY ASIA BENCHMARK 60 Handicap - 1900m



29 June 2024 - 16:17

Track Rating: Synthetic, Weather: Fine, Rail Position: True

| Section Field | | 5 | | | | Overall 1:55.59 (0:08.12) | 1800m 1:47.47 (0:11.11) | 1600m 1:36.36 (0:11.76) | 1400m 1:24.60 (0:12.53) | 1200m 1:12.07 (0:11.93) | 1000m 1:00.14 (0:11.55) | 800m 0:48.59 (0:11.73) | Last 600m 0:36.86 | |
|---------------|-----|-------------------|---------|---------------------|--------------------|---------------------------------|-------------------------------|-------------------------------|-------------------------------|-------------------------------|-------------------------------|------------------------------|----------------------|---------------------------|
| Rank | TAE | B Horse/Jockey | Barrier | Top Speed [km/h] | Fastest Section | | | | | | | | | Distance Travelled [m] |
| 1 | 12 | TORQUE LEICA STAR | 16 | 64.4 | 0:08.88 | 1:55.59 [1] | 1:46.71 [11] | 1:34.81 [12] | 1:22.96 [12] | 1:10.91 [12] | 0:58.76 [12] | 0:47.20 [12] | 0:35.82 | |
| | | Cody Collis | | 800m | Overall | (0:08.88) | (0:11.90) | (0:11.85) | (0:12.05) | (0:12.15) | (0:11.56) | (0:11.38) | | |
| 2 | 2 | AIDEN | 1 | 64.9 | 0:08.12 | 1:55.63 [2] | 1:47.51 [1] | 1:36.28 [2] | 1:24.48 [2] | 1:12.04 [3] | 1:00.15 [2] | 0:48.54 [3] | 0:36.89 | +1 |
| | | Paul Hammersley | | 1800m | Overall | (0:08.12) | (0:11.23) | (0:11.80) | (0:12.44) | (0:11.89) | (0:11.61) | (0:11.65) | | |
| 3 | 3 | HULKAMANIA | 5 | 68.0 | 0:08.15 | 1:55.72 [3] | 1:47.57 [3] | 1:36.31 [3] | 1:24.24 [4] | 1:11.82 [5] | 0:59.87 [6] | 0:48.31 [6] | 0:36.71 | +4 |
| | | Taylor Marshall | | 1800m | Overall | (0:08.15) | (0:11.26) | (0:12.07) | (0:12.42) | (0:11.95) | (0:11.56) | (0:11.60) | | |
| 4 | 6 | IMEZAAKI | 17 | 65.1 | 0:08.69 | 1:55.74 [4] | 1:47.05 [10] | 1:35.53 [10] | 1:23.67 [10] | 1:11.42 [10] | 0:59.31 [10] | 0:47.86 [10] | 0:36.38 | +2 |
| | | Scott Galloway | | 1800m | Overall | (0:08.69) | (0:11.52) | (0:11.86) | (0:12.25) | (0:12.11) | (0:11.45) | (0:11.48) | | |
| 5 | 9 | IRENE'S BEST | 11 | 64.9 | 0:08.45 | 1:55.83 [5] | 1:47.38 [7] | 1:35.91 [7] | 1:24.08 [7] | 1:11.68 [8] | 0:59.73 [8] | 0:48.14 [8] | 0:36.66 | +4 |
| | | Jai Williams | | 1800m | Overall | (0:08.45) | (0:11.47) | (0:11.83) | (0:12.40) | (0:11.95) | (0:11.59) | (0:11.48) | | |
| 6 | 13 | BLUE AS BLUE | 4 | 64.7 | 0:08.26 | 1:55.92 [6] | 1:47.66 [5] | 1:36.17 [5] | 1:24.41 [5] | 1:12.22 [4] | 1:00.21 [5] | 0:48.63 [5] | 0:36.95 | +1 |
| | | Michael Cahill | | 1800m | Overall | (0:08.26) | (0:11.49) | (0:11.76) | (0:12.19) | (0:12.01) | (0:11.58) | (0:11.68) | | |
| 7 | 14 | DON QUIXOTE | 19 | 64.8 | 0:08.59 | 1:56.03 [7] | 1:47.44 [9] | 1:35.85 [9] | 1:24.00 [9] | 1:11.72 [9] | 0:59.59 [11] | 0:48.06 [11] | 0:36.65 | +9 |
| | | Noel Callow | | 800m | Overall | (0:08.59) | (0:11.59) | (0:11.85) | (0:12.28) | (0:12.13) | (0:11.53) | (0:11.41) | | |
| 8 | 8 | VON BEE | 12 | 65.0 | 0:09.03 | 1:56.57 [8] | 1:47.54 [12] | 1:36.08 [11] | 1:24.27 [11] | 1:12.12 [11] | 1:00.32 [9] | 0:48.83 [9] | 0:37.41 | +6 |
| | | Matthew Bennett | | 1800m | Overall | (0:09.03) | (0:11.46) | (0:11.81) | (0:12.15) | (0:11.80) | (0:11.49) | (0:11.42) | | |
| 9 | 5 | NO MORE RED | 14 | 64.4 | 0:08.14 | 1:57.00 [9] | 1:48.86 [2] | 1:37.29 [4] | 1:25.37 [6] | 1:13.10 [6] | 1:01.48 [4] | 0:50.00 [1] | 0:38.27 | +4 |
| | | Danny Peisley | | 1800m | Overall | (0:08.14) | (0:11.57) | (0:11.92) | (0:12.27) | (0:11.62) | (0:11.48) | (0:11.73) | | |
| 10 | 1 | RUMEUR | 13 | 66.1 | 0:08.43 | 1:57.70 [10] | 1:49.27 [6] | 1:37.79 [6] | 1:26.26 [3] | 1:14.18 [1] | 1:02.21 [3] | 0:50.58 [4] | 0:38.95 | +13 |
| | | Casey Waddell | | 1800m | Overall | (0:08.43) | (0:11.48) | (0:11.53) | (0:12.08) | (0:11.97) | (0:11.63) | (0:11.63) | | |

Scratched: Bump'n'run (#20), Matsuyama (#18), Tuqiri (#11), Punjabi Landing (#10), Drake Passage (#17), Robe Raider (#19), Elle Magic (#16), Word From Above (#4)

Report Created: Sat 29 June 2024 16:34 GMT+10 (Note: Timing is based on position data)

[] Ranking at each section and finish .:-..- No data available at this section

NA No data available

SCN Saddle cloth number
DNF Did not finish
DNT Did not track





Race 7: THE ALCHEMY ASIA BENCHMARK 60 Handicap - 1900m



29 June 2024 - 16:17

Track Rating: Synthetic, Weather: Fine, Rail Position: True

| Section Field | | 5 | | | | Overall 1:55.59 (0:08.12) | 1800m 1:47.47 (0:11.11) | 1600m 1:36.36 (0:11.76) | 1400m 1:24.60 (0:12.53) | 1200m 1:12.07 (0:11.93) | 1000m 1:00.14 (0:11.55) | 800m 0:48.59 (0:11.73) | Last 600m 0:36.86 | |
|---------------|-----|----------------|---------|---------------------|--------------------|---------------------------------|-------------------------------|-------------------------------|-------------------------------|-------------------------------|-------------------------------|------------------------------|----------------------|---------------------------|
| Rank | TAB | B Horse/Jockey | Barrier | Top Speed [km/h] | Fastest Section | | | | | | | | | Distance Travelled [m] |
| 11 | 15 | SHOPPING WISE | 8 | 65.2 | 0:08.56 | 1:57.72 [11] | 1:49.16 [8] | 1:37.74 [8] | 1:25.93 [8] | 1:13.70 [7] | 1:01.64 [7] | 0:50.05 [7] | 0:38.49 | -6 |
| | | Yvette Lewis | | 1800m | Overall | (0:08.56) | (0:11.42) | (0:11.81) | (0:12.23) | (0:12.06) | (0:11.59) | (0:11.56) | | |
| 12 | 7 | LADY TOWNSON | 3 | 67.3 | 0:08.26 | 1:58.27 [12] | 1:50.01 [4] | 1:39.04 [1] | 1:27.28 [1] | 1:14.75 [2] | 1:02.82 [1] | 0:51.22 [2] | 0:39.49 | +1 |
| | | Amy Graham | | 1800m | Overall | (0:08.26) | (0:10.97) | (0:11.76) | (0:12.53) | (0:11.93) | (0:11.60) | (0:11.73) | | |

Scratched: Bump'n'run (#20), Matsuyama (#18), Tuqiri (#11), Punjabi Landing (#10), Drake Passage (#17), Robe Raider (#19), Elle Magic (#16), Word From Above (#4)

Report Created: Sat 29 June 2024 16:34 GMT+10 (Note: Timing is based on position data)

[] Ranking at each section and finish SCN Saddle cloth number

-:--- No data available at this section

NA No data available

DNF Did not finish
DNT Did not track





Race 7: THE ALCHEMY ASIA BENCHMARK 60 Handicap - 1900m



29 June 2024 - 16:17

Track Rating: Synthetic, Weather: Fine, Rail Position: True

| Section Field | | 5 | | | | 600m 0:36.86 (0:11.97) | 400m 0:24.89 (0:12.48) | 200m 0:12.41 (0:12.41) | | Last 600m 0:36.86 | |
|---------------|-----|-------------------|---------|---------------------|--------------------|------------------------------|------------------------------|------------------------------|---------|----------------------|---------------------------|
| Rank | TAB | B Horse/Jockey | Barrier | Top Speed [km/h] | Fastest Section | | | | Margin | | Distance Travelled [m] |
| 1 | 12 | TORQUE LEICA STAR | 16 | 64.4 | 0:08.88 | 0:35.82 [12] | 0:24.19 [12] | 0:11.92 [6] | 1:55.59 | 0:35.82 | |
| | | Cody Collis | | 800m | Overall | (0:11.63) | (0:12.27) | (0:11.92) | | | |
| 2 | 2 | AIDEN | 1 | 64.9 | 0:08.12 | 0:36.89 [2] | 0:24.93 [1] | 0:12.45 [1] | 0.2L | 0:36.89 | +1 |
| | | Paul Hammersley | | 1800m | Overall | (0:11.96) | (0:12.48) | (0:12.45) | | | |
| 3 | 3 | HULKAMANIA | 5 | 68.0 | 0:08.15 | 0:36.71 [6] | 0:24.72 [4] | 0:12.32 [2] | 0.7L | 0:36.71 | +4 |
| | | Taylor Marshall | | 1800m | Overall | (0:11.99) | (0:12.40) | (0:12.32) | | | |
| 4 | 6 | IMEZAAKI | 17 | 65.1 | 0:08.69 | 0:36.38 [10] | 0:24.40 [11] | 0:12.04 [7] | 0.9L | 0:36.38 | +2 |
| | | Scott Galloway | | 1800m | Overall | (0:11.98) | (0:12.36) | (0:12.04) | | | |
| 5 | 9 | IRENE'S BEST | 11 | 64.9 | 0:08.45 | 0:36.66 [8] | 0:24.64 [7] | 0:12.32 [4] | 1.4L | 0:36.66 | +4 |
| | | Jai Williams | | 1800m | Overall | (0:12.02) | (0:12.32) | (0:12.32) | | | |
| 6 | 13 | BLUE AS BLUE | 4 | 64.7 | 0:08.26 | 0:36.95 [5] | 0:24.84 [5] | 0:12.35 [5] | 1.8L | 0:36.95 | +1 |
| | | Michael Cahill | | 1800m | Overall | (0:12.11) | (0:12.49) | (0:12.35) | | | |
| 7 | 14 | DON QUIXOTE | 19 | 64.8 | 0:08.59 | 0:36.65 [11] | 0:24.82 [9] | 0:12.55 [3] | 2.3L | 0:36.65 | +9 |
| | | Noel Callow | | 800m | Overall | (0:11.83) | (0:12.27) | (0:12.55) | | | |
| 8 | 8 | VON BEE | 12 | 65.0 | 0:09.03 | 0:37.41 [7] | 0:25.38 [8] | 0:12.86 [8] | 5.3L | 0:37.41 | +6 |
| | | Matthew Bennett | | 1800m | Overall | (0:12.03) | (0:12.52) | (0:12.86) | | | |
| 9 | 5 | NO MORE RED | 14 | 64.4 | 0:08.14 | 0:38.27 [1] | 0:26.05 [2] | 0:13.22 [9] | 7.8L | 0:38.27 | +4 |
| | | Danny Peisley | | 1800m | Overall | (0:12.22) | (0:12.83) | (0:13.22) | | | |
| 10 | 1 | RUMEUR | 13 | 66.1 | 0:08.43 | 0:38.95 [3] | 0:26.75 [3] | 0:13.85 [10] | 11.8L | 0:38.95 | +13 |
| | | Casey Waddell | | 1800m | Overall | (0:12.20) | (0:12.90) | (0:13.85) | | | |

Scratched: Bump'n'run (#20), Matsuyama (#18), Tuqiri (#11), Punjabi Landing (#10), Drake Passage (#17), Robe Raider (#19), Elle Magic (#16), Word From Above (#4)

Report Created: Sat 29 June 2024 16:34 GMT+10 (Note: Timing is based on position data)

[] Ranking at each section and finish .:-..- No data available at this section

NA No data available

SCN Saddle cloth number
DNF Did not finish
DNT Did not track





Race 7: THE ALCHEMY ASIA BENCHMARK 60 Handicap - 1900m



29 June 2024 - 16:17

Track Rating: Synthetic, Weather: Fine, Rail Position: True

| Section Field | | s | | | | 600m 0:36.86 (0:11.97) | 400m 0:24.89 (0:12.48) | 200m 0:12.41 (0:12.41) | | Last 600m 0:36.86 | |
|---------------|-----|----------------|---------|---------------------|--------------------|------------------------------|------------------------------|------------------------------|--------|----------------------|---------------------------|
| Rank | TAE | 3 Horse/Jockey | Barrier | Top Speed [km/h] | Fastest Section | | | | Margin | | Distance Travelled [m] |
| 11 | 15 | SHOPPING WISE | 8 | 65.2 | 0:08.56 | 0:38.49 [9] | 0:26.42 [10] | 0:13.72 [11] | 12L | 0:38.49 | -6 |
| | | Yvette Lewis | | 1800m | Overall | (0:12.07) | (0:12.70) | (0:13.72) | | | |
| 12 | 7 | LADY TOWNSON | 3 | 67.3 | 0:08.26 | 0:39.49 [4] | 0:27.15 [6] | 0:13.97 [12] | 15L | 0:39.49 | +1 |
| | | Amy Graham | | 1800m | Overall | (0:12.34) | (0:13.18) | (0:13.97) | | | |

Scratched: Bump'n'run (#20), Matsuyama (#18), Tuqiri (#11), Punjabi Landing (#10), Drake Passage (#17), Robe Raider (#19), Elle Magic (#16), Word From Above (#4)

NA

Report Created: Sat 29 June 2024 16:34 GMT+10 (Note: Timing is based on position data)

DNT



Horse/Jockey Name Final Rank Fastest Section Time (Section) Top Speed [km/h] (Section) Race State Torque Leica Star 0:08.88 (Overall) 64.4 (800m) Finished



Aquis Park Gold Coast Poly QLD Professional

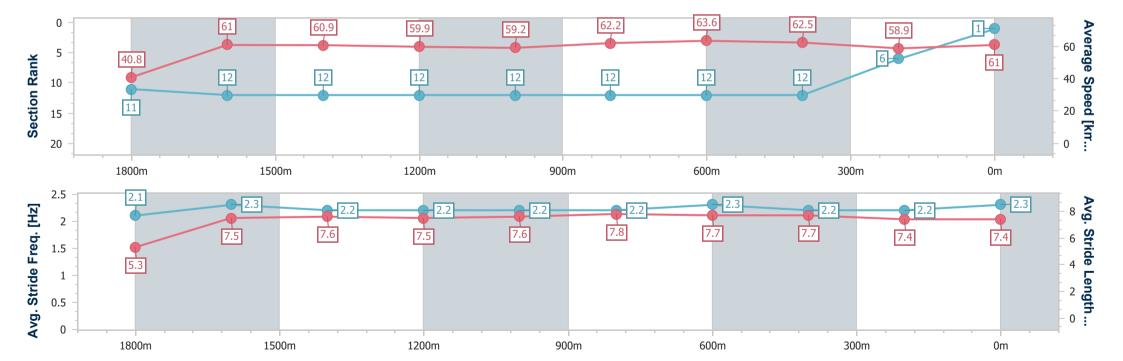
Race 7: THE ALCHEMY ASIA BENCHMARK 60 Handicap - 1900m



29 June 2024 - 16:17

Track Rating: Synthetic, Weather: Fine, Rail Position: True

| Section | Overall | 1800m | 1600m | 1400m | 1200m | 1000m | 800m | 600m | 400m | 200m | | |
|------------------------|--------------------------|---------------------------|---------------------------|---------------------------|---------------------------|---------------------------|---------------------------|---------------------------|---------------------------|--------------------------|--|--|
| Section Times | 1:55.59 [1] (0:08.88) | 1:46.71 [11] (0:11.90) | 1:34.81 [12] (0:11.85) | 1:22.96 [12] (0:12.05) | 1:10.91 [12] (0:12.15) | 0:58.76 [12] (0:11.56) | 0:47.20 [12] (0:11.38) | 0:35.82 [12] (0:11.63) | 0:24.19 [12] (0:12.27) | 0:11.92 [6] (0:11.92) | | |
| Average Speed [km/h] | 40.8 | 61.0 | 60.9 | 59.9 | 59.2 | 62.2 | 63.6 | 62.5 | 58.9 | 61.0 | | |
| Top Speed [km/h] | 58.7 | 62.8 | 62.7 | 60.7 | 60.5 | 64.1 | 64.4 | 64.0 | 60.5 | 61.1 | | |
| Avg. Dist. to Rail [m] | 6.1 | 2.9 | 1.1 | 0.2 | 0.2 | 0.2 | 1.3 | 1.9 | 1.8 | 0.9 | | |
| Avg. Stride Freq. [Hz] | 2.1 | 2.3 | 2.2 | 2.2 | 2.2 | 2.2 | 2.3 | 2.2 | 2.2 | 2.3 | | |
| Avg. Stride Length [m] | 5.3 | 7.5 | 7.6 | 7.5 | 7.6 | 7.8 | 7.7 | 7.7 | 7.4 | 7.4 | | |



Report Created: Sat 29 June 2024 16:34 GMT+10

[] Ranking at each section and finish

-:--- No data available at this section **NA** No data available



Page 5/16



| Horse/Jockey Name | Aiden |
|--------------------------------|-------------------|
| Final Rank | 2 |
| Fastest Section Time (Section) | 0:08.12 (Overall) |
| Top Speed [km/h] (Section) | 64.9 (1800m) |
| Race State | Finished |



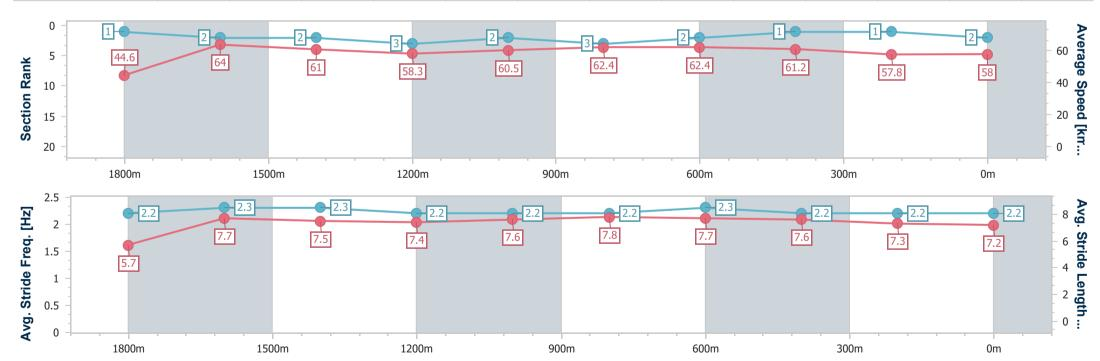
Race 7: THE ALCHEMY ASIA BENCHMARK 60 Handicap - 1900m



29 June 2024 - 16:17

Track Rating: Synthetic, Weather: Fine, Rail Position: True

| Section | Overall | 1800m | 1600m | 1400m | 1200m | 1000m | 800m | 600m | 400m | 200m | | |
|------------------------|--------------------------|--------------------------|--------------------------|--------------------------|--------------------------|--------------------------|--------------------------|--------------------------|--------------------------|--------------------------|--|--|
| Section Times | 1:55.63 [2] (0:08.12) | 1:47.51 [1] (0:11.23) | 1:36.28 [2] (0:11.80) | 1:24.48 [2] (0:12.44) | 1:12.04 [3] (0:11.89) | 1:00.15 [2] (0:11.61) | 0:48.54 [3] (0:11.65) | 0:36.89 [2] (0:11.96) | 0:24.93 [1] (0:12.48) | 0:12.45 [1] (0:12.45) | | |
| Average Speed [km/h] | 44.6 | 64.0 | 61.0 | 58.3 | 60.5 | 62.4 | 62.4 | 61.2 | 57.8 | 58.0 | | |
| Top Speed [km/h] | 61.5 | 64.9 | 64.0 | 60.0 | 61.8 | 62.6 | 63.1 | 62.9 | 58.7 | 58.1 | | |
| Avg. Dist. to Rail [m] | 0.4 | 0.2 | 1.1 | 1.1 | 1.3 | 1.4 | 2.2 | 3.1 | 1.9 | 2.7 | | |
| Avg. Stride Freq. [Hz] | 2.2 | 2.3 | 2.3 | 2.2 | 2.2 | 2.2 | 2.3 | 2.2 | 2.2 | 2.2 | | |
| Avg. Stride Length [m] | 5.7 | 7.7 | 7.5 | 7.4 | 7.6 | 7.8 | 7.7 | 7.6 | 7.3 | 7.2 | | |



Report Created: Sat 29 June 2024 16:34 GMT+10

[] Ranking at each section and finish

-:--- No data available at this section

NA No data available



Page 6/16



| Horse/Jockey Name | Hulkamania |
|--------------------------------|-------------------|
| Final Rank | 3 |
| Fastest Section Time (Section) | 0:08.15 (Overall) |
| Top Speed [km/h] (Section) | 68.0 (1800m) |
| Race State | Finished |



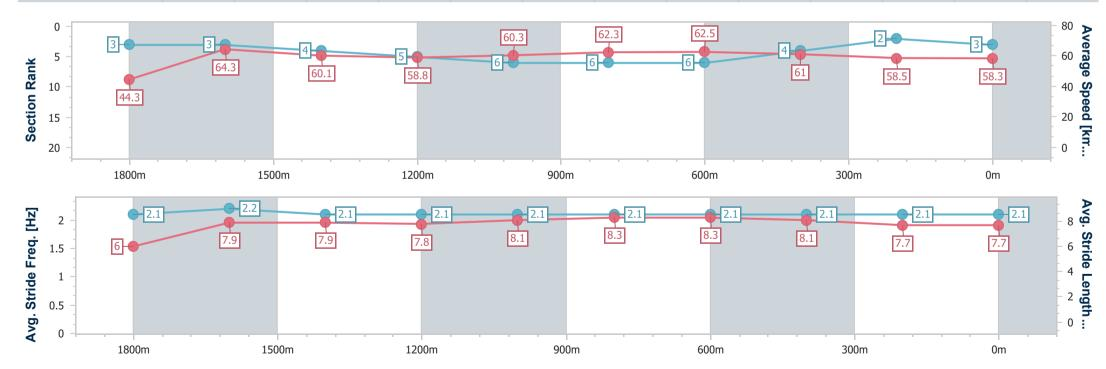
Race 7: THE ALCHEMY ASIA BENCHMARK 60 Handicap - 1900m



29 June 2024 - 16:17

Track Rating: Synthetic, Weather: Fine, Rail Position: True

| Section | Overall | 1800m | 1600m | 1400m | 1200m | 1000m | 800m | 600m | 400m | 200m | | |
|------------------------|--------------------------|--------------------------|--------------------------|--------------------------|--------------------------|--------------------------|--------------------------|--------------------------|--------------------------|--------------------------|--|--|
| Section Times | 1:55.72 [3] (0:08.15) | 1:47.57 [3] (0:11.26) | 1:36.31 [3] (0:12.07) | 1:24.24 [4] (0:12.42) | 1:11.82 [5] (0:11.95) | 0:59.87 [6] (0:11.56) | 0:48.31 [6] (0:11.60) | 0:36.71 [6] (0:11.99) | 0:24.72 [4] (0:12.40) | 0:12.32 [2] (0:12.32) | | |
| Average Speed [km/h] | 44.3 | 64.3 | 60.1 | 58.8 | 60.3 | 62.3 | 62.5 | 61.0 | 58.5 | 58.3 | | |
| Top Speed [km/h] | 61.4 | 68.0 | 60.9 | 60.2 | 61.1 | 63.2 | 62.7 | 62.4 | 59.2 | 60.4 | | |
| Avg. Dist. to Rail [m] | 3.4 | 2.6 | 2.6 | 1.6 | 1.2 | 0.7 | 1.3 | 2.9 | 3.9 | 4.5 | | |
| Avg. Stride Freq. [Hz] | 2.1 | 2.2 | 2.1 | 2.1 | 2.1 | 2.1 | 2.1 | 2.1 | 2.1 | 2.1 | | |
| Avg. Stride Length [m] | 6.0 | 7.9 | 7.9 | 7.8 | 8.1 | 8.3 | 8.3 | 8.1 | 7.7 | 7.7 | | |



Report Created: Sat 29 June 2024 16:34 GMT+10

[] Ranking at each section and finish

-:--- No data available at this section

NA No data available



Page 7/16



| Horse/Jockey Name | lmezaaki |
|--------------------------------|-------------------|
| Final Rank | 4 |
| Fastest Section Time (Section) | 0:08.69 (Overall) |
| Top Speed [km/h] (Section) | 65.1 (1800m) |
| Race State | Finished |



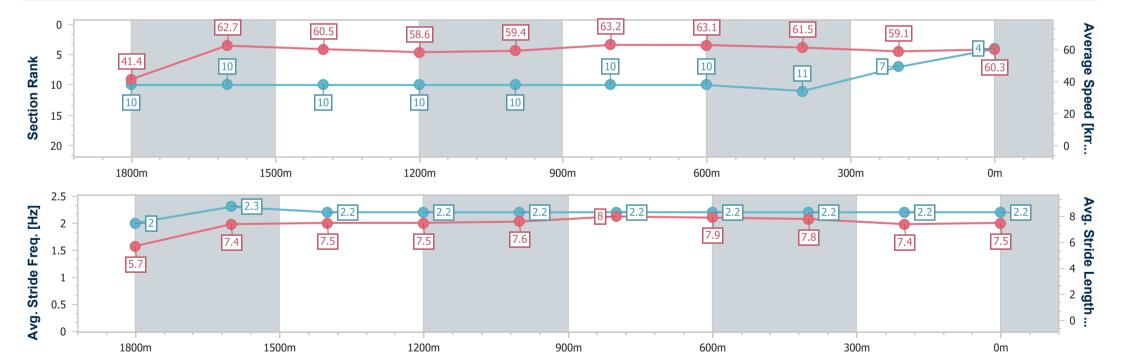
Race 7: THE ALCHEMY ASIA BENCHMARK 60 Handicap - 1900m



29 June 2024 - 16:17

Track Rating: Synthetic, Weather: Fine, Rail Position: True

| Section | Overall | 1800m | 1600m | 1400m | 1200m | 1000m | 800m | 600m | 400m | 200m | | |
|------------------------|--------------------------|---------------------------|---------------------------|---------------------------|---------------------------|---------------------------|---------------------------|---------------------------|---------------------------|--------------------------|--|--|
| Section Times | 1:55.74 [4] (0:08.69) | 1:47.05 [10] (0:11.52) | 1:35.53 [10] (0:11.86) | 1:23.67 [10] (0:12.25) | 1:11.42 [10] (0:12.11) | 0:59.31 [10] (0:11.45) | 0:47.86 [10] (0:11.48) | 0:36.38 [10] (0:11.98) | 0:24.40 [11] (0:12.36) | 0:12.04 [7] (0:12.04) | | |
| Average Speed [km/h] | 41.4 | 62.7 | 60.5 | 58.6 | 59.4 | 63.2 | 63.1 | 61.5 | 59.1 | 60.3 | | |
| Top Speed [km/h] | 58.7 | 65.1 | 62.1 | 59.7 | 60.8 | 64.8 | 64.6 | 63.4 | 60.4 | 60.3 | | |
| Avg. Dist. to Rail [m] | 7.4 | 1.4 | 0.3 | 0.2 | 0.3 | 0.4 | 1.7 | 3.9 | 8.0 | 8.3 | | |
| Avg. Stride Freq. [Hz] | 2.0 | 2.3 | 2.2 | 2.2 | 2.2 | 2.2 | 2.2 | 2.2 | 2.2 | 2.2 | | |
| Avg. Stride Length [m] | 5.7 | 7.4 | 7.5 | 7.5 | 7.6 | 8.0 | 7.9 | 7.8 | 7.4 | 7.5 | | |



Report Created: Sat 29 June 2024 16:34 GMT+10

[] Ranking at each section and finish

-:--- No data available at this section

NA No data available



Page 8/16



| Horse/Jockey Name | Irene's Best |
|--------------------------------|-------------------|
| Final Rank | 5 |
| Fastest Section Time (Section) | 0:08.45 (Overall) |
| Top Speed [km/h] (Section) | 64.9 (1800m) |
| Race State | Finished |



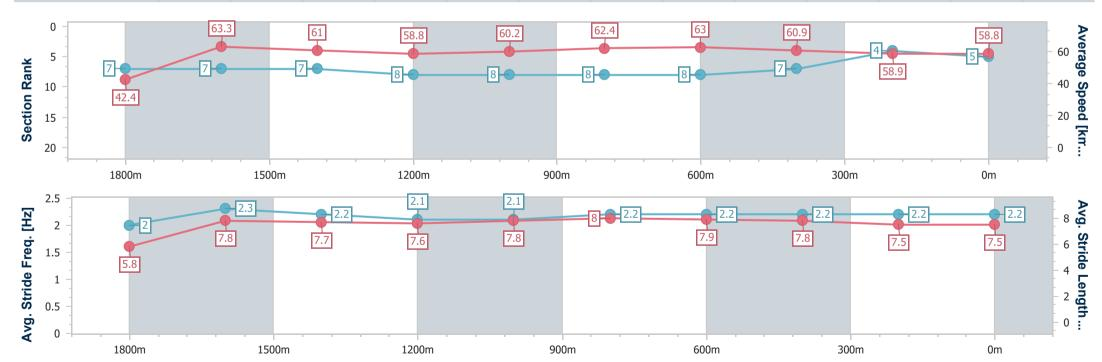
Race 7: THE ALCHEMY ASIA BENCHMARK 60 Handicap - 1900m



29 June 2024 - 16:17

Track Rating: Synthetic, Weather: Fine, Rail Position: True

| Section | Overall | 1800m | 1600m | 1400m | 1200m | 1000m | 800m | 600m | 400m | 200m | | |
|------------------------|--------------------------|--------------------------|--------------------------|--------------------------|--------------------------|--------------------------|--------------------------|--------------------------|--------------------------|--------------------------|--|--|
| Section Times | 1:55.83 [5] (0:08.45) | 1:47.38 [7] (0:11.47) | 1:35.91 [7] (0:11.83) | 1:24.08 [7] (0:12.40) | 1:11.68 [8] (0:11.95) | 0:59.73 [8] (0:11.59) | 0:48.14 [8] (0:11.48) | 0:36.66 [8] (0:12.02) | 0:24.64 [7] (0:12.32) | 0:12.32 [4] (0:12.32) | | |
| Average Speed [km/h] | 42.4 | 63.3 | 61.0 | 58.8 | 60.2 | 62.4 | 63.0 | 60.9 | 58.9 | 58.8 | | |
| Top Speed [km/h] | 58.5 | 64.9 | 62.3 | 60.0 | 61.4 | 63.7 | 63.9 | 61.9 | 59.6 | 59.0 | | |
| Avg. Dist. to Rail [m] | 4.5 | 2.1 | 1.7 | 1.2 | 1.3 | 1.2 | 1.8 | 2.6 | 4.7 | 5.7 | | |
| Avg. Stride Freq. [Hz] | 2.0 | 2.3 | 2.2 | 2.1 | 2.1 | 2.2 | 2.2 | 2.2 | 2.2 | 2.2 | | |
| Avg. Stride Length [m] | 5.8 | 7.8 | 7.7 | 7.6 | 7.8 | 8.0 | 7.9 | 7.8 | 7.5 | 7.5 | | |



Report Created: Sat 29 June 2024 16:34 GMT+10

[] Ranking at each section and finish

-:--- No data available at this section

NA No data available



Page 9/16



Horse/Jockey Name Final Rank Fastest Section Time (Section) Top Speed [km/h] (Section) Race State Blue As Blue 6 0:08.26 (Overall) 64.7 (1800m) Finished



Aquis Park Gold Coast Poly QLD Professional

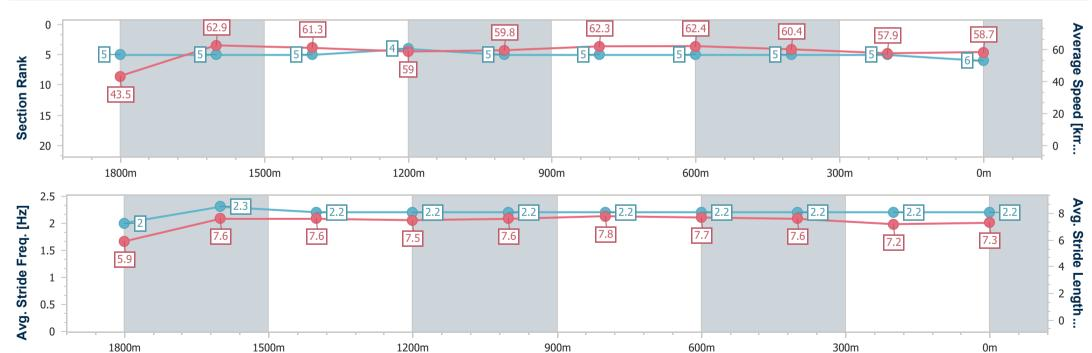
Race 7: THE ALCHEMY ASIA BENCHMARK 60 Handicap - 1900m



29 June 2024 - 16:17

Track Rating: Synthetic, Weather: Fine, Rail Position: True

| Section | Overall | 1800m | 1600m | 1400m | 1200m | 1000m | 800m | 600m | 400m | 200m | | |
|------------------------|--------------------------|--------------------------|--------------------------|--------------------------|--------------------------|--------------------------|--------------------------|--------------------------|--------------------------|--------------------------|--|--|
| Section Times | 1:55.92 [6] (0:08.26) | 1:47.66 [5] (0:11.49) | 1:36.17 [5] (0:11.76) | 1:24.41 [5] (0:12.19) | 1:12.22 [4] (0:12.01) | 1:00.21 [5] (0:11.58) | 0:48.63 [5] (0:11.68) | 0:36.95 [5] (0:12.11) | 0:24.84 [5] (0:12.49) | 0:12.35 [5] (0:12.35) | | |
| Average Speed [km/h] | 43.5 | 62.9 | 61.3 | 59.0 | 59.8 | 62.3 | 62.4 | 60.4 | 57.9 | 58.7 | | |
| Top Speed [km/h] | 60.2 | 64.7 | 63.0 | 60.3 | 61.2 | 63.2 | 63.0 | 62.4 | 58.7 | 59.2 | | |
| Avg. Dist. to Rail [m] | 1.8 | 1.3 | 0.3 | 0.2 | 0.6 | 0.9 | 2.1 | 2.9 | 3.0 | 2.1 | | |
| Avg. Stride Freq. [Hz] | 2.0 | 2.3 | 2.2 | 2.2 | 2.2 | 2.2 | 2.2 | 2.2 | 2.2 | 2.2 | | |
| Avg. Stride Length [m] | 5.9 | 7.6 | 7.6 | 7.5 | 7.6 | 7.8 | 7.7 | 7.6 | 7.2 | 7.3 | | |



Report Created: Sat 29 June 2024 16:34 GMT+10

[] Ranking at each section and finish

-:--- No data available at this section

NA No data available





| Horse/Jockey Name | Don Quixote |
|--------------------------------|-------------------|
| Final Rank | 7 |
| Fastest Section Time (Section) | 0:08.59 (Overall) |
| Top Speed [km/h] (Section) | 64.8 (800m) |
| Race State | Finished |



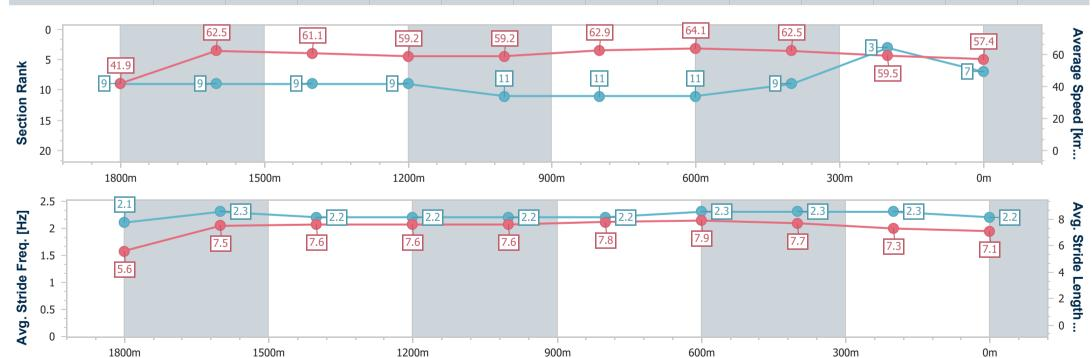
Race 7: THE ALCHEMY ASIA BENCHMARK 60 Handicap - 1900m



29 June 2024 - 16:17

Track Rating: Synthetic, Weather: Fine, Rail Position: True

| Section | Overall | 1800m | 1600m | 1400m | 1200m | 1000m | 800m | 600m | 400m | 200m | | |
|------------------------|--------------------------|--------------------------|--------------------------|--------------------------|--------------------------|---------------------------|---------------------------|---------------------------|--------------------------|--------------------------|--|--|
| Section Times | 1:56.03 [7] (0:08.59) | 1:47.44 [9] (0:11.59) | 1:35.85 [9] (0:11.85) | 1:24.00 [9] (0:12.28) | 1:11.72 [9] (0:12.13) | 0:59.59 [11] (0:11.53) | 0:48.06 [11] (0:11.41) | 0:36.65 [11] (0:11.83) | 0:24.82 [9] (0:12.27) | 0:12.55 [3] (0:12.55) | | |
| Average Speed [km/h] | 41.9 | 62.5 | 61.1 | 59.2 | 59.2 | 62.9 | 64.1 | 62.5 | 59.5 | 57.4 | | |
| Top Speed [km/h] | 57.8 | 64.3 | 62.3 | 60.7 | 60.5 | 64.7 | 64.8 | 64.3 | 60.0 | 59.2 | | |
| Avg. Dist. to Rail [m] | 9.0 | 3.1 | 1.5 | 1.1 | 1.6 | 1.9 | 3.2 | 5.0 | 8.2 | 8.3 | | |
| Avg. Stride Freq. [Hz] | 2.1 | 2.3 | 2.2 | 2.2 | 2.2 | 2.2 | 2.3 | 2.3 | 2.3 | 2.2 | | |
| Avg. Stride Length [m] | 5.6 | 7.5 | 7.6 | 7.6 | 7.6 | 7.8 | 7.9 | 7.7 | 7.3 | 7.1 | | |



Report Created: Sat 29 June 2024 16:34 GMT+10

[] Ranking at each section and finish

-:--- No data available at this section

No data available

NA

data processed by TRIPLESDATA



Horse/Jockey Name Final Rank Fastest Section Time (Section) Top Speed [km/h] (Section) Race State Von Bee 0:09.03 (Overall) 65.0 (1800m) Finished



Aquis Park Gold Coast Poly QLD Professional

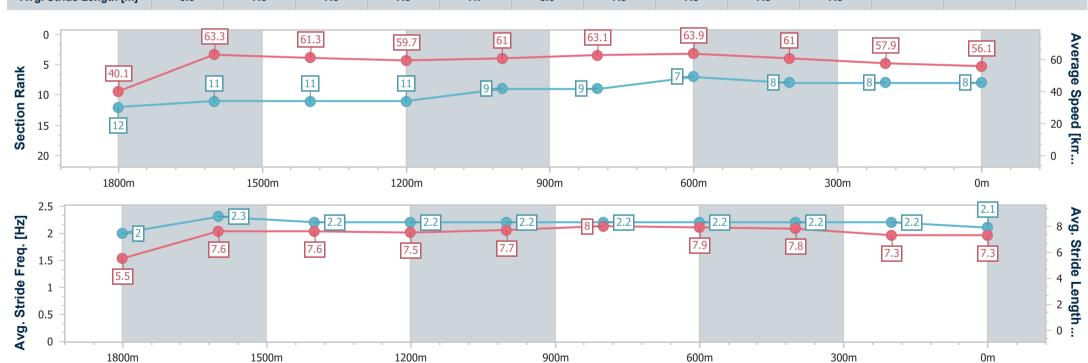
Race 7: THE ALCHEMY ASIA BENCHMARK 60 Handicap - 1900m



29 June 2024 - 16:17

Track Rating: Synthetic, Weather: Fine, Rail Position: True

| Section | Overall | 1800m | 1600m | 1400m | 1200m | 1000m | 800m | 600m | 400m | 200m | | |
|------------------------|--------------------------|---------------------------|---------------------------|---------------------------|---------------------------|--------------------------|--------------------------|--------------------------|--------------------------|--------------------------|--|--|
| Section Times | 1:56.57 [8] (0:09.03) | 1:47.54 [12] (0:11.46) | 1:36.08 [11] (0:11.81) | 1:24.27 [11] (0:12.15) | 1:12.12 [11] (0:11.80) | 1:00.32 [9] (0:11.49) | 0:48.83 [9] (0:11.42) | 0:37.41 [7] (0:12.03) | 0:25.38 [8] (0:12.52) | 0:12.86 [8] (0:12.86) | | |
| Average Speed [km/h] | 40.1 | 63.3 | 61.3 | 59.7 | 61.0 | 63.1 | 63.9 | 61.0 | 57.9 | 56.1 | | |
| Top Speed [km/h] | 59.5 | 65.0 | 63.8 | 61.5 | 62.1 | 64.2 | 64.5 | 63.2 | 59.2 | 56.5 | | |
| Avg. Dist. to Rail [m] | 4.6 | 2.3 | 1.8 | 0.9 | 2.0 | 2.0 | 2.9 | 3.8 | 5.1 | 5.4 | | |
| Avg. Stride Freq. [Hz] | 2.0 | 2.3 | 2.2 | 2.2 | 2.2 | 2.2 | 2.2 | 2.2 | 2.2 | 2.1 | | |
| Avg. Stride Length [m] | 5.5 | 7.6 | 7.6 | 7.5 | 7.7 | 8.0 | 7.9 | 7.8 | 7.3 | 7.3 | | |



Report Created: Sat 29 June 2024 16:34 GMT+10

[] Ranking at each section and finish

-:--- No data available at this section

NA No data available



Page 12/16



| Horse/Jockey Name | No More Red |
|--------------------------------|-------------------|
| Final Rank | 9 |
| Fastest Section Time (Section) | 0:08.14 (Overall) |
| Top Speed [km/h] (Section) | 64.4 (1800m) |
| Race State | Finished |



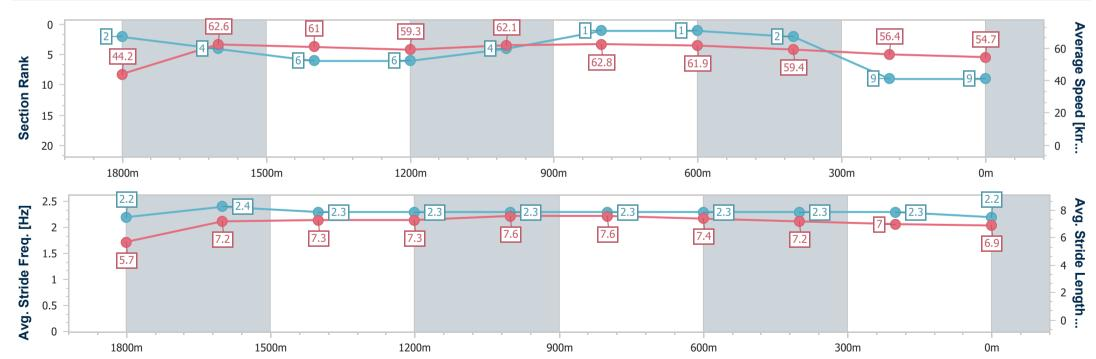
Race 7: THE ALCHEMY ASIA BENCHMARK 60 Handicap - 1900m



29 June 2024 - 16:17

Track Rating: Synthetic, Weather: Fine, Rail Position: True

| Section | Overall | 1800m | 1600m | 1400m | 1200m | 1000m | 800m | 600m | 400m | 200m | | |
|------------------------|--------------------------|--------------------------|--------------------------|--------------------------|--------------------------|--------------------------|--------------------------|--------------------------|--------------------------|--------------------------|--|--|
| Section Times | 1:57.00 [9] (0:08.14) | 1:48.86 [2] (0:11.57) | 1:37.29 [4] (0:11.92) | 1:25.37 [6] (0:12.27) | 1:13.10 [6] (0:11.62) | 1:01.48 [4] (0:11.48) | 0:50.00 [1] (0:11.73) | 0:38.27 [1] (0:12.22) | 0:26.05 [2] (0:12.83) | 0:13.22 [9] (0:13.22) | | |
| Average Speed [km/h] | 44.2 | 62.6 | 61.0 | 59.3 | 62.1 | 62.8 | 61.9 | 59.4 | 56.4 | 54.7 | | |
| Top Speed [km/h] | 60.6 | 64.4 | 61.7 | 60.2 | 64.1 | 64.1 | 62.9 | 61.4 | 57.0 | 57.7 | | |
| Avg. Dist. to Rail [m] | 6.2 | 3.1 | 2.6 | 1.6 | 3.2 | 1.8 | 1.5 | 2.1 | 2.2 | 2.7 | | |
| Avg. Stride Freq. [Hz] | 2.2 | 2.4 | 2.3 | 2.3 | 2.3 | 2.3 | 2.3 | 2.3 | 2.3 | 2.2 | | |
| Avg. Stride Length [m] | 5.7 | 7.2 | 7.3 | 7.3 | 7.6 | 7.6 | 7.4 | 7.2 | 7.0 | 6.9 | | |



Report Created: Sat 29 June 2024 16:34 GMT+10

[] Ranking at each section and finish

-:--- No data available at this section

NA No data available



Page 13/16



| Horse/Jockey Name | Rumeur |
|--------------------------------|-------------------|
| Final Rank | 10 |
| Fastest Section Time (Section) | 0:08.43 (Overall) |
| Top Speed [km/h] (Section) | 66.1 (1800m) |
| Race State | Finished |



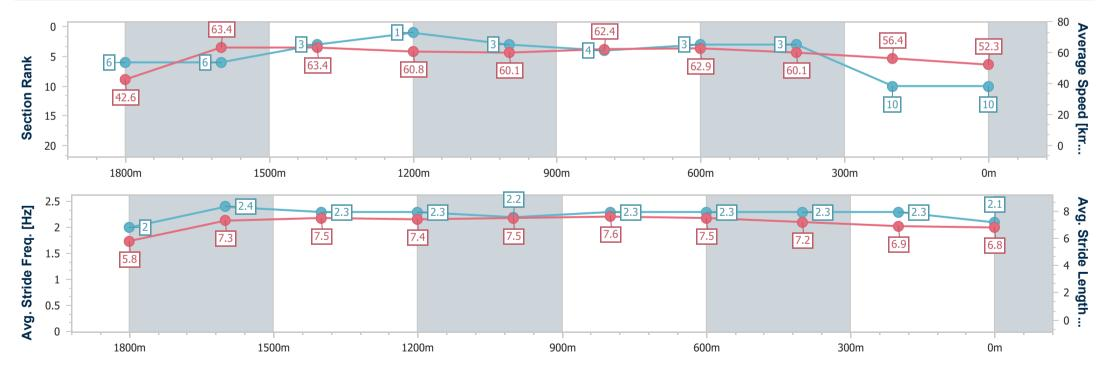
Race 7: THE ALCHEMY ASIA BENCHMARK 60 Handicap - 1900m



29 June 2024 - 16:17

Track Rating: Synthetic, Weather: Fine, Rail Position: True

| Section | Overall | 1800m | 1600m | 1400m | 1200m | 1000m | 800m | 600m | 400m | 200m | | |
|------------------------|---------------------------|--------------------------|--------------------------|--------------------------|--------------------------|--------------------------|--------------------------|--------------------------|--------------------------|---------------------------|--|--|
| Section Times | 1:57.70 [10] (0:08.43) | 1:49.27 [6] (0:11.48) | 1:37.79 [6] (0:11.53) | 1:26.26 [3] (0:12.08) | 1:14.18 [1] (0:11.97) | 1:02.21 [3] (0:11.63) | 0:50.58 [4] (0:11.63) | 0:38.95 [3] (0:12.20) | 0:26.75 [3] (0:12.90) | 0:13.85 [10] (0:13.85) | | |
| Average Speed [km/h] | 42.6 | 63.4 | 63.4 | 60.8 | 60.1 | 62.4 | 62.9 | 60.1 | 56.4 | 52.3 | | |
| Top Speed [km/h] | 59.9 | 66.1 | 64.9 | 63.8 | 61.5 | 63.4 | 63.5 | 62.8 | 58.7 | 55.3 | | |
| Avg. Dist. to Rail [m] | 6.0 | 3.6 | 3.6 | 2.6 | 2.7 | 2.5 | 3.4 | 4.2 | 6.0 | 6.7 | | |
| Avg. Stride Freq. [Hz] | 2.0 | 2.4 | 2.3 | 2.3 | 2.2 | 2.3 | 2.3 | 2.3 | 2.3 | 2.1 | | |
| Avg. Stride Length [m] | 5.8 | 7.3 | 7.5 | 7.4 | 7.5 | 7.6 | 7.5 | 7.2 | 6.9 | 6.8 | | |



Report Created: Sat 29 June 2024 16:34 GMT+10

[] Ranking at each section and finish

-:--- No data available at this section

NA No data available



Page 14/16



| Horse/Jockey Name | Shopping Wise |
|--------------------------------|-------------------|
| Final Rank | 11 |
| Fastest Section Time (Section) | 0:08.56 (Overall) |
| Top Speed [km/h] (Section) | 65.2 (1800m) |
| Race State | Finished |



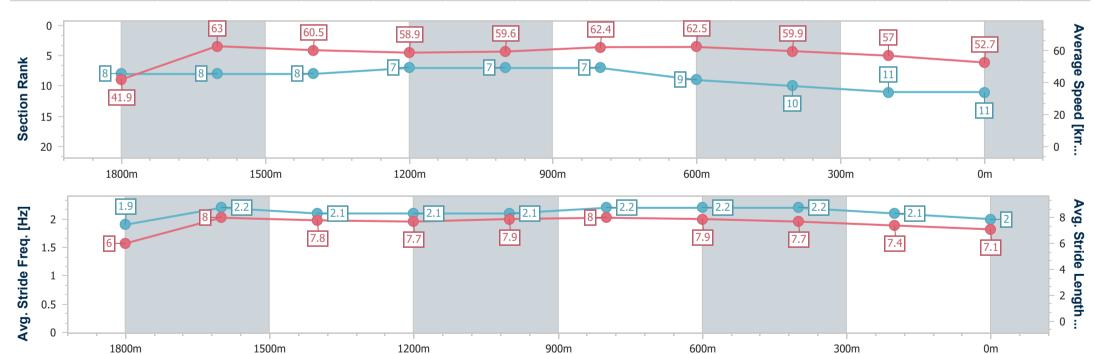
Race 7: THE ALCHEMY ASIA BENCHMARK 60 Handicap - 1900m



29 June 2024 - 16:17

Track Rating: Synthetic, Weather: Fine, Rail Position: True

| Section | Overall | 1800m | 1600m | 1400m | 1200m | 1000m | 800m | 600m | 400m | 200m | | |
|------------------------|---------------------------|--------------------------|--------------------------|--------------------------|--------------------------|--------------------------|--------------------------|--------------------------|---------------------------|---------------------------|--|--|
| Section Times | 1:57.72 [11] (0:08.56) | 1:49.16 [8] (0:11.42) | 1:37.74 [8] (0:11.81) | 1:25.93 [8] (0:12.23) | 1:13.70 [7] (0:12.06) | 1:01.64 [7] (0:11.59) | 0:50.05 [7] (0:11.56) | 0:38.49 [9] (0:12.07) | 0:26.42 [10] (0:12.70) | 0:13.72 [11] (0:13.72) | | |
| Average Speed [km/h] | 41.9 | 63.0 | 60.5 | 58.9 | 59.6 | 62.4 | 62.5 | 59.9 | 57.0 | 52.7 | | |
| Top Speed [km/h] | 59.7 | 65.2 | 61.7 | 59.8 | 61.0 | 63.5 | 63.1 | 61.5 | 58.1 | 56.1 | | |
| Avg. Dist. to Rail [m] | 3.1 | 0.7 | 0.7 | 0.4 | 0.9 | 0.7 | 1.1 | 1.3 | 1.2 | 1.5 | | |
| Avg. Stride Freq. [Hz] | 1.9 | 2.2 | 2.1 | 2.1 | 2.1 | 2.2 | 2.2 | 2.2 | 2.1 | 2.0 | | |
| Avg. Stride Length [m] | 6.0 | 8.0 | 7.8 | 7.7 | 7.9 | 8.0 | 7.9 | 7.7 | 7.4 | 7.1 | | |



Report Created: Sat 29 June 2024 16:34 GMT+10

[] Ranking at each section and finish

-:--- No data available at this section

NA No data available



Page 15/16



| Horse/Jockey Name | Lady Townson |
|--------------------------------|-------------------|
| Final Rank | 12 |
| Fastest Section Time (Section) | 0:08.26 (Overall) |
| Top Speed [km/h] (Section) | 67.3 (1800m) |
| Race State | Finished |



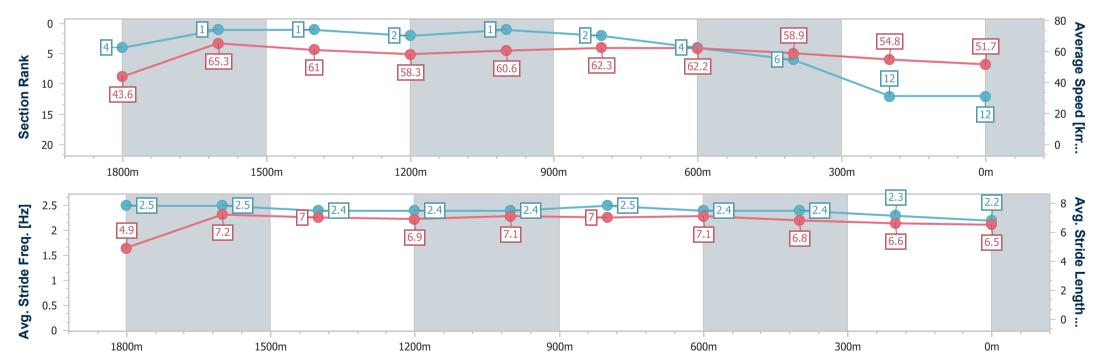
Race 7: THE ALCHEMY ASIA BENCHMARK 60 Handicap - 1900m



29 June 2024 - 16:17

Track Rating: Synthetic, Weather: Fine, Rail Position: True

| Section | Overall | 1800m | 1600m | 1400m | 1200m | 1000m | 800m | 600m | 400m | 200m | | |
|------------------------|---------------------------|--------------------------|--------------------------|--------------------------|--------------------------|--------------------------|--------------------------|--------------------------|--------------------------|---------------------------|--|--|
| Section Times | 1:58.27 [12] (0:08.26) | 1:50.01 [4] (0:10.97) | 1:39.04 [1] (0:11.76) | 1:27.28 [1] (0:12.53) | 1:14.75 [2] (0:11.93) | 1:02.82 [1] (0:11.60) | 0:51.22 [2] (0:11.73) | 0:39.49 [4] (0:12.34) | 0:27.15 [6] (0:13.18) | 0:13.97 [12] (0:13.97) | | |
| Average Speed [km/h] | 43.6 | 65.3 | 61.0 | 58.3 | 60.6 | 62.3 | 62.2 | 58.9 | 54.8 | 51.7 | | |
| Top Speed [km/h] | 64.4 | 67.3 | 62.7 | 59.6 | 61.9 | 63.2 | 63.8 | 61.8 | 56.8 | 54.0 | | |
| Avg. Dist. to Rail [m] | 0.6 | 0.8 | 1.4 | 1.8 | 2.3 | 2.5 | 2.4 | 2.3 | 0.3 | 0.2 | | |
| Avg. Stride Freq. [Hz] | 2.5 | 2.5 | 2.4 | 2.4 | 2.4 | 2.5 | 2.4 | 2.4 | 2.3 | 2.2 | | |
| Avg. Stride Length [m] | 4.9 | 7.2 | 7.0 | 6.9 | 7.1 | 7.0 | 7.1 | 6.8 | 6.6 | 6.5 | | |



Report Created: Sat 29 June 2024 16:34 GMT+10

[] Ranking at each section and finish

-:--- No data available at this section

NA No data available



Page 16/16