

Aquis Park Gold Coast Poly QLD Professional

Race 1: MITEK QTIS Two-Year-Old Maiden Plate - 1050m



22 June 2024 - 12:34

Track Rating: Synthetic, Weather: Overcast, Rail Position: True

Section Field		5				Overall 1:00.25 (0:05.14)	1000m 0:55.11 (0:10.65)	800m 0:44.46 (0:10.64)	600m 0:33.82 (0:10.92)	400m 0:22.90 (0:11.21)	200m 0:11.69 (0:11.69)		Last 600m 0:33.82	
Rank	TAE	B Horse/Jockey	Barrier	Top Speed [km/h]	Fastest Section							Margin		Distance Travelled [m]
1	3	SUJEED	2	69.5	0:05.51	1:00.25 [1]	0:54.74 [5]	0:43.84 [4]	0:33.35 [4]	0:22.44 [3]	0:11.31 [3]	1:00.25	0:33.35	
		Noel Callow		1000m	Overall	(0:05.51)	(0:10.90)	(0:10.49)	(0:10.91)	(0:11.13)	(0:11.31)			
2	8	SHEHUNGTHEMOON	6	69.8	0:05.14	1:00.48 [2]	0:55.34 [1]	0:44.65 [2]	0:33.99 [2]	0:22.98 [2]	0:11.70 [2]	1.3L	0:33.99	+2
		Dale Smith		800m	Overall	(0:05.14)	(0:10.69)	(0:10.66)	(0:11.01)	(0:11.28)	(0:11.70)			
3	4	CAPITAL DIVA	3	70.5	0:05.24	1:00.51 [3]	0:55.27 [2]	0:44.72 [1]	0:34.08 [1]	0:23.16 [1]	0:11.95 [1]	1.5L	0:34.08	-4
		Jag Guthmann-Chester		1000m	Overall	(0:05.24)	(0:10.55)	(0:10.64)	(0:10.92)	(0:11.21)	(0:11.95)			
4	2	SIDLED	5	70.0	0:05.41	1:01.13 [4]	0:55.72 [3]	0:44.84 [3]	0:34.32 [3]	0:23.31 [4]	0:11.84 [4]	5L	0:34.32	+3
		Cody Collis		800m	Overall	(0:05.41)	(0:10.88)	(0:10.52)	(0:11.01)	(0:11.47)	(0:11.84)			
5	6	MISHANI VOLTAGE	4	68.5	0:05.54	1:01.23 [5]	0:55.69 [6]	0:44.51 [6]	0:33.81 [6]	0:22.68 [6]	0:11.31 [6]	5.5L	0:33.81	-1
		Madeleine Wishart		800m	Overall	(0:05.54)	(0:11.18)	(0:10.70)	(0:11.13)	(0:11.37)	(0:11.31)			
6	1	MISHANI HERCULES	7	69.7	0:05.44	1:01.57 [6]	0:56.13 [4]	0:44.96 [5]	0:34.29 [5]	0:23.25 [5]	0:11.78 [5]	7.3L	0:34.29	+6
		Jason Taylor		1000m	Overall	(0:05.44)	(0:11.17)	(0:10.67)	(0:11.04)	(0:11.47)	(0:11.78)			

Did Not Finish: Party Island (#7)

Scratched: Written Legacy (#9), Croatian Queen (#5)

Report Created: Sat 22 June 2024 13:00 GMT+10 (Note: Timing is based on position data)

[] Ranking at each section and finish:---- No data available at this sectionNo data available

SCN Saddle cloth number
DNF Did not finish
DNT Did not track





Horse/Jockey Name Final Rank 1 Fastest Section Time (Section) Top Speed [km/h] (Section) Race State Sujeed 0:05.51 (Overall) 69.5 (1000m) Finished



Aquis Park Gold Coast Poly QLD Professional

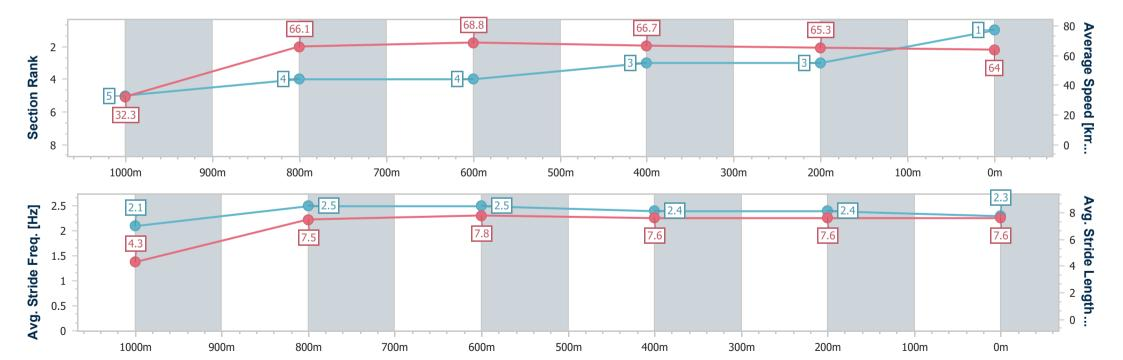
Race 1: MITEK QTIS Two-Year-Old Maiden Plate - 1050m



22 June 2024 - 12:34

Track Rating: Synthetic, Weather: Overcast, Rail Position: True

Section	Overall	1000m	800m	600m	400m	200m			
Section Times	1:00.25 [1] (0:05.51)	0:54.74 [5] (0:10.90)	0:43.84 [4] (0:10.49)	0:33.35 [4] (0:10.91)	0:22.44 [3] (0:11.13)	0:11.31 [3] (0:11.31)			
Average Speed [km/h]	32.3	66.1	68.8	66.7	65.3	64.0			
Top Speed [km/h]	55.5	69.5	69.4	68.7	66.1	65.8			
Avg. Dist. to Rail [m]	0.4	0.3	0.2	2.0	4.5	4.6			
Avg. Stride Freq. [Hz]	2.1	2.5	2.5	2.4	2.4	2.3			
Avg. Stride Length [m]	4.3	7.5	7.8	7.6	7.6	7.6			



Report Created: Sat 22 June 2024 13:00 GMT+10

No data available at this section

[] Ranking at each section and finish

NA No data available

-0----





Horse/Jockey Name Shehungthemoon 2 **Final Rank Fastest Section Time (Section)** 0:05.14 (Overall) Top Speed [km/h] (Section) 69.8 (800m) Race State Finished



Aguis Park Gold Coast Poly QLD Professional

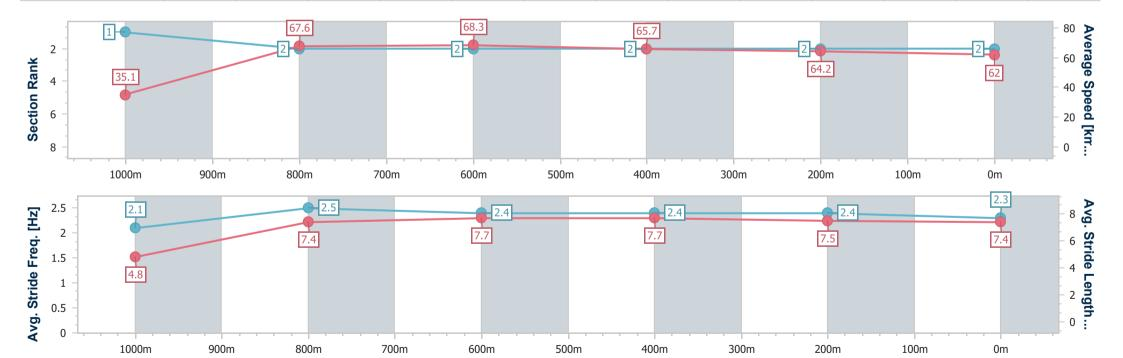
Race 1: MITEK QTIS Two-Year-Old Maiden Plate - 1050m



22 June 2024 - 12:34

Track Rating: Synthetic, Weather: Overcast, Rail Position: True

Section	Overall	1000m	800m	600m	400m	200m				
Section Times	1:00.48 [2] (0:05.14)	0:55.34 [1] (0:10.69)	0:44.65 [2] (0:10.66)	0:33.99 [2] (0:11.01)	0:22.98 [2] (0:11.28)	0:11.70 [2] (0:11.70)				
Average Speed [km/h]	35.1	67.6	68.3	65.7	64.2	62.0				
Top Speed [km/h]	57.4	69.7	69.8	66.9	65.9	63.5				
Avg. Dist. to Rail [m]	3.5	1.0	2.0	1.9	2.4	2.4				
Avg. Stride Freq. [Hz]	2.1	2.5	2.4	2.4	2.4	2.3				
Avg. Stride Length [m]	4.8	7.4	7.7	7.7	7.5	7.4				



Report Created: Sat 22 June 2024 13:00 GMT+10

[] Ranking at each section and finish No data available at this section

NA No data available

-0----





Horse/Jockey Name Capital Diva Final Rank 3 Fastest Section Time (Section) Top Speed [km/h] (Section) Race State Capital Diva 7 0:05.24 (Overall) 70.5 (1000m)



Aquis Park Gold Coast Poly QLD Professional

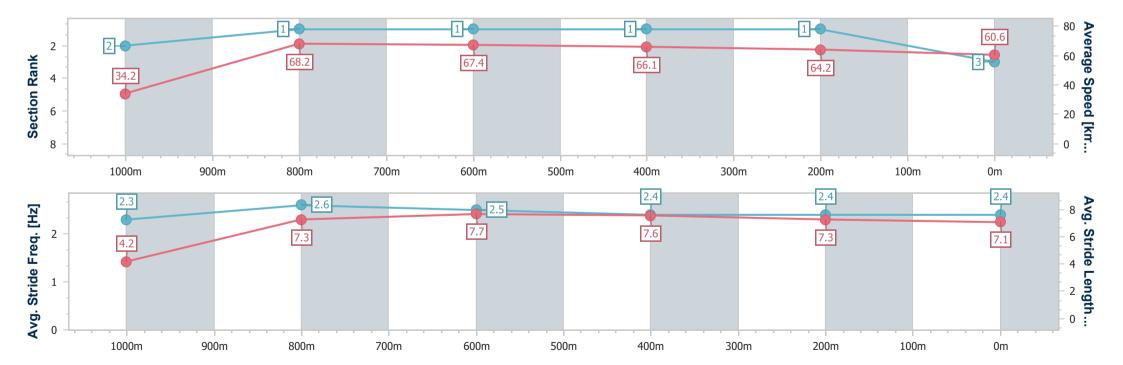
Race 1: MITEK QTIS Two-Year-Old Maiden Plate - 1050m



22 June 2024 - 12:34

Track Rating: Synthetic, Weather: Overcast, Rail Position: True

Section	Overall	1000m	800m	600m	400m	200m
Section Times	1:00.51 [3] (0:05.24)	0:55.27 [2] (0:10.55)	0:44.72 [1] (0:10.64)	0:34.08 [1] (0:10.92)	0:23.16 [1] (0:11.21)	0:11.95 [1] (0:11.95)
Average Speed [km/h]	34.2	68.2	67.4	66.1	64.2	60.6
Top Speed [km/h]	58.0	70.5	70.3	67.3	65.6	63.3
Avg. Dist. to Rail [m]	1.0	0.5	0.6	0.3	0.5	1.1
Avg. Stride Freq. [Hz]	2.3	2.6	2.5	2.4	2.4	2.4
Avg. Stride Length [m]	4.2	7.3	7.7	7.6	7.3	7.1



Report Created: Sat 22 June 2024 13:00 GMT+10

[] Ranking at each section and finish

-:--- No data available at this section **NA** No data available





Horse/Jockey Name Sidled Final Rank 4 Fastest Section Time (Section) Top Speed [km/h] (Section) Race State Sidled 7 0:05.41 (Overall) 70.0 (800m) Finished



Aquis Park Gold Coast Poly QLD Professional

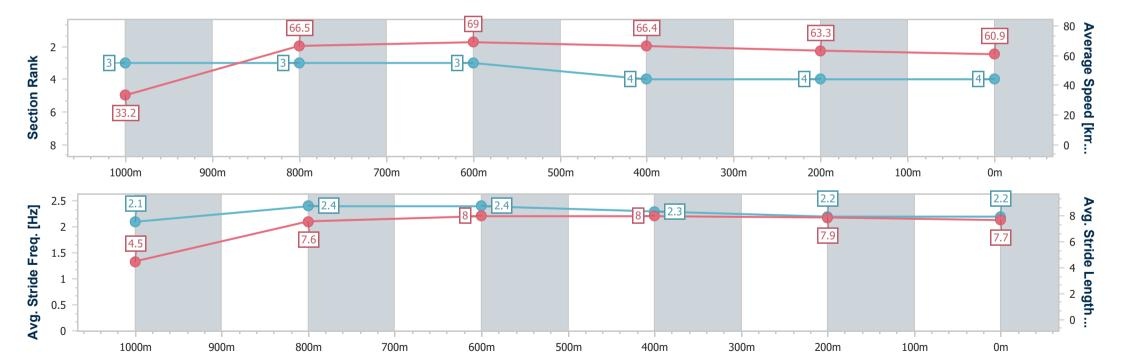
Race 1: MITEK QTIS Two-Year-Old Maiden Plate - 1050m



22 June 2024 - 12:34

Track Rating: Synthetic, Weather: Overcast, Rail Position: True

Section	Overall	1000m	800m	600m	400m	200m
Section Times	1:01.13 [4] (0:05.41)	0:55.72 [3] (0:10.88)	0:44.84 [3] (0:10.52)	0:34.32 [3] (0:11.01)	0:23.31 [4] (0:11.47)	0:11.84 [4] (0:11.84)
Average Speed [km/h]	33.2	66.5	69.0	66.4	63.3	60.9
Top Speed [km/h]	56.2	69.8	70.0	68.3	64.0	62.5
Avg. Dist. to Rail [m]	2.8	1.8	1.8	2.6	3.8	3.7
Avg. Stride Freq. [Hz]	2.1	2.4	2.4	2.3	2.2	2.2
Avg. Stride Length [m]	4.5	7.6	8.0	8.0	7.9	7.7



Report Created: Sat 22 June 2024 13:00 GMT+10

No data available at this section

[] Ranking at each section and finish

NA No data available

-0----





Horse/Jockey Name	Mishani Voltage
Final Rank	5
Fastest Section Time (Section)	0:05.54 (Overall)
Top Speed [km/h] (Section)	68.5 (800m)
Race State	Finished



Aguis Park Gold Coast Poly QLD Professional

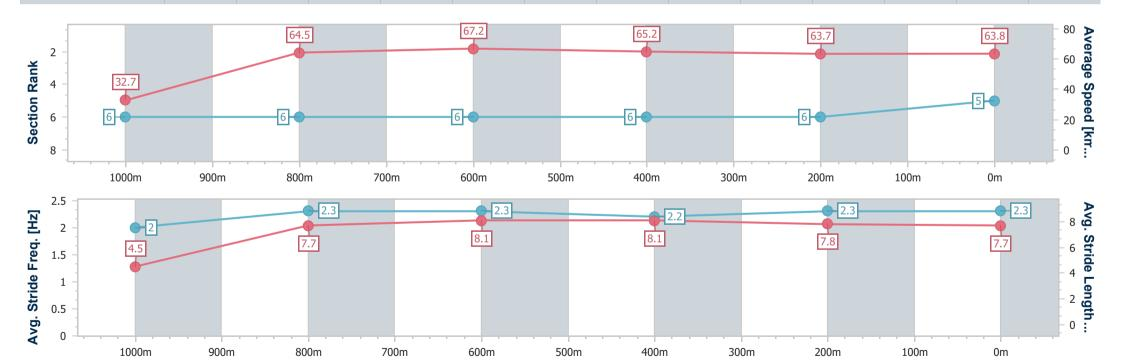
Race 1: MITEK QTIS Two-Year-Old Maiden Plate - 1050m



22 June 2024 - 12:34

Track Rating: Synthetic, Weather: Overcast, Rail Position: True

Section	Overall	1000m	800m	600m	400m	200m
Section Times	1:01.23 [5] (0:05.54)	0:55.69 [6] (0:11.18)	0:44.51 [6] (0:10.70)	0:33.81 [6] (0:11.13)	0:22.68 [6] (0:11.37)	0:11.31 [6] (0:11.31)
Average Speed [km/h]	32.7	64.5	67.2	65.2	63.7	63.8
Top Speed [km/h]	53.8	67.7	68.5	67.5	64.3	64.2
Avg. Dist. to Rail [m]	1.6	0.8	0.4	1.5	2.1	2.1
Avg. Stride Freq. [Hz]	2.0	2.3	2.3	2.2	2.3	2.3
Avg. Stride Length [m]	4.5	7.7	8.1	8.1	7.8	7.7



Report Created: Sat 22 June 2024 13:00 GMT+10

[] Ranking at each section and finish No data available at this section

No data available NA

-:----





Horse/Jockey Name	Mishani Hercules
Final Rank	6
Fastest Section Time (Section)	0:05.44 (Overall)
Top Speed [km/h] (Section)	69.7 (1000m)
Race State	Finished



Aguis Park Gold Coast Poly QLD Professional

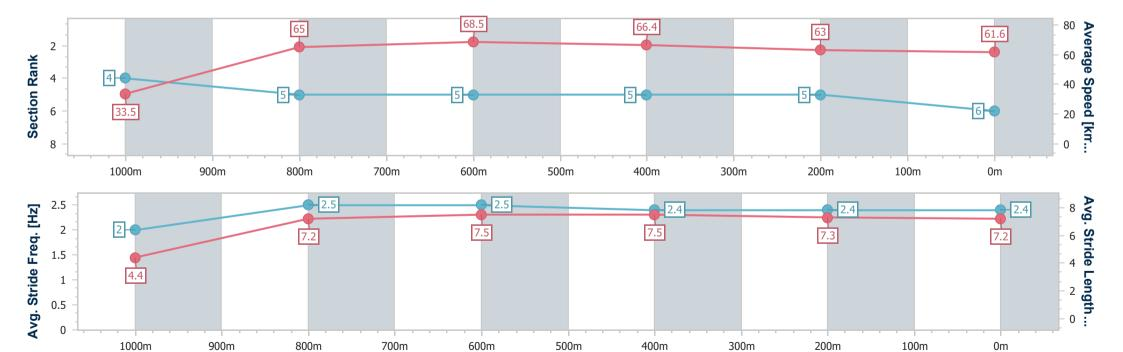
Race 1: MITEK QTIS Two-Year-Old Maiden Plate - 1050m



22 June 2024 - 12:34

Track Rating: Synthetic, Weather: Overcast, Rail Position: True

Section	Overall	1000m	800m	600m	400m	200m
Section Times	1:01.57 [6] (0:05.44)	0:56.13 [4] (0:11.17)	0:44.96 [5] (0:10.67)	0:34.29 [5] (0:11.04)	0:23.25 [5] (0:11.47)	0:11.78 [5] (0:11.78)
Average Speed [km/h]	33.5	65.0	68.5	66.4	63.0	61.6
Top Speed [km/h]	53.1	69.7	68.6	68.5	65.0	63.8
Avg. Dist. to Rail [m]	5.0	3.2	2.5	3.9	3.0	4.9
Avg. Stride Freq. [Hz]	2.0	2.5	2.5	2.4	2.4	2.4
Avg. Stride Length [m]	4.4	7.2	7.5	7.5	7.3	7.2



Report Created: Sat 22 June 2024 13:00 GMT+10

[] Ranking at each section and finish No data available at this section

No data available NA

-:----





Horse/Jockey Name	Party Island	
Final Rank	2147483647	
Fastest Section Time (Section)	0:06.34 (Overall)	
Top Speed [km/h] (Section)	71.2 (800m)	
Race State	DidNotFinish	



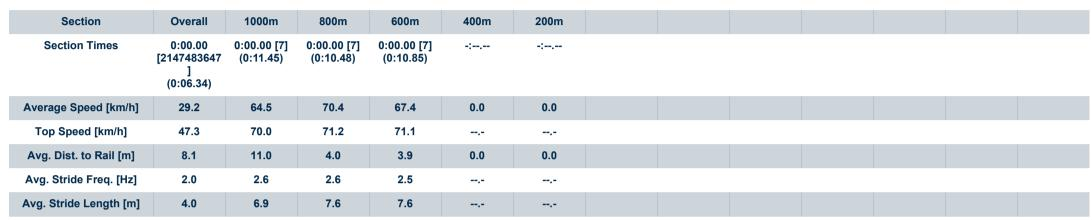
Aquis Park Gold Coast Poly QLD Professional

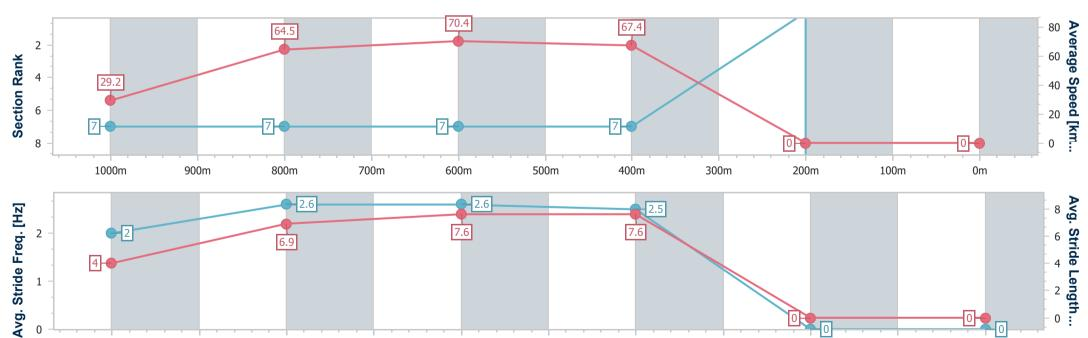
Race 1: MITEK QTIS Two-Year-Old Maiden Plate - 1050m



22 June 2024 - 12:34

Track Rating: Synthetic, Weather: Overcast, Rail Position: True





500m

400m

300m

200m

600m

Report Created: Sat 22 June 2024 13:00 GMT+10

No data available at this section

900m

800m

700m

[] Ranking at each section and finish

1000m

NA No data available

-:----



0m

Page 8/9

100m

Report Created: Sat 22 June 2024 13:00 GMT+10

Page 9/9

[] Ranking at each section and finish

-:--- No data available at this section

NA No data available