

Rockhampton QLD Professional

Race 7: TAB \$20,000 Trainers Bonus Class 1 Handicap - 1200m

15 June 2024 - 16:03



Track Rating: Soft 5, Weather: Fine, Rail Position: +9.5m 950m-600m; +8m Remainder

Section Field		S				Overall 1:10.37 (0:12.80)	1000m 0:57.57 (0:10.92)	800m 0:46.65 (0:11.58)	600m 0:35.07 (0:11.20)	400m 0:23.87 (0:11.49)	200m 0:12.38 (0:12.38)		Last 600m 0:35.07	
Rank	TAE	3 Horse/Jockey	Barrier	Top Speed [km/h]	Fastest Section							Margin		Distance Travelled [m]
1	7	GILBERT'S GOLD	4	66.9	0:11.09	1:10.37 [1]	0:57.57 [1]	0:46.48 [2]	0:35.06 [2]	0:23.87 [1]	0:12.38 [1]	1:10.37	0:35.06	
		Jackson Murphy		1000m	1000m	(0:12.80)	(0:11.09)	(0:11.42)	(0:11.19)	(0:11.49)	(0:12.38)			
2	13	DIAMOND MONEY	1	67.3	0:10.97	1:10.65 [2]	0:57.64 [4]	0:46.67 [3]	0:35.12 [3]	0:23.84 [4]	0:12.35 [3]	1.67L	0:35.12	-2
		Melea Castle		1000m	1000m	(0:13.01)	(0:10.97)	(0:11.55)	(0:11.28)	(0:11.49)	(0:12.35)			
3	2	CHASETON	3	67.7	0:10.87	1:10.84 [3]	0:57.99 [2]	0:47.12 [1]	0:35.54 [1]	0:24.33 [2]	0:12.61 [2]	2.81L	0:35.54	+0
		Ashley Butler		1000m	1000m	(0:12.85)	(0:10.87)	(0:11.58)	(0:11.21)	(0:11.72)	(0:12.61)			
4	9	DESERT GRIT	8	66.7	0:10.98	1:11.18 [4]	0:57.81 [7]	0:46.28 [8]	0:34.61 [8]	0:23.63 [7]	0:12.27 [6]	4.81L	0:34.61	+6
		Sean Cormack		600m	600m	(0:13.37)	(0:11.53)	(0:11.67)	(0:10.98)	(0:11.36)	(0:12.27)			
5	8	D'ESPRIT	12	67.5	0:11.06	1:11.33 [5]	0:58.38 [3]	0:47.13 [4]	0:35.64 [4]	0:24.58 [3]	0:12.91 [4]	5.66L	0:35.64	+4
		Emily Lang		Overall	600m	(0:12.95)	(0:11.25)	(0:11.49)	(0:11.06)	(0:11.67)	(0:12.91)			
6	4	GOLD WITNESS	10	66.6	0:11.01	1:11.35 [6]	0:57.75 [9]	0:46.23 [9]	0:34.56 [9]	0:23.55 [9]	0:12.30 [7]	5.79L	0:34.56	+1
		Warwick Satherley		600m	600m	(0:13.60)	(0:11.52)	(0:11.67)	(0:11.01)	(0:11.25)	(0:12.30)			
7	3	RED VICAR	7	67.7	0:11.13	1:11.63 [7]	0:58.23 [8]	0:47.10 [6]	0:35.65 [6]	0:24.44 [5]	0:12.79 [5]	7.41L	0:35.65	+1
		Tasha Chambers		1000m	1000m	(0:13.40)	(0:11.13)	(0:11.45)	(0:11.21)	(0:11.65)	(0:12.79)			
8	1	SECRETLY BETTER	6	66.7	0:11.10	1:11.79 [8]	0:58.49 [5]	0:47.02 [7]	0:35.32 [7]	0:24.22 [8]	0:12.73 [8]	8.35L	0:35.32	-2
		Samantha Collett		Overall	600m	(0:13.30)	(0:11.47)	(0:11.70)	(0:11.10)	(0:11.49)	(0:12.73)			
9	15	MEDIA HYPE	11	66.3	0:11.17	1:12.49 [9]	0:59.18 [6]	0:48.01 [5]	0:36.62 [5]	0:25.22 [6]	0:13.29 [9]	12.48L	0:36.62	+2
		Chris McIver		1000m	1000m	(0:13.31)	(0:11.17)	(0:11.39)	(0:11.40)	(0:11.93)	(0:13.29)			

Scratched: Rowbositi (#14), Naughty Words (#5), Salacia (#11), Another Dimension (#12), Miss Rinehart (#17), Thunder Knob (#16), Scribble (#6), Divine Kamehalani (#10)

Report Created: Sat 15 June 2024 16:14 GMT+10 (Note: Timing is based on position data)

- [] Ranking at each section and finish
- No data available at this section -0-----

NA No data available

- SCN Saddle cloth number DNF
 - Did not finish
- DNT Did not track



Page 1/10

Horse/Jockey Name	Gilbert's Gold	
Final Rank	1	
Fastest Section Time (Section)	0:11.09 (1000m)	Ũ
Top Speed [km/h] (Section)	66.9 (1000m)	RACING
Race State	Finished	QUEENSLAND

Rockhampton QLD Professional

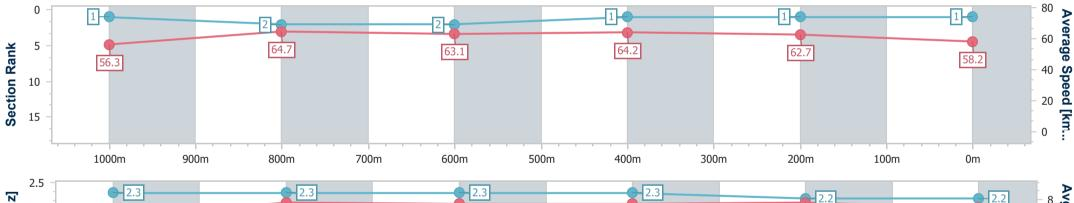
Race 7: TAB \$20,000 Trainers Bonus Class 1 Handicap - 1200m

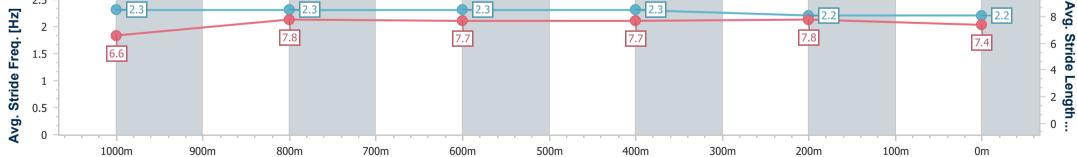
15 June 2024 - 16:03



Track Rating: Soft 5, Weather: Fine, Rail Position: +9.5m 950m-600m; +8m Remainder

Section	Overall	1000m	800m	600m	400m	200m				
Section Times	1:10.37 [1] (0:12.80)	0:57.57 [1] (0:11.09)	0:46.48 [2] (0:11.42)	0:35.06 [2] (0:11.19)	0:23.87 [1] (0:11.49)	0:12.38 [1] (0:12.38)				
Average Speed [km/h]	56.3	64.7	63.1	64.2	62.7	58.2				
Top Speed [km/h]	66.8	66.9	64.5	64.8	64.4	60.6				
Avg. Dist. to Rail [m]	0.6	0.7	1.1	1.9	2.4	2.4				
Avg. Stride Freq. [Hz]	2.3	2.3	2.3	2.3	2.2	2.2				
Avg. Stride Length [m]	6.6	7.8	7.7	7.7	7.8	7.4				





Report Created: Sat 15 June 2024 16:14 GMT+10

[] Ranking at each section and finish

-:--- No data available at this section

NA No data available



Page 2/10

Horse/Jockey Name	Diamond Money	
Final Rank	2	
Fastest Section Time (Section)	0:10.97 (1000m)	Ũ
Top Speed [km/h] (Section)	67.3 (1000m)	RACING
Race State	Finished	QUEENSLAND

Rockhampton QLD Professional

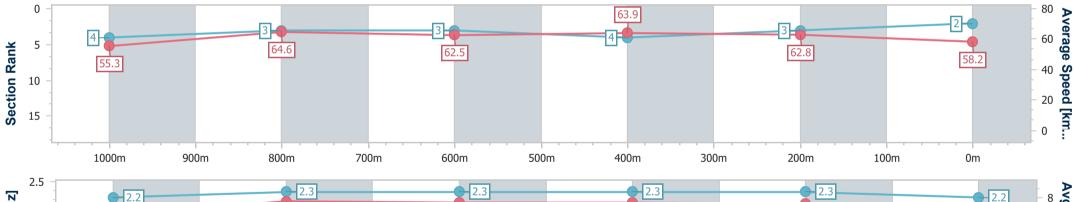
Race 7: TAB \$20,000 Trainers Bonus Class 1 Handicap - 1200m

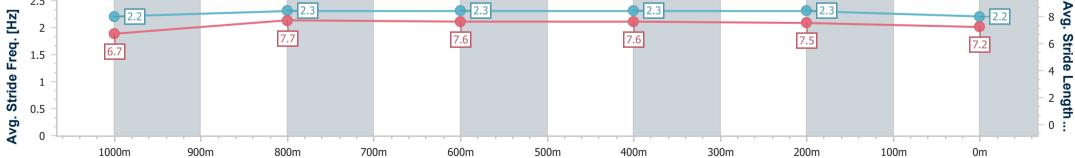
15 June 2024 - 16:03

Callaghan Park

Track Rating: Soft 5, Weather: Fine, Rail Position: +9.5m 950m-600m; +8m Remainder

Section	Overall	1000m	800m	600m	400m	200m				
Section Times	1:10.65 [2] (0:13.01)	0:57.64 [4] (0:10.97)	0:46.67 [3] (0:11.55)	0:35.12 [3] (0:11.28)	0:23.84 [4] (0:11.49)	0:12.35 [3] (0:12.35)				
Average Speed [km/h]	55.3	64.6	62.5	63.9	62.8	58.2				
Top Speed [km/h]	65.6	67.3	63.8	65.2	64.2	61.0				
Avg. Dist. to Rail [m]	1.9	2.3	1.6	1.5	2.9	4.0				
Avg. Stride Freq. [Hz]	2.2	2.3	2.3	2.3	2.3	2.2				
Avg. Stride Length [m]	6.7	7.7	7.6	7.6	7.5	7.2				





Report Created: Sat 15 June 2024 16:14 GMT+10

[] Ranking at each section and finish

No data available at this section $\{a_i^*\}_{i=1,\dots,n-1}$

No data available NA



Page 3/10

Horse/Jockey Name	Chaseton	
Final Rank	3	\sim
Fastest Section Time (Section)	0:10.87 (1000m)	Ũ
Top Speed [km/h] (Section)	67.7 (1000m)	RACING
Race State	Finished	QUEENSLAND

Rockhampton QLD Professional

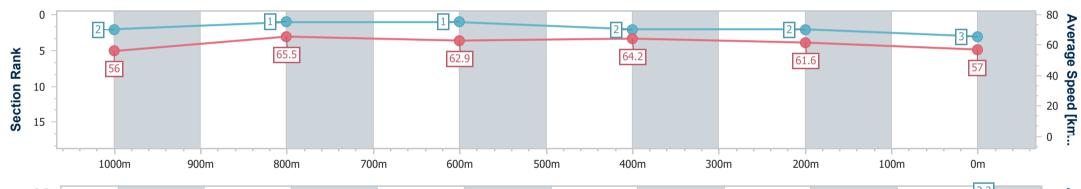
Race 7: TAB \$20,000 Trainers Bonus Class 1 Handicap - 1200m

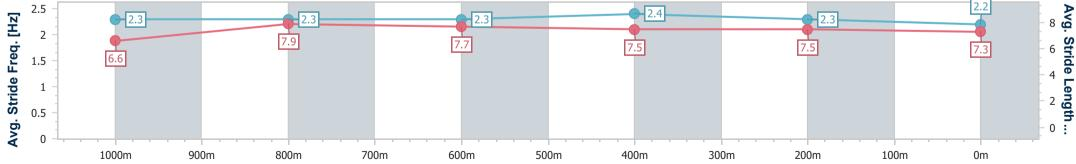
15 June 2024 - 16:03

Callaghan Park

Track Rating: Soft 5, Weather: Fine, Rail Position: +9.5m 950m-600m; +8m Remainder

Section	Overall	1000m	800m	600m	400m	200m				
Section Times	1:10.84 [3] (0:12.85)	0:57.99 [2] (0:10.87)	0:47.12 [1] (0:11.58)	0:35.54 [1] (0:11.21)	0:24.33 [2] (0:11.72)	0:12.61 [2] (0:12.61)				
Average Speed [km/h]	56.0	65.5	62.9	64.2	61.6	57.0				
Top Speed [km/h]	67.3	67.7	64.0	65.4	64.5	59.1				
Avg. Dist. to Rail [m]	1.2	2.0	1.8	2.6	2.3	2.3				
Avg. Stride Freq. [Hz]	2.3	2.3	2.3	2.4	2.3	2.2				
Avg. Stride Length [m]	6.6	7.9	7.7	7.5	7.5	7.3				





Report Created: Sat 15 June 2024 16:14 GMT+10

[] Ranking at each section and finish

No data available at this section $\{a_i^*\}_{i=1,\dots,n-1}$

No data available NA



Page 4/10

Horse/Jockey Name	Desert Grit	
Final Rank	4	
Fastest Section Time (Section)	0:10.98 (600m)	Ũ
Top Speed [km/h] (Section)	66.7 (600m)	RACING
Race State	Finished	QUEENSLAND

Rockhampton QLD Professional

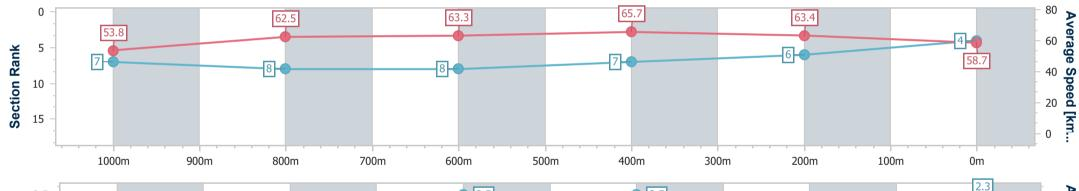
Race 7: TAB \$20,000 Trainers Bonus Class 1 Handicap - 1200m

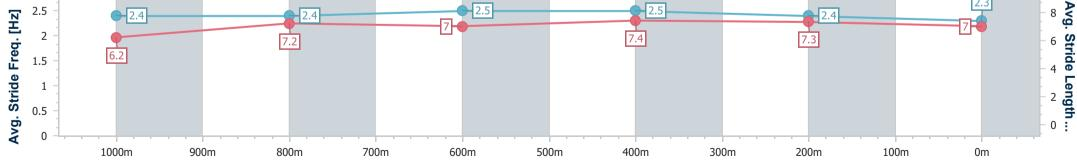
15 June 2024 - 16:03

Callaghan Park

Track Rating: Soft 5, Weather: Fine, Rail Position: +9.5m 950m-600m; +8m Remainder

Section	Overall	1000m	800m	600m	400m	200m				
Section Times	1:11.18 [4] (0:13.37)	0:57.81 [7] (0:11.53)	0:46.28 [8] (0:11.67)	0:34.61 [8] (0:10.98)	0:23.63 [7] (0:11.36)	0:12.27 [6] (0:12.27)				
Average Speed [km/h]	53.8	62.5	63.3	65.7	63.4	58.7				
Top Speed [km/h]	65.7	66.6	65.3	66.7	65.9	61.0				
Avg. Dist. to Rail [m]	2.4	0.8	3.4	4.7	3.7	4.7				
Avg. Stride Freq. [Hz]	2.4	2.4	2.5	2.5	2.4	2.3				
Avg. Stride Length [m]	6.2	7.2	7.0	7.4	7.3	7.0				





Report Created: Sat 15 June 2024 16:14 GMT+10

[] Ranking at each section and finish

No data available at this section $\{a_i^*\}_{i=1,\dots,n-1}$

No data available NA



Page 5/10

Horse/Jockey Name	D'esprit	
Final Rank	5	
Fastest Section Time (Section)	0:11.06 (600m)	Ũ
Top Speed [km/h] (Section)	67.5 (Overall)	RACING
Race State	Finished	QUEENSLAND

Rockhampton QLD Professional

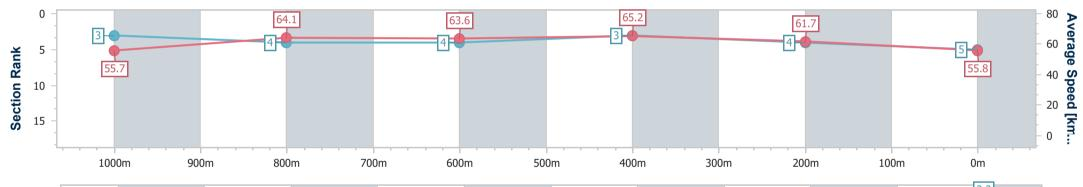
Race 7: TAB \$20,000 Trainers Bonus Class 1 Handicap - 1200m

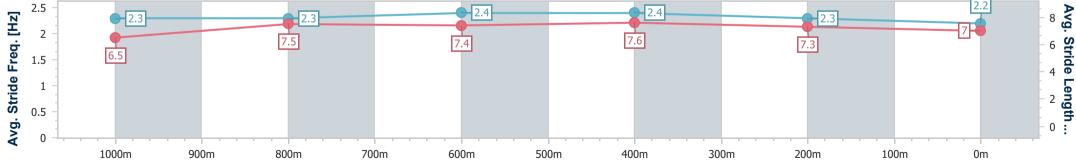
15 June 2024 - 16:03



Track Rating: Soft 5, Weather: Fine, Rail Position: +9.5m 950m-600m; +8m Remainder

Section	Overall	1000m	800m	600m	400m	200m				
Section Times	1:11.33 [5] (0:12.95)	0:58.38 [3] (0:11.25)	0:47.13 [4] (0:11.49)	0:35.64 [4] (0:11.06)	0:24.58 [3] (0:11.67)	0:12.91 [4] (0:12.91)				
Average Speed [km/h]	55.7	64.1	63.6	65.2	61.7	55.8				
Top Speed [km/h]	67.5	67.4	64.7	65.9	64.9	58.4				
Avg. Dist. to Rail [m]	4.6	0.5	1.9	4.8	6.5	8.3				
Avg. Stride Freq. [Hz]	2.3	2.3	2.4	2.4	2.3	2.2				
Avg. Stride Length [m]	6.5	7.5	7.4	7.6	7.3	7.0				





Report Created: Sat 15 June 2024 16:14 GMT+10

[] Ranking at each section and finish

No data available at this section $\{a_i^*\}_{i=1,\dots,n-1}$

No data available NA



Page 6/10

Horse/Jockey Name	Gold Witness	
Final Rank	6	
Fastest Section Time (Section)	0:11.01 (600m)	Ũ
Top Speed [km/h] (Section)	66.6 (600m)	RACING
Race State	Finished	QUEENSLAND

Rockhampton QLD Professional

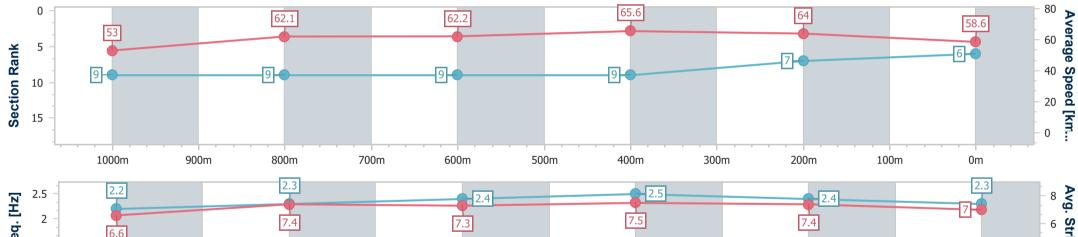
Race 7: TAB \$20,000 Trainers Bonus Class 1 Handicap - 1200m

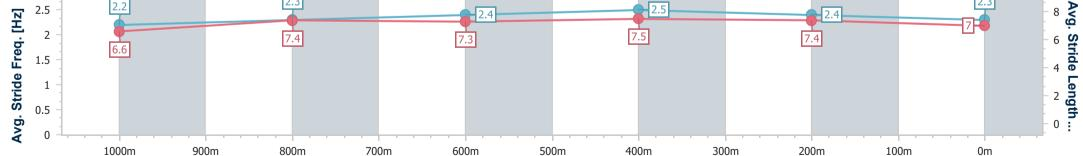
15 June 2024 - 16:03

Callaghan Park

Track Rating: Soft 5, Weather: Fine, Rail Position: +9.5m 950m-600m; +8m Remainder

Section	Overall	1000m	800m	600m	400m	200m				
Section Times	1:11.35 [6] (0:13.60)	0:57.75 [9] (0:11.52)	0:46.23 [9] (0:11.67)	0:34.56 [9] (0:11.01)	0:23.55 [9] (0:11.25)	0:12.30 [7] (0:12.30)				
Average Speed [km/h]	53.0	62.1	62.2	65.6	64.0	58.6				
Top Speed [km/h]	65.5	65.7	65.2	66.6	66.4	61.1				
Avg. Dist. to Rail [m]	2.6	1.1	1.7	3.9	7.1	7.5				
Avg. Stride Freq. [Hz]	2.2	2.3	2.4	2.5	2.4	2.3				
Avg. Stride Length [m]	6.6	7.4	7.3	7.5	7.4	7.0				





Report Created: Sat 15 June 2024 16:14 GMT+10

[] Ranking at each section and finish

No data available at this section $\{a_i^*\}_{i=1,\dots,n-1}$

No data available NA



Page 7/10

Horse/Jockey Name	Red Vicar	
Final Rank	7	
Fastest Section Time (Section)	0:11.13 (1000m)	Ũ
Top Speed [km/h] (Section)	67.7 (1000m)	RACING
Race State	Finished	QUEENSLAND

Rockhampton QLD Professional

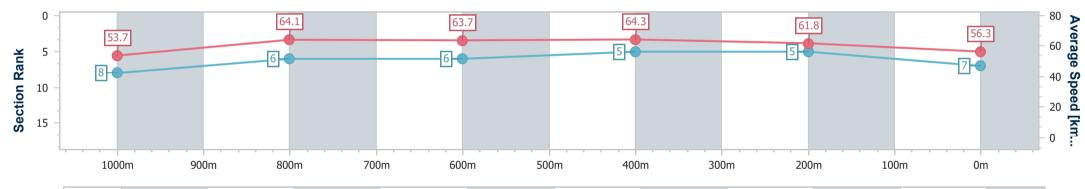
Race 7: TAB \$20,000 Trainers Bonus Class 1 Handicap - 1200m

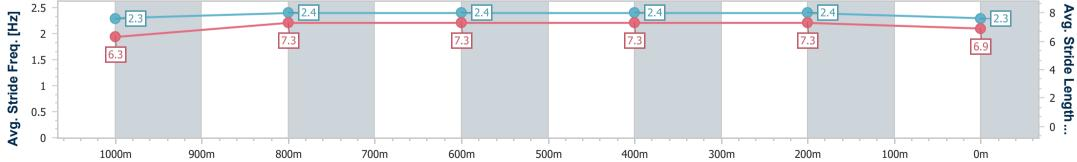
15 June 2024 - 16:03

Callaghan Park

Track Rating: Soft 5, Weather: Fine, Rail Position: +9.5m 950m-600m; +8m Remainder

Section	Overall	1000m	800m	600m	400m	200m				
Section Times	1:11.63 [7] (0:13.40)	0:58.23 [8] (0:11.13)	0:47.10 [6] (0:11.45)	0:35.65 [6] (0:11.21)	0:24.44 [5] (0:11.65)	0:12.79 [5] (0:12.79)				
Average Speed [km/h]	53.7	64.1	63.7	64.3	61.8	56.3				
Top Speed [km/h]	66.1	67.7	65.7	66.4	64.6	59.4				
Avg. Dist. to Rail [m]	2.0	1.9	2.1	3.9	4.8	6.1				
Avg. Stride Freq. [Hz]	2.3	2.4	2.4	2.4	2.4	2.3				
Avg. Stride Length [m]	6.3	7.3	7.3	7.3	7.3	6.9				





Report Created: Sat 15 June 2024 16:14 GMT+10

[] Ranking at each section and finish

-:--- No data available at this section

NA No data available



Page 8/10

Horse/Jockey Name	Secretly Better	
Final Rank	8	
Fastest Section Time (Section)	0:11.10 (600m)	Ũ
Top Speed [km/h] (Section)	66.7 (Overall)	RACING
Race State	Finished	QUEENSLAND

Rockhampton QLD Professional

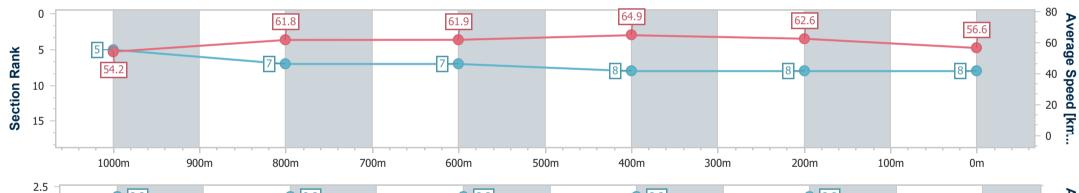
Race 7: TAB \$20,000 Trainers Bonus Class 1 Handicap - 1200m

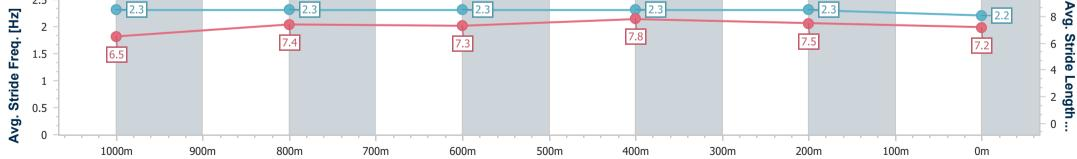
15 June 2024 - 16:03

Callaghan Park

Track Rating: Soft 5, Weather: Fine, Rail Position: +9.5m 950m-600m; +8m Remainder

Section	Overall	1000m	800m	600m	400m	200m				
Section Times	1:11.79 [8] (0:13.30)	0:58.49 [5] (0:11.47)	0:47.02 [7] (0:11.70)	0:35.32 [7] (0:11.10)	0:24.22 [8] (0:11.49)	0:12.73 [8] (0:12.73)				
Average Speed [km/h]	54.2	61.8	61.9	64.9	62.6	56.6				
Top Speed [km/h]	66.7	66.5	63.0	66.3	64.4	60.3				
Avg. Dist. to Rail [m]	1.2	2.2	1.8	3.7	6.0	6.4				
Avg. Stride Freq. [Hz]	2.3	2.3	2.3	2.3	2.3	2.2				
Avg. Stride Length [m]	6.5	7.4	7.3	7.8	7.5	7.2				





Report Created: Sat 15 June 2024 16:14 GMT+10

[] Ranking at each section and finish

No data available at this section $\{a_i^*\}_{i=1,\dots,n-1}$

No data available NA



Page 9/10

Horse/Jockey Name	Media Hype	
Final Rank	9	
Fastest Section Time (Section)	0:11.17 (1000m)	Ũ
Top Speed [km/h] (Section)	66.3 (1000m)	RACING
Race State	Finished	QUEENSLAND

Rockhampton QLD Professional

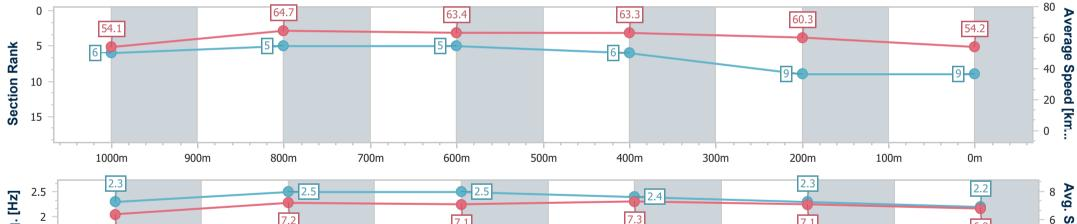
Race 7: TAB \$20,000 Trainers Bonus Class 1 Handicap - 1200m

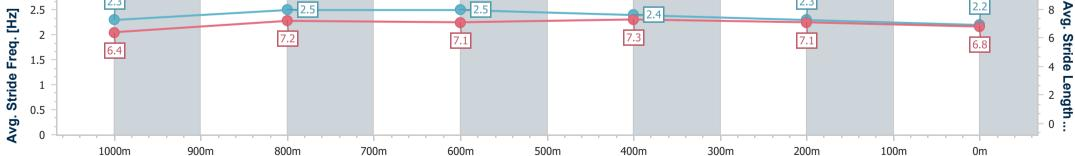
15 June 2024 - 16:03

Callaghan Park

Track Rating: Soft 5, Weather: Fine, Rail Position: +9.5m 950m-600m; +8m Remainder

Section	Overall	1000m	800m	600m	400m	200m				
Section Times	1:12.49 [9] (0:13.31)	0:59.18 [6] (0:11.17)	0:48.01 [5] (0:11.39)	0:36.62 [5] (0:11.40)	0:25.22 [6] (0:11.93)	0:13.29 [9] (0:13.29)				
Average Speed [km/h]	54.1	64.7	63.4	63.3	60.3	54.2				
Top Speed [km/h]	66.1	66.3	64.4	64.5	62.9	57.0				
Avg. Dist. to Rail [m]	4.2	0.5	0.6	3.3	4.8	5.1				
Avg. Stride Freq. [Hz]	2.3	2.5	2.5	2.4	2.3	2.2				
Avg. Stride Length [m]	6.4	7.2	7.1	7.3	7.1	6.8				





Report Created: Sat 15 June 2024 16:14 GMT+10

[] Ranking at each section and finish

No data available at this section $\{a_i^*\}_{i=1,\dots,n-1}$

No data available NA



Page 10/10