

Rockhampton QLD Professional

Race 2: TAB QTIS Three-Year-Old Handicap - 1300m



15 June 2024 - 13:02

Track Rating: Soft 5, Weather: Fine, Rail Position: +9.5m 950m-600m; +8m Remainder

Section Field		s				Overall 1:15.90 (0:07.24)	1200m 1:08.66 (0:10.97)	1000m 0:57.69 (0:11.40)	800m 0:46.29 (0:11.83)	600m 0:34.46 (0:11.24)	400m 0:23.22 (0:11.16)	Last 600m 0:34.46	
Rank	TAE	3 Horse/Jockey	Barrier	Top Speed [km/h]	Fastest Section								Distance Travelled [m]
1	3	PAPASITO	7	66.8	0:07.24	1:15.90 [1]	1:08.66 [1]	0:57.69 [1]	0:46.29 [1]	0:34.46 [1]	0:23.22 [1]	0:34.46	
		Samantha Collett		1200m	Overall	(0:07.24)	(0:10.97)	(0:11.40)	(0:11.83)	(0:11.24)	(0:11.16)		
2	2	CHERRY ROSE	8	66.3	0:07.67	1:16.27 [2]	1:08.60 [5]	0:57.36 [5]	0:45.95 [5]	0:34.31 [5]	0:23.16 [5]	0:34.31	+2
		Jackson Murphy		1200m	Overall	(0:07.67)	(0:11.24)	(0:11.41)	(0:11.64)	(0:11.15)	(0:11.10)		
3	1	FINE SHOT	6	65.7	0:07.65	1:16.34 [3]	1:08.69 [4]	0:57.55 [4]	0:46.27 [4]	0:34.53 [4]	0:23.36 [3]	0:34.53	+2
		Warwick Satherley		1200m	Overall	(0:07.65)	(0:11.14)	(0:11.28)	(0:11.74)	(0:11.17)	(0:11.32)		
4	5	MOUNT MARGARET	2	66.1	0:07.44	1:18.05 [4]	1:10.61 [2]	0:59.64 [2]	0:48.35 [2]	0:36.44 [2]	0:25.21 [2]	0:36.44	+0
		Melea Castle		1200m	Overall	(0:07.44)	(0:10.97)	(0:11.29)	(0:11.91)	(0:11.23)	(0:11.71)		
5	7	MISHANI AVIATOR	5	68.8	0:07.63	1:19.07 [5]	1:11.44 [3]	1:00.53 [3]	0:49.22 [3]	0:37.39 [3]	0:25.97 [4]	0:37.39	-2
		Nathan Thomas		1200m	Overall	(0:07.63)	(0:10.91)	(0:11.31)	(0:11.83)	(0:11.42)	(0:12.19)		

Scratched: Je Suis Fabuleux (#6), Hell (#4), Sailor's Rum (#8)



NA



Rockhampton QLD Professional

Race 2: TAB QTIS Three-Year-Old Handicap - 1300m



15 June 2024 - 13:02

Track Rating: Soft 5, Weather: Fine, Rail Position: +9.5m 950m-600m; +8m Remainder

Section Field						200m 0:12.06 (0:12.06)			Last 600m 0:34.46	
Rank	TAB	Horse/Jockey	Barrier	Top Speed [km/h]	Fastest Section		Margin			Distance Travelled [m]
1	3	PAPASITO	7	66.8	0:07.24	0:12.06 [1]	1:15.90		0:34.46	
		Samantha Collett		1200m	Overall	(0:12.06)				
2	2	CHERRY ROSE	8	66.3	0:07.67	0:12.06 [2]	2.19L		0:34.31	+2
		Jackson Murphy		1200m	Overall	(0:12.06)				
3	1	FINE SHOT	6	65.7	0:07.65	0:12.04 [3]	2.61L		0:34.53	+2
		Warwick Satherley		1200m	Overall	(0:12.04)				
4	5	MOUNT MARGARET	2	66.1	0:07.44	0:13.50 [4]	12.68L		0:36.44	+0
		Melea Castle		1200m	Overall	(0:13.50)				
5	7	MISHANI AVIATOR	5	68.8	0:07.63	0:13.78 [5]	18.65L		0:37.39	-2
		Nathan Thomas		1200m	Overall	(0:13.78)				

Scratched: Je Suis Fabuleux (#6), Hell (#4), Sailor's Rum (#8)



No data available

DNT



Horse/Jockey Name Papasito Final Rank 1 Fastest Section Time (Section) 0:07.24 (Overall) Top Speed [km/h] (Section) 66.8 (1200m) Race State Finished



Rockhampton QLD Professional

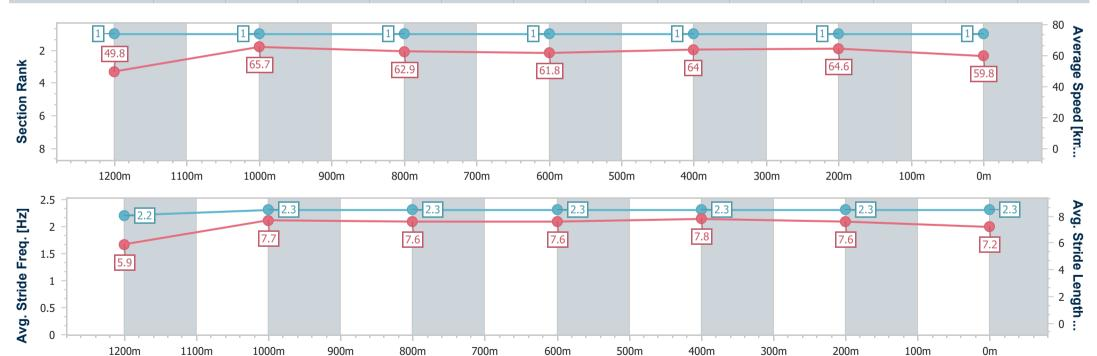
Race 2: TAB QTIS Three-Year-Old Handicap - 1300m



15 June 2024 - 13:02

Track Rating: Soft 5, Weather: Fine, Rail Position: +9.5m 950m-600m; +8m Remainder

Section	Overall	1200m	1000m	800m	600m	400m	200m
Section Times	1:15.90 [1] (0:07.24)	1:08.66 [1] (0:10.97)	0:57.69 [1] (0:11.40)	0:46.29 [1] (0:11.83)	0:34.46 [1] (0:11.24)	0:23.22 [1] (0:11.16)	0:12.06 [1] (0:12.06)
Average Speed [km/h]	49.8	65.7	62.9	61.8	64.0	64.6	59.8
Top Speed [km/h]	64.2	66.8	64.2	62.8	65.2	65.6	62.8
Avg. Dist. to Rail [m]	2.5	1.1	1.3	2.0	2.4	3.5	3.3
Avg. Stride Freq. [Hz]	2.2	2.3	2.3	2.3	2.3	2.3	2.3
Avg. Stride Length [m]	5.9	7.7	7.6	7.6	7.8	7.6	7.2



Report Created: Sat 15 June 2024 13:17 GMT+10

[] Ranking at each section and finish

-:--- No data available at this section

NA No data available



Page 3/7



Horse/Jockey Name	Cherry Rose
Final Rank	2
Fastest Section Time (Section)	0:07.67 (Overall)
Top Speed [km/h] (Section)	66.3 (1200m)
Race State	Finished



Rockhampton QLD Professional

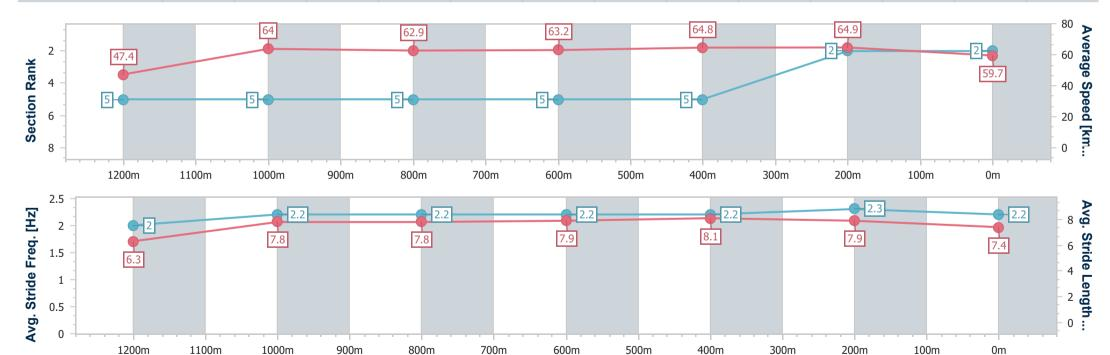
Race 2: TAB QTIS Three-Year-Old Handicap - 1300m



15 June 2024 - 13:02

Track Rating: Soft 5, Weather: Fine, Rail Position: +9.5m 950m-600m; +8m Remainder

Section	Overall	1200m	1000m	800m	600m	400m	200m
Section Times	1:16.27 [2] (0:07.67)	1:08.60 [5] (0:11.24)	0:57.36 [5] (0:11.41)	0:45.95 [5] (0:11.64)	0:34.31 [5] (0:11.15)	0:23.16 [5] (0:11.10)	0:12.06 [2] (0:12.06)
Average Speed [km/h]	47.4	64.0	62.9	63.2	64.8	64.9	59.7
Top Speed [km/h]	59.8	66.3	64.5	63.9	65.8	65.9	62.7
Avg. Dist. to Rail [m]	3.7	1.0	0.8	2.8	5.9	6.8	7.1
Avg. Stride Freq. [Hz]	2.0	2.2	2.2	2.2	2.2	2.3	2.2
Avg. Stride Length [m]	6.3	7.8	7.8	7.9	8.1	7.9	7.4



Report Created: Sat 15 June 2024 13:17 GMT+10

[] Ranking at each section and finish

-:--- No data available at this section

NA No data available



Page 4/7



Horse/Jockey Name Fine Shot Final Rank 3 Fastest Section Time (Section) 0:07.65 (Overall) Top Speed [km/h] (Section) 65.7 (1200m) Race State Finished



Rockhampton QLD Professional

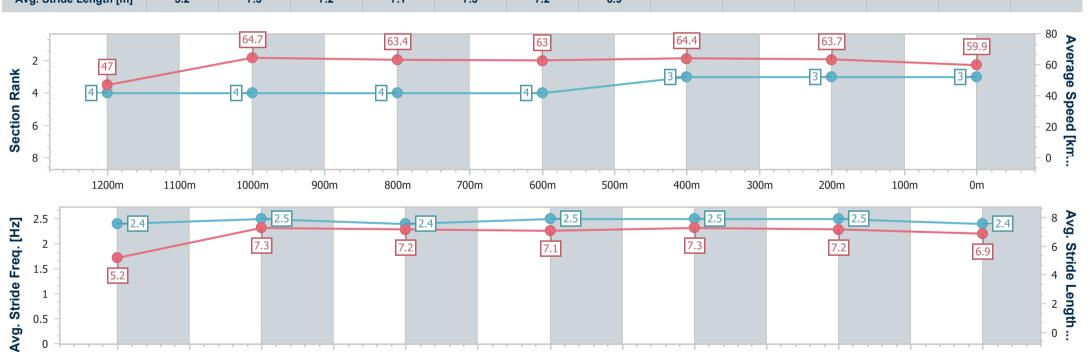
Race 2: TAB QTIS Three-Year-Old Handicap - 1300m



15 June 2024 - 13:02

Track Rating: Soft 5, Weather: Fine, Rail Position: +9.5m 950m-600m; +8m Remainder

Section	Overall	1200m	1000m	800m	600m	400m	200m
Section Times	1:16.34 [3] (0:07.65)	1:08.69 [4] (0:11.14)	0:57.55 [4] (0:11.28)	0:46.27 [4] (0:11.74)	0:34.53 [4] (0:11.17)	0:23.36 [3] (0:11.32)	0:12.04 [3] (0:12.04)
Average Speed [km/h]	47.0	64.7	63.4	63.0	64.4	63.7	59.9
Top Speed [km/h]	62.0	65.7	64.9	64.3	65.3	65.1	62.5
Avg. Dist. to Rail [m]	1.2	0.8	1.2	3.4	3.2	4.3	4.2
Avg. Stride Freq. [Hz]	2.4	2.5	2.4	2.5	2.5	2.5	2.4
Avg. Stride Length [m]	5.2	7.3	7.2	7.1	7.3	7.2	6.9



600m

500m

400m

300m

200m

Report Created: Sat 15 June 2024 13:17 GMT+10

1100m

1000m

900m

800m

700m

[] Ranking at each section and finish

-:--- No data available at this section

1200m

NA No data available



0m

100m



Horse/Jockey Name Mount Margaret Final Rank 4 Fastest Section Time (Section) 0:07.44 (Overall) Top Speed [km/h] (Section) 66.1 (1200m) Race State Finished



Rockhampton QLD Professional

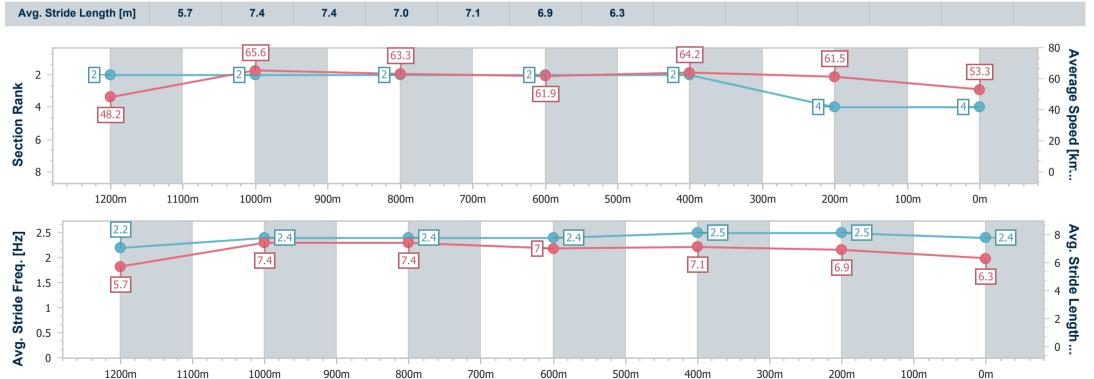
Race 2: TAB QTIS Three-Year-Old Handicap - 1300m



15 June 2024 - 13:02

Track Rating: Soft 5, Weather: Fine, Rail Position: +9.5m 950m-600m; +8m Remainder

Section	Overall	1200m	1000m	800m	600m	400m	200m	
Section Times	1:18.05 [4] (0:07.44)	1:10.61 [2] (0:10.97)	0:59.64 [2] (0:11.29)	0:48.35 [2] (0:11.91)	0:36.44 [2] (0:11.23)	0:25.21 [2] (0:11.71)	0:13.50 [4] (0:13.50)	
Average Speed [km/h]	48.2	65.6	63.3	61.9	64.2	61.5	53.3	
Top Speed [km/h]	63.8	66.1	65.7	63.1	64.9	63.7	58.2	
Avg. Dist. to Rail [m]	1.7	2.6	1.7	3.0	3.9	4.8	3.5	
Avg. Stride Freq. [Hz]	2.2	2.4	2.4	2.4	2.5	2.5	2.4	
Avg. Stride Length [m]	5.7	7.4	7.4	7.0	7.1	6.9	6.3	



Report Created: Sat 15 June 2024 13:17 GMT+10

[] Ranking at each section and finish

-:--- No data available at this section

NA No data available



Page 6/7



Horse/Jockey Name Mishani Aviator Final Rank 5 Fastest Section Time (Section) 0:07.63 (Overall) Top Speed [km/h] (Section) 68.8 (1200m) Race State Finished



Rockhampton QLD Professional

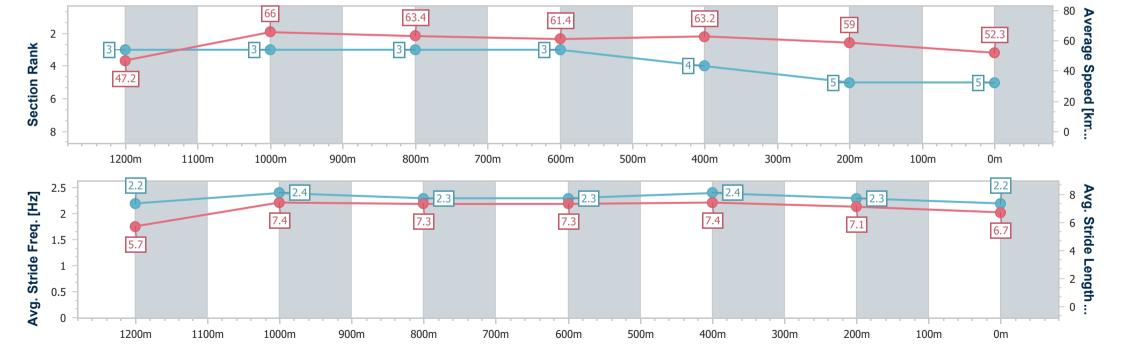
Race 2: TAB QTIS Three-Year-Old Handicap - 1300m



15 June 2024 - 13:02

Track Rating: Soft 5, Weather: Fine, Rail Position: +9.5m 950m-600m; +8m Remainder

Section	Overall	1200m	1000m	800m	600m	400m	200m
Section Times	1:19.07 [5] (0:07.63)	1:11.44 [3] (0:10.91)	1:00.53 [3] (0:11.31)	0:49.22 [3] (0:11.83)	0:37.39 [3] (0:11.42)	0:25.97 [4] (0:12.19)	0:13.78 [5] (0:13.78)
Average Speed [km/h]	47.2	66.0	63.4	61.4	63.2	59.0	52.3
Top Speed [km/h]	63.5	68.8	65.6	63.2	64.0	62.3	56.0
Avg. Dist. to Rail [m]	0.9	1.0	1.0	1.2	1.5	2.7	2.9
Avg. Stride Freq. [Hz]	2.2	2.4	2.3	2.3	2.4	2.3	2.2
Avg. Stride Length [m]	5.7	7.4	7.3	7.3	7.4	7.1	6.7



Report Created: Sat 15 June 2024 13:17 GMT+10

[] Ranking at each section and finish

-:--- No data available at this section

NA No data available



Page 7/7