

Race 1: PFD FOODSERVICES QTIS Three-Year-Old Maiden Handicap - 1000m



14 June 2024 - 15:23

Track Rating: Soft 6, Weather: Fine, Rail Position:

Section Field		5				Overall 0:58.11 (0:13.10)	800m 0:45.01 (0:11.08)	600m 0:33.93 (0:11.57)	400m 0:22.36 (0:10.82)	200m 0:11.54 (0:11.54)		Last 600m 0:33.93	
Rank	TAE	3 Horse/Jockey	Barrier	Top Speed [km/h]	Fastest Section						Margin		Distance Travelled [m]
1	2	THANKYOU HENRY	6	70.5	0:10.82	0:58.11 [1]	0:45.01 [1]	0:33.93 [1]	0:22.36 [1]	0:11.54 [1]	0:58.11	0:33.93	
		James Orman		Overall	400m	(0:13.10)	(0:11.08)	(0:11.57)	(0:10.82)	(0:11.54)			
2	5	LADY LUCIFER	4	68.1	0:10.87	0:58.43 [2]	0:44.67 [5]	0:33.80 [4]	0:22.40 [3]	0:11.50 [2]	1.8L	0:33.80	+3
		Ryan Maloney		Overall	800m	(0:13.76)	(0:10.87)	(0:11.40)	(0:10.90)	(0:11.50)			
3	7	BEEN A SECRET	5	67.6	0:10.84	0:58.65 [3]	0:44.87 [6]	0:33.93 [6]	0:22.42 [5]	0:11.58 [4]	3.1L	0:33.93	+3
		Robbie Dolan		400m	400m	(0:13.78)	(0:10.94)	(0:11.51)	(0:10.84)	(0:11.58)			
4	4	DIVINE GEM	3	68.7	0:10.89	0:58.84 [4]	0:45.38 [2]	0:34.49 [2]	0:22.87 [2]	0:11.88 [3]	4.1L	0:34.49	+0
		Nathan Thomas		800m	800m	(0:13.46)	(0:10.89)	(0:11.62)	(0:10.99)	(0:11.88)			
5	1	KEEP SAFE	2	68.9	0:10.97	0:58.90 [5]	0:45.30 [4]	0:34.33 [3]	0:22.80 [4]	0:11.78 [5]	4.3L	0:34.33	-3
		Cejay Graham		800m	800m	(0:13.60)	(0:10.97)	(0:11.53)	(0:11.02)	(0:11.78)			
6	3	DASHING HOPE	1	67.8	0:11.02	0:58.96 [6]	0:45.37 [3]	0:34.28 [5]	0:22.67 [6]	0:11.65 [6]	4.5L	0:34.28	+2
		Nikita Beriman		Overall	400m	(0:13.59)	(0:11.09)	(0:11.61)	(0:11.02)	(0:11.65)			
7	8	DIAMOND HEELS	10	67.9	0:10.71	0:59.31 [7]	0:45.03 [8]	0:34.32 [8]	0:22.88 [8]	0:12.00 [7]	6.5L	0:34.32	+0
		Tahlia Fenlon		800m	800m	(0:14.28)	(0:10.71)	(0:11.44)	(0:10.88)	(0:12.00)			
8	9	HEARTS ARE RACING	8	67.0	0:10.98	0:59.42 [8]	0:45.59 [7]	0:34.47 [7]	0:23.03 [7]	0:12.05 [8]	7L	0:34.47	+6
		Damien Thornton		800m	400m	(0:13.83)	(0:11.12)	(0:11.44)	(0:10.98)	(0:12.05)			
9	6	MISSISSIPPI ALIBI	9	66.6	0:10.95	1:00.74 [9]	0:46.10 [9]	0:35.15 [9]	0:23.98 [9]	0:12.51 [9]	14.5L	0:35.15	-2
		Minonette Kennedy		800m	800m	(0:14.64)	(0:10.95)	(0:11.17)	(0:11.47)	(0:12.51)			

Scratched: Fly Fifer (#10)

NA

Report Created: Fri 14 June 2024 16:16 GMT+10 (Note: Timing is based on position data)

[] Ranking at each section and finish .:-.- No data available at this section

No data available

SCN Saddle cloth number
DNF Did not finish
DNT Did not track





Horse/Jockey Name Thankyou Henry Final Rank 1 Fastest Section Time (Section) Top Speed [km/h] (Section) Race State Thankyou Henry 0:10.82 (400m) 70.5 (Overall) Finished



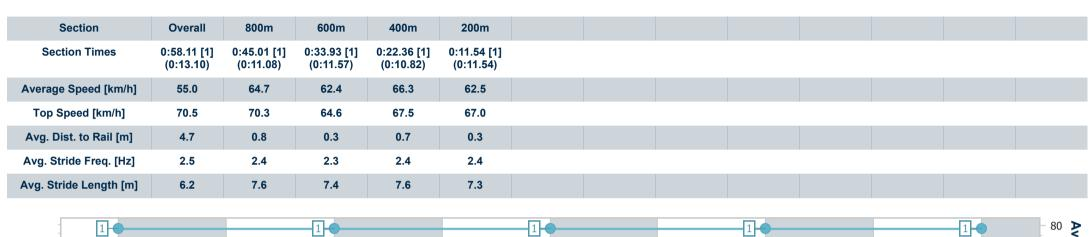
Sunshine Coast QLD Professional

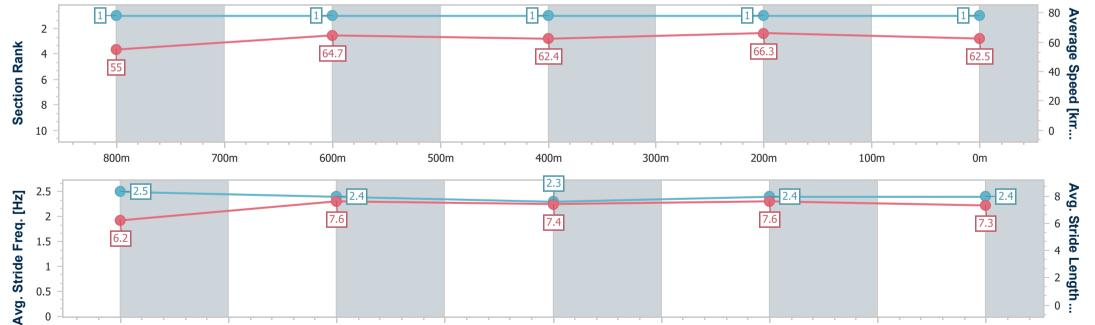
Race 1: PFD FOODSERVICES QTIS Three-Year-Old Maiden Handicap - 1000m

SCI COAS

14 June 2024 - 15:23

Track Rating: Soft 6, Weather: Fine, Rail Position:





400m

300m

200m

Report Created: Fri 14 June 2024 16:16 GMT+10

700m

600m

500m

[] Ranking at each section and finish

-:--.- No data available at this section

800m

NA No data available



0m

Page 2/10



Horse/Jockey Name	Lady Lucifer
Final Rank	2
Fastest Section Time (Section)	0:10.87 (800m)
Top Speed [km/h] (Section)	68.1 (Overall)
Race State	Finished

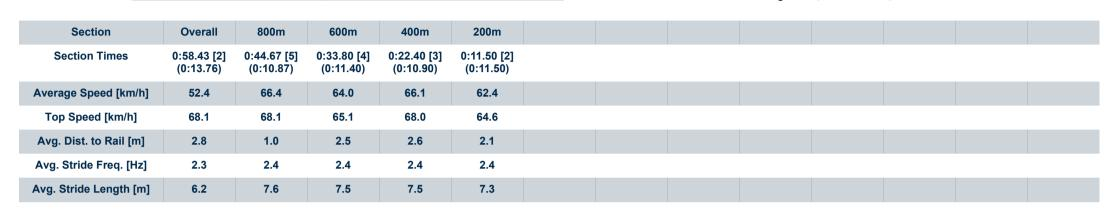


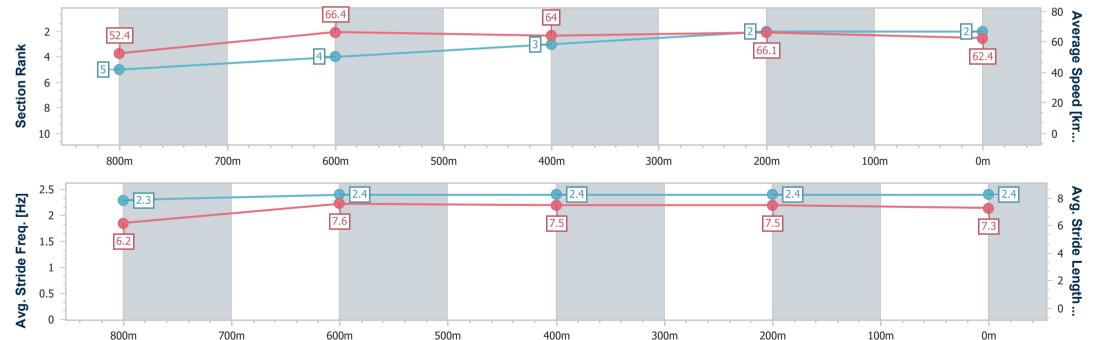
Race 1: PFD FOODSERVICES QTIS Three-Year-Old Maiden Handicap - 1000m



14 June 2024 - 15:23

Track Rating: Soft 6, Weather: Fine, Rail Position:





Report Created: Fri 14 June 2024 16:16 GMT+10

[] Ranking at each section and finish

-:--.- No data available at this section

NA No data available



Page 3/10



Horse/Jockey Name	Been A Secret
Final Rank	3
Fastest Section Time (Section)	0:10.84 (400m)
Top Speed [km/h] (Section)	67.6 (400m)
Race State	Finished

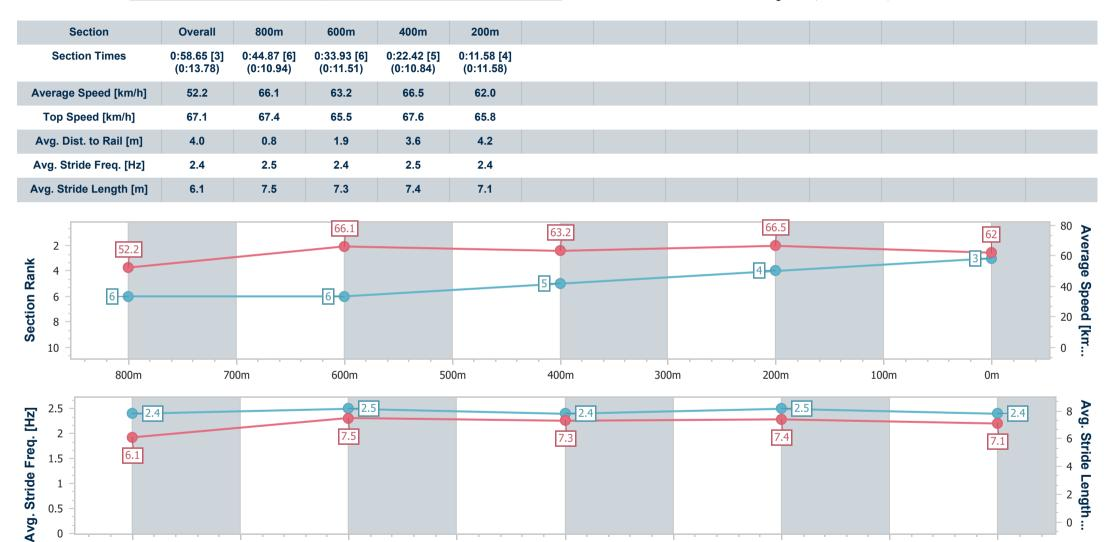


Race 1: PFD FOODSERVICES QTIS Three-Year-Old Maiden Handicap - 1000m



14 June 2024 - 15:23

Track Rating: Soft 6, Weather: Fine, Rail Position:



400m

300m

200m

Report Created: Fri 14 June 2024 16:16 GMT+10

700m

600m

500m

[] Ranking at each section and finish

-:--- No data available at this section

800m

NA No data available



0m

Page 4/10



Horse/Jockey Name	Divine Gem
Final Rank	4
Fastest Section Time (Section)	0:10.89 (800m)
Top Speed [km/h] (Section)	68.7 (800m)
Race State	Finished

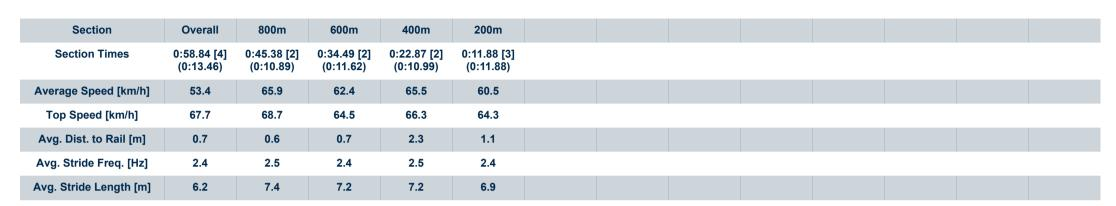


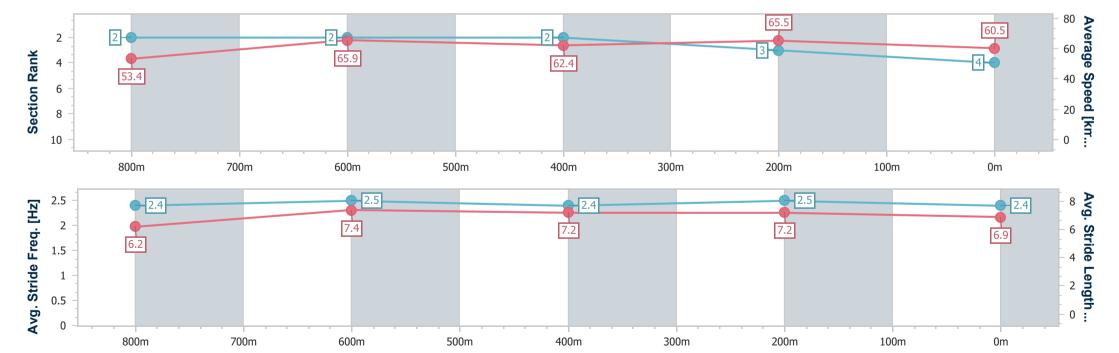
Race 1: PFD FOODSERVICES QTIS Three-Year-Old Maiden Handicap - 1000m



14 June 2024 - 15:23

Track Rating: Soft 6, Weather: Fine, Rail Position:





Report Created: Fri 14 June 2024 16:16 GMT+10

[] Ranking at each section and finish

-:--- No data available at this section

NA No data available



Page 5/10



Horse/Jockey Name Final Rank 5 Fastest Section Time (Section) Top Speed [km/h] (Section) Race State Keep Safe 5 0:10.97 (800m) 68.9 (800m) Finished



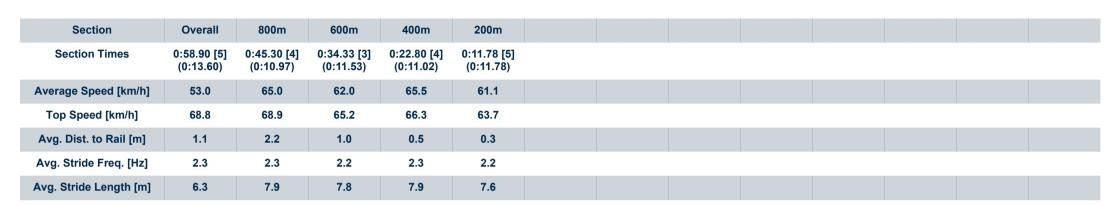
Sunshine Coast QLD Professional

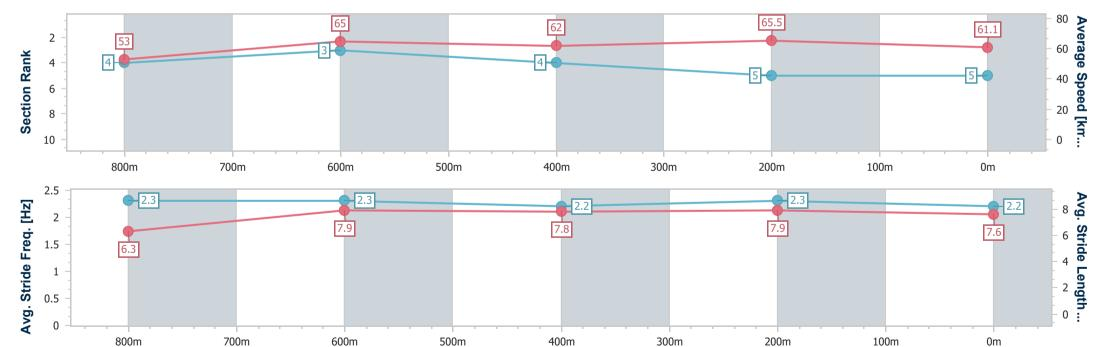
Race 1: PFD FOODSERVICES QTIS Three-Year-Old Maiden Handicap - 1000m



14 June 2024 - 15:23

Track Rating: Soft 6, Weather: Fine, Rail Position:





Report Created: Fri 14 June 2024 16:16 GMT+10

[] Ranking at each section and finish

-:--- No data available at this section

NA No data available



Page 6/10



Horse/Jockey Name	Dashing Hope
Final Rank	6
Fastest Section Time (Section)	0:11.02 (400m)
Top Speed [km/h] (Section)	67.8 (Overall)
Race State	Finished



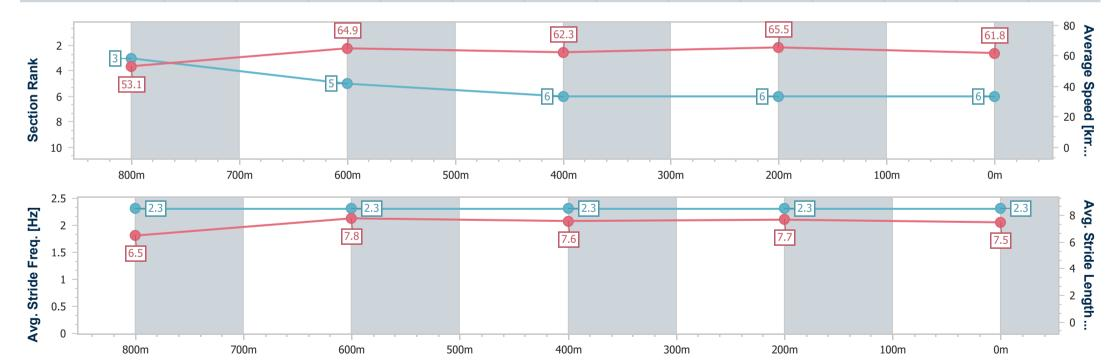
Race 1: PFD FOODSERVICES QTIS Three-Year-Old Maiden Handicap - 1000m



14 June 2024 - 15:23

Track Rating: Soft 6, Weather: Fine, Rail Position:

Section	Overall	800m	600m	400m	200m
Section Times	0:58.96 [6] (0:13.59)	0:45.37 [3] (0:11.09)	0:34.28 [5] (0:11.61)	0:22.67 [6] (0:11.02)	0:11.65 [6] (0:11.65)
Average Speed [km/h]	53.1	64.9	62.3	65.5	61.8
Top Speed [km/h]	67.8	67.2	64.0	66.9	64.2
Avg. Dist. to Rail [m]	1.1	0.3	1.1	2.5	3.5
Avg. Stride Freq. [Hz]	2.3	2.3	2.3	2.3	2.3
Avg. Stride Length [m]	6.5	7.8	7.6	7.7	7.5



Report Created: Fri 14 June 2024 16:16 GMT+10

[] Ranking at each section and finish

-:--- No data available at this section

NA No data available



Page 7/10



Horse/Jockey Name	Diamond Heels
Final Rank	7
Fastest Section Time (Section)	0:10.71 (800m)
Top Speed [km/h] (Section)	67.9 (800m)
Race State	Finished



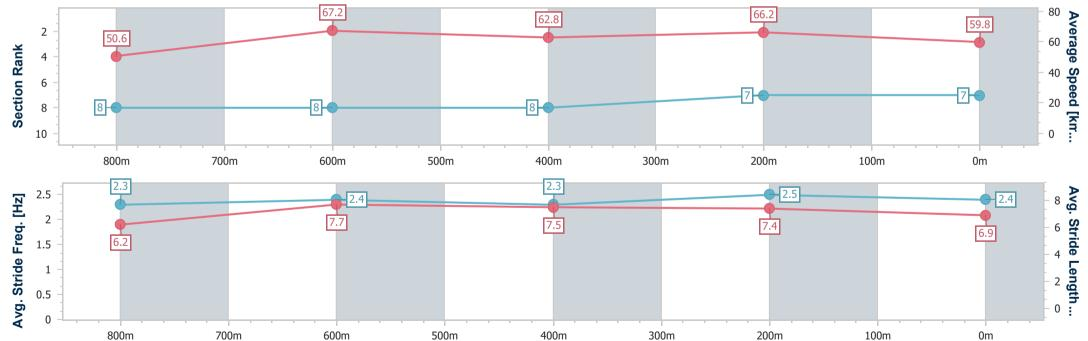
Race 1: PFD FOODSERVICES QTIS Three-Year-Old Maiden Handicap - 1000m



14 June 2024 - 15:23

Track Rating: Soft 6, Weather: Fine, Rail Position:

Section	Overall	800m	600m	400m	200m						
Section Times	0:59.31 [7] (0:14.28)	0:45.03 [8] (0:10.71)	0:34.32 [8] (0:11.44)	0:22.88 [8] (0:10.88)	0:12.00 [7] (0:12.00)						
Average Speed [km/h]	50.6	67.2	62.8	66.2	59.8						
Top Speed [km/h]	67.8	67.9	64.8	67.1	64.4						
Avg. Dist. to Rail [m]	6.9	0.6	0.3	2.7	4.8						
Avg. Stride Freq. [Hz]	2.3	2.4	2.3	2.5	2.4						
Avg. Stride Length [m]	6.2	7.7	7.5	7.4	6.9						
-			67.2			62.8		66.2		E0.0	



Report Created: Fri 14 June 2024 16:16 GMT+10

[] Ranking at each section and finish

-:--- No data available at this section

NA No data available



Page 8/10



Horse/Jockey Name	Hearts Are Racing
Final Rank	8
Fastest Section Time (Section)	0:10.98 (400m)
Top Speed [km/h] (Section)	67.0 (800m)
Race State	Finished



Race 1: PFD FOODSERVICES QTIS Three-Year-Old Maiden Handicap - 1000m



14 June 2024 - 15:23

Track Rating: Soft 6, Weather: Fine, Rail Position:



Report Created: Fri 14 June 2024 16:16 GMT+10

[] Ranking at each section and finish

-:--.- No data available at this section

NA No data available



Page 9/10



Horse/Jockey Name	Mississippi Alibi
Final Rank	9
Fastest Section Time (Section)	0:10.95 (800m)
Top Speed [km/h] (Section)	66.6 (800m)
Race State	Finished

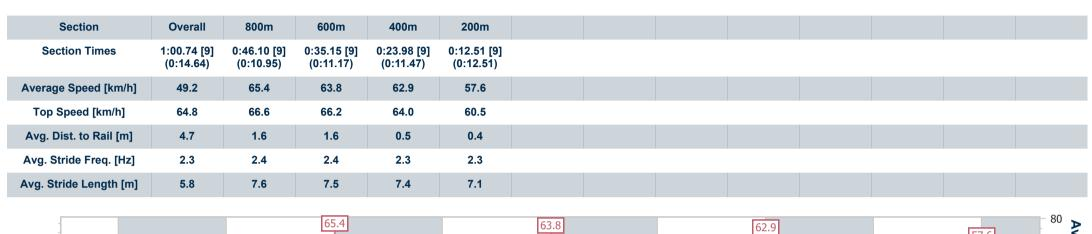


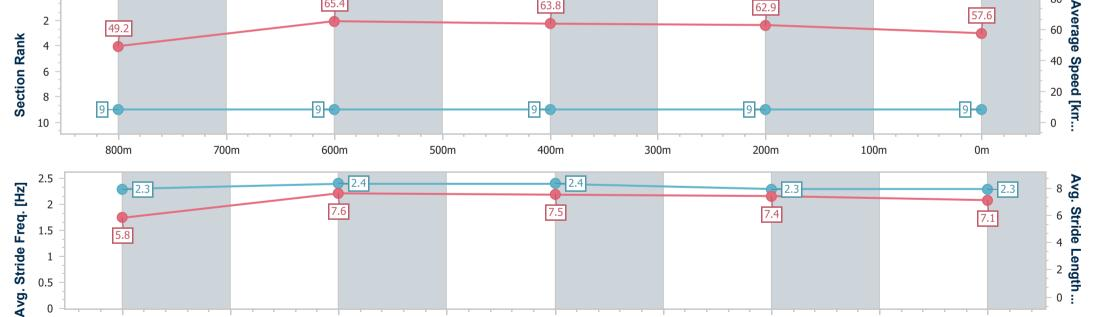
Race 1: PFD FOODSERVICES QTIS Three-Year-Old Maiden Handicap - 1000m



14 June 2024 - 15:23

Track Rating: Soft 6, Weather: Fine, Rail Position:





400m

300m

200m

Report Created: Fri 14 June 2024 16:16 GMT+10

700m

600m

500m

[] Ranking at each section and finish

-:--.- No data available at this section

800m

NA No data available



0m

Page 10/10



Race 2: THE BRANDING OFFICE BENCHMARK 58 Handicap - 1000m



14 June 2024 - 15:57

Track Rating: Soft 6, Weather: Fine, Rail Position: +7m 400m-W/Post; +9m Remainder

Secti Field		s				Overall 0:58.02 (0:13.12)	800m 0:44.90 (0:10.81)	600m 0:34.09 (0:11.04)	400m 0:23.05 (0:11.28)	200m 0:11.77 (0:11.77)		Last 600m 0:34.09	
Rank	TAI	B Horse/Jockey	Barrier	Top Speed [km/h]	Fastest Section						Margin		Distance Travelled [m]
1	10	TERMAGANT	14	68.8	0:10.76	0:58.02 [1]	0:44.31 [7]	0:33.34 [9]	0:22.41 [8]	0:11.65 [4]	0:58.02	0:33.34	
		Emily Lang		400m	400m	(0:13.71)	(0:10.97)	(0:10.93)	(0:10.76)	(0:11.65)			
2	12	PINK CASHMERE	1	68.6	0:10.72	0:58.11 [2]	0:44.25 [9]	0:33.53 [7]	0:22.59 [7]	0:11.60 [7]	0.4L	0:33.53	-7
		Cody Collis		800m	800m	(0:13.86)	(0:10.72)	(0:10.94)	(0:10.99)	(0:11.60)			
3	8	PIANIST	4	69.1	0:10.71	0:58.28 [3]	0:44.49 [8]	0:33.78 [6]	0:22.89 [5]	0:11.95 [3]	1.2L	0:33.78	-7
		Martin Harley		800m	800m	(0:13.79)	(0:10.71)	(0:10.89)	(0:10.94)	(0:11.95)			
4	5	KERNEL BOOM	6	68.5	0:10.79	0:58.35 [4]	0:44.87 [2]	0:34.08 [4]	0:23.03 [3]	0:12.04 [2]	1.5L	0:34.08	-2
		Ron Stewart		800m	800m	(0:13.48)	(0:10.79)	(0:11.05)	(0:10.99)	(0:12.04)			
5	1	LITTLE VISTA	8	67.6	0:10.81	0:58.48 [5]	0:44.60 [10]	0:33.79 [10]	0:22.83 [9]	0:11.81 [9]	2L	0:33.79	-5
		Corey Sutherland		800m	800m	(0:13.88)	(0:10.81)	(0:10.96)	(0:11.02)	(0:11.81)			
6	14	RUSSIAN PINS	18	69.1	0:10.81	0:58.65 [6]	0:45.53 [1]	0:34.72 [1]	0:23.68 [1]	0:12.40 [1]	2.8L	0:34.72	-3
		Bailey Wheeler		Overall	800m	(0:13.12)	(0:10.81)	(0:11.04)	(0:11.28)	(0:12.40)			
7	7	ROCK DIAMOND	2	70.3	0:10.68	0:58.71 [7]	0:45.13 [5]	0:34.45 [3]	0:23.39 [2]	0:12.26 [5]	3L	0:34.45	-7
		Tahlia Fenlon		800m	800m	(0:13.58)	(0:10.68)	(0:11.06)	(0:11.13)	(0:12.26)			
8	16	SHAJAEA	7	68.3	0:10.83	0:58.78 [8]	0:45.23 [4]	0:34.40 [5]	0:23.30 [6]	0:12.28 [6]	3.3L	0:34.40	+2
		Jake Bayliss		800m	800m	(0:13.55)	(0:10.83)	(0:11.10)	(0:11.02)	(0:12.28)			
9	3	BELISTIC MAN	13	70.4	0:10.69	0:58.97 [9]	0:45.45 [3]	0:34.76 [2]	0:23.64 [4]	0:12.35 [8]	4.3L	0:34.76	+1
		Paul Hamblin		800m	800m	(0:13.52)	(0:10.69)	(0:11.12)	(0:11.29)	(0:12.35)			
10	4	EXTREMAARTY	15	69.4	0:10.92	1:00.81 [10]	0:47.10 [6]	0:36.18 [8]	0:24.88 [10]	0:13.26 [11]	15.1L	0:36.18	+3
		Micheal Hellyer		800m	800m	(0:13.71)	(0:10.92)	(0:11.30)	(0:11.62)	(0:13.26)			

Scratched: Pull The Tail (#9), Warrior Jack (#18), What A Sham (#11), Targeted (#13), Sparkingly (#17), Mr Encore (#2), Kwik Az Hell (#6), Curry Legend (#19), Tamsin (#20)

Report Created: Fri 14 June 2024 16:20 GMT+10 (Note: Timing is based on position data)

[] Ranking at each section and finish .:-..- No data available at this section

NA No data available

SCN Saddle cloth number
DNF Did not finish
DNT Did not track



Page 1/13



Race 2: THE BRANDING OFFICE BENCHMARK 58 Handicap - 1000m



14 June 2024 - 15:57

Track Rating: Soft 6, Weather: Fine, Rail Position: +7m 400m-W/Post; +9m Remainder

Section Field						Overall 0:58.02 (0:13.12)	800m 0:44.90 (0:10.81)	600m 0:34.09 (0:11.04)	400m 0:23.05 (0:11.28)	200m 0:11.77 (0:11.77)		Last 600m 0:34.09	
Rank	TAB	Horse/Jockey	Barrier	Top Speed [km/h]	Fastest Section						Margin		Distance Travelled [m]
11	15	MALTALI	3	67.2	0:11.06	1:01.83 [11]	0:47.92 [11]	0:36.86 [11]	0:25.74 [11]	0:14.54 [10]	20.9L	0:36.86	-3
		Adin Thompson		800m	800m	(0:13.91)	(0:11.06)	(0:11.12)	(0:11.20)	(0:14.54)			

Scratched: Pull The Tail (#9), Warrior Jack (#18), What A Sham (#11), Targeted (#13), Sparkingly (#17), Mr Encore (#2), Kwik Az Hell (#6), Curry Legend (#19), Tamsin (#20)

Report Created: Fri 14 June 2024 16:20 GMT+10 (Note: Timing is based on position data)

[] Ranking at each section and finish:---- No data available at this sectionNo data available

SCN Saddle cloth number
DNF Did not finish
DNT Did not track



Page 2/13



Horse/Jockey Name	Termagant
Final Rank	1
Fastest Section Time (Section)	0:10.76 (400m)
Top Speed [km/h] (Section)	68.8 (400m)
Race State	Finished



Race 2: THE BRANDING OFFICE BENCHMARK 58 Handicap - 1000m



14 June 2024 - 15:57

Track Rating: Soft 6, Weather: Fine, Rail Position: +7m 400m-W/Post; +9m Remainder

200m

								0	ot, · om rteman	1401		
Section	Overall	800m	600m	400m	200m							
Section Times	0:58.02 [1] (0:13.71)	0:44.31 [7] (0:10.97)	0:33.34 [9] (0:10.93)	0:22.41 [8] (0:10.76)	0:11.65 [4] (0:11.65)							
Average Speed [km/h]	52.5	66.8	66.4	67.2	61.6							
Top Speed [km/h]	65.3	67.6	67.3	68.8	64.6							
Avg. Dist. to Rail [m]	8.3	3.7	2.0	4.9	5.8							
Avg. Stride Freq. [Hz]	2.3	2.4	2.4	2.5	2.4							
vg. Stride Length [m]	6.3	7.6	7.6	7.4	7.1							
5 - 52.5			9			8		4			61.6	60 Average Speed km
2.5 2 1.5 0.5	70	00m	600m		00m	400m	00m	200m		00m	0m	8 6 4 2 0

400m

300m

Report Created: Fri 14 June 2024 16:20 GMT+10

700m

600m

500m

[] Ranking at each section and finish

-:--- No data available at this section

800m

NA No data available



0m



Horse/Jockey Name	Pink Cashmere
Final Rank	2
Fastest Section Time (Section)	0:10.72 (800m)
Top Speed [km/h] (Section)	68.6 (800m)
Race State	Finished



Race 2: THE BRANDING OFFICE BENCHMARK 58 Handicap - 1000m



14 June 2024 - 15:57

Track Rating: Soft 6, Weather: Fine, Rail Position: +7m 400m-W/Post; +9m Remainder

								11 /1 031,	om remainaei		
Section	Overall	800m	600m	400m	200m						
Section Times	0:58.11 [2] (0:13.86)	0:44.25 [9] (0:10.72)	0:33.53 [7] (0:10.94)	0:22.59 [7] (0:10.99)	0:11.60 [7] (0:11.60)				·		
Average Speed [km/h]	52.0	66.9	65.5	65.3	62.2						
Top Speed [km/h]	68.3	68.6	66.6	66.5	64.0		·				
Avg. Dist. to Rail [m]	0.4	0.4	1.5	0.8	2.8						
Avg. Stride Freq. [Hz]	2.3	2.5	2.4	2.4	2.4		·				
vg. Stride Length [m]	6.3	7.4	7.6	7.5	7.1						
5 - 52 - 10 - 15 - 20 - 20			7	, , ,		7		7		62.2	- 80 X
800m	70	00m	600m		00m	400m	300m	200m	100m	0m	
2.5 2 2 1.5 1 - 0.5			7.4			7.6		7.5		7.1	8 6 6 4 E E E E E E E E E E E E E E E E E

400m

300m

200m

Report Created: Fri 14 June 2024 16:20 GMT+10

700m

600m

500m

[] Ranking at each section and finish

-:--- No data available at this section

800m

NA No data available



0m

Page 4/13



Horse/Jockey Name	Pianist
Final Rank	3
Fastest Section Time (Section)	0:10.71 (800m)
Top Speed [km/h] (Section)	69.1 (800m)
Race State	Finished



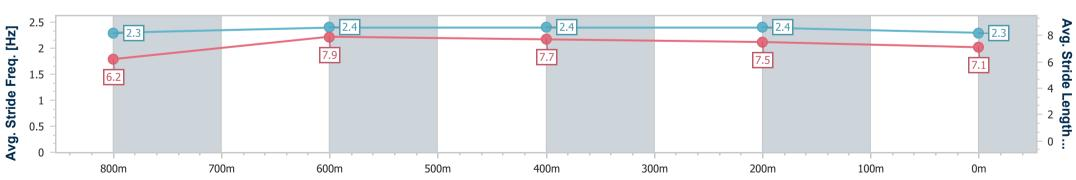
Race 2: THE BRANDING OFFICE BENCHMARK 58 Handicap - 1000m



14 June 2024 - 15:57

Track Rating: Soft 6, Weather: Fine, Rail Position: +7m 400m-W/Post; +9m Remainder

								W/Pos	t; +9m Remainder		
Section	Overall	800m	600m	400m	200m						
Section Times	0:58.28 [3] (0:13.79)	0:44.49 [8] (0:10.71)	0:33.78 [6] (0:10.89)	0:22.89 [5] (0:10.94)	0:11.95 [3] (0:11.95)						
verage Speed [km/h]	52.3	67.2	65.6	65.5	60.4						
Top Speed [km/h]	68.4	69.1	67.2	67.2	63.5						
vg. Dist. to Rail [m]	1.7	1.2	1.4	0.9	1.1						
/g. Stride Freq. [Hz]	2.3	2.4	2.4	2.4	2.3						
rg. Stride Length [m]	6.2	7.9	7.7	7.5	7.1						
0 - 5 - 10 - 15 - 20 -			67.2			5		65.5		60.4	
800m	70	00m	600m	50	00m	400m	300m	200m	100m	0m	
2.5	3		7.9]		7.7		2.4		2.3	



Report Created: Fri 14 June 2024 16:20 GMT+10

[] Ranking at each section and finish

-:--- No data available at this section

NA No data available



Page 5/13



Horse/Jockey Name	Kernel Boom
Final Rank	4
Fastest Section Time (Section)	0:10.79 (800m)
Top Speed [km/h] (Section)	68.5 (800m)
Race State	Finished



Race 2: THE BRANDING OFFICE BENCHMARK 58 Handicap - 1000m



14 June 2024 - 15:57

Track Rating: Soft 6, Weather: Fine, Rail Position: +7m 400m-W/Post: +9m Remainder

								W/P	ost; +9m Remain	der		
Section	Overall	800m	600m	400m	200m							
Section Times	0:58.35 [4] (0:13.48)	0:44.87 [2] (0:10.79)	0:34.08 [4] (0:11.05)	0:23.03 [3] (0:10.99)	0:12.04 [2] (0:12.04)							
Average Speed [km/h]	53.4	67.6	65.5	65.5	59.7							
Top Speed [km/h]	68.4	68.5	67.7	66.5	63.3		'					
Avg. Dist. to Rail [m]	4.9	2.3	1.0	1.2	1.9							
Avg. Stride Freq. [Hz]	2.5	2.6	2.6	2.6	2.5		'					
Avg. Stride Length [m]	5.9	7.1	7.1	7.0	6.6							
0 - 20 - 20 - 20 - 20 - 20 - 20 - 20 -			67.6			65.5		65.5			59.7	60 appead Km
800m	7	00m	600m	50	00m	400m	300m	200m	10	0m	0m	
2.5.9	5		7.1			7.1		7 2.	6		6.6	8 Avg. Stride Leng

400m

300m

200m

Report Created: Fri 14 June 2024 16:20 GMT+10

700m

600m

500m

[] Ranking at each section and finish

-:--- No data available at this section

800m

NA No data available



0m

Page 6/13



Horse/Jockey Name	Little Vista
Final Rank	5
Fastest Section Time (Section)	0:10.81 (800m)
Top Speed [km/h] (Section)	67.6 (800m)
Race State	Finished



Race 2: THE BRANDING OFFICE BENCHMARK 58 Handicap - 1000m



14 June 2024 - 15:57

Track Rating: Soft 6, Weather: Fine, Rail Position: +7m 400m-W/Post; +9m Remainder



Report Created: Fri 14 June 2024 16:20 GMT+10

[] Ranking at each section and finish

-:--.- No data available at this section

NA No data available





Horse/Jockey Name Russian Pins Final Rank 6 Fastest Section Time (Section) Top Speed [km/h] (Section) Race State Finished



Sunshine Coast QLD Professional

Race 2: THE BRANDING OFFICE BENCHMARK 58 Handicap - 1000m



14 June 2024 - 15:57

Track Rating: Soft 6, Weather: Fine, Rail Position: +7m 400m-W/Post; +9m Remainder

								W// 030	, · om Remainder		
Section	Overall	800m	600m	400m	200m						
Section Times	0:58.65 [6] (0:13.12)	0:45.53 [1] (0:10.81)	0:34.72 [1] (0:11.04)	0:23.68 [1] (0:11.28)	0:12.40 [1] (0:12.40)						
Average Speed [km/h]	54.9	67.1	65.4	63.8	58.1						
Top Speed [km/h]	69.1	68.9	66.3	65.6	61.8						
Avg. Dist. to Rail [m]	8.3	2.5	0.6	1.0	0.6						
Avg. Stride Freq. [Hz]	2.5	2.5	2.5	2.5	2.4						
vg. Stride Length [m]	6.1	7.3	7.2	7.0	6.7						
5 - 10 - 54.9 15 - 20 - 800m	70	00m	67.1 600m	5(00m	65.4 400m	300m	63.8 200m	100m	Om	- 80 - 60 - 40 - 20
2.5 2 1.5 1 0.5			7.3			7.2		7 2.5		6.7	8 3 9 9 9 9 9 9 9 9 9 9

400m

300m

200m

Report Created: Fri 14 June 2024 16:20 GMT+10

700m

600m

500m

[] Ranking at each section and finish

-:--- No data available at this section

800m

NA No data available



0m



Horse/Jockey Name	Rock Diamond
Final Rank	7
Fastest Section Time (Section)	0:10.68 (800m)
Top Speed [km/h] (Section)	70.3 (800m)
Race State	Finished



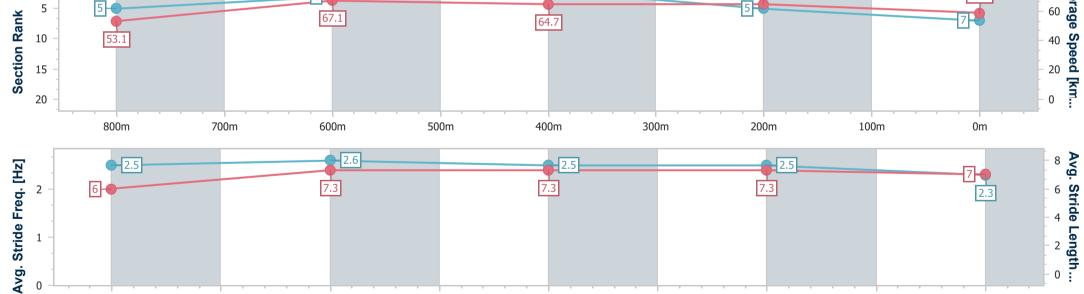
Race 2: THE BRANDING OFFICE BENCHMARK 58 Handicap - 1000m



14 June 2024 - 15:57

Track Rating: Soft 6, Weather: Fine, Rail Position: +7m 400m-W/Post: +9m Remainder

								W/PO	st; +9m Remair	ider		
Section	Overall	800m	600m	400m	200m							
Section Times	0:58.71 [7] (0:13.58)	0:45.13 [5] (0:10.68)	0:34.45 [3] (0:11.06)	0:23.39 [2] (0:11.13)	0:12.26 [5] (0:12.26)							
Average Speed [km/h]	53.1	67.1	64.7	64.7	58.8							
Top Speed [km/h]	68.2	70.3	66.9	66.6	62.7							
Avg. Dist. to Rail [m]	1.1	0.6	1.3	1.4	2.0							
Avg. Stride Freq. [Hz]	2.5	2.6	2.5	2.5	2.3							
Avg. Stride Length [m]	6.0	7.3	7.3	7.3	7.0							
0 - 5 - 5 - 5 - 5 - 5 - 5 - 5 - 5 - 5 -			67.1			2 64.7		5			58.8	- 80 X



400m

300m

200m

Report Created: Fri 14 June 2024 16:20 GMT+10

700m

600m

500m

[] Ranking at each section and finish

-:--- No data available at this section

800m

NA No data available



0m

Page 9/13



Horse/Jockey Name	Shajaea
Final Rank	8
Fastest Section Time (Section)	0:10.83 (800m)
Top Speed [km/h] (Section)	68.3 (800m)
Race State	Finished



Race 2: THE BRANDING OFFICE BENCHMARK 58 Handicap - 1000m



14 June 2024 - 15:57

Track Rating: Soft 6, Weather: Fine, Rail Position: +7m 400m-W/Post; +9m Remainder

										11/1 00	ot, • om Reman	idei		
Section		Overall	800m	600m	400m	200m								
Section Tin	nes	0:58.78 [8] (0:13.55)	0:45.23 [4] (0:10.83)	0:34.40 [5] (0:11.10)	0:23.30 [6] (0:11.02)	0:12.28 [6] (0:12.28)								
Average Speed	l [km/h]	53.3	67.7	65.7	65.4	58.5								
Top Speed [k	km/h]	66.9	68.3	66.7	66.6	62.3								
Avg. Dist. to R	tail [m]	6.5	3.9	3.0	5.2	7.4								
Avg. Stride Fre	eq. [Hz]	2.3	2.5	2.5	2.5	2.4								
Avg. Stride Len	gth [m]	6.3	7.6	7.4	7.4	6.9								
0 - Sark 10 - 15 - 20 - 20 - 20 - 20 - 20 - 20 - 20 - 2	53.3			5			65.7			65.4			58.5	80 Average Speed [km
	800m	70	00m	600m	50	00m	400m	30	0m	200m	10	00m	0m	
2.5 - Hz 2 - 1.5 - 1.5 - 1 - 1.5 - 1 - 1.5 - 1 - 1.5 - 1 - 1.5 - 1	2.3			7.6]		7.4			7.4			6.9	Avg. Stride Length

400m

300m

200m

Report Created: Fri 14 June 2024 16:20 GMT+10

700m

600m

500m

[] Ranking at each section and finish

-:--- No data available at this section

800m

NA No data available



0m

Page 10/13



Horse/Jockey Name	Belistic Man
Final Rank	9
Fastest Section Time (Section)	0:10.69 (800m)
Top Speed [km/h] (Section)	70.4 (800m)
Race State	Finished



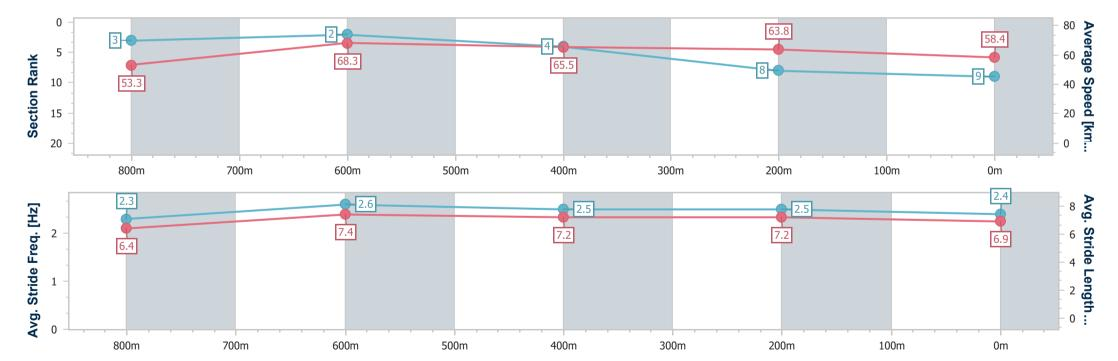
Race 2: THE BRANDING OFFICE BENCHMARK 58 Handicap - 1000m



14 June 2024 - 15:57

Track Rating: Soft 6, Weather: Fine, Rail Position: +7m 400m-W/Post; +9m Remainder

Section	Overall	800m	600m	400m	200m
Section Times	0:58.97 [9] (0:13.52)	0:45.45 [3] (0:10.69)	0:34.76 [2] (0:11.12)	0:23.64 [4] (0:11.29)	0:12.35 [8] (0:12.35)
Average Speed [km/h]	53.3	68.3	65.5	63.8	58.4
Top Speed [km/h]	70.1	70.4	67.2	65.4	62.2
Avg. Dist. to Rail [m]	6.8	3.6	2.5	2.1	2.2
Avg. Stride Freq. [Hz]	2.3	2.6	2.5	2.5	2.4
Avg. Stride Length [m]	6.4	7.4	7.2	7.2	6.9



Report Created: Fri 14 June 2024 16:20 GMT+10

[] Ranking at each section and finish

-:--- No data available at this section

NA No data available



Page 11/13



Horse/Jockey Name	Extremaarty
Final Rank	10
Fastest Section Time (Section)	0:10.92 (800m)
Top Speed [km/h] (Section)	69.4 (800m)
Race State	Finished



Race 2: THE BRANDING OFFICE BENCHMARK 58 Handicap - 1000m



14 June 2024 - 15:57

Track Rating: Soft 6, Weather: Fine, Rail Position: +7m 400m-W/Post; +9m Remainder

										5t, - 5th Homan			
Section	Overall	800m	600m	400m	200m								
Section Times	1:00.81 [10] (0:13.71)	0:47.10 [6] (0:10.92)	0:36.18 [8] (0:11.30)	0:24.88 [10] (0:11.62)	0:13.26 [11] (0:13.26)								
Average Speed [km/h]	52.7	66.7	65.0	62.1	54.3								
Top Speed [km/h]	68.8	69.4	67.0	64.9	58.5								
Avg. Dist. to Rail [m]	7.4	3.7	3.8	4.2	3.9								
Avg. Stride Freq. [Hz]	2.4	2.5	2.5	2.3	2.2								
Avg. Stride Length [m]	6.0	7.3	7.4	7.4	6.9								
5 - 6 10 - 52.7 15 - 20 -			8			10			11			10	80 Average Speed [km
800m	70	0m	600m	50	00m	400m	3001	m	200m	10	00m	0m	
2.5 2 1.5 1 0.5			7.3			7.4			2.3			6.9	8 6 4 2 2 0

400m

300m

200m

Report Created: Fri 14 June 2024 16:20 GMT+10

700m

600m

500m

[] Ranking at each section and finish

-:--- No data available at this section

800m

NA No data available

0m

Page 12/13



Horse/Jockey Name	Maltali
Final Rank	11
Fastest Section Time (Section)	0:11.06 (800m)
Top Speed [km/h] (Section)	67.2 (800m)
Race State	Finished



Race 2: THE BRANDING OFFICE BENCHMARK 58 Handicap - 1000m



14 June 2024 - 15:57

Track Rating: Soft 6, Weather: Fine, Rail Position: +7m 400m-W/Post; +9m Remainder

									i, ·om Romamaci		
Section	Overall	800m	600m	400m	200m						
Section Times	1:01.83 [11] (0:13.91)	0:47.92 [11] (0:11.06)	0:36.86 [11] (0:11.12)	0:25.74 [11] (0:11.20)	0:14.54 [10] (0:14.54)	'					
Average Speed [km/h]	51.7	65.6	64.7	64.4	49.6						
Top Speed [km/h]	66.5	67.2	66.1	66.2	60.6						
Avg. Dist. to Rail [m]	3.9	2.0	0.7	2.1	0.1						
Avg. Stride Freq. [Hz]	2.4	2.4	2.4	2.4	2.1						
vg. Stride Length [m]	6.1	7.5	7.4	7.4	6.5						
0 5 5 10 15 20 800m	70	00m	65.6 111 600m	50	00m	64.7 111 400m	300m	200m	100m	49.6 11	80 - 60 - 40 - 20 - 0
2.5 - 2.4 1.5 - 6.1 0.5 - 0			7.5]		7.4		7.4		6.5	- 8 - 6 - 4 - 2 - 0
800m	7	'00m	600m	5	500m	400m	300m	200m	100m	0m	

Report Created: Fri 14 June 2024 16:20 GMT+10

[] Ranking at each section and finish

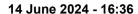
-:--- No data available at this section

NA No data available





Race 3: HEADLAND GLASS Maiden Plate - 1400m





Track Rating: Soft 6, Weather: Fine, Rail Position: +7m 400m-W/Post; +9m Remainder

Section Field		5				Overall 1:25.55 (0:13.66)	1200m 1:11.89 (0:11.19)	1000m 1:00.70 (0:11.79)	800m 0:48.91 (0:12.27)	600m 0:36.64 (0:11.89)	400m 0:24.75 (0:12.11)	Last 600m 0:36.64	
Rank	TAB	B Horse/Jockey	Barrier	Top Speed [km/h]	Fastest Section								Distance Travelled [m]
1	5	ITZA MOTZA	8	64.0	0:11.38	1:25.55 [1]	1:10.94 [11]	0:59.56 [11]	0:47.59 [11]	0:35.60 [11]	0:23.83 [11]	0:35.60	
		Cody Collis		400m	1200m	(0:14.61)	(0:11.38)	(0:11.97)	(0:11.99)	(0:11.77)	(0:11.66)		
2	7	SMOKE 'N' OAKUM	4	66.2	0:11.22	1:25.56 [2]	1:11.51 [5]	1:00.29 [4]	0:48.39 [4]	0:36.32 [4]	0:24.45 [4]	0:36.32	+3
		Damien Thornton		1200m	1200m	(0:14.05)	(0:11.22)	(0:11.90)	(0:12.07)	(0:11.87)	(0:11.80)		
3	4	DURBAN HARBOUR	1	65.9	0:11.35	1:25.90 [3]	1:11.87 [4]	1:00.52 [7]	0:48.62 [5]	0:36.54 [5]	0:24.65 [5]	0:36.54	+0
		Jake Bayliss		1200m	1200m	(0:14.03)	(0:11.35)	(0:11.90)	(0:12.08)	(0:11.89)	(0:11.99)		
4	12	MISS DYNAMO	12	64.4	0:11.38	1:25.94 [4]	1:10.99 [12]	0:59.61 [12]	0:47.78 [12]	0:35.76 [12]	0:23.99 [12]	0:35.76	+4
		Cejay Graham		400m	1200m	(0:14.95)	(0:11.38)	(0:11.83)	(0:12.02)	(0:11.77)	(0:11.52)		
5	2	SUPIDOCHARGED	6	65.3	0:11.31	1:25.99 [5]	1:11.60 [9]	1:00.29 [9]	0:48.29 [10]	0:36.30 [10]	0:24.47 [10]	0:36.30	-1
		Ron Stewart		1200m	1200m	(0:14.39)	(0:11.31)	(0:12.00)	(0:11.99)	(0:11.83)	(0:11.77)		
6	3	DUKE OF LANCASTER	7	66.0	0:11.39	1:26.04 [6]	1:11.63 [10]	1:00.24 [10]	0:48.38 [9]	0:36.40 [9]	0:24.55 [9]	0:36.40	-1
		Samantha Collett		1200m	1200m	(0:14.41)	(0:11.39)	(0:11.86)	(0:11.98)	(0:11.85)	(0:11.70)		
7	17	SUNCHELLE	13	63.4	0:11.46	1:26.20 [7]	1:11.04 [13]	0:59.58 [13]	0:47.82 [13]	0:35.89 [13]	0:24.14 [13]	0:35.89	+0
		Emily Lang		1200m	1200m	(0:15.16)	(0:11.46)	(0:11.76)	(0:11.93)	(0:11.75)	(0:11.83)		
8	6	ROTHESAY'S LAD	10	63.9	0:11.40	1:26.31 [8]	1:12.21 [7]	1:00.81 [8]	0:48.72 [8]	0:36.68 [8]	0:24.92 [8]	0:36.68	+9
		Jim Byrne		1200m	1200m	(0:14.10)	(0:11.40)	(0:12.09)	(0:12.04)	(0:11.76)	(0:11.70)		
9	19	ANACARDIUM	3	66.5	0:11.34	1:26.36 [9]	1:12.51 [3]	1:01.17 [3]	0:49.46 [3]	0:37.30 [3]	0:25.25 [3]	0:37.30	+1
		Nikita Beriman		Overall	1200m	(0:13.85)	(0:11.34)	(0:11.71)	(0:12.16)	(0:12.05)	(0:12.16)		
10	10	MISS MOOV	21	66.6	0:11.27	1:26.41 [10]	1:12.70 [2]	1:01.43 [2]	0:49.57 [2]	0:37.38 [2]	0:25.44 [2]	0:37.38	+4
		Robbie Dolan		Overall	1200m	(0:13.71)	(0:11.27)	(0:11.86)	(0:12.19)	(0:11.94)	(0:12.05)		

Scratched: Omikami (#13), Tuqiri (#8), Yonaka (#9), Helluva Soiree (#11), Chatterbox (#16), Gypsy White Socks (#21), National Interest (#1), Mr O'reilly (#15)

Report Created: Fri 14 June 2024 17:20 GMT+10 (Note: Timing is based on position data)

[] Ranking at each section and finish .:-..- No data available at this section

NA No data available

SCN Saddle cloth number
DNF Did not finish
DNT Did not track



Page 1/17



Race 3: HEADLAND GLASS Maiden Plate - 1400m



14 June 2024 - 16:36

Track Rating: Soft 6, Weather: Fine, Rail Position: +7m 400m-W/Post; +9m Remainder

Section Field						Overall 1:25.55 (0:13.66)	1200m 1:11.89 (0:11.19)	1000m 1:00.70 (0:11.79)	800m 0:48.91 (0:12.27)	600m 0:36.64 (0:11.89)	400m 0:24.75 (0:12.11)	Last 600m 0:36.64	
Rank	TAB	Horse/Jockey	Barrier	Top Speed [km/h]	Fastest Section								Distance Travelled [m]
11	20	LORD LOUISON	2	65.6	0:11.28	1:26.56 [11]	1:12.50 [6]	1:01.22 [6]	0:49.22 [6]	0:37.06 [7]	0:25.21 [7]	0:37.06	+3
		Nathan Thomas		1200m	1200m	(0:14.06)	(0:11.28)	(0:12.00)	(0:12.16)	(0:11.85)	(0:11.90)		
12	18	GOOD KARMA	19	67.1	0:11.18	1:27.00 [12]	1:12.85 [8]	1:01.67 [5]	0:49.57 [7]	0:37.60 [6]	0:25.71 [6]	0:37.60	+6
		Adin Thompson		1200m	1200m	(0:14.15)	(0:11.18)	(0:12.10)	(0:11.97)	(0:11.89)	(0:11.97)		
13	14	RICHKISS	20	66.7	0:11.19	1:28.21 [13]	1:14.55 [1]	1:03.36 [1]	0:51.57 [1]	0:39.30 [1]	0:27.41 [1]	0:39.30	+3
		Dale Smith		Overall	1200m	(0:13.66)	(0:11.19)	(0:11.79)	(0:12.27)	(0:11.89)	(0:12.67)		

Scratched: Omikami (#13), Tuqiri (#8), Yonaka (#9), Helluva Soiree (#11), Chatterbox (#16), Gypsy White Socks (#21), National Interest (#1), Mr O'reilly (#15)

Report Created: Fri 14 June 2024 17:20 GMT+10 (Note: Timing is based on position data)

[] Ranking at each section and finish:---- No data available at this sectionNo data available

SCN Saddle cloth number
DNF Did not finish
DNT Did not track





Race 3: HEADLAND GLASS Maiden Plate - 1400m



14 June 2024 - 16:36

Track Rating: Soft 6, Weather: Fine, Rail Position: +7m 400m-W/Post; +9m Remainder

Section Field		5				200m 0:12.64 (0:12.64)			Last 600m 0:36.64	
Rank	TAB	B Horse/Jockey	Barrier	Top Speed [km/h]	Fastest Section		Margin			Distance Travelled [m]
1	5	ITZA MOTZA	8	64.0	0:11.38	0:12.17 [10]	1:25.55		0:35.60	
		Cody Collis		400m	1200m	(0:12.17)				
2	7	SMOKE 'N' OAKUM	4	66.2	0:11.22	0:12.65 [1]	0.1L		0:36.32	+3
		Damien Thornton		1200m	1200m	(0:12.65)				
3	4	DURBAN HARBOUR	1	65.9	0:11.35	0:12.66 [5]	2.1L		0:36.54	+0
		Jake Bayliss		1200m	1200m	(0:12.66)				
4	12	MISS DYNAMO	12	64.4	0:11.38	0:12.47 [12]	2.3L		0:35.76	+4
		Cejay Graham		400m	1200m	(0:12.47)				
5	2	SUPIDOCHARGED	6	65.3	0:11.31	0:12.70 [9]	2.5L		0:36.30	-1
		Ron Stewart		1200m	1200m	(0:12.70)				
6	3	DUKE OF LANCASTER	7	66.0	0:11.39	0:12.85 [4]	2.7L		0:36.40	-1
		Samantha Collett		1200m	1200m	(0:12.85)				
7	17	SUNCHELLE	13	63.4	0:11.46	0:12.31 [13]	3.5L		0:35.89	+0
		Emily Lang		1200m	1200m	(0:12.31)				
8	6	ROTHESAY'S LAD	10	63.9	0:11.40	0:13.22 [3]	4L		0:36.68	+9
		Jim Byrne		1200m	1200m	(0:13.22)				
9	19	ANACARDIUM	3	66.5	0:11.34	0:13.09 [8]	4.2L		0:37.30	+1
		Nikita Beriman		Overall	1200m	(0:13.09)				
10	10	MISS MOOV	21	66.6	0:11.27	0:13.39 [2]	4.4L		0:37.38	+4
		Robbie Dolan		Overall	1200m	(0:13.39)				

Scratched: Omikami (#13), Tuqiri (#8), Yonaka (#9), Helluva Soiree (#11), Chatterbox (#16), Gypsy White Socks (#21), National Interest (#1), Mr O'reilly (#15)

Report Created: Fri 14 June 2024 17:20 GMT+10 (Note: Timing is based on position data)

[] Ranking at each section and finish .:-..- No data available at this section

NA No data available

SCN Saddle cloth number
DNF Did not finish
DNT Did not track



Page 3/17



Race 3: HEADLAND GLASS Maiden Plate - 1400m



14 June 2024 - 16:36

Track Rating: Soft 6, Weather: Fine, Rail Position: +7m 400m-W/Post; +9m Remainder

Section Field		S				200m 0:12.64 (0:12.64)			Last 600m 0:36.64	
Rank	TAB	B Horse/Jockey	Barrier	Top Speed [km/h]	Fastest Section		Margin			Distance Travelled [m]
11	20	LORD LOUISON	2	65.6	0:11.28	0:13.31 [6]	5.2L		0:37.06	+3
		Nathan Thomas		1200m	1200m	(0:13.31)				
12	18	GOOD KARMA	19	67.1	0:11.18	0:13.74 [7]	7.7L		0:37.60	+6
		Adin Thompson		1200m	1200m	(0:13.74)				
13	14	RICHKISS	20	66.7	0:11.19	0:14.74 [11]	14.7L		0:39.30	+3
		Dale Smith		Overall	1200m	(0:14.74)				

Scratched: Omikami (#13), Tuqiri (#8), Yonaka (#9), Helluva Soiree (#11), Chatterbox (#16), Gypsy White Socks (#21), National Interest (#1), Mr O'reilly (#15)

Report Created: Fri 14 June 2024 17:20 GMT+10 (Note: Timing is based on position data)

[] Ranking at each section and finish:---- No data available at this sectionNo data available

SCN Saddle cloth number
DNF Did not finish
DNT Did not track





Horse/Jockey Name Itza Motza Final Rank 1 Fastest Section Time (Section) 0:11.38 (1200m) Top Speed [km/h] (Section) 64.0 (400m) Race State Finished



400m

500m

300m

200m

Sunshine Coast QLD Professional

Race 3: HEADLAND GLASS Maiden Plate - 1400m



14 June 2024 - 16:36

Track Rating: Soft 6, Weather: Fine, Rail Position: +7m 400m-W/Post; +9m Remainder

Section	Overall	1200m	1000m	800m	600m	400m	200m						
Section Times	1:25.55 [1] (0:14.61)	1:10.94 [11] (0:11.38)	0:59.56 [11] (0:11.97)	0:47.59 [11] (0:11.99)	0:35.60 [11] (0:11.77)	0:23.83 [11] (0:11.66)	0:12.17 [10] (0:12.17)						
verage Speed [km/h]	49.4	63.1	60.6	60.6	61.0	61.7	59.1						
Top Speed [km/h]	63.1	63.7	62.2	62.3	63.4	64.0	60.0						
vg. Dist. to Rail [m]	6.8	2.7	2.1	1.4	0.5	0.5	0.4						
vg. Stride Freq. [Hz]	2.3	2.5	2.4	2.3	2.3	2.3	2.3						
/g. Stride Length [m]	6.1	7.1	7.1	7.2	7.3	7.3	7.1						
5 - 49.4 10 - 15 - 11 20 -		111		11		11		11		10		59.1	- 60 - 40 - 20 - 0
1200m	1100m	1000m	900m	800m	700m	600m	500m	400m	300m	200m	100m	0m	
2.5 - 2.3 2 - 1.5 - 6.1 1 - 0.5 -		7.1		7.1		7.2		7.3		7.3		7.1	- 8 - 6 - 4 - 2 - 0

600m

Report Created: Fri 14 June 2024 17:20 GMT+10

1100m

1000m

800m

900m

700m

[] Ranking at each section and finish

-:--- No data available at this section

1200m

NA No data available



0m

Page 5/17



Horse/Jockey Name Smoke 'N' Oakum Final Rank 2 Fastest Section Time (Section) 0:11.22 (1200m) Top Speed [km/h] (Section) 66.2 (1200m) Race State Finished



Sunshine Coast QLD Professional

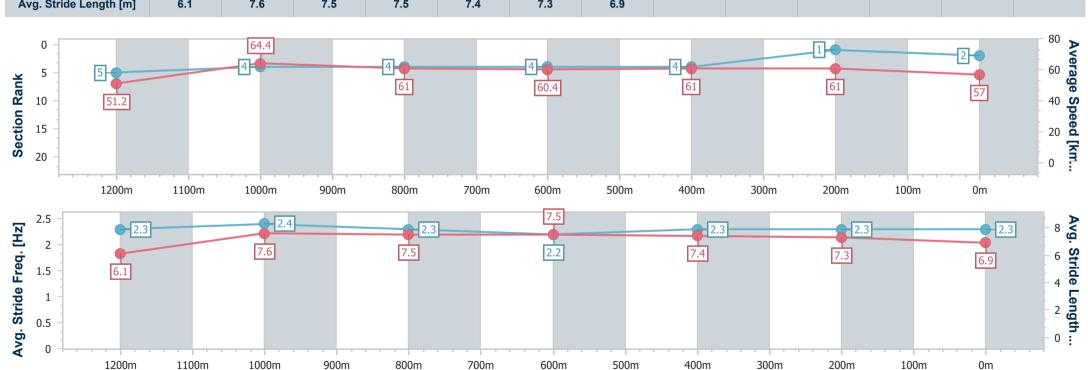
Race 3: HEADLAND GLASS Maiden Plate - 1400m



14 June 2024 - 16:36

Track Rating: Soft 6, Weather: Fine, Rail Position: +7m 400m-W/Post; +9m Remainder

;	Section	Overall	1200m	1000m	800m	600m	400m	200m	
Sec	ction Times	1:25.56 [2] (0:14.05)	1:11.51 [5] (0:11.22)	1:00.29 [4] (0:11.90)	0:48.39 [4] (0:12.07)	0:36.32 [4] (0:11.87)	0:24.45 [4] (0:11.80)	0:12.65 [1] (0:12.65)	
Average	je Speed [km/h]	51.2	64.4	61.0	60.4	61.0	61.0	57.0	
Top S	Speed [km/h]	65.6	66.2	62.7	61.4	61.8	62.4	59.5	
Avg. D	Dist. to Rail [m]	8.6	5.1	3.3	2.1	1.5	2.6	1.5	
Avg. St	tride Freq. [Hz]	2.3	2.4	2.3	2.2	2.3	2.3	2.3	
Avg. St	tride Length [m]	6.1	7.6	7.5	7.5	7.4	7.3	6.9	



Report Created: Fri 14 June 2024 17:20 GMT+10

[] Ranking at each section and finish

-:--- No data available at this section

NA No data available



Page 6/17



Horse/Jockey Name Durban Harbour Final Rank 3 Fastest Section Time (Section) Top Speed [km/h] (Section) Race State Durban Harbour 6.5.9 (1200m) Finished



Sunshine Coast QLD Professional

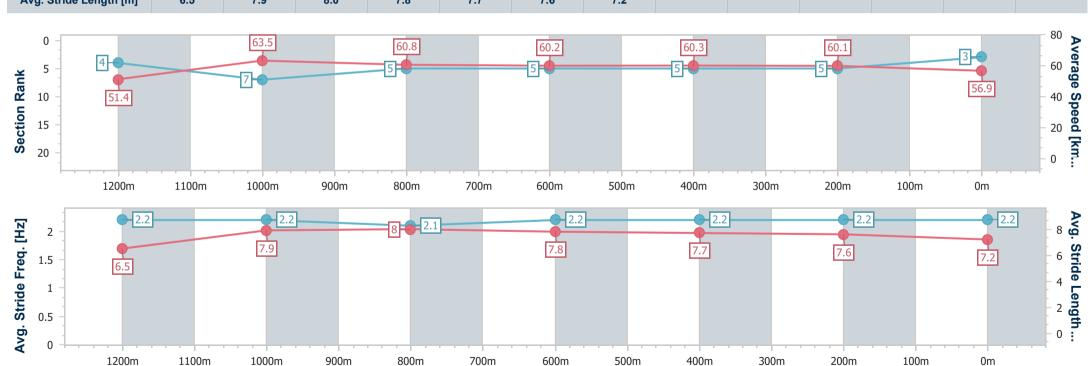
Race 3: HEADLAND GLASS Maiden Plate - 1400m



14 June 2024 - 16:36

Track Rating: Soft 6, Weather: Fine, Rail Position: +7m 400m-W/Post; +9m Remainder

Section	Overall	1200m	1000m	800m	600m	400m	200m
Section Times	1:25.90 [3] (0:14.03)	1:11.87 [4] (0:11.35)	1:00.52 [7] (0:11.90)	0:48.62 [5] (0:12.08)	0:36.54 [5] (0:11.89)	0:24.65 [5] (0:11.99)	0:12.66 [5] (0:12.66)
Average Speed [km/h]	51.4	63.5	60.8	60.2	60.3	60.1	56.9
Top Speed [km/h]	65.1	65.9	62.2	61.3	61.8	61.9	58.6
Avg. Dist. to Rail [m]	2.6	2.1	2.1	1.3	0.3	2.3	4.1
Avg. Stride Freq. [Hz]	2.2	2.2	2.1	2.2	2.2	2.2	2.2
Avg. Stride Length [m]	6.5	7.9	8.0	7.8	7.7	7.6	7.2



Report Created: Fri 14 June 2024 17:20 GMT+10

[] Ranking at each section and finish

-:--- No data available at this section

NA No data available



Page 7/17



Horse/Jockey Name	Miss Dynamo
Final Rank	4
Fastest Section Time (Section)	0:11.38 (1200m)
Top Speed [km/h] (Section)	64.4 (400m)
Race State	Finished

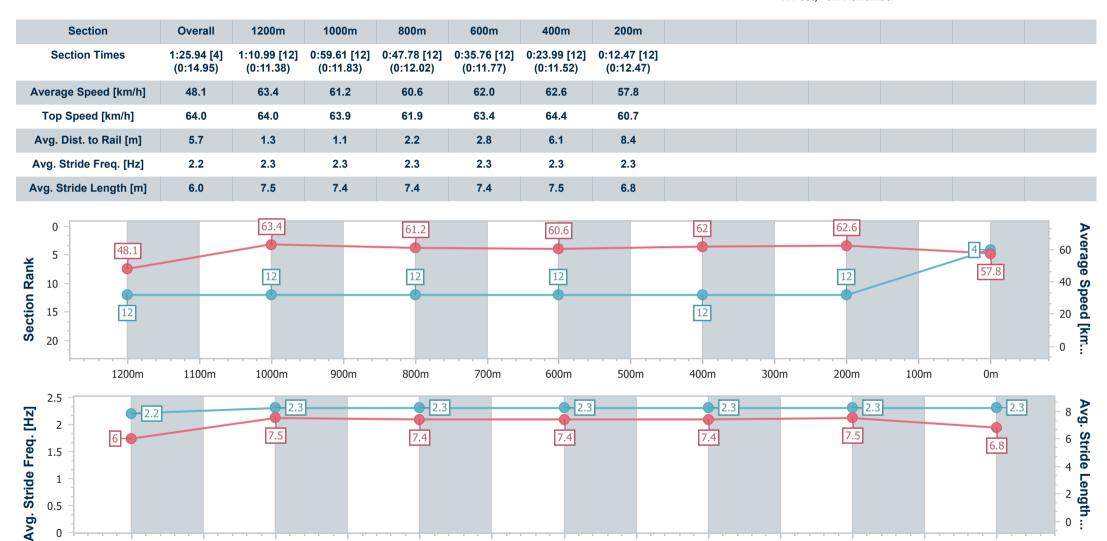


Race 3: HEADLAND GLASS Maiden Plate - 1400m



14 June 2024 - 16:36

Track Rating: Soft 6, Weather: Fine, Rail Position: +7m 400m-W/Post; +9m Remainder



600m

500m

400m

300m

200m

Report Created: Fri 14 June 2024 17:20 GMT+10

1100m

1000m

900m

800m

700m

[] Ranking at each section and finish

-:--- No data available at this section

1200m

NA No data available



0m

100m

Page 8/17



Horse/Jockey Name Final Rank 5 Fastest Section Time (Section) Top Speed [km/h] (Section) Race State Supidocharged 0:11.31 (1200m) 65.3 (1200m) Finished



Sunshine Coast QLD Professional

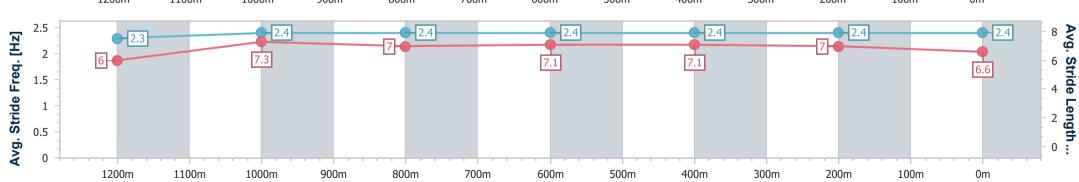
Race 3: HEADLAND GLASS Maiden Plate - 1400m



14 June 2024 - 16:36

Track Rating: Soft 6, Weather: Fine, Rail Position: +7m 400m-W/Post: +9m Remainder

									W/Pos	st; +9m Remain	ider		
Section	Overall	1200m	1000m	800m	600m	400m	200m						
Section Times	1:25.99 [5] (0:14.39)	1:11.60 [9] (0:11.31)	1:00.29 [9] (0:12.00)	0:48.29 [10] (0:11.99)	0:36.30 [10] (0:11.83)	0:24.47 [10] (0:11.77)	0:12.70 [9] (0:12.70)						
Average Speed [km/h]	50.1	63.6	60.3	60.5	60.9	61.1	56.8						
Top Speed [km/h]	65.1	65.3	61.5	62.2	62.3	62.5	61.6						
Avg. Dist. to Rail [m]	4.1	2.4	2.2	0.8	0.4	4.7	5.5						
Avg. Stride Freq. [Hz]	2.3	2.4	2.4	2.4	2.4	2.4	2.4						
Avg. Stride Length [m]	6.0	7.3	7.0	7.1	7.1	7.0	6.6						
0 - 5 - 10 - 15 - 20 -		63.6		60.3		60.5		60.9		9		56.8	- 60 - 40 - 20 - 0
1200m	1100m	1000m	900m	800m	700m	600m	500m	400m	300m	200m	100m	0m	



Report Created: Fri 14 June 2024 17:20 GMT+10

[] Ranking at each section and finish

-:--- No data available at this section

NA No data available



Page 9/17



Horse/Jockey Name Duke Of Lancaster Final Rank Fastest Section Time (Section) Top Speed [km/h] (Section) Race State Duke Of Lancaster 6 0:11.39 (1200m) Finished



Sunshine Coast QLD Professional

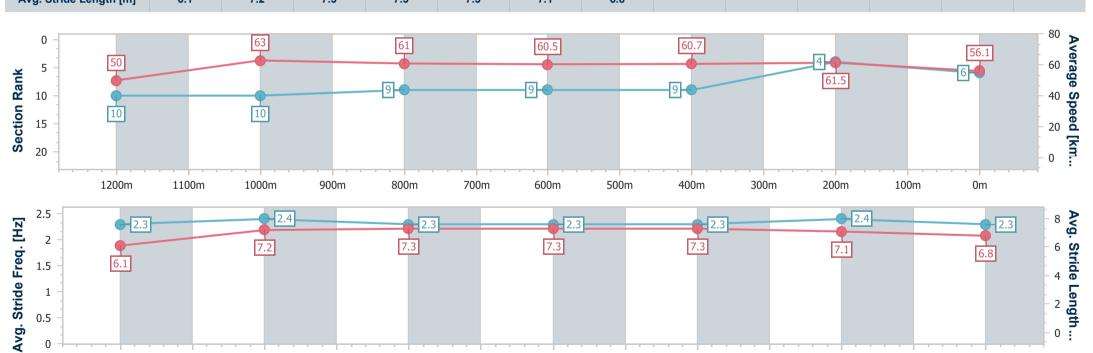
Race 3: HEADLAND GLASS Maiden Plate - 1400m



14 June 2024 - 16:36

Track Rating: Soft 6, Weather: Fine, Rail Position: +7m 400m-W/Post; +9m Remainder

Section	Overall	1200m	1000m	800m	600m	400m	200m
Section Times	1:26.04 [6] (0:14.41)	1:11.63 [10] (0:11.39)	1:00.24 [10] (0:11.86)	0:48.38 [9] (0:11.98)	0:36.40 [9] (0:11.85)	0:24.55 [9] (0:11.70)	0:12.85 [4] (0:12.85)
Average Speed [km/h]	50.0	63.0	61.0	60.5	60.7	61.5	56.1
Top Speed [km/h]	65.0	66.0	62.2	62.2	63.1	63.2	58.9
Avg. Dist. to Rail [m]	4.3	2.1	2.1	0.8	0.3	0.4	1.1
Avg. Stride Freq. [Hz]	2.3	2.4	2.3	2.3	2.3	2.4	2.3
Avg. Stride Length [m]	6.1	7.2	7.3	7.3	7.3	7.1	6.8



600m

500m

400m

300m

200m

Report Created: Fri 14 June 2024 17:20 GMT+10

1100m

1000m

900m

800m

700m

1200m

[] Ranking at each section and finish

-:--- No data available at this section

NA No data available



0m



Horse/Jockey Name Final Rank 7 Fastest Section Time (Section) Top Speed [km/h] (Section) Race State Sunchelle 7 63.4 (1200m) Finished



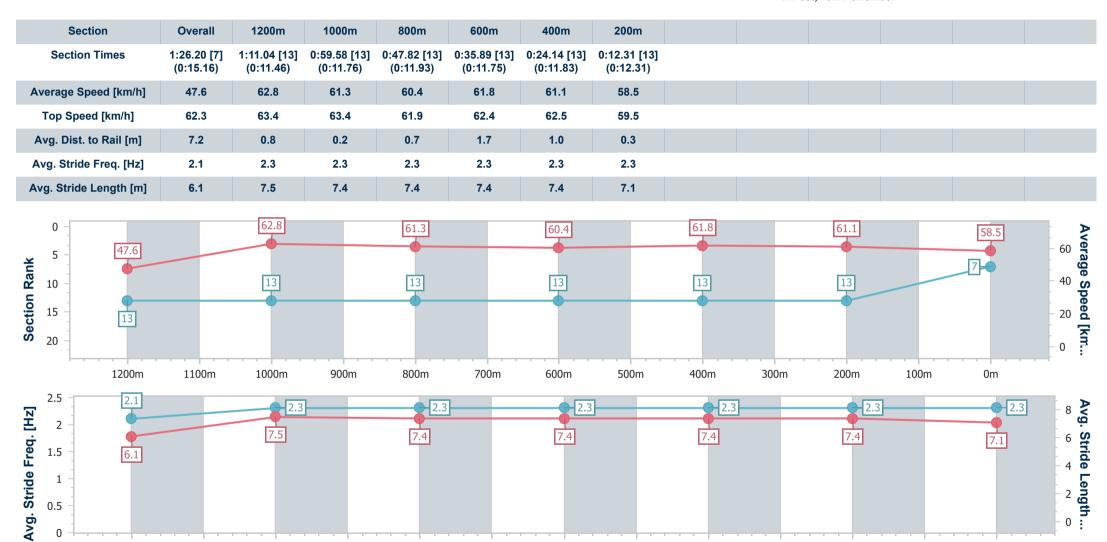
Sunshine Coast QLD Professional

Race 3: HEADLAND GLASS Maiden Plate - 1400m



14 June 2024 - 16:36

Track Rating: Soft 6, Weather: Fine, Rail Position: +7m 400m-W/Post; +9m Remainder



600m

500m

400m

300m

200m

Report Created: Fri 14 June 2024 17:20 GMT+10

1100m

1000m

900m

800m

700m

[] Ranking at each section and finish

-:--.- No data available at this section

1200m

NA No data available



0m

Page 11/17



Horse/Jockey Name Rothesay's Lad **Final Rank** 0:11.40 (1200m) **Fastest Section Time (Section)** Top Speed [km/h] (Section) 63.9 (1200m) Race State Finished



Sunshine Coast QLD Professional

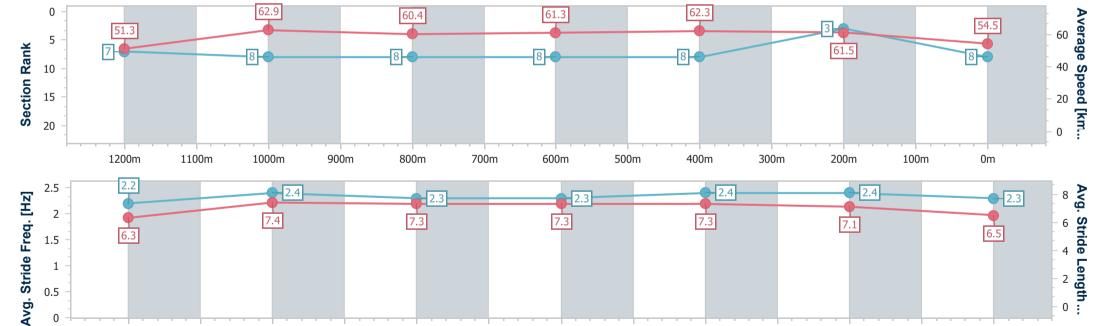
Race 3: HEADLAND GLASS Maiden Plate - 1400m



14 June 2024 - 16:36

Track Rating: Soft 6, Weather: Fine, Rail Position: +7m 400m-W/Post; +9m Remainder

Section	Overall	1200m	1000m	800m	600m	400m	200m		
Section Times	1:26.31 [8] (0:14.10)	1:12.21 [7] (0:11.40)	1:00.81 [8] (0:12.09)	0:48.72 [8] (0:12.04)	0:36.68 [8] (0:11.76)	0:24.92 [8] (0:11.70)	0:13.22 [3] (0:13.22)		
Average Speed [km/h]	51.3	62.9	60.4	61.3	62.3	61.5	54.5		
Top Speed [km/h]	63.2	63.9	61.9	63.1	63.3	63.1	59.2		
Avg. Dist. to Rail [m]	7.4	4.9	4.6	4.3	3.4	6.6	7.2		
Avg. Stride Freq. [Hz]	2.2	2.4	2.3	2.3	2.4	2.4	2.3		
Avg. Stride Length [m]	6.3	7.4	7.3	7.3	7.3	7.1	6.5		



600m

500m

400m

300m

200m

Report Created: Fri 14 June 2024 17:20 GMT+10

1100m

1000m

900m

800m

700m

[] Ranking at each section and finish

No data available at this section -0----

1200m

NA No data available

0



0m



Horse/Jockey Name Anacardium 9 **Final Rank** 0:11.34 (1200m) **Fastest Section Time (Section)** Top Speed [km/h] (Section) 66.5 (Overall) Race State Finished



Sunshine Coast QLD Professional

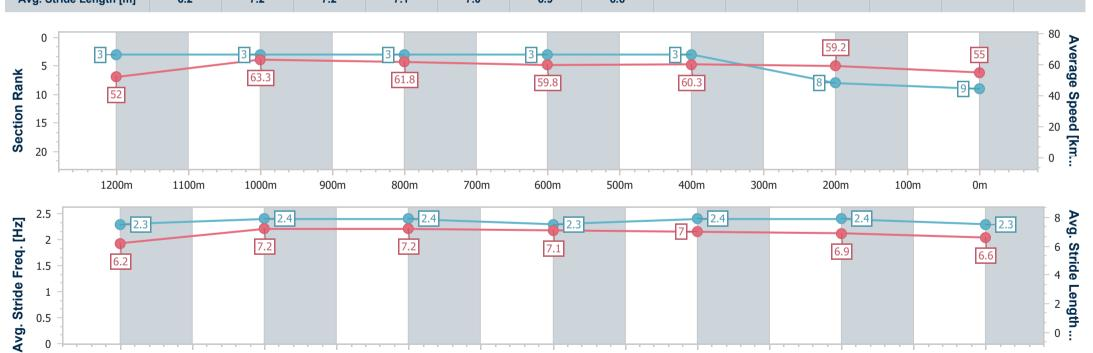
Race 3: HEADLAND GLASS Maiden Plate - 1400m



14 June 2024 - 16:36

Track Rating: Soft 6, Weather: Fine, Rail Position: +7m 400m-W/Post; +9m Remainder

Section	Overall	1200m	1000m	800m	600m	400m	200m
Section Times	1:26.36 [9] (0:13.85)	1:12.51 [3] (0:11.34)	1:01.17 [3] (0:11.71)	0:49.46 [3] (0:12.16)	0:37.30 [3] (0:12.05)	0:25.25 [3] (0:12.16)	0:13.09 [8] (0:13.09)
Average Speed [km/h]	52.0	63.3	61.8	59.8	60.3	59.2	55.0
Top Speed [km/h]	66.5	66.2	62.9	61.0	61.1	60.8	58.1
Avg. Dist. to Rail [m]	2.9	0.5	0.8	1.8	1.3	1.4	0.8
Avg. Stride Freq. [Hz]	2.3	2.4	2.4	2.3	2.4	2.4	2.3
Avg. Stride Length [m]	6.2	7.2	7.2	7.1	7.0	6.9	6.6



600m

500m

400m

300m

200m

Report Created: Fri 14 June 2024 17:20 GMT+10

1100m

1000m

900m

800m

700m

[] Ranking at each section and finish

No data available at this section -0----

1200m

NA No data available

0



0m

100m

Page 13/17



Horse/Jockey Name Miss Moov 10 **Final Rank Fastest Section Time (Section)** 0:11.27 (1200m) Top Speed [km/h] (Section) 66.6 (Overall) Race State Finished



Sunshine Coast QLD Professional

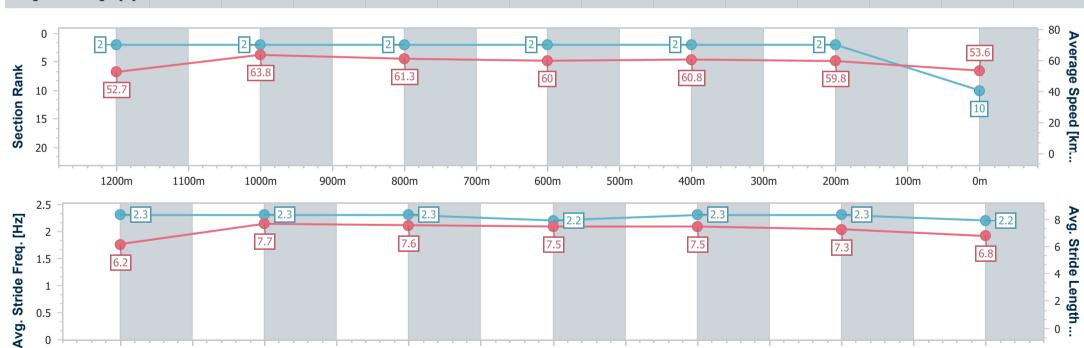
Race 3: HEADLAND GLASS Maiden Plate - 1400m



14 June 2024 - 16:36

Track Rating: Soft 6, Weather: Fine, Rail Position: +7m 400m-W/Post; +9m Remainder

Section	Overall	1200m	1000m	800m	600m	400m	200m
Section Times	1:26.41 [10] (0:13.71)	1:12.70 [2] (0:11.27)	1:01.43 [2] (0:11.86)	0:49.57 [2] (0:12.19)	0:37.38 [2] (0:11.94)	0:25.44 [2] (0:12.05)	0:13.39 [2] (0:13.39)
Average Speed [km/h]	52.7	63.8	61.3	60.0	60.8	59.8	53.6
Top Speed [km/h]	66.6	65.7	62.4	60.7	62.0	62.1	56.5
Avg. Dist. to Rail [m]	11.4	3.8	2.7	2.9	1.5	2.5	2.6
Avg. Stride Freq. [Hz]	2.3	2.3	2.3	2.2	2.3	2.3	2.2
Avg. Stride Length [m]	6.2	7.7	7.6	7.5	7.5	7.3	6.8



600m

500m

400m

300m

200m

Report Created: Fri 14 June 2024 17:20 GMT+10

1100m

1000m

900m

800m

700m

[] Ranking at each section and finish

No data available at this section -0----

1200m

NA No data available

0



0m

Page 14/17



Horse/Jockey Name Lord Louison Final Rank 11 Fastest Section Time (Section) Top Speed [km/h] (Section) Race State Lord Louison 61.28 (1200m) Finished



Sunshine Coast QLD Professional

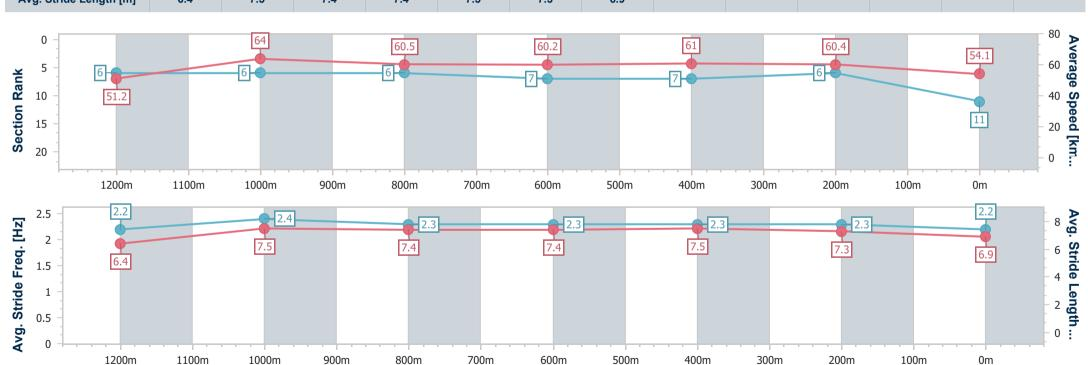
Race 3: HEADLAND GLASS Maiden Plate - 1400m



14 June 2024 - 16:36

Track Rating: Soft 6, Weather: Fine, Rail Position: +7m 400m-W/Post; +9m Remainder

Section	Overall	1200m	1000m	800m	600m	400m	200m
Section Times	1:26.56 [11] (0:14.06)	1:12.50 [6] (0:11.28)	1:01.22 [6] (0:12.00)	0:49.22 [6] (0:12.16)	0:37.06 [7] (0:11.85)	0:25.21 [7] (0:11.90)	0:13.31 [6] (0:13.31)
Average Speed [km/h]	51.2	64.0	60.5	60.2	61.0	60.4	54.1
Top Speed [km/h]	65.2	65.6	61.2	61.7	62.0	62.5	57.6
Avg. Dist. to Rail [m]	2.7	1.5	2.4	2.9	0.9	3.5	5.0
Avg. Stride Freq. [Hz]	2.2	2.4	2.3	2.3	2.3	2.3	2.2
Avg. Stride Length [m]	6.4	7.5	7.4	7.4	7.5	7.3	6.9



Report Created: Fri 14 June 2024 17:20 GMT+10

[] Ranking at each section and finish

-:--- No data available at this section

NA No data available



Page 15/17



Horse/Jockey Name Good Karma Final Rank 12 Fastest Section Time (Section) 0:11.18 (1200m) Top Speed [km/h] (Section) 67.1 (1200m) Race State Finished



Sunshine Coast QLD Professional

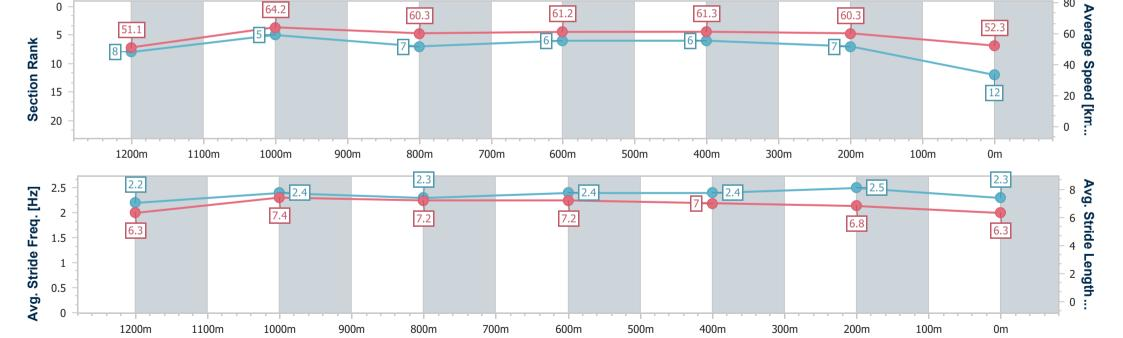
Race 3: HEADLAND GLASS Maiden Plate - 1400m



14 June 2024 - 16:36

Track Rating: Soft 6, Weather: Fine, Rail Position: +7m 400m-W/Post; +9m Remainder

Section	Overall	1200m	1000m	800m	600m	400m	200m
Section Times	1:27.00 [12] (0:14.15)	1:12.85 [8] (0:11.18)	1:01.67 [5] (0:12.10)	0:49.57 [7] (0:11.97)	0:37.60 [6] (0:11.89)	0:25.71 [6] (0:11.97)	0:13.74 [7] (0:13.74)
Average Speed [km/h]	51.1	64.2	60.3	61.2	61.3	60.3	52.3
Top Speed [km/h]	65.8	67.1	60.9	62.7	62.6	61.8	58.6
Avg. Dist. to Rail [m]	8.0	3.3	3.6	3.4	2.3	5.2	5.7
Avg. Stride Freq. [Hz]	2.2	2.4	2.3	2.4	2.4	2.5	2.3
Avg. Stride Length [m]	6.3	7.4	7.2	7.2	7.0	6.8	6.3



Report Created: Fri 14 June 2024 17:20 GMT+10

[] Ranking at each section and finish

-:--- No data available at this section

NA No data available



Page 16/17



Horse/Jockey Name Richkiss Final Rank 13 Fastest Section Time (Section) 0:11.19 (1200m) Top Speed [km/h] (Section) 66.7 (Overall) Race State Finished



Sunshine Coast QLD Professional

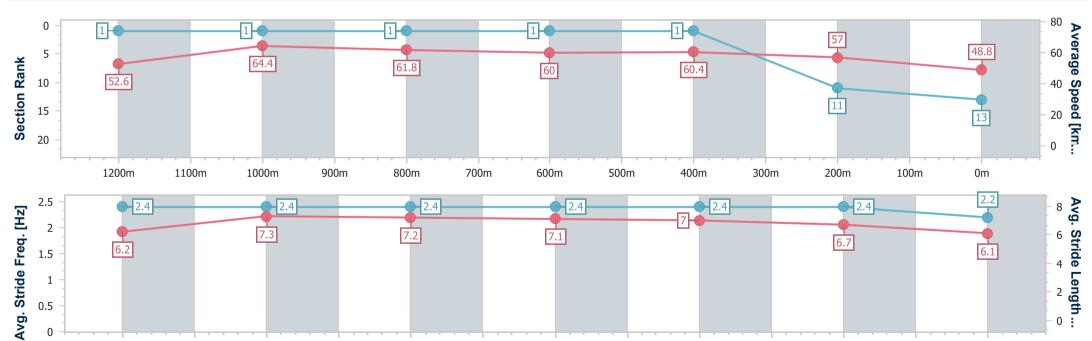
Race 3: HEADLAND GLASS Maiden Plate - 1400m



14 June 2024 - 16:36

Track Rating: Soft 6, Weather: Fine, Rail Position: +7m 400m-W/Post; +9m Remainder

Section	Overall	1200m	1000m	800m	600m	400m	200m
Section Times	1:28.21 [13] (0:13.66)	1:14.55 [1] (0:11.19)	1:03.36 [1] (0:11.79)	0:51.57 [1] (0:12.27)	0:39.30 [1] (0:11.89)	0:27.41 [1] (0:12.67)	0:14.74 [11] (0:14.74)
Average Speed [km/h]	52.6	64.4	61.8	60.0	60.4	57.0	48.8
Top Speed [km/h]	66.7	65.8	63.6	60.9	61.1	59.8	53.0
Avg. Dist. to Rail [m]	9.8	3.8	4.2	3.6	0.7	0.3	3.5
Avg. Stride Freq. [Hz]	2.4	2.4	2.4	2.4	2.4	2.4	2.2
Avg. Stride Length [m]	6.2	7.3	7.2	7.1	7.0	6.7	6.1



600m

500m

400m

300m

200m

Report Created: Fri 14 June 2024 17:20 GMT+10

1100m

1000m

900m

800m

700m

[] Ranking at each section and finish

-:--- No data available at this section

1200m

NA No data available



0m

Page 17/17



Race 4: GRAMBOWER CONCRETE CONSTRUCTIONS BENCHMARK 68 Handicap - 1400m

14 June 2024 - 17:10



Track Rating: Soft 6, Weather: Fine, Rail Position: +7m 400m-W/Post; +9m Remainder

Section Field		5				Overall 1:25.33 (0:13.93)	1200m 1:11.40 (0:11.51)	1000m 0:59.89 (0:11.75)	800m 0:48.14 (0:12.46)	600m 0:35.68 (0:11.97)	400m 0:23.71 (0:11.50)	Last 600m 0:35.68	
Rank	TAB	B Horse/Jockey	Barrier	Top Speed [km/h]	Fastest Section								Distance Travelled [m]
1	16	IMARICHGIRL	1	64.6	0:11.36	1:25.33 [1]	1:11.07 [8]	0:59.46 [7]	0:47.53 [7]	0:35.28 [7]	0:23.30 [6]	0:35.28	
		Damien Thornton		400m	400m	(0:14.26)	(0:11.61)	(0:11.93)	(0:12.25)	(0:11.98)	(0:11.36)		
2	8	NEVER GIVE UP	8	64.5	0:11.50	1:25.36 [2]	1:11.43 [1]	0:59.72 [3]	0:47.92 [3]	0:35.59 [2]	0:23.74 [1]	0:35.59	+1
		Karl Zechner		400m	400m	(0:13.93)	(0:11.71)	(0:11.80)	(0:12.33)	(0:11.85)	(0:11.50)		
3	5	COOL ENCOUNTER	4	64.8	0:11.28	1:25.37 [3]	1:11.30 [4]	0:59.57 [5]	0:47.70 [5]	0:35.41 [6]	0:23.46 [4]	0:35.41	+4
		Jake Bayliss		400m	400m	(0:14.07)	(0:11.73)	(0:11.87)	(0:12.29)	(0:11.95)	(0:11.28)		
4	7	I AM LETHAL	18	65.7	0:11.08	1:25.54 [4]	1:10.73 [13]	0:58.90 [12]	0:46.81 [12]	0:35.05 [12]	0:23.12 [11]	0:35.05	+2
		Nikita Beriman		400m	400m	(0:14.81)	(0:11.83)	(0:12.09)	(0:11.76)	(0:11.93)	(0:11.08)		
5	17	ASHFALL	10	64.2	0:11.43	1:25.68 [5]	1:11.09 [11]	0:59.37 [9]	0:47.47 [9]	0:35.48 [8]	0:23.47 [9]	0:35.48	+1
		Jim Byrne		400m	400m	(0:14.59)	(0:11.72)	(0:11.90)	(0:11.99)	(0:12.01)	(0:11.43)		
5	14	PENDING	3	65.0	0:11.38	1:25.68 [5]	1:11.43 [7]	0:59.60 [8]	0:47.55 [8]	0:35.47 [9]	0:23.48 [8]	0:35.47	+6
		Bailey Wheeler		400m	400m	(0:14.25)	(0:11.83)	(0:12.05)	(0:12.08)	(0:11.99)	(0:11.38)		
7	11	YANGARI	2	63.7	0:11.49	1:25.68 [7]	1:11.74 [2]	1:00.23 [2]	0:48.42 [2]	0:35.87 [3]	0:23.84 [3]	0:35.87	+0
		Robbie Dolan		400m	400m	(0:13.94)	(0:11.51)	(0:11.81)	(0:12.55)	(0:12.03)	(0:11.49)		
8	13	SINGER SARGENT	11	64.9	0:11.22	1:25.81 [8]	1:11.27 [10]	0:59.15 [13]	0:46.97 [13]	0:35.12 [13]	0:23.03 [13]	0:35.12	+3
		Ryan Maloney		400m	400m	(0:14.54)	(0:12.12)	(0:12.18)	(0:11.85)	(0:12.09)	(0:11.22)		
9	12	MISHANI MISSILE	6	64.2	0:11.51	1:25.82 [9]	1:11.65 [5]	0:59.95 [6]	0:48.06 [6]	0:35.90 [5]	0:23.88 [5]	0:35.90	+4
		Jackson Murphy		400m	400m	(0:14.17)	(0:11.70)	(0:11.89)	(0:12.16)	(0:12.02)	(0:11.51)		
10	9	RAGING POLE	17	64.3	0:11.34	1:25.91 [10]	1:11.16 [12]	0:59.37 [11]	0:47.46 [11]	0:35.59 [10]	0:23.65 [10]	0:35.59	+0
		Cody Collis		400m	400m	(0:14.75)	(0:11.79)	(0:11.91)	(0:11.87)	(0:11.94)	(0:11.34)		

Scratched: Hang Five (#6), Prepotent (#4), Brave Maso (#10), Rockin' Artie (#15), Kubwa (#18)

Report Created: Fri 14 June 2024 17:38 GMT+10 (Note: Timing is based on position data)

Ranking at each section and finish
No data available at this section

NA No data available

SCN Saddle cloth number
DNF Did not finish
DNT Did not track





Race 4: GRAMBOWER CONCRETE CONSTRUCTIONS BENCHMARK 68 Handicap - 1400m

SCT SUNSHINE COAST TURF CLUB

14 June 2024 - 17:10

Track Rating: Soft 6, Weather: Fine, Rail Position: +7m 400m-W/Post; +9m Remainder

Section Field		s				Overall 1:25.33 (0:13.93)	1200m 1:11.40 (0:11.51)	1000m 0:59.89 (0:11.75)	800m 0:48.14 (0:12.46)	600m 0:35.68 (0:11.97)	400m 0:23.71 (0:11.50)	Last 600m 0:35.68	
Rank	TAE	3 Horse/Jockey	Barrier	Top Speed [km/h]	Fastest Section								Distance Travelled [m]
11	2	ALLEZ ZOU	9	64.1	0:11.45	1:25.92 [11]	1:11.93 [3]	1:00.48 [1]	0:48.73 [1]	0:36.27 [1]	0:24.26 [2]	0:36.27	-4
		James Orman		1200m	1200m	(0:13.99)	(0:11.45)	(0:11.75)	(0:12.46)	(0:12.01)	(0:11.53)		
12	3	MAURICE'S MEDAD	13	64.0	0:11.41	1:25.93 [12]	1:11.53 [9]	0:59.57 [10]	0:47.52 [10]	0:35.54 [11]	0:23.46 [12]	0:35.54	+4
		Martin Harley		400m	400m	(0:14.40)	(0:11.96)	(0:12.05)	(0:11.98)	(0:12.08)	(0:11.41)		
13	1	MOONAN ME	14	64.8	0:11.43	1:25.96 [13]	1:11.78 [6]	1:00.28 [4]	0:48.51 [4]	0:36.07 [4]	0:23.88 [7]	0:36.07	+9
		Corey Sutherland		1000m	400m	(0:14.18)	(0:11.50)	(0:11.77)	(0:12.44)	(0:12.19)	(0:11.43)		

Scratched: Hang Five (#6), Prepotent (#4), Brave Maso (#10), Rockin' Artie (#15), Kubwa (#18)

Report Created: Fri 14 June 2024 17:38 GMT+10

[] Ranking at each section and finish .:-..- No data available at this section

No data available

NA

SCN Saddle cloth number
DNF Did not finish
DNT Did not track

(Note: Timing is based on position data)





Race 4: GRAMBOWER CONCRETE CONSTRUCTIONS BENCHMARK 68 Handicap - 1400m

SCT SUNSHINE COAST TURF CLUB

14 June 2024 - 17:10

Track Rating: Soft 6, Weather: Fine, Rail Position: +7m 400m-W/Post; +9m Remainder

Section Field						200m 0:12.21 (0:12.21)			Last 600m 0:35.68	
Rank	TAB	Horse/Jockey	Barrier	Top Speed [km/h]	Fastest Section		Margin			Distance Travelled [m]
1	16	IMARICHGIRL	1	64.6	0:11.36	0:11.94 [5]	1:25.33		0:35.28	
		Damien Thornton		400m	400m	(0:11.94)				
2	8	NEVER GIVE UP	8	64.5	0:11.50	0:12.24 [1]	0.2L		0:35.59	+1
		Karl Zechner		400m	400m	(0:12.24)				
3	5	COOL ENCOUNTER	4	64.8	0:11.28	0:12.18 [2]	0.3L		0:35.41	+4
		Jake Bayliss		400m	400m	(0:12.18)				
4	7	I AM LETHAL	18	65.7	0:11.08	0:12.04 [7]	1.1L		0:35.05	+2
		Nikita Beriman		400m	400m	(0:12.04)				
5	17	ASHFALL	10	64.2	0:11.43	0:12.04 [11]	1.9L		0:35.48	+1
		Jim Byrne		400m	400m	(0:12.04)				
5	14	PENDING	3	65.0	0:11.38	0:12.10 [9]	1.9L		0:35.47	+6
		Bailey Wheeler		400m	400m	(0:12.10)				
7	11	YANGARI	2	63.7	0:11.49	0:12.35 [4]	2L		0:35.87	+0
		Robbie Dolan		400m	400m	(0:12.35)				
8	13	SINGER SARGENT	11	64.9	0:11.22	0:11.81 [13]	2.8L		0:35.12	+3
		Ryan Maloney		400m	400m	(0:11.81)				
9	12	MISHANI MISSILE	6	64.2	0:11.51	0:12.37 [6]	2.9L		0:35.90	+4
		Jackson Murphy		400m	400m	(0:12.37)				
10	9	RAGING POLE	17	64.3	0:11.34	0:12.31 [10]	3.3L		0:35.59	+0
		Cody Collis		400m	400m	(0:12.31)				

Scratched: Hang Five (#6), Prepotent (#4), Brave Maso (#10), Rockin' Artie (#15), Kubwa (#18)

Report Created: Fri 14 June 2024 17:38 GMT+10 (Note: Timing is based on position data)

[] Ranking at each section and finish .:-..- No data available at this section

No data available

NA

SCN Saddle cloth number
DNF Did not finish
DNT Did not track



Page 3/17



Race 4: GRAMBOWER CONCRETE CONSTRUCTIONS BENCHMARK 68 Handicap - 1400m



14 June 2024 - 17:10

Track Rating: Soft 6, Weather: Fine, Rail Position: +7m 400m-W/Post; +9m Remainder

Section Field		s				200m 0:12.21 (0:12.21)			Last 600m 0:35.68	
Rank	TAE	3 Horse/Jockey	Barrier	Top Speed [km/h]	Fastest Section		Margin			Distance Travelled [m]
11	2	ALLEZ ZOU	9	64.1	0:11.45	0:12.73 [3]	3.4L		0:36.27	-4
		James Orman		1200m	1200m	(0:12.73)				
12	3	MAURICE'S MEDAD	13	64.0	0:11.41	0:12.05 [12]	3.5L		0:35.54	+4
		Martin Harley		400m	400m	(0:12.05)				
13	1	MOONAN ME	14	64.8	0:11.43	0:12.45 [8]	3.6L		0:36.07	+9
		Corey Sutherland		1000m	400m	(0:12.45)				

Scratched: Hang Five (#6), Prepotent (#4), Brave Maso (#10), Rockin' Artie (#15), Kubwa (#18)

Report Created: Fri 14 June 2024 17:38 GMT+10 (Note: Timing is based on position data)

[] Ranking at each section and finish:---- No data available at this sectionNo data available

SCN Saddle cloth number
DNF Did not finish
DNT Did not track





Horse/Jockey Name	lmarichgirl
Final Rank	1
Fastest Section Time (Section)	0:11.36 (400m)
Top Speed [km/h] (Section)	64.6 (400m)
Race State	Finished



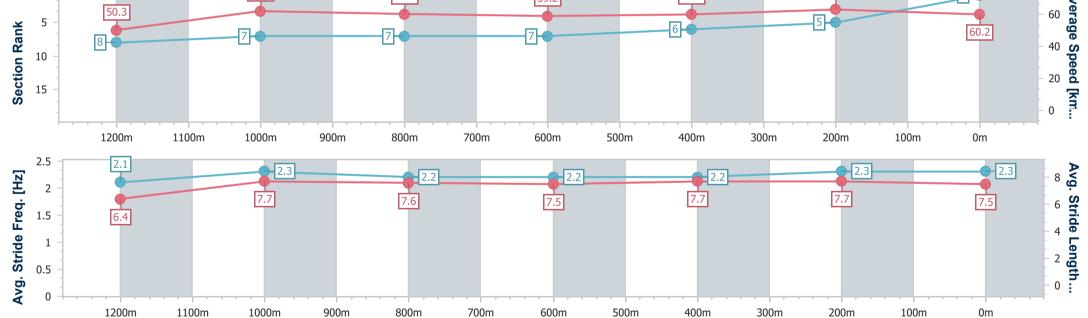
Race 4: GRAMBOWER CONCRETE CONSTRUCTIONS BENCHMARK 68 Handicap - 1400m



14 June 2024 - 17:10

Track Rating: Soft 6, Weather: Fine, Rail Position: +7m 400m-W/Post; +9m Remainder

									,		
Section	Overall	1200m	1000m	800m	600m	400m	200m				
Section Times	1:25.33 [1] (0:14.26)	1:11.07 [8] (0:11.61)	0:59.46 [7] (0:11.93)	0:47.53 [7] (0:12.25)	0:35.28 [7] (0:11.98)	0:23.30 [6] (0:11.36)	0:11.94 [5] (0:11.94)				
Average Speed [km/h]	50.3	62.3	60.5	59.2	60.2	63.3	60.2				
Top Speed [km/h]	62.7	62.6	61.6	60.6	62.0	64.6	62.5				
Avg. Dist. to Rail [m]	2.5	2.4	1.9	1.1	0.2	1.9	3.5				
Avg. Stride Freq. [Hz]	2.1	2.3	2.2	2.2	2.2	2.3	2.3				
Avg. Stride Length [m]	6.4	7.7	7.6	7.5	7.7	7.7	7.5				
0 -		62.3		60.5		59.2		60.2	63.3	1	A A



Report Created: Fri 14 June 2024 17:38 GMT+10

[] Ranking at each section and finish

-:--- No data available at this section

NA No data available



Page 5/17



Horse/Jockey Name Final Rank 2 Fastest Section Time (Section) Top Speed [km/h] (Section) Race State Never Give Up 0:11.50 (400m) 64.5 (400m) Finished



Sunshine Coast QLD Professional

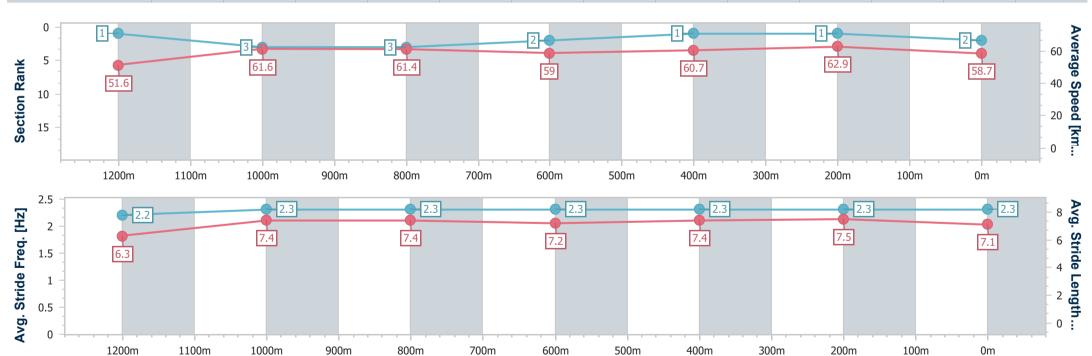
Race 4: GRAMBOWER CONCRETE CONSTRUCTIONS BENCHMARK 68 Handicap - 1400m



14 June 2024 - 17:10

Track Rating: Soft 6, Weather: Fine, Rail Position: +7m 400m-W/Post; +9m Remainder

Section	Overall	1200m	1000m	800m	600m	400m	200m
Section Times	1:25.36 [2] (0:13.93)	1:11.43 [1] (0:11.71)	0:59.72 [3] (0:11.80)	0:47.92 [3] (0:12.33)	0:35.59 [2] (0:11.85)	0:23.74 [1] (0:11.50)	0:12.24 [1] (0:12.24)
Average Speed [km/h]	51.6	61.6	61.4	59.0	60.7	62.9	58.7
Top Speed [km/h]	63.1	62.7	62.7	60.4	63.6	64.5	60.2
Avg. Dist. to Rail [m]	5.9	3.7	2.9	1.6	0.5	0.7	1.7
Avg. Stride Freq. [Hz]	2.2	2.3	2.3	2.3	2.3	2.3	2.3
Avg. Stride Length [m]	6.3	7.4	7.4	7.2	7.4	7.5	7.1



Report Created: Fri 14 June 2024 17:38 GMT+10

[] Ranking at each section and finish

-:--- No data available at this section

NA No data available



Page 6/17



Horse/Jockey Name	Cool Encounter
Final Rank	3
Fastest Section Time (Section)	0:11.28 (400m)
Top Speed [km/h] (Section)	64.8 (400m)
Race State	Finished



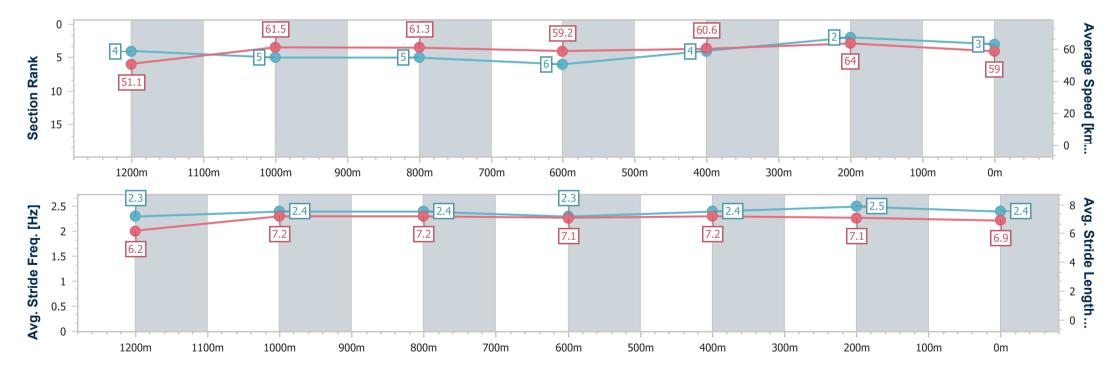
Race 4: GRAMBOWER CONCRETE CONSTRUCTIONS BENCHMARK 68 Handicap - 1400m



14 June 2024 - 17:10

Track Rating: Soft 6, Weather: Fine, Rail Position: +7m 400m-W/Post; +9m Remainder

Section	Overall	1200m	1000m	800m	600m	400m	200m
Section Times	1:25.37 [3] (0:14.07)	1:11.30 [4] (0:11.73)	0:59.57 [5] (0:11.87)	0:47.70 [5] (0:12.29)	0:35.41 [6] (0:11.95)	0:23.46 [4] (0:11.28)	0:12.18 [2] (0:12.18)
Average Speed [km/h]	51.1	61.5	61.3	59.2	60.6	64.0	59.0
Top Speed [km/h]	62.5	62.2	62.2	61.5	63.1	64.8	63.0
Avg. Dist. to Rail [m]	4.7	3.7	3.3	2.3	1.2	2.9	3.0
Avg. Stride Freq. [Hz]	2.3	2.4	2.4	2.3	2.4	2.5	2.4
Avg. Stride Length [m]	6.2	7.2	7.2	7.1	7.2	7.1	6.9



Report Created: Fri 14 June 2024 17:38 GMT+10

[] Ranking at each section and finish

-:--- No data available at this section

NA No data available



Page 7/17



Horse/Jockey Name I Am Lethal Final Rank 4 Fastest Section Time (Section) 0:11.08 (400m) Top Speed [km/h] (Section) 65.7 (400m) Race State Finished



Sunshine Coast QLD Professional

Race 4: GRAMBOWER CONCRETE CONSTRUCTIONS BENCHMARK 68 Handicap - 1400m



14 June 2024 - 17:10

Track Rating: Soft 6, Weather: Fine, Rail Position: +7m 400m-W/Post; +9m Remainder

										,			
Section	Overall	1200m	1000m	800m	600m	400m	200m						
Section Times	1:25.54 [4] (0:14.81)	1:10.73 [13] (0:11.83)	0:58.90 [12] (0:12.09)	0:46.81 [12] (0:11.76)	0:35.05 [12] (0:11.93)	0:23.12 [11] (0:11.08)	0:12.04 [7] (0:12.04)						
verage Speed [km/h]	48.8	60.8	60.0	61.6	60.4	65.1	59.7						
Top Speed [km/h]	62.6	63.1	60.7	63.0	64.6	65.7	63.2						
Avg. Dist. to Rail [m]	10.8	2.9	2.4	1.2	0.4	1.1	2.9						
vg. Stride Freq. [Hz]	2.1	2.2	2.2	2.2	2.1	2.3	2.2						
vg. Stride Length [m]	6.4	7.7	7.7	7.8	7.8	8.0	7.6						
0 5 10 15		12		12		12		111		7		59.7	80 Average opeed [km
1200m	1100m	1000m	900m	800m	700m	600m	500m	400m	300m	200m	100m	0m	
2.5 2 1.5 1.5 0.5		7.7		7.7		7.8		7.8		8 2.3		7.6	8 6 4 Length

600m

500m

400m

300m

200m

Report Created: Fri 14 June 2024 17:38 GMT+10

1100m

1000m

900m

800m

700m

[] Ranking at each section and finish

-:--- No data available at this section

1200m

NA No data available



0m



15

Horse/Jockey Name	Pending						
Final Rank	5						
Fastest Section Time (Section)	0:11.38 (400m)						
Top Speed [km/h] (Section)	65.0 (400m)						
Race State	Finished						



Sunshine Coast QLD Professional

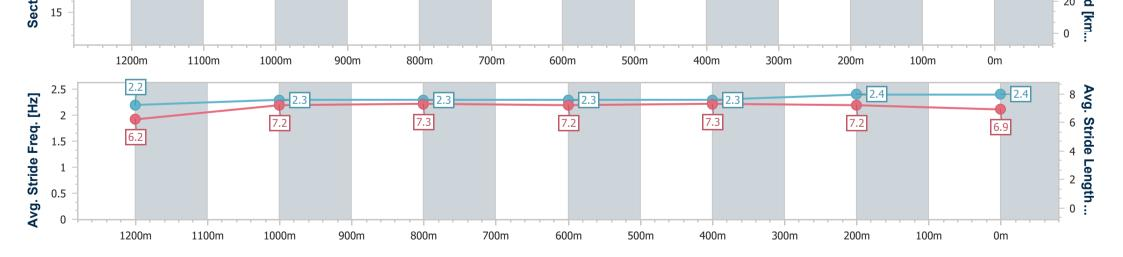
Race 4: GRAMBOWER CONCRETE CONSTRUCTIONS BENCHMARK 68 Handicap - 1400m



14 June 2024 - 17:10

Track Rating: Soft 6, Weather: Fine, Rail Position: +7m 400m-

								W/Post; +9m Remainder
Section	Overall	1200m	1000m	800m	600m	400m	200m	
Section Times	1:25.68 [5] (0:14.25)	1:11.43 [7] (0:11.83)	0:59.60 [8] (0:12.05)	0:47.55 [8] (0:12.08)	0:35.47 [9] (0:11.99)	0:23.48 [8] (0:11.38)	0:12.10 [9] (0:12.10)	
Average Speed [km/h]	50.5	60.8	60.5	60.5	60.8	63.1	59.6	
Top Speed [km/h]	62.2	62.2	61.1	62.7	64.7	65.0	62.7	
Avg. Dist. to Rail [m]	4.0	3.3	3.1	3.1	1.5	5.1	8.6	
Avg. Stride Freq. [Hz]	2.2	2.3	2.3	2.3	2.3	2.4	2.4	
Avg. Stride Length [m]	6.2	7.2	7.3	7.2	7.3	7.2	6.9	
0 - 50.5 7 - 7 - 7 - 7 - 7 - 7 - 7 - 7 - 7 - 7 -		60.8		60.5		9		60.8 60.8 59.6 40 00



Report Created: Fri 14 June 2024 17:38 GMT+10

[] Ranking at each section and finish

No data available at this section -:----

No data available NA



Page 9/17



Horse/Jockey Name Ashfall Final Rank 5 Fastest Section Time (Section) 0:11.43 (400m) Top Speed [km/h] (Section) 64.2 (400m) Race State Finished



Sunshine Coast QLD Professional

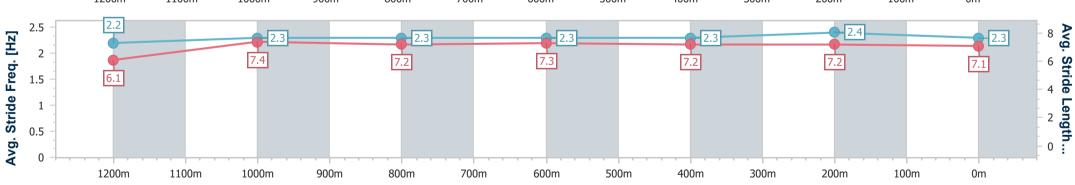
Race 4: GRAMBOWER CONCRETE CONSTRUCTIONS BENCHMARK 68 Handicap - 1400m



14 June 2024 - 17:10

Track Rating: Soft 6, Weather: Fine, Rail Position: +7m 400m-W/Post; +9m Remainder

									W/Po	st; +9m Remair	ider		
Section	Overall	1200m	1000m	800m	600m	400m	200m						
Section Times	1:25.68 [5] (0:14.59)	1:11.09 [11] (0:11.72)	0:59.37 [9] (0:11.90)	0:47.47 [9] (0:11.99)	0:35.48 [8] (0:12.01)	0:23.47 [9] (0:11.43)	0:12.04 [11] (0:12.04)						
Average Speed [km/h]	49.3	61.6	60.6	60.5	60.1	62.8	59.9						
Top Speed [km/h]	62.6	62.5	61.3	62.1	63.9	64.2	61.7						
Avg. Dist. to Rail [m]	5.7	2.6	1.6	0.8	0.5	2.7	3.9						
Avg. Stride Freq. [Hz]	2.2	2.3	2.3	2.3	2.3	2.4	2.3						
Avg. Stride Length [m]	6.1	7.4	7.2	7.3	7.2	7.2	7.1						
0 - 49.3 5 - 10 - 11		61.6		60.6		60.5		9		62.8		59.9	Average Speed [km
1200m	1100m	1000m	900m	800m	700m	600m	500m	400m	300m	200m	100m	0m	



Report Created: Fri 14 June 2024 17:38 GMT+10

[] Ranking at each section and finish

-:--- No data available at this section

NA No data available





Horse/Jockey Name	Yangari
Final Rank	7
Fastest Section Time (Section)	0:11.49 (400m)
Top Speed [km/h] (Section)	63.7 (400m)
Race State	Finished



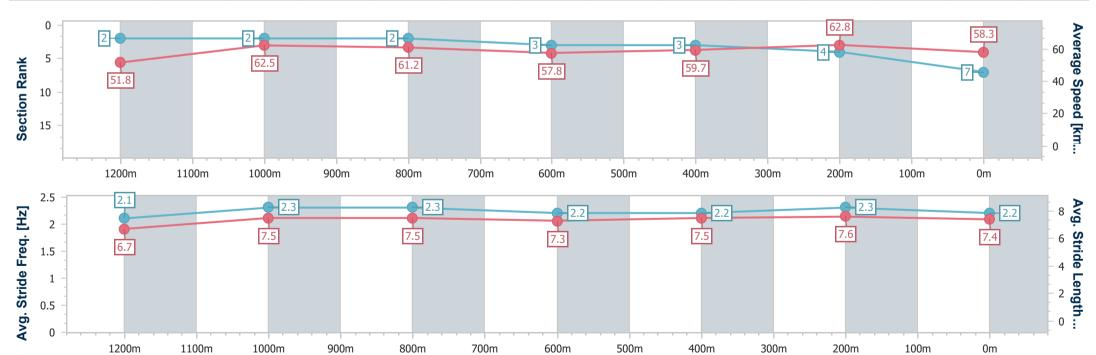
Race 4: GRAMBOWER CONCRETE CONSTRUCTIONS BENCHMARK 68 Handicap - 1400m



14 June 2024 - 17:10

Track Rating: Soft 6, Weather: Fine, Rail Position: +7m 400m-W/Post; +9m Remainder

Section	Overall	1200m	1000m	800m	600m	400m	200m
Section Times	1:25.68 [7] (0:13.94)	1:11.74 [2] (0:11.51)	1:00.23 [2] (0:11.81)	0:48.42 [2] (0:12.55)	0:35.87 [3] (0:12.03)	0:23.84 [3] (0:11.49)	0:12.35 [4] (0:12.35)
Average Speed [km/h]	51.8	62.5	61.2	57.8	59.7	62.8	58.3
Top Speed [km/h]	62.6	63.0	62.7	59.3	61.7	63.7	60.5
Avg. Dist. to Rail [m]	2.9	2.2	1.9	1.2	0.2	0.5	2.0
Avg. Stride Freq. [Hz]	2.1	2.3	2.3	2.2	2.2	2.3	2.2
Avg. Stride Length [m]	6.7	7.5	7.5	7.3	7.5	7.6	7.4



Report Created: Fri 14 June 2024 17:38 GMT+10

[] Ranking at each section and finish

-:--- No data available at this section

NA No data available



Page 11/17



Horse/Jockey Name	Singer Sargent
Final Rank	8
Fastest Section Time (Section)	0:11.22 (400m)
Top Speed [km/h] (Section)	64.9 (400m)
Race State	Finished



500m

400m

300m

200m

Sunshine Coast QLD Professional

Race 4: GRAMBOWER CONCRETE CONSTRUCTIONS BENCHMARK 68 Handicap - 1400m



14 June 2024 - 17:10

Track Rating: Soft 6, Weather: Fine, Rail Position: +7m 400m-W/Post; +9m Remainder

										.,			
Section	Overall	1200m	1000m	800m	600m	400m	200m						
Section Times	1:25.81 [8] (0:14.54)	1:11.27 [10] (0:12.12)	0:59.15 [13] (0:12.18)	0:46.97 [13] (0:11.85)	0:35.12 [13] (0:12.09)	0:23.03 [13] (0:11.22)	0:11.81 [13] (0:11.81)						
verage Speed [km/h]	49.7	59.4	59.6	61.4	59.6	64.4	60.9						
Top Speed [km/h]	61.4	61.3	60.7	62.5	63.7	64.9	63.3						
Avg. Dist. to Rail [m]	7.5	3.9	3.5	1.6	0.5	0.7	2.5						
Avg. Stride Freq. [Hz]	2.2	2.2	2.2	2.2	2.2	2.3	2.2						
vg. Stride Length [m]	6.3	7.5	7.6	7.6	7.7	7.7	7.5						
0 5 10 15		59.4		59.6		13		59.6		13		60.9	- 40 co
1200m 2.5 2 1.5 6.3 1 0.5	1100m	1000m	900m	800m	700m	600m	500m	400m	300m	200m 2.3 7.7	100m	0m 2.2 7.5	8 8 6 4 Length

600m

Report Created: Fri 14 June 2024 17:38 GMT+10

1100m

1000m

900m

800m

700m

[] Ranking at each section and finish

-:--- No data available at this section

1200m

NA No data available



0m



Horse/Jockey Name	Mishani Missile
Final Rank	9
Fastest Section Time (Section)	0:11.51 (400m)
Top Speed [km/h] (Section)	64.2 (400m)
Race State	Finished



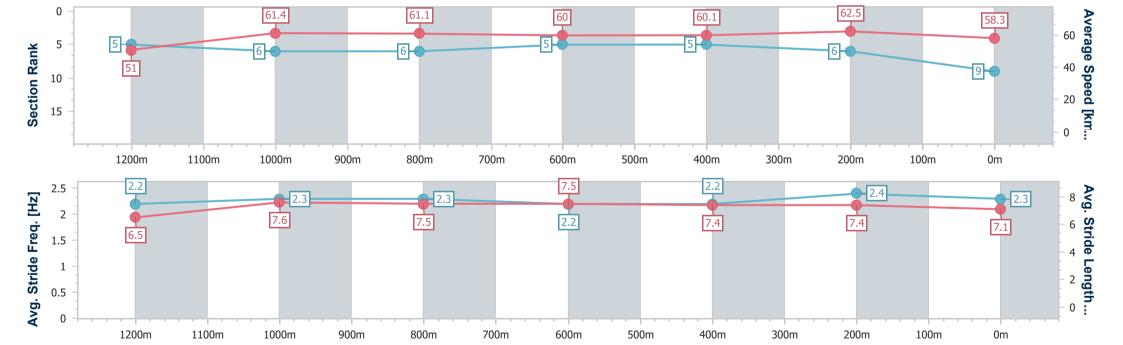
Race 4: GRAMBOWER CONCRETE CONSTRUCTIONS BENCHMARK 68 Handicap - 1400m



14 June 2024 - 17:10

Track Rating: Soft 6, Weather: Fine, Rail Position: +7m 400m-W/Post; +9m Remainder

Section	Overall	1200m	1000m	800m	600m	400m	200m
Section Times	1:25.82 [9] (0:14.17)	1:11.65 [5] (0:11.70)	0:59.95 [6] (0:11.89)	0:48.06 [6] (0:12.16)	0:35.90 [5] (0:12.02)	0:23.88 [5] (0:11.51)	0:12.37 [6] (0:12.37)
Average Speed [km/h]	51.0	61.4	61.1	60.0	60.1	62.5	58.3
Top Speed [km/h]	62.2	61.8	61.8	61.1	63.4	64.2	60.9
Avg. Dist. to Rail [m]	5.4	4.1	3.5	1.8	1.0	3.8	5.3
Avg. Stride Freq. [Hz]	2.2	2.3	2.3	2.2	2.2	2.4	2.3
Avg. Stride Length [m]	6.5	7.6	7.5	7.5	7.4	7.4	7.1



Report Created: Fri 14 June 2024 17:38 GMT+10

[] Ranking at each section and finish

-:--- No data available at this section

NA No data available



Page 13/17



Horse/Jockey Name	Raging Pole
Final Rank	10
Fastest Section Time (Section)	0:11.34 (400m)
Top Speed [km/h] (Section)	64.3 (400m)
Race State	Finished



Race 4: GRAMBOWER CONCRETE CONSTRUCTIONS BENCHMARK 68 Handicap - 1400m



14 June 2024 - 17:10

Track Rating: Soft 6, Weather: Fine, Rail Position: +7m 400m-W/Post; +9m Remainder

Section	Overall	1200m	1000m	800m	600m	400m	200m						
Section Times	1:25.91 [10] (0:14.75)	1:11.16 [12] (0:11.79)	0:59.37 [11] (0:11.91)	0:47.46 [11] (0:11.87)	0:35.59 [10] (0:11.94)	0:23.65 [10] (0:11.34)	0:12.31 [10] (0:12.31)						
verage Speed [km/h]	49.0	60.9	60.8	61.0	60.3	63.6	58.5						
Top Speed [km/h]	62.4	63.2	61.0	62.2	62.7	64.3	61.8						
Avg. Dist. to Rail [m]	9.2	2.0	1.8	1.0	0.3	0.1	0.9						
vg. Stride Freq. [Hz]	2.1	2.3	2.3	2.3	2.3	2.3	2.2						
vg. Stride Length [m]	6.2	7.3	7.4	7.3	7.4	7.5	7.3						
5 - 49 10 - 12 15 -		60.9		60.8		10		10		10		58.5	- 60 - 40 - 20 - 0
1200m	1100m	1000m	900m	800m	700m	600m	500m	400m	300m	200m	100m	0m	
2.5 2 - 1.5 - 1 - 0.5 -		7.3		7.4		7.3		7.4		7.5		7.3	- 8 - 6 - 4 - 2

600m

500m

400m

300m

200m

Report Created: Fri 14 June 2024 17:38 GMT+10

1100m

1000m

900m

800m

700m

[] Ranking at each section and finish

-:--- No data available at this section

1200m

NA No data available



0m



Horse/Jockey Name Allez Zou Final Rank 11 Fastest Section Time (Section) Top Speed [km/h] (Section) Race State Allez Zou 61.1.45 (1200m) Finished



Sunshine Coast QLD Professional

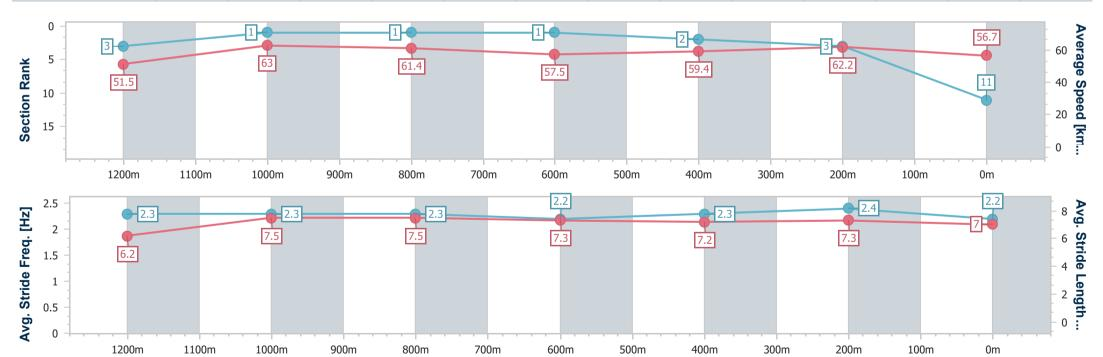
Race 4: GRAMBOWER CONCRETE CONSTRUCTIONS BENCHMARK 68 Handicap - 1400m



14 June 2024 - 17:10

Track Rating: Soft 6, Weather: Fine, Rail Position: +7m 400m-W/Post; +9m Remainder

Section	Overall	1200m	1000m	800m	600m	400m	200m
Section Times	1:25.92 [11] (0:13.99)	1:11.93 [3] (0:11.45)	1:00.48 [1] (0:11.75)	0:48.73 [1] (0:12.46)	0:36.27 [1] (0:12.01)	0:24.26 [2] (0:11.53)	0:12.73 [3] (0:12.73)
Average Speed [km/h]	51.5	63.0	61.4	57.5	59.4	62.2	56.7
Top Speed [km/h]	62.6	64.1	63.8	58.5	62.1	64.0	60.2
Avg. Dist. to Rail [m]	7.0	4.5	2.2	0.9	1.9	1.1	0.5
Avg. Stride Freq. [Hz]	2.3	2.3	2.3	2.2	2.3	2.4	2.2
Avg. Stride Length [m]	6.2	7.5	7.5	7.3	7.2	7.3	7.0



Report Created: Fri 14 June 2024 17:38 GMT+10

[] Ranking at each section and finish

-:--- No data available at this section

NA No data available



Page 15/17



Horse/Jockey Name	Maurice's Medad
Final Rank	12
Fastest Section Time (Section)	0:11.41 (400m)
Top Speed [km/h] (Section)	64.0 (400m)
Race State	Finished



500m

400m

300m

200m

Sunshine Coast QLD Professional

Race 4: GRAMBOWER CONCRETE CONSTRUCTIONS BENCHMARK 68 Handicap - 1400m



14 June 2024 - 17:10

Track Rating: Soft 6, Weather: Fine, Rail Position: +7m 400m-W/Post; +9m Remainder

									***** 0.	st, · om rtomame			
Section	Overall	1200m	1000m	800m	600m	400m	200m						
Section Times	1:25.93 [12] (0:14.40)	1:11.53 [9] (0:11.96)	0:59.57 [10] (0:12.05)	0:47.52 [10] (0:11.98)	0:35.54 [11] (0:12.08)	0:23.46 [12] (0:11.41)	0:12.05 [12] (0:12.05)						
Average Speed [km/h]	50.1	60.4	60.2	60.8	59.8	63.3	59.6						
Top Speed [km/h]	60.9	61.9	60.7	62.3	63.4	64.0	62.0						
Avg. Dist. to Rail [m]	9.4	3.9	2.8	2.2	0.9	2.4	4.9						
Avg. Stride Freq. [Hz]	2.1	2.2	2.2	2.2	2.2	2.3	2.2						
Avg. Stride Length [m]	6.6	7.6	7.5	7.6	7.6	7.8	7.5						
5 - 50.1		10		10		60.8		59.8		12		59.6	- 60 - 40 - 20 - 0
1200m	1100m	1000m	900m	800m	700m	600m	500m	400m	300m	200m	100m	0m	
2.5 2 1.5 6.6 1		7.6		7.5		7.6		7.6		7.8		7.5	- 8 - 6 - 4 - 2

600m

Report Created: Fri 14 June 2024 17:38 GMT+10

1100m

1000m

900m

800m

700m

[] Ranking at each section and finish

-:--- No data available at this section

1200m

NA No data available



0m



Horse/Jockey Name	Moonan Me
Final Rank	13
Fastest Section Time (Section)	0:11.43 (400m)
Top Speed [km/h] (Section)	64.8 (1000m)
Race State	Finished



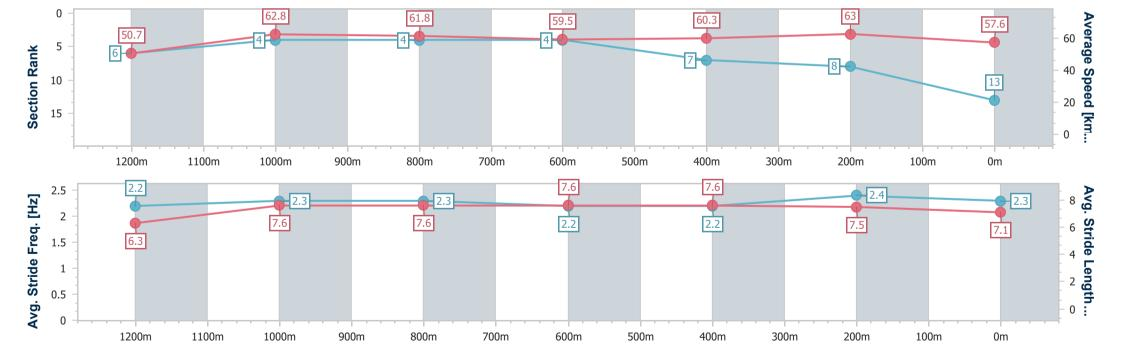
Race 4: GRAMBOWER CONCRETE CONSTRUCTIONS BENCHMARK 68 Handicap - 1400m



14 June 2024 - 17:10

Track Rating: Soft 6, Weather: Fine, Rail Position: +7m 400m-W/Post; +9m Remainder

Section	Overall	1200m	1000m	800m	600m	400m	200m
Section Times	1:25.96 [13] (0:14.18)	1:11.78 [6] (0:11.50)	1:00.28 [4] (0:11.77)	0:48.51 [4] (0:12.44)	0:36.07 [4] (0:12.19)	0:23.88 [7] (0:11.43)	0:12.45 [8] (0:12.45)
Average Speed [km/h]	50.7	62.8	61.8	59.5	60.3	63.0	57.6
Top Speed [km/h]	63.9	63.9	64.8	61.0	62.3	63.6	62.3
Avg. Dist. to Rail [m]	10.3	5.6	4.2	4.6	3.6	5.1	5.4
Avg. Stride Freq. [Hz]	2.2	2.3	2.3	2.2	2.2	2.4	2.3
Avg. Stride Length [m]	6.3	7.6	7.6	7.6	7.6	7.5	7.1



Report Created: Fri 14 June 2024 17:38 GMT+10

[] Ranking at each section and finish

-:--- No data available at this section

NA No data available



Page 17/17



Race 5: ALLCHIN AIRCONDITIONING & REFRIGERATION BENCHMARK 58 Handicap - 1300m

14 June 2024 - 17:50



Track Rating: Soft 6, Weather: Fine, Rail Position: +7m 400m-W/Post; +9m Remainder

Section Field		5				Overall 1:18.84 (0:07.97)	1200m 1:10.87 (0:11.21)	1000m 0:59.66 (0:11.78)	800m 0:47.88 (0:12.00)	600m 0:35.88 (0:11.70)	400m 0:24.18 (0:11.68)	Last 600m 0:35.88	
Rank	TAB	B Horse/Jockey	Barrier	Top Speed [km/h]	Fastest Section								Distance Travelled [m]
1	11	VONZITHER	4	65.5	0:08.08	1:18.84 [1]	1:10.76 [4]	0:59.53 [3]	0:47.53 [4]	0:35.38 [4]	0:23.86 [3]	0:35.38	
		Karl Zechner		1200m	Overall	(80.80:0)	(0:11.23)	(0:12.00)	(0:12.15)	(0:11.52)	(0:11.45)		
2	16	NEW MAHER	3	64.8	0:08.09	1:18.92 [2]	1:10.83 [6]	0:59.45 [4]	0:47.49 [5]	0:35.36 [6]	0:23.71 [5]	0:35.36	+1
		Nozi Tomizawa		1200m	Overall	(0:08.09)	(0:11.38)	(0:11.96)	(0:12.13)	(0:11.65)	(0:11.47)		
3	10	HALLSIDE MARTINI	15	65.3	0:08.55	1:18.95 [3]	1:10.40 [10]	0:58.94 [10]	0:47.01 [10]	0:35.04 [10]	0:23.36 [10]	0:35.04	+4
		Corey Sutherland		400m	Overall	(0:08.55)	(0:11.46)	(0:11.93)	(0:11.97)	(0:11.68)	(0:11.18)		
4	2	ROCKIN' ARTIE	1	65.3	0:08.09	1:19.06 [4]	1:10.97 [5]	0:59.56 [5]	0:47.52 [6]	0:35.47 [7]	0:23.84 [6]	0:35.47	+1
		Bailey Wheeler		400m	Overall	(0:08.09)	(0:11.41)	(0:12.04)	(0:12.05)	(0:11.63)	(0:11.41)		
5	15	SMART AS SMART	2	64.8	0:08.33	1:19.10 [5]	1:10.77 [7]	0:59.35 [8]	0:47.29 [9]	0:35.29 [9]	0:23.67 [8]	0:35.29	-1
		Damien Thornton		400m	Overall	(0:08.33)	(0:11.42)	(0:12.06)	(0:12.00)	(0:11.62)	(0:11.29)		
6	6	RELEASE LE MISSILE	8	65.3	0:08.38	1:19.16 [6]	1:10.78 [9]	0:59.45 [7]	0:47.55 [8]	0:35.38 [8]	0:23.72 [9]	0:35.38	+4
		Cody Collis		1200m	Overall	(0:08.38)	(0:11.33)	(0:11.90)	(0:12.17)	(0:11.66)	(0:11.34)		
7	17	REPHRASE	13	64.8	0:08.66	1:19.26 [7]	1:10.60 [11]	0:59.20 [11]	0:47.11 [11]	0:35.09 [11]	0:23.43 [11]	0:35.09	+2
		Robbie Dolan		400m	Overall	(0:08.66)	(0:11.40)	(0:12.09)	(0:12.02)	(0:11.66)	(0:11.27)		
8	7	WHISKEY AND BEER	21	63.9	0:08.03	1:19.41 [8]	1:11.38 [2]	0:59.80 [6]	0:48.23 [2]	0:36.45 [1]	0:24.75 [1]	0:36.45	+4
		Micheal Hellyer		1000m	Overall	(0:08.03)	(0:11.58)	(0:11.57)	(0:11.78)	(0:11.70)	(0:11.69)		
9	9	REIGN OF POWER	20	66.0	0:07.97	1:19.41 [9]	1:11.44 [1]	1:00.23 [1]	0:48.45 [1]	0:36.38 [2]	0:24.74 [2]	0:36.38	+1
		Jake Bayliss		1200m	Overall	(0:07.97)	(0:11.21)	(0:11.78)	(0:12.07)	(0:11.64)	(0:11.67)		
10	5	PRIVATE TENDER	11	65.7	0:08.06	1:19.69 [10]	1:11.63 [3]	1:00.46 [2]	0:48.45 [3]	0:36.39 [3]	0:24.67 [4]	0:36.39	+2
		Jag Guthmann-Chester		1200m	Overall	(0:08.06)	(0:11.17)	(0:12.01)	(0:12.06)	(0:11.72)	(0:11.68)		

Scratched: General Barca (#4), Impact Star (#21), Power Flash (#13), Storm Force Ten (#20), Ashfall (#3), Outwitted (#8), Echo Hunter (#12), Final Selection (#18), Zouthur (#19)

Report Created: Fri 14 June 2024 18:37 GMT+10 (Note: Timing is based on position data)

[] Ranking at each section and finish .:-..- No data available at this section

NA No data available

SCN Saddle cloth number
DNF Did not finish
DNT Did not track



Page 1/16



Race 5: ALLCHIN AIRCONDITIONING & REFRIGERATION BENCHMARK 58 Handicap - 1300m

SCT SUNSHINE COAST TURF CLUB

14 June 2024 - 17:50

Track Rating: Soft 6, Weather: Fine, Rail Position: +7m 400m-W/Post; +9m Remainder

	ectio ield T	n imes					Overall 1:18.84 (0:07.97)	1200m 1:10.87 (0:11.21)	1000m 0:59.66 (0:11.78)	800m 0:47.88 (0:12.00)	600m 0:35.88 (0:11.70)	400m 0:24.18 (0:11.68)	Last 600m 0:35.88	
R	ank	TAB	Horse/Jockey	Barrier	Top Speed [km/h]	Fastest Section								Distance Travelled [m]
	11	1	KNIGHT BATCHELOR	9	63.7	0:08.34	1:19.94 [11]	1:11.60 [8]	1:00.06 [9]	0:48.35 [7]	0:36.41 [5]	0:24.68 [7]	0:36.41	+7
			Cejay Graham		1200m	Overall	(0:08.34)	(0:11.54)	(0:11.71)	(0:11.94)	(0:11.73)	(0:11.89)		
	12	14	EPICURIOUS	7	65.2	0:09.01	1:20.00 [12]	1:10.99 [12]	0:59.66 [12]	0:47.73 [12]	0:35.83 [12]	0:24.13 [12]	0:35.83	+3
			Nathan Thomas		1200m	Overall	(0:09.01)	(0:11.33)	(0:11.93)	(0:11.90)	(0:11.70)	(0:11.66)		

Scratched: General Barca (#4), Impact Star (#21), Power Flash (#13), Storm Force Ten (#20), Ashfall (#3), Outwitted (#8), Echo Hunter (#12), Final Selection (#18), Zouthur (#19)

Report Created: Fri 14 June 2024 18:37 GMT+10 (Note: Timing is based on position data)

[] Ranking at each section and finish:---- No data available at this sectionNo data available

SCN Saddle cloth number
DNF Did not finish
DNT Did not track





Race 5: ALLCHIN AIRCONDITIONING & REFRIGERATION BENCHMARK 58 Handicap - 1300m

SCT SUNSHINE COAST TURF CLUB

14 June 2024 - 17:50

Track Rating: Soft 6, Weather: Fine, Rail Position: +7m 400m-W/Post; +9m Remainder

Sectio Field 1		;				200m 0:12.50 (0:12.50)		Last 600m 0:35.88	
Rank	TAB	Horse/Jockey	Barrier	Top Speed [km/h]	Fastest Section		Margin		Distance Travelled [m]
1	11	VONZITHER	4	65.5	0:08.08	0:12.41 [3]	1:18.84	0:35.38	
		Karl Zechner		1200m	Overall	(0:12.41)			
2	16	NEW MAHER	3	64.8	0:08.09	0:12.24 [5]	0.3L	0:35.36	+1
		Nozi Tomizawa		1200m	Overall	(0:12.24)			
3	10	HALLSIDE MARTINI	15	65.3	0:08.55	0:12.18 [8]	0.5L	0:35.04	+4
		Corey Sutherland		400m	Overall	(0:12.18)			
4	2	ROCKIN' ARTIE	1	65.3	0:08.09	0:12.43 [4]	1L	0:35.47	+1
		Bailey Wheeler		400m	Overall	(0:12.43)			
5	15	SMART AS SMART	2	64.8	0:08.33	0:12.38 [7]	1.2L	0:35.29	-1
		Damien Thornton		400m	Overall	(0:12.38)			
6	6	RELEASE LE MISSILE	8	65.3	0:08.38	0:12.38 [9]	1.5L	0:35.38	+4
		Cody Collis		1200m	Overall	(0:12.38)			
7	17	REPHRASE	13	64.8	0:08.66	0:12.16 [10]	1.9L	0:35.09	+2
		Robbie Dolan		400m	Overall	(0:12.16)			
8	7	WHISKEY AND BEER	21	63.9	0:08.03	0:13.06 [2]	2.7L	0:36.45	+4
		Micheal Hellyer		1000m	Overall	(0:13.06)			
9	9	REIGN OF POWER	20	66.0	0:07.97	0:13.07 [1]	2.8L	0:36.38	+1
		Jake Bayliss		1200m	Overall	(0:13.07)			
10	5	PRIVATE TENDER	11	65.7	0:08.06	0:12.99 [6]	4.3L	0:36.39	+2
		Jag Guthmann-Chester		1200m	Overall	(0:12.99)			

Scratched: General Barca (#4), Impact Star (#21), Power Flash (#13), Storm Force Ten (#20), Ashfall (#3), Outwitted (#8), Echo Hunter (#12), Final Selection (#18), Zouthur (#19)

Report Created: Fri 14 June 2024 18:37 GMT+10 (Note: Timing is based on position data)

[] Ranking at each section and finish .:-..- No data available at this section

NA No data available

SCN Saddle cloth number
DNF Did not finish
DNT Did not track



Page 3/16



Race 5: ALLCHIN AIRCONDITIONING & REFRIGERATION BENCHMARK 58 Handicap - 1300m



14 June 2024 - 17:50

Track Rating: Soft 6, Weather: Fine, Rail Position: +7m 400m-W/Post; +9m Remainder

Secti	on					200m			Last 600m	
Field	Time	s				0:12.50 (0:12.50)			0:35.88	
Rank	t TA	B Horse/Jockey	Barrier	Top Speed [km/h]	Fastest Section		Margin			Distance Travelled [m]
11	1	KNIGHT BATCHELOR	9	63.7	0:08.34	0:12.79 [11]	5.6L		0:36.41	+7
		Cejay Graham		1200m	Overall	(0:12.79)				
12	14	EPICURIOUS	7	65.2	0:09.01	0:12.47 [12]	5.8L		0:35.83	+3
		Nathan Thomas		1200m	Overall	(0:12.47)				

Scratched: General Barca (#4), Impact Star (#21), Power Flash (#13), Storm Force Ten (#20), Ashfall (#3), Outwitted (#8), Echo Hunter (#12), Final Selection (#18), Zouthur (#19)

Report Created: Fri 14 June 2024 18:37 GMT+10 (Note: Timing is based on position data)

[] Ranking at each section and finish No data available at this section NA No data available

SCN Saddle cloth number DNF Did not finish DNT Did not track



Page 4/16



Horse/Jockey Name	Vonzither
Final Rank	1
Fastest Section Time (Section)	0:08.08 (Overall)
Top Speed [km/h] (Section)	65.5 (1200m)
Race State	Finished



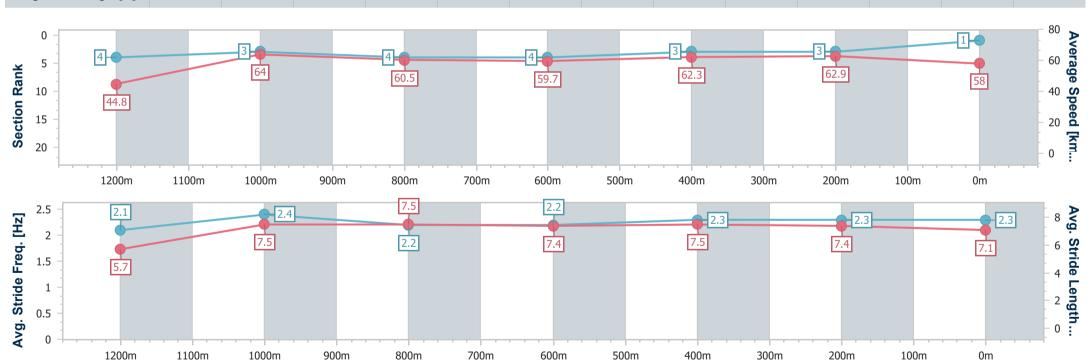
Race 5: ALLCHIN AIRCONDITIONING & REFRIGERATION BENCHMARK 58 Handicap - 1300m



14 June 2024 - 17:50

Track Rating: Soft 6, Weather: Fine, Rail Position: +7m 400m-W/Post; +9m Remainder

Section	Overall	1200m	1000m	800m	600m	400m	200m
Section Times	1:18.84 [1] (0:08.08)	1:10.76 [4] (0:11.23)	0:59.53 [3] (0:12.00)	0:47.53 [4] (0:12.15)	0:35.38 [4] (0:11.52)	0:23.86 [3] (0:11.45)	0:12.41 [3] (0:12.41)
Average Speed [km/h]	44.8	64.0	60.5	59.7	62.3	62.9	58.0
Top Speed [km/h]	61.8	65.5	64.1	61.4	64.1	65.4	60.9
Avg. Dist. to Rail [m]	5.7	5.1	2.2	1.0	0.5	0.9	3.0
Avg. Stride Freq. [Hz]	2.1	2.4	2.2	2.2	2.3	2.3	2.3
Avg. Stride Length [m]	5.7	7.5	7.5	7.4	7.5	7.4	7.1



Report Created: Fri 14 June 2024 18:37 GMT+10

[] Ranking at each section and finish

-:--- No data available at this section

NA No data available



Page 5/16



Horse/Jockey Name	New Maher
Final Rank	2
Fastest Section Time (Section)	0:08.09 (Overall)
Top Speed [km/h] (Section)	64.8 (1200m)
Race State	Finished



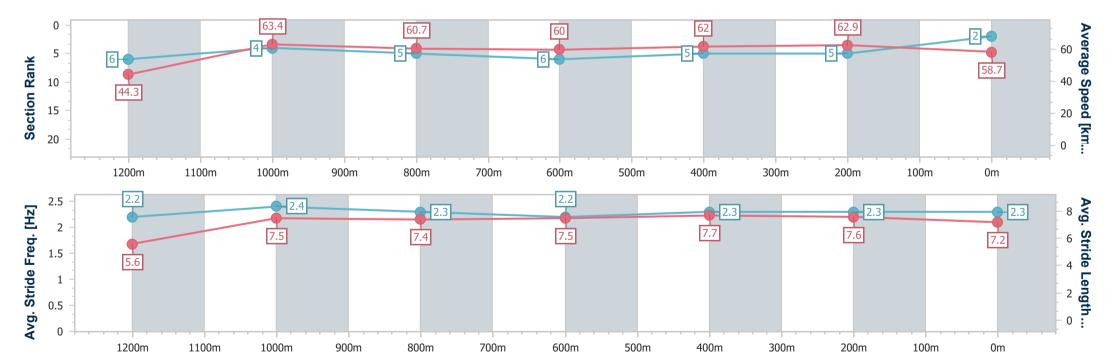
Race 5: ALLCHIN AIRCONDITIONING & REFRIGERATION BENCHMARK 58 Handicap - 1300m



14 June 2024 - 17:50

Track Rating: Soft 6, Weather: Fine, Rail Position: +7m 400m-W/Post; +9m Remainder

Section	Overall	1200m	1000m	800m	600m	400m	200m
Section Times	1:18.92 [2] (0:08.09)	1:10.83 [6] (0:11.38)	0:59.45 [4] (0:11.96)	0:47.49 [5] (0:12.13)	0:35.36 [6] (0:11.65)	0:23.71 [5] (0:11.47)	0:12.24 [5] (0:12.24)
Average Speed [km/h]	44.3	63.4	60.7	60.0	62.0	62.9	58.7
Top Speed [km/h]	61.9	64.8	63.1	61.1	63.7	63.9	62.1
Avg. Dist. to Rail [m]	4.6	4.0	3.2	1.6	1.1	3.3	5.4
Avg. Stride Freq. [Hz]	2.2	2.4	2.3	2.2	2.3	2.3	2.3
Avg. Stride Length [m]	5.6	7.5	7.4	7.5	7.7	7.6	7.2



Report Created: Fri 14 June 2024 18:37 GMT+10

[] Ranking at each section and finish

-:--- No data available at this section

NA No data available



Page 6/16



Horse/Jockey Name Hallside Martini Final Rank 3 Fastest Section Time (Section) 0:08.55 (Overall) Top Speed [km/h] (Section) 65.3 (400m) Race State Finished



Sunshine Coast QLD Professional

Race 5: ALLCHIN AIRCONDITIONING & REFRIGERATION BENCHMARK 58 Handicap - 1300m



14 June 2024 - 17:50

Track Rating: Soft 6, Weather: Fine, Rail Position: +7m 400m-W/Post; +9m Remainder

Section	Overall	1200m	1000m	800m	600m	400m	200m						
Section Times	1:18.95 [3] (0:08.55)	1:10.40 [10] (0:11.46)	0:58.94 [10] (0:11.93)	0:47.01 [10] (0:11.97)	0:35.04 [10] (0:11.68)	0:23.36 [10] (0:11.18)	0:12.18 [8] (0:12.18)						
verage Speed [km/h]	42.1	62.9	60.8	61.2	62.3	64.6	58.9						
Top Speed [km/h]	59.4	64.6	62.5	62.9	64.4	65.3	63.3						
vg. Dist. to Rail [m]	8.9	3.9	3.5	2.6	2.0	5.5	8.3						
vg. Stride Freq. [Hz]	2.1	2.4	2.3	2.3	2.4	2.5	2.4						
g. Stride Length [m]	5.5	7.4	7.3	7.3	7.4	7.2	6.8						
0 5 - 10 - 15 - 20		62.9		60.8		61.2		10		64.6		58.9	40 Speed [km
1200m	1100m	1000m	900m	800m	700m	600m	500m	400m	300m	200m	100m	0m	
2.5 - 2.1 1.5 - 5.5 1 - 0.5 - 0		7.4		7.3		7.3		7.4		7.2		6.8	Avg. Stride Length

600m

500m

400m

300m

200m

Report Created: Fri 14 June 2024 18:37 GMT+10

1100m

1000m

900m

800m

700m

[] Ranking at each section and finish

-:--- No data available at this section

1200m

NA No data available



0m



Horse/Jockey Name	Rockin' Artie
Final Rank	4
Fastest Section Time (Section)	0:08.09 (Overall)
Top Speed [km/h] (Section)	65.3 (400m)
Race State	Finished



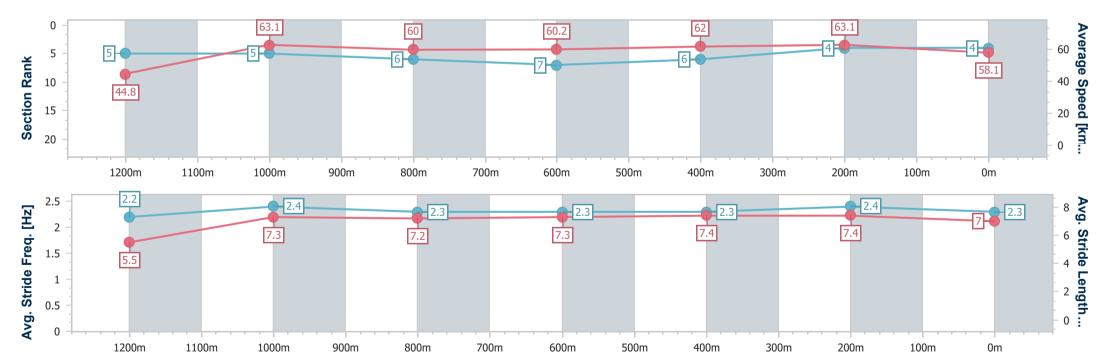
Race 5: ALLCHIN AIRCONDITIONING & REFRIGERATION BENCHMARK 58 Handicap - 1300m



14 June 2024 - 17:50

Track Rating: Soft 6, Weather: Fine, Rail Position: +7m 400m-W/Post; +9m Remainder

Section	Overall	1200m	1000m	800m	600m	400m	200m
Section Times	1:19.06 [4] (0:08.09)	1:10.97 [5] (0:11.41)	0:59.56 [5] (0:12.04)	0:47.52 [6] (0:12.05)	0:35.47 [7] (0:11.63)	0:23.84 [6] (0:11.41)	0:12.43 [4] (0:12.43)
Average Speed [km/h]	44.8	63.1	60.0	60.2	62.0	63.1	58.1
Top Speed [km/h]	61.1	64.1	62.3	61.1	63.9	65.3	60.9
Avg. Dist. to Rail [m]	2.9	2.7	2.0	1.0	0.4	1.0	2.4
Avg. Stride Freq. [Hz]	2.2	2.4	2.3	2.3	2.3	2.4	2.3
Avg. Stride Length [m]	5.5	7.3	7.2	7.3	7.4	7.4	7.0



Report Created: Fri 14 June 2024 18:37 GMT+10

[] Ranking at each section and finish

-:--- No data available at this section

NA No data available



Page 8/16



Horse/Jockey Name Final Rank Fastest Section Time (Section) Top Speed [km/h] (Section) Race State Smart As Smart 5 0:08.33 (Overall) 64.8 (400m) Finished



Sunshine Coast QLD Professional

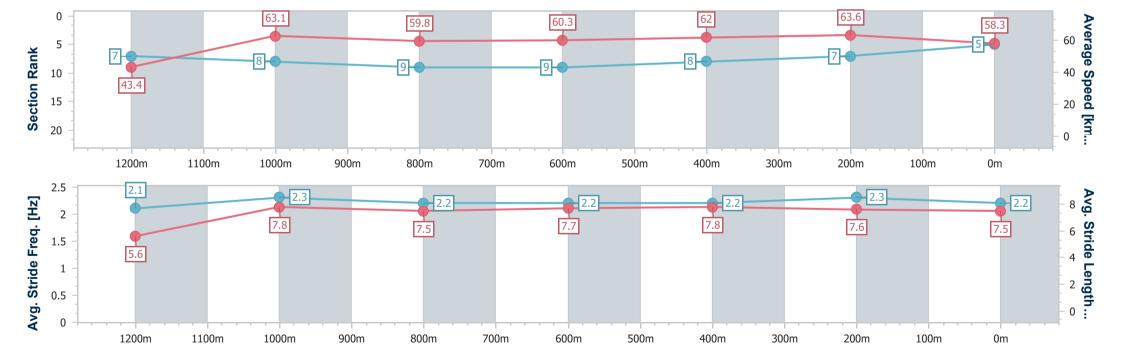
Race 5: ALLCHIN AIRCONDITIONING & REFRIGERATION BENCHMARK 58 Handicap - 1300m



14 June 2024 - 17:50

Track Rating: Soft 6, Weather: Fine, Rail Position: +7m 400m-W/Post; +9m Remainder

Section	Overall	1200m	1000m	800m	600m	400m	200m
Section Times	1:19.10 [5] (0:08.33)	1:10.77 [7] (0:11.42)	0:59.35 [8] (0:12.06)	0:47.29 [9] (0:12.00)	0:35.29 [9] (0:11.62)	0:23.67 [8] (0:11.29)	0:12.38 [7] (0:12.38)
Average Speed [km/h]	43.4	63.1	59.8	60.3	62.0	63.6	58.3
Top Speed [km/h]	60.7	64.7	62.8	62.0	64.4	64.8	61.5
Avg. Dist. to Rail [m]	3.1	2.2	1.8	0.6	0.2	2.2	4.7
Avg. Stride Freq. [Hz]	2.1	2.3	2.2	2.2	2.2	2.3	2.2
Avg. Stride Length [m]	5.6	7.8	7.5	7.7	7.8	7.6	7.5



Report Created: Fri 14 June 2024 18:37 GMT+10

[] Ranking at each section and finish

-:--- No data available at this section

NA No data available



Page 9/16



Horse/Jockey Name	Release Le Missile
Final Rank	6
Fastest Section Time (Section)	0:08.38 (Overall)
Top Speed [km/h] (Section)	65.3 (1200m)
Paca State	Finished



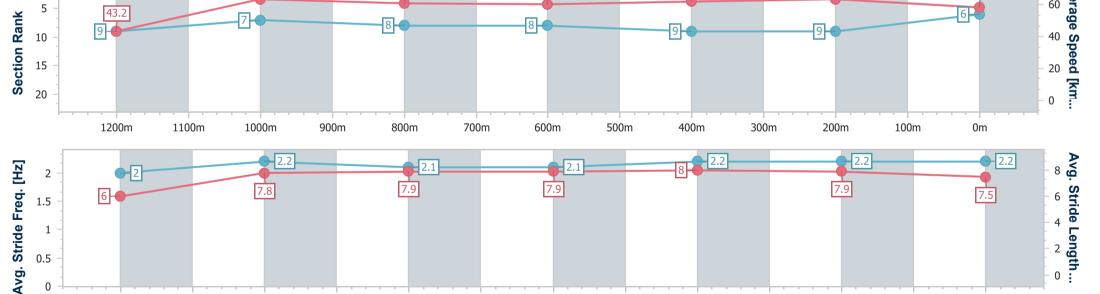
Race 5: ALLCHIN AIRCONDITIONING & REFRIGERATION BENCHMARK 58 Handicap - 1300m



14 June 2024 - 17:50

Track Rating: Soft 6, Weather: Fine, Rail Position: +7m 400m-W/Post: +9m Remainder

									W/Pc	ost; +9m Remair	ider		
Section	Overall	1200m	1000m	800m	600m	400m	200m						
Section Times	1:19.16 [6] (0:08.38)	1:10.78 [9] (0:11.33)	0:59.45 [7] (0:11.90)	0:47.55 [8] (0:12.17)	0:35.38 [8] (0:11.66)	0:23.72 [9] (0:11.34)	0:12.38 [9] (0:12.38)						
Average Speed [km/h]	43.2	63.5	60.9	60.3	62.0	63.5	58.3						
Top Speed [km/h]	61.5	65.3	62.6	61.8	63.6	64.9	60.1						
Avg. Dist. to Rail [m]	5.8	3.7	3.2	2.5	1.4	2.9	5.7						
Avg. Stride Freq. [Hz]	2.0	2.2	2.1	2.1	2.2	2.2	2.2						
Avg. Stride Length [m]	6.0	7.8	7.9	7.9	8.0	7.9	7.5						
		50.5								[CO.E]			
0 -		63.5		60.9		60.3		62		63.5		58.3	Ave
5 - 43.2		7		8		8						6	60 erage



600m

500m

400m

300m

200m

Report Created: Fri 14 June 2024 18:37 GMT+10

1100m

1000m

900m

800m

700m

[] Ranking at each section and finish

-:--- No data available at this section

1200m

NA No data available



0m

Page 10/16



Horse/Jockey Name	Rephrase
Final Rank	7
Fastest Section Time (Section)	0:08.66 (Overall)
Top Speed [km/h] (Section)	64.8 (400m)
Race State	Finished



500m

400m

300m

200m

Sunshine Coast QLD Professional

Race 5: ALLCHIN AIRCONDITIONING & REFRIGERATION BENCHMARK 58 Handicap - 1300m



14 June 2024 - 17:50

Track Rating: Soft 6, Weather: Fine, Rail Position: +7m 400m-W/Post; +9m Remainder

Section	Overall	1200m	1000m	800m	600m	400m	200m						
Section Times	1:19.26 [7] (0:08.66)	1:10.60 [11] (0:11.40)	0:59.20 [11] (0:12.09)	0:47.11 [11] (0:12.02)	0:35.09 [11] (0:11.66)	0:23.43 [11] (0:11.27)	0:12.16 [10] (0:12.16)						
verage Speed [km/h]	41.5	63.2	60.1	60.4	62.5	63.8	59.3						
Top Speed [km/h]	59.6	64.6	62.4	63.1	63.5	64.8	62.5						
Avg. Dist. to Rail [m]	7.5	1.5	2.0	1.5	2.1	2.6	0.7						
Avg. Stride Freq. [Hz]	2.1	2.5	2.4	2.4	2.4	2.4	2.4						
vg. Stride Length [m]	5.4	7.1	7.0	7.2	7.3	7.2	6.9						
5 - 41.5		111		111		11		62.5		10		7	- 60 - 40 - 20 - 0
1200m	1100m	1000m	900m	800m	700m	600m	500m	400m	300m	200m	100m	0m	
2.5 - 2.1 2 - 1.5 - 5.4 1 - 0.5 - 0		7.1		7 2.4		7.2		7.3		7.2		6.9	- 8 - 6 - 4 - 2

600m

Report Created: Fri 14 June 2024 18:37 GMT+10

1100m

1000m

900m

800m

700m

[] Ranking at each section and finish

-:--- No data available at this section

1200m

NA No data available



0m



Horse/Jockey Name Whiskey And Beer Final Rank 8 Fastest Section Time (Section) 0:08.03 (Overall) Top Speed [km/h] (Section) 63.9 (1000m) Race State Finished



Sunshine Coast QLD Professional

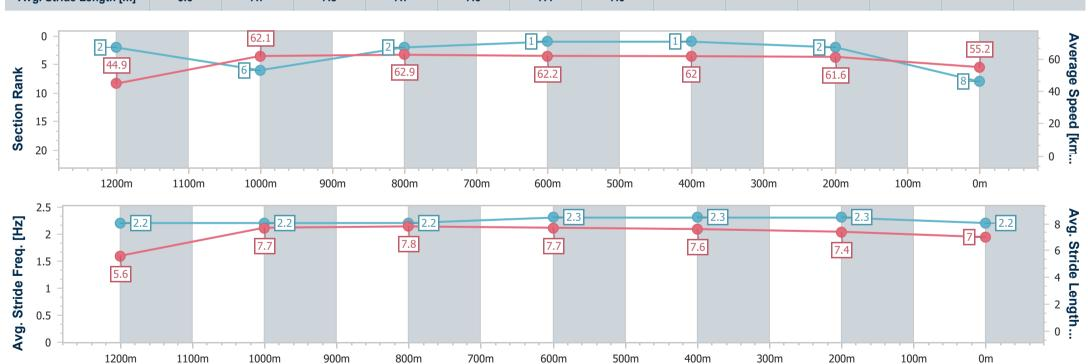
Race 5: ALLCHIN AIRCONDITIONING & REFRIGERATION BENCHMARK 58 Handicap - 1300m



14 June 2024 - 17:50

Track Rating: Soft 6, Weather: Fine, Rail Position: +7m 400m-W/Post; +9m Remainder

Section	Overall	1200m	1000m	800m	600m	400m	200m
Section Times	1:19.41 [8] (0:08.03)	1:11.38 [2] (0:11.58)	0:59.80 [6] (0:11.57)	0:48.23 [2] (0:11.78)	0:36.45 [1] (0:11.70)	0:24.75 [1] (0:11.69)	0:13.06 [2] (0:13.06)
Average Speed [km/h]	44.9	62.1	62.9	62.2	62.0	61.6	55.2
Top Speed [km/h]	61.8	63.3	63.9	62.8	63.2	63.2	59.3
Avg. Dist. to Rail [m]	12.0	6.4	3.9	2.7	1.8	1.3	1.2
Avg. Stride Freq. [Hz]	2.2	2.2	2.2	2.3	2.3	2.3	2.2
Avg. Stride Length [m]	5.6	7.7	7.8	7.7	7.6	7.4	7.0



Report Created: Fri 14 June 2024 18:37 GMT+10

[] Ranking at each section and finish

-:--- No data available at this section

NA No data available





Horse/Jockey Name Reign Of Power Final Rank 9 Fastest Section Time (Section) 0:07.97 (Overall) Top Speed [km/h] (Section) 66.0 (1200m) Race State Finished



Sunshine Coast QLD Professional

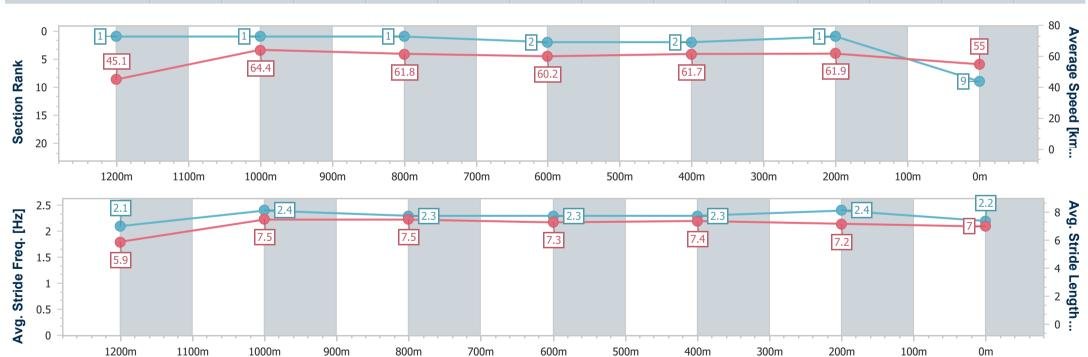
Race 5: ALLCHIN AIRCONDITIONING & REFRIGERATION BENCHMARK 58 Handicap - 1300m



14 June 2024 - 17:50

Track Rating: Soft 6, Weather: Fine, Rail Position: +7m 400m-W/Post; +9m Remainder

Section	Overall	1200m	1000m	800m	600m	400m	200m
Section Times	1:19.41 [9] (0:07.97)	1:11.44 [1] (0:11.21)	1:00.23 [1] (0:11.78)	0:48.45 [1] (0:12.07)	0:36.38 [2] (0:11.64)	0:24.74 [2] (0:11.67)	0:13.07 [1] (0:13.07)
Average Speed [km/h]	45.1	64.4	61.8	60.2	61.7	61.9	55.0
Top Speed [km/h]	63.2	66.0	65.4	62.0	63.8	63.6	58.4
Avg. Dist. to Rail [m]	10.5	7.2	4.1	1.7	0.5	0.4	0.3
Avg. Stride Freq. [Hz]	2.1	2.4	2.3	2.3	2.3	2.4	2.2
Avg. Stride Length [m]	5.9	7.5	7.5	7.3	7.4	7.2	7.0



Report Created: Fri 14 June 2024 18:37 GMT+10

[] Ranking at each section and finish

-:--- No data available at this section

NA No data available



Page 13/16



Horse/Jockey Name	Private Tender						
Final Rank	10						
Fastest Section Time (Section)	0:08.06 (Overall)						
Top Speed [km/h] (Section)	65.7 (1200m)						
Race State	Finished						



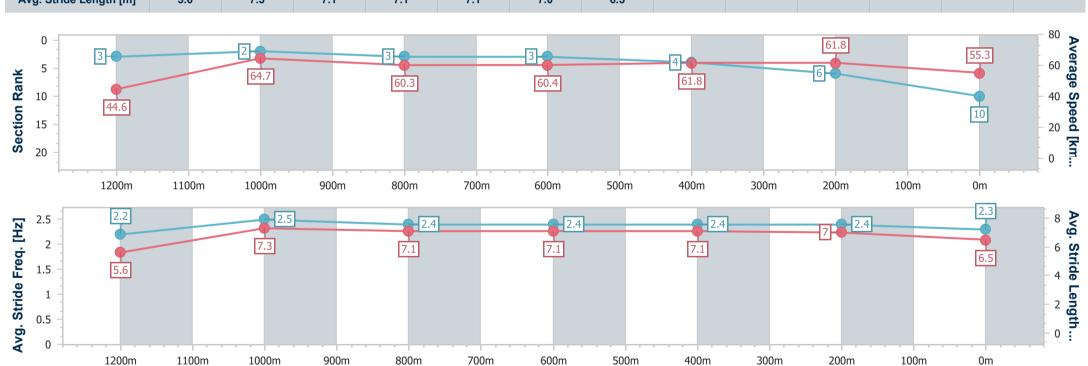
Race 5: ALLCHIN AIRCONDITIONING & REFRIGERATION BENCHMARK 58 Handicap - 1300m



14 June 2024 - 17:50

Track Rating: Soft 6, Weather: Fine, Rail Position: +7m 400m-W/Post; +9m Remainder

Section	Overall	1200m	1000m	800m	600m	400m	200m	
Section Times	1:19.69 [10] (0:08.06)	1:11.63 [3] (0:11.17)	1:00.46 [2] (0:12.01)	0:48.45 [3] (0:12.06)	0:36.39 [3] (0:11.72)	0:24.67 [4] (0:11.68)	0:12.99 [6] (0:12.99)	
Average Speed [km/h]	44.6	64.7	60.3	60.4	61.8	61.8	55.3	
Top Speed [km/h]	63.1	65.7	63.4	61.8	62.6	63.5	59.2	
Avg. Dist. to Rail [m]	8.5	6.0	3.1	1.9	1.1	3.6	4.1	
Avg. Stride Freq. [Hz]	2.2	2.5	2.4	2.4	2.4	2.4	2.3	
Avg. Stride Length [m]	5.6	7.3	7.1	7.1	7.1	7.0	6.5	



Report Created: Fri 14 June 2024 18:37 GMT+10

[] Ranking at each section and finish

-:--- No data available at this section

NA No data available



Page 14/16



Horse/Jockey Name	Knight Batchelor
Final Rank	11
Fastest Section Time (Section)	0:08.34 (Overall)
Top Speed [km/h] (Section)	63.7 (1200m)
Race State	Finished



Race 5: ALLCHIN AIRCONDITIONING & REFRIGERATION BENCHMARK 58 Handicap - 1300m



14 June 2024 - 17:50

Track Rating: Soft 6, Weather: Fine, Rail Position: +7m 400m-W/Post; +9m Remainder

	W/Post; +9m Remainder												
Section	Overall	1200m	1000m	800m	600m	400m	200m						
Section Times	1:19.94 [11] (0:08.34)	1:11.60 [8] (0:11.54)	1:00.06 [9] (0:11.71)	0:48.35 [7] (0:11.94)	0:36.41 [5] (0:11.73)	0:24.68 [7] (0:11.89)	0:12.79 [11] (0:12.79)						
Average Speed [km/h]	43.1	62.5	62.2	61.6	62.2	60.6	56.3						
Top Speed [km/h]	59.8	63.7	63.5	62.8	63.5	62.4	59.2						
Avg. Dist. to Rail [m]	7.6	5.1	3.8	3.4	2.9	5.0	4.7						
Avg. Stride Freq. [Hz]	2.1	2.4	2.4	2.4	2.4	2.4	2.3						
Avg. Stride Length [m]	5.5	7.2	7.3	7.3	7.3	7.1	6.8						
0 - 5 - 8 10 - 43.1 15 - 20 -		9		7		5		7		111		56.3	- 60 acc
1200m	1100m	1000m	900m	800m	700m	600m	500m	400m	300m	200m	100m	0m	
2.5 - 2.1 2 - 1.5 - 5.5 0 - 0.5 - 0.5 - 0.5		7.2		7.3		7.3		7.3		7.1		6.8	- 6 OF COLUMN 1

600m

500m

400m

300m

200m

Report Created: Fri 14 June 2024 18:37 GMT+10

1100m

1000m

900m

800m

700m

Ranking at each section and finish []

No data available at this section -:----

1200m

No data available NA



0m



Horse/Jockey Name Epicurious Final Rank 12 Fastest Section Time (Section) 0:09.01 (Overall) Top Speed [km/h] (Section) 65.2 (1200m) Race State Finished



500m

400m

300m

200m

Sunshine Coast QLD Professional

Race 5: ALLCHIN AIRCONDITIONING & REFRIGERATION BENCHMARK 58 Handicap - 1300m



14 June 2024 - 17:50

Track Rating: Soft 6, Weather: Fine, Rail Position: +7m 400m-W/Post; +9m Remainder

Section	Overall	1200m	1000m	800m	600m	400m	200m						
Section Times	1:20.00 [12] (0:09.01)	1:10.99 [12] (0:11.33)	0:59.66 [12] (0:11.93)	0:47.73 [12] (0:11.90)	0:35.83 [12] (0:11.70)	0:24.13 [12] (0:11.66)	0:12.47 [12] (0:12.47)						
Average Speed [km/h]	39.9	63.4	60.9	61.0	62.4	61.7	57.7						
Top Speed [km/h]	58.5	65.2	63.9	63.8	64.1	62.7	60.4						
Avg. Dist. to Rail [m]	5.0	2.9	2.4	1.6	2.3	4.9	3.6						
Avg. Stride Freq. [Hz]	2.2	2.5	2.4	2.4	2.4	2.4	2.3						
vg. Stride Length [m]	5.0	7.0	7.1	7.1	7.3	7.1	6.9						
0 - 5 - 10 - 15 - 20 -		12		12		12		12		12		57.7	- 60 - 40 - 20
1200m	1100m	1000m	900m	800m	700m	600m	500m	400m	300m	200m	100m	0m	
2.5 - 2.2 1.5 - 1 - 0.5 - 0		7 2.5		7.1		7.1		7.3		7.1		6.9	- 8 d - 6 d - 4 d - 2 d

600m

Report Created: Fri 14 June 2024 18:37 GMT+10

1100m

1000m

900m

800m

700m

[] Ranking at each section and finish

-:--- No data available at this section

1200m

NA No data available



100m

0m

Page 16/16



Race 6: BATHERSBY LEGAL BENCHMARK 58 Handicap - 1600m



14 June 2024 - 18:22

Track Rating: Soft 6, Weather: Fine, Rail Position: +7m 400m-W/Post; +9m Remainder

Section Field		5				Overall 1:31.67 (0:06.45)	1400m 1:25.22 (0:11.26)	1200m 1:13.96 (0:11.98)	1000m 1:01.98 (0:12.41)	800m 0:49.57 (0:12.31)	600m 0:37.26 (0:12.16)	400m 0:25.10 (0:12.24)	Last 600m 0:37.26	
Rank	TAB	B Horse/Jockey	Barrier	Top Speed [km/h]	Fastest Section									Distance Travelled [m]
1	7	KARIACTION	18	64.4	0:06.77	1:31.67 [1]	1:24.90 [4]	1:13.34 [4]	1:01.17 [6]	0:48.77 [6]	0:36.64 [5]	0:24.66 [6]	0:36.64	
		Micheal Hellyer		Overall	Overall	(0:06.77)	(0:11.56)	(0:12.17)	(0:12.40)	(0:12.13)	(0:11.98)	(0:11.94)		
2	9	SET ABLAZE	19	64.4	0:07.34	1:31.80 [2]	1:24.46 [10]	1:12.95 [9]	1:00.85 [9]	0:48.46 [10]	0:36.24 [11]	0:24.46 [11]	0:36.24	+4
		Nathan Thomas		1400m	Overall	(0:07.34)	(0:11.51)	(0:12.10)	(0:12.39)	(0:12.22)	(0:11.78)	(0:11.87)		
3	1	SOCK'EMSID	7	65.6	0:06.68	1:31.80 [3]	1:25.12 [3]	1:13.88 [2]	1:01.92 [2]	0:49.54 [2]	0:37.35 [2]	0:25.23 [1]	0:37.35	+0
		Sophie Wilcock		1400m	Overall	(0:06.68)	(0:11.24)	(0:11.96)	(0:12.38)	(0:12.19)	(0:12.12)	(0:12.24)		
4	12	DELORME	8	65.1	0:07.14	1:31.90 [4]	1:24.76 [8]	1:13.23 [8]	1:01.18 [8]	0:48.80 [8]	0:36.70 [7]	0:24.91 [5]	0:36.70	+0
		Nikita Beriman		1400m	Overall	(0:07.14)	(0:11.53)	(0:12.05)	(0:12.38)	(0:12.10)	(0:11.79)	(0:12.14)		
5	8	LIVINGSTONES	10	66.0	0:06.60	1:32.11 [5]	1:25.51 [2]	1:14.06 [3]	1:01.98 [3]	0:49.49 [3]	0:37.33 [4]	0:25.17 [4]	0:37.33	+5
		Sean Cormack		Overall	Overall	(0:06.60)	(0:11.45)	(0:12.08)	(0:12.49)	(0:12.16)	(0:12.16)	(0:12.13)		
6	5	SOKUDO	20	64.6	0:07.67	1:32.20 [6]	1:24.53 [11]	1:13.05 [11]	1:01.04 [11]	0:48.77 [11]	0:36.87 [9]	0:25.05 [9]	0:36.87	+6
		Adin Thompson		1400m	Overall	(0:07.67)	(0:11.48)	(0:12.01)	(0:12.27)	(0:11.90)	(0:11.82)	(0:11.90)		
7	14	INDENTED HEAD	1	64.0	0:06.85	1:32.26 [7]	1:25.41 [5]	1:13.92 [5]	1:01.86 [5]	0:49.50 [4]	0:37.53 [3]	0:25.46 [3]	0:37.53	-2
		Cejay Graham		1400m	Overall	(0:06.85)	(0:11.49)	(0:12.06)	(0:12.36)	(0:11.97)	(0:12.07)	(0:12.31)		
8	4	DON QUIXOTE	12	65.4	0:06.97	1:32.28 [8]	1:25.31 [7]	1:13.85 [6]	1:01.91 [4]	0:49.40 [5]	0:37.22 [6]	0:25.22 [7]	0:37.22	+6
		Robbie Dolan		Overall	Overall	(0:06.97)	(0:11.46)	(0:11.94)	(0:12.51)	(0:12.18)	(0:12.00)	(0:12.06)		
9	3	END OF MONTH	5	64.0	0:06.92	1:32.95 [9]	1:26.03 [6]	1:14.42 [7]	1:02.31 [7]	0:49.85 [7]	0:37.71 [8]	0:25.84 [8]	0:37.71	+1
		Jim Byrne		1400m	Overall	(0:06.92)	(0:11.61)	(0:12.11)	(0:12.46)	(0:12.14)	(0:11.87)	(0:12.36)		
10	10	TORQUE LEICA STAR	9	65.3	0:07.31	1:33.79 [10]	1:26.48 [9]	1:14.89 [10]	1:02.79 [10]	0:50.45 [9]	0:38.39 [10]	0:26.54 [10]	0:38.39	-3
		Cody Collis		Overall	Overall	(0:07.31)	(0:11.59)	(0:12.10)	(0:12.34)	(0:12.06)	(0:11.85)	(0:12.28)		

Scratched: Flash Prince (#18), Autumn Show (#2), Above The Sky (#21), Alpha Jane (#11), Little Show (#15), Hot Profit (#6), Star Chance (#19), El Kabong (#16), Lovezeladys (#17), Paballo (#20)

Report Created: Fri 14 June 2024 19:00 GMT+10 (Note: Timing is based on position data)

[] Ranking at each section and finish .:-..- No data available at this section

NA No data available

SCN Saddle cloth number
DNF Did not finish
DNT Did not track



Page 1/15



Race 6: BATHERSBY LEGAL BENCHMARK 58 Handicap - 1600m



14 June 2024 - 18:22

Track Rating: Soft 6, Weather: Fine, Rail Position: +7m 400m-W/Post; +9m Remainder

Sectio Field 1						Overall 1:31.67 (0:06.45)	1400m 1:25.22 (0:11.26)	1200m 1:13.96 (0:11.98)	1000m 1:01.98 (0:12.41)	800m 0:49.57 (0:12.31)	600m 0:37.26 (0:12.16)	400m 0:25.10 (0:12.24)	Last 600m 0:37.26	
Rank	TAB	Horse/Jockey	Barrier	Top Speed [km/h]	Fastest Section									Distance Travelled [m]
11	13	GOING TO THE SUN	16	65.7	0:06.45	1:33.86 [11]	1:27.41 [1]	1:16.15 [1]	1:04.17 [1]	0:51.76 [1]	0:39.45 [1]	0:27.15 [2]	0:39.45	-2
		Luke Miller		1400m	Overall	(0:06.45)	(0:11.26)	(0:11.98)	(0:12.41)	(0:12.31)	(0:12.30)	(0:12.68)		

Scratched: Flash Prince (#18), Autumn Show (#2), Above The Sky (#21), Alpha Jane (#11), Little Show (#15), Hot Profit (#6), Star Chance (#19), El Kabong (#16), Lovezeladys (#17), Paballo (#20)

Report Created: Fri 14 June 2024 19:00 GMT+10 (Note: Timing is based on position data)

Ranking at each section and finish No data available at this section

No data available

[]

NA

SCN Saddle cloth number
DNF Did not finish
DNT Did not track





Race 6: BATHERSBY LEGAL BENCHMARK 58 Handicap - 1600m



14 June 2024 - 18:22

Track Rating: Soft 6, Weather: Fine, Rail Position: +7m 400m-W/Post; +9m Remainder

Section Field		;				200m 0:12.86 (0:12.86)			Last 600m 0:37.26	
Rank	TAB	Horse/Jockey	Barrier	Top Speed [km/h]	Fastest Section		Margin			Distance Travelled [m]
1	7	KARIACTION	18	64.4	0:06.77	0:12.72 [2]	1:31.67		0:36.64	
		Micheal Hellyer		Overall	Overall	(0:12.72)				
2	9	SET ABLAZE	19	64.4	0:07.34	0:12.59 [8]	0.5L		0:36.24	+4
		Nathan Thomas		1400m	Overall	(0:12.59)				
3	1	SOCK'EMSID	7	65.6	0:06.68	0:12.99 [1]	0.6L		0:37.35	+0
		Sophie Wilcock		1400m	Overall	(0:12.99)				
4	12	DELORME	8	65.1	0:07.14	0:12.77 [7]	1.1L		0:36.70	+0
		Nikita Beriman		1400m	Overall	(0:12.77)				
5	8	LIVINGSTONES	10	66.0	0:06.60	0:13.04 [4]	2.1L		0:37.33	+5
		Sean Cormack		Overall	Overall	(0:13.04)				
6	5	SOKUDO	20	64.6	0:07.67	0:13.15 [3]	2.5L		0:36.87	+6
		Adin Thompson		1400m	Overall	(0:13.15)				
7	14	INDENTED HEAD	1	64.0	0:06.85	0:13.15 [5]	2.7L		0:37.53	-2
		Cejay Graham		1400m	Overall	(0:13.15)				
8	4	DON QUIXOTE	12	65.4	0:06.97	0:13.16 [6]	2.8L		0:37.22	+6
		Robbie Dolan		Overall	Overall	(0:13.16)				
9	3	END OF MONTH	5	64.0	0:06.92	0:13.48 [10]	6.6L		0:37.71	+1
		Jim Byrne		1400m	Overall	(0:13.48)				
10	10	TORQUE LEICA STAR	9	65.3	0:07.31	0:14.26 [11]	11.4L		0:38.39	-3
		Cody Collis		Overall	Overall	(0:14.26)				

Scratched: Flash Prince (#18), Autumn Show (#2), Above The Sky (#21), Alpha Jane (#11), Little Show (#15), Hot Profit (#6), Star Chance (#19), El Kabong (#16), Lovezeladys (#17), Paballo (#20)

Report Created: Fri 14 June 2024 19:00 GMT+10 (Note: Timing is based on position data)

[] Ranking at each section and finish .:-..- No data available at this section

NA No data available

SCN Saddle cloth number
DNF Did not finish
DNT Did not track



Page 3/15



Race 6: BATHERSBY LEGAL BENCHMARK 58 Handicap - 1600m



14 June 2024 - 18:22

Track Rating: Soft 6, Weather: Fine, Rail Position: +7m 400m-W/Post; +9m Remainder

Section Field	on Times					200m 0:12.86 (0:12.86)		Last 600m 0:37.26	
Rank	TAB	Horse/Jockey	Barrier	Top Speed [km/h]	Fastest Section		Margin		Distance Travelled [m]
11	13	GOING TO THE SUN	16	65.7	0:06.45	0:14.47 [9]	11.7L	0:39.45	-2
		Luke Miller		1400m	Overall	(0:14.47)			

Scratched: Flash Prince (#18), Autumn Show (#2), Above The Sky (#21), Alpha Jane (#11), Little Show (#15), Hot Profit (#6), Star Chance (#19), El Kabong (#16), Lovezeladys (#17), Paballo (#20)

Report Created: Fri 14 June 2024 19:00 GMT+10 (Note: Timing is based on position data)

[] Ranking at each section and finish:---- No data available at this sectionNo data available

SCN Saddle cloth number
DNF Did not finish
DNT Did not track





Horse/Jockey Name Final Rank Fastest Section Time (Section) Top Speed [km/h] (Section) Race State Kariaction 0:06.77 (Overall) 64.4 (Overall) Finished



Sunshine Coast QLD Professional

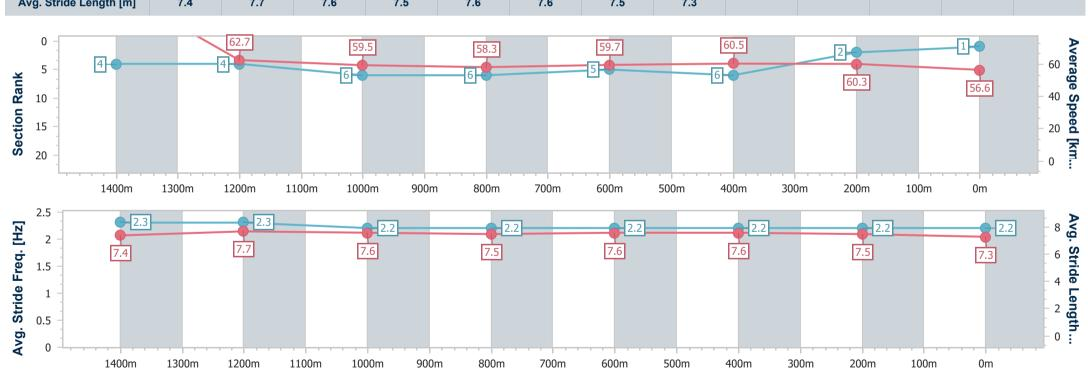
Race 6: BATHERSBY LEGAL BENCHMARK 58 Handicap - 1600m



14 June 2024 - 18:22

Track Rating: Soft 6, Weather: Fine, Rail Position: +7m 400m-W/Post; +9m Remainder

Section	Overall	1400m	1200m	1000m	800m	600m	400m	200m			
Section Times	1:31.67 [1] (0:06.77)	1:24.90 [4] (0:11.56)	1:13.34 [4] (0:12.17)	1:01.17 [6] (0:12.40)	0:48.77 [6] (0:12.13)	0:36.64 [5] (0:11.98)	0:24.66 [6] (0:11.94)	0:12.72 [2] (0:12.72)			
Average Speed [km/h]	106.4	62.7	59.5	58.3	59.7	60.5	60.3	56.6			
Top Speed [km/h]	64.4	63.9	60.7	59.1	61.5	61.4	61.4	58.6			
Avg. Dist. to Rail [m]	8.5	3.7	2.5	2.1	1.5	0.9	2.9	2.7			
Avg. Stride Freq. [Hz]	2.3	2.3	2.2	2.2	2.2	2.2	2.2	2.2			
Avg. Stride Length [m]	7.4	7.7	7.6	7.5	7.6	7.6	7.5	7.3			



Report Created: Fri 14 June 2024 19:00 GMT+10

[] Ranking at each section and finish

-:--- No data available at this section

NA No data available



Page 5/15



Horse/Jockey Name Final Rank 2 Fastest Section Time (Section) Top Speed [km/h] (Section) Race State Set Ablaze 0:07.34 (Overall) 64.4 (1400m) Finished



Sunshine Coast QLD Professional

Race 6: BATHERSBY LEGAL BENCHMARK 58 Handicap - 1600m



14 June 2024 - 18:22

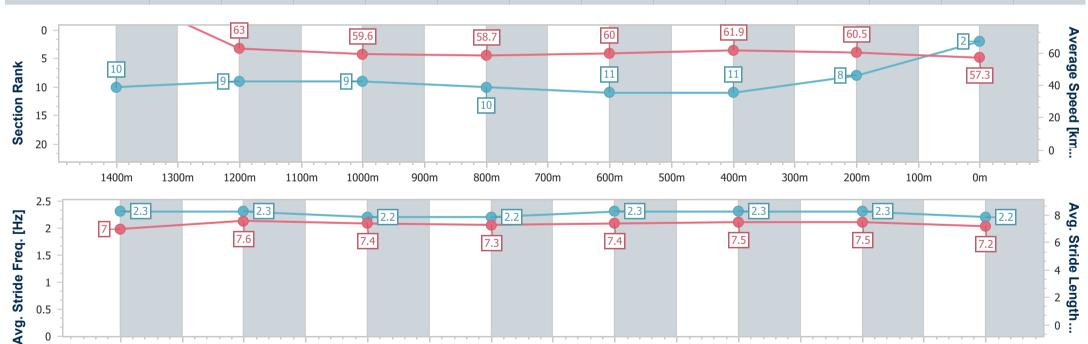
Track Rating: Soft 6, Weather: Fine, Rail Position: +7m 400m-W/Post; +9m Remainder

400m

300m

200m

Section	Overall	1400m	1200m	1000m	800m	600m	400m	200m			
Section Times	1:31.80 [2] (0:07.34)	1:24.46 [10] (0:11.51)	1:12.95 [9] (0:12.10)	1:00.85 [9] (0:12.39)	0:48.46 [10] (0:12.22)	0:36.24 [11] (0:11.78)	0:24.46 [11] (0:11.87)	0:12.59 [8] (0:12.59)			
Average Speed [km/h]	98.2	63.0	59.6	58.7	60.0	61.9	60.5	57.3			
Top Speed [km/h]	63.8	64.4	62.2	59.5	61.6	62.3	61.9	59.2			
Avg. Dist. to Rail [m]	6.6	3.0	3.4	3.4	3.3	2.0	3.8	4.4			
Avg. Stride Freq. [Hz]	2.3	2.3	2.2	2.2	2.3	2.3	2.3	2.2			
Avg. Stride Length [m]	7.0	7.6	7.4	7.3	7.4	7.5	7.5	7.2			



700m

600m

500m

Report Created: Fri 14 June 2024 19:00 GMT+10

1300m

1200m

1100m

1000m

900m

800m

[] Ranking at each section and finish

-:--- No data available at this section

1400m

NA No data available



100m

0m

Page 6/15



Horse/Jockey Name	Sock'emsid
Final Rank	3
Fastest Section Time (Section)	0:06.68 (Overall)
Top Speed [km/h] (Section)	65.6 (1400m)
Race State	Finished



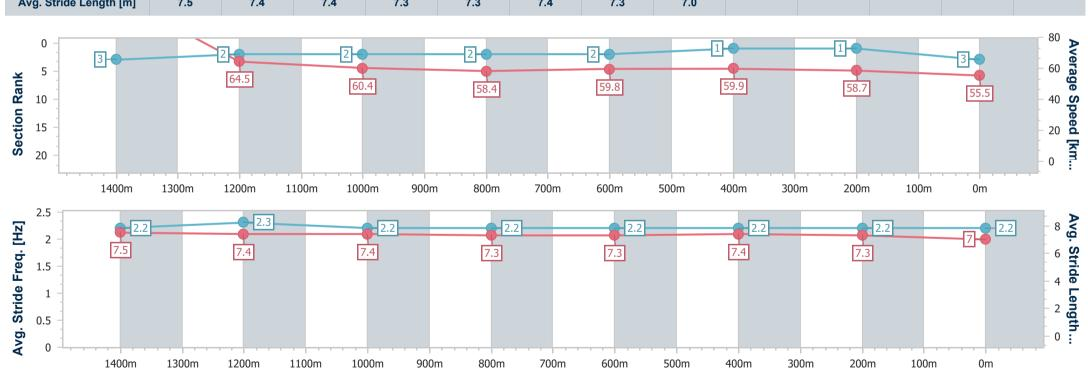
Race 6: BATHERSBY LEGAL BENCHMARK 58 Handicap - 1600m



14 June 2024 - 18:22

Track Rating: Soft 6, Weather: Fine, Rail Position: +7m 400m-W/Post; +9m Remainder

Section	Overall	1400m	1200m	1000m	800m	600m	400m	200m			
Section Times	1:31.80 [3] (0:06.68)	1:25.12 [3] (0:11.24)	1:13.88 [2] (0:11.96)	1:01.92 [2] (0:12.38)	0:49.54 [2] (0:12.19)	0:37.35 [2] (0:12.12)	0:25.23 [1] (0:12.24)	0:12.99 [1] (0:12.99)			
Average Speed [km/h]	107.4	64.5	60.4	58.4	59.8	59.9	58.7	55.5			
Top Speed [km/h]	65.4	65.6	62.7	59.6	59.9	60.1	59.5	57.5			
Avg. Dist. to Rail [m]	3.7	2.1	2.6	2.4	2.0	1.1	1.1	1.5			
Avg. Stride Freq. [Hz]	2.2	2.3	2.2	2.2	2.2	2.2	2.2	2.2			
Avg. Stride Length [m]	7.5	7.4	7.4	7.3	7.3	7.4	7.3	7.0			



Report Created: Fri 14 June 2024 19:00 GMT+10

[] Ranking at each section and finish

-:--- No data available at this section

NA No data available



Page 7/15



Horse/Jockey Name Final Rank Fastest Section Time (Section) Top Speed [km/h] (Section) Race State Delorme 4 0:07.14 (Overall) 65.1 (1400m) Finished



Sunshine Coast QLD Professional

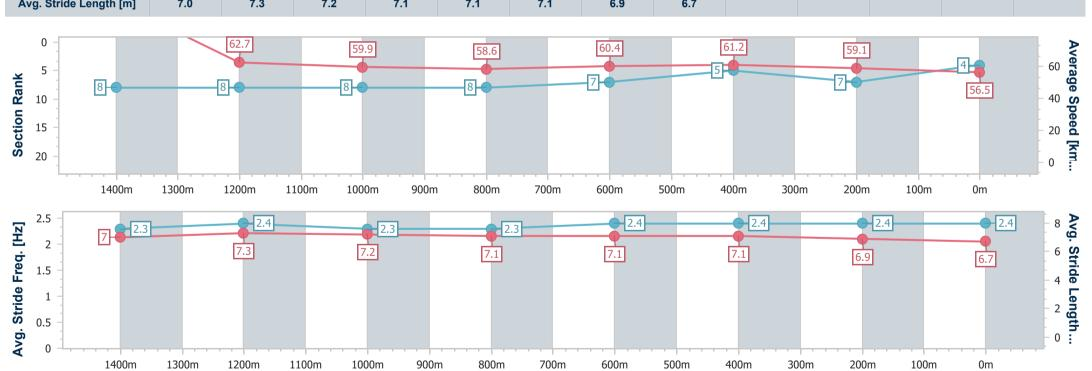
Race 6: BATHERSBY LEGAL BENCHMARK 58 Handicap - 1600m



14 June 2024 - 18:22

Track Rating: Soft 6, Weather: Fine, Rail Position: +7m 400m-W/Post; +9m Remainder

Section	Overall	1400m	1200m	1000m	800m	600m	400m	200m			
Section Times	1:31.90 [4] (0:07.14)	1:24.76 [8] (0:11.53)	1:13.23 [8] (0:12.05)	1:01.18 [8] (0:12.38)	0:48.80 [8] (0:12.10)	0:36.70 [7] (0:11.79)	0:24.91 [5] (0:12.14)	0:12.77 [7] (0:12.77)			
Average Speed [km/h]	100.7	62.7	59.9	58.6	60.4	61.2	59.1	56.5			
Top Speed [km/h]	60.8	65.1	62.6	59.1	62.6	62.4	60.9	58.9			
Avg. Dist. to Rail [m]	3.7	1.4	2.0	2.1	2.6	0.5	0.9	0.8			
Avg. Stride Freq. [Hz]	2.3	2.4	2.3	2.3	2.4	2.4	2.4	2.4			
Avg. Stride Length [m]	7.0	7.3	7.2	7.1	7.1	7.1	6.9	6.7			



Report Created: Fri 14 June 2024 19:00 GMT+10

[] Ranking at each section and finish

-:--- No data available at this section

NA No data available



Page 8/15



Horse/Jockey Name	Livingstones
Final Rank	5
Fastest Section Time (Section)	0:06.60 (Overall)
Top Speed [km/h] (Section)	66.0 (Overall)
Race State	Finished



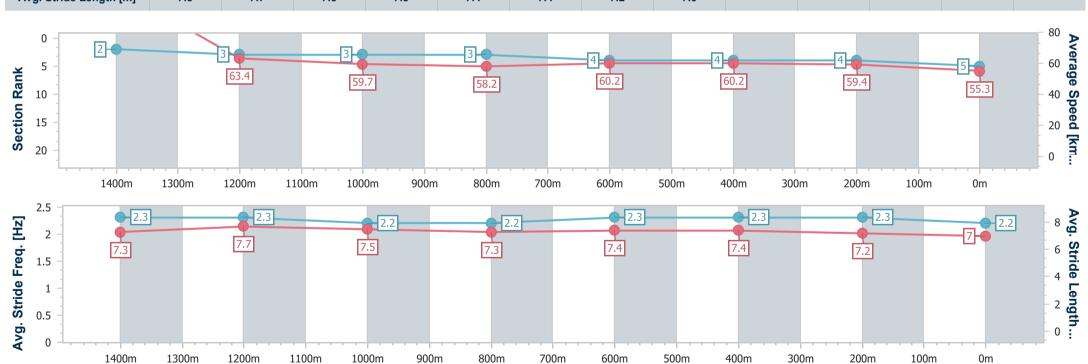
Race 6: BATHERSBY LEGAL BENCHMARK 58 Handicap - 1600m



14 June 2024 - 18:22

Track Rating: Soft 6, Weather: Fine, Rail Position: +7m 400m-W/Post; +9m Remainder

Section	Overall	1400m	1200m	1000m	800m	600m	400m	200m			
Section Times	1:32.11 [5] (0:06.60)	1:25.51 [2] (0:11.45)	1:14.06 [3] (0:12.08)	1:01.98 [3] (0:12.49)	0:49.49 [3] (0:12.16)	0:37.33 [4] (0:12.16)	0:25.17 [4] (0:12.13)	0:13.04 [4] (0:13.04)			
Average Speed [km/h]	109.0	63.4	59.7	58.2	60.2	60.2	59.4	55.3			
Top Speed [km/h]	66.0	65.1	61.0	59.7	61.9	61.0	60.9	57.4			
Avg. Dist. to Rail [m]	5.8	3.1	3.4	3.5	2.8	3.4	3.5	3.1			
Avg. Stride Freq. [Hz]	2.3	2.3	2.2	2.2	2.3	2.3	2.3	2.2			
Avg. Stride Length [m]	7.3	7.7	7.5	7.3	7.4	7.4	7.2	7.0			



Report Created: Fri 14 June 2024 19:00 GMT+10

[] Ranking at each section and finish

-:--- No data available at this section

NA No data available





Horse/Jockey Name	Sokudo
Final Rank	6
Fastest Section Time (Section)	0:07.67 (Overall)
Top Speed [km/h] (Section)	64.6 (1400m)
Race State	Finished



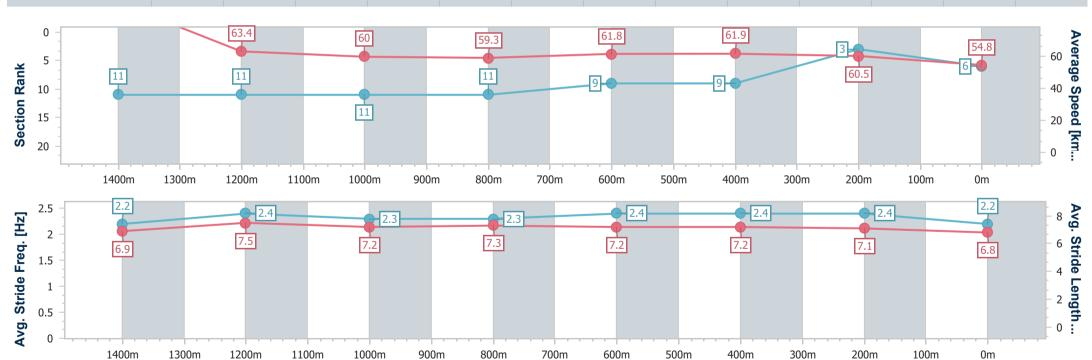
Race 6: BATHERSBY LEGAL BENCHMARK 58 Handicap - 1600m



14 June 2024 - 18:22

Track Rating: Soft 6, Weather: Fine, Rail Position: +7m 400m-W/Post; +9m Remainder

Section	Overall	1400m	1200m	1000m	800m	600m	400m	200m			
Section Times	1:32.20 [6] (0:07.67)	1:24.53 [11] (0:11.48)	1:13.05 [11] (0:12.01)	1:01.04 [11] (0:12.27)	0:48.77 [11] (0:11.90)	0:36.87 [9] (0:11.82)	0:25.05 [9] (0:11.90)	0:13.15 [3] (0:13.15)			
Average Speed [km/h]	94.0	63.4	60.0	59.3	61.8	61.9	60.5	54.8			
Top Speed [km/h]	64.4	64.6	62.6	62.0	62.6	63.0	62.3	57.8			
Avg. Dist. to Rail [m]	7.5	3.4	3.5	3.1	3.6	3.0	6.4	5.8			
Avg. Stride Freq. [Hz]	2.2	2.4	2.3	2.3	2.4	2.4	2.4	2.2			
Avg. Stride Length [m]	6.9	7.5	7.2	7.3	7.2	7.2	7.1	6.8			



Report Created: Fri 14 June 2024 19:00 GMT+10

[] Ranking at each section and finish

-:--- No data available at this section

NA No data available



Page 10/15



Horse/Jockey Name Indented Head Final Rank 7 Fastest Section Time (Section) 0:06.85 (Overall) Top Speed [km/h] (Section) 64.0 (1400m) Race State Finished



Sunshine Coast QLD Professional

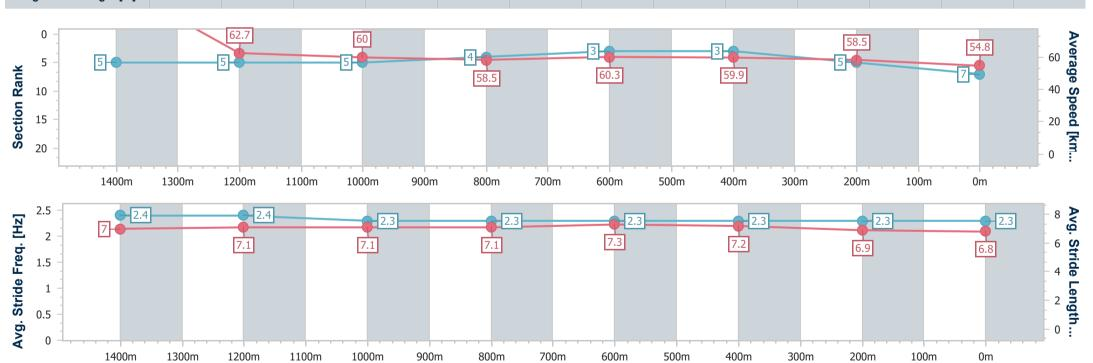
Race 6: BATHERSBY LEGAL BENCHMARK 58 Handicap - 1600m



14 June 2024 - 18:22

Track Rating: Soft 6, Weather: Fine, Rail Position: +7m 400m-W/Post; +9m Remainder

Section	Overall	1400m	1200m	1000m	800m	600m	400m	200m			
Section Times	1:32.26 [7] (0:06.85)	1:25.41 [5] (0:11.49)	1:13.92 [5] (0:12.06)	1:01.86 [5] (0:12.36)	0:49.50 [4] (0:11.97)	0:37.53 [3] (0:12.07)	0:25.46 [3] (0:12.31)	0:13.15 [5] (0:13.15)			
Average Speed [km/h]	105.3	62.7	60.0	58.5	60.3	59.9	58.5	54.8			
Top Speed [km/h]	62.9	64.0	62.5	59.3	61.3	60.7	59.2	57.1			
Avg. Dist. to Rail [m]	2.1	1.9	2.0	1.9	1.0	0.3	1.7	1.5			
Avg. Stride Freq. [Hz]	2.4	2.4	2.3	2.3	2.3	2.3	2.3	2.3			
Avg. Stride Length [m]	7.0	7.1	7.1	7.1	7.3	7.2	6.9	6.8			



Report Created: Fri 14 June 2024 19:00 GMT+10

[] Ranking at each section and finish

-:--- No data available at this section

NA No data available



Page 11/15



Horse/Jockey Name	Don Quixote
Final Rank	8
Fastest Section Time (Section)	0:06.97 (Overall)
Top Speed [km/h] (Section)	65.4 (Overall)
Race State	Finished



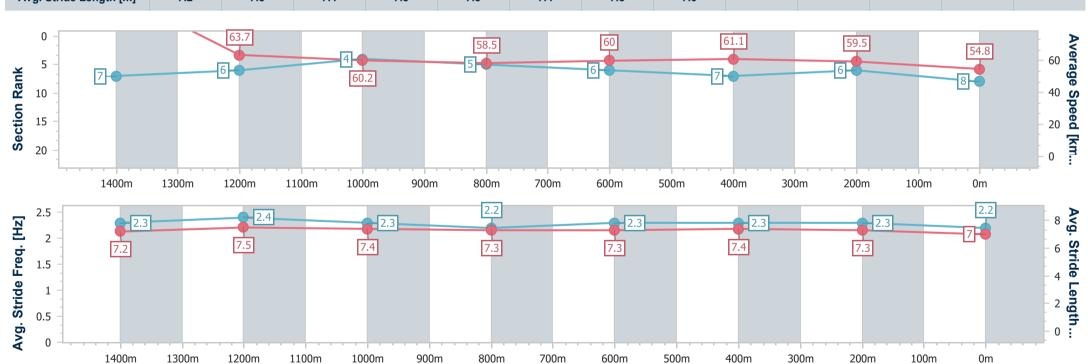
Race 6: BATHERSBY LEGAL BENCHMARK 58 Handicap - 1600m



14 June 2024 - 18:22

Track Rating: Soft 6, Weather: Fine, Rail Position: +7m 400m-W/Post; +9m Remainder

Section	Overall	1400m	1200m	1000m	800m	600m	400m	200m			
Section Times	1:32.28 [8] (0:06.97)	1:25.31 [7] (0:11.46)	1:13.85 [6] (0:11.94)	1:01.91 [4] (0:12.51)	0:49.40 [5] (0:12.18)	0:37.22 [6] (0:12.00)	0:25.22 [7] (0:12.06)	0:13.16 [6] (0:13.16)			
Average Speed [km/h]	103.0	63.7	60.2	58.5	60.0	61.1	59.5	54.8			
Top Speed [km/h]	65.4	65.1	61.8	58.9	61.9	61.8	60.7	58.1			
Avg. Dist. to Rail [m]	5.9	4.0	4.4	4.5	3.2	2.6	5.3	5.8			
Avg. Stride Freq. [Hz]	2.3	2.4	2.3	2.2	2.3	2.3	2.3	2.2			
Avg. Stride Length [m]	7.2	7.5	7.4	7.3	7.3	7.4	7.3	7.0			



Report Created: Fri 14 June 2024 19:00 GMT+10

[] Ranking at each section and finish

-:--- No data available at this section

NA No data available



Page 12/15



Horse/Jockey Name End Of Month Final Rank 9 Fastest Section Time (Section) 0:06.92 (Overall) Top Speed [km/h] (Section) 64.0 (1400m) Race State Finished



Sunshine Coast QLD Professional

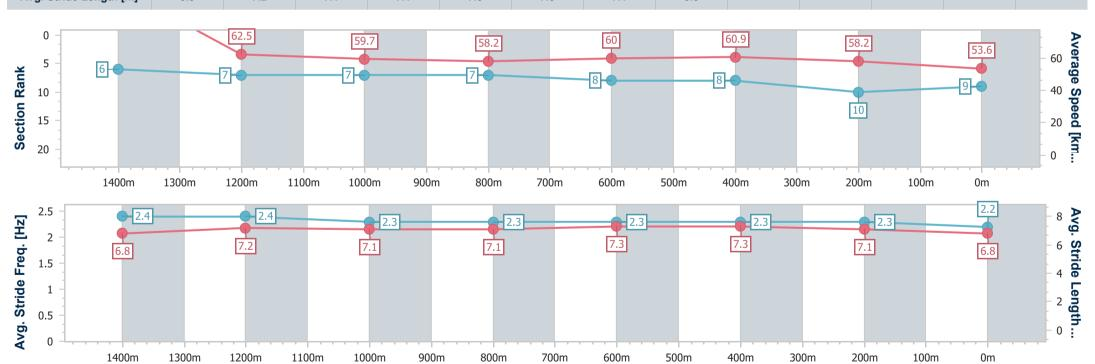
Race 6: BATHERSBY LEGAL BENCHMARK 58 Handicap - 1600m



14 June 2024 - 18:22

Track Rating: Soft 6, Weather: Fine, Rail Position: +7m 400m-W/Post; +9m Remainder

Section	Overall	1400m	1200m	1000m	800m	600m	400m	200m			
Section Times	1:32.95 [9] (0:06.92)	1:26.03 [6] (0:11.61)	1:14.42 [7] (0:12.11)	1:02.31 [7] (0:12.46)	0:49.85 [7] (0:12.14)	0:37.71 [8] (0:11.87)	0:25.84 [8] (0:12.36)	0:13.48 [10] (0:13.48)			
Average Speed [km/h]	103.9	62.5	59.7	58.2	60.0	60.9	58.2	53.6			
Top Speed [km/h]	63.2	64.0	62.4	59.3	61.6	61.7	60.9	55.6			
Avg. Dist. to Rail [m]	2.9	2.9	2.9	2.9	2.0	1.1	3.1	3.8			
Avg. Stride Freq. [Hz]	2.4	2.4	2.3	2.3	2.3	2.3	2.3	2.2			
Avg. Stride Length [m]	6.8	7.2	7.1	7.1	7.3	7.3	7.1	6.8			



Report Created: Fri 14 June 2024 19:00 GMT+10

[] Ranking at each section and finish

-:--- No data available at this section

NA No data available



Page 13/15





Sunshine Coast QLD Professional

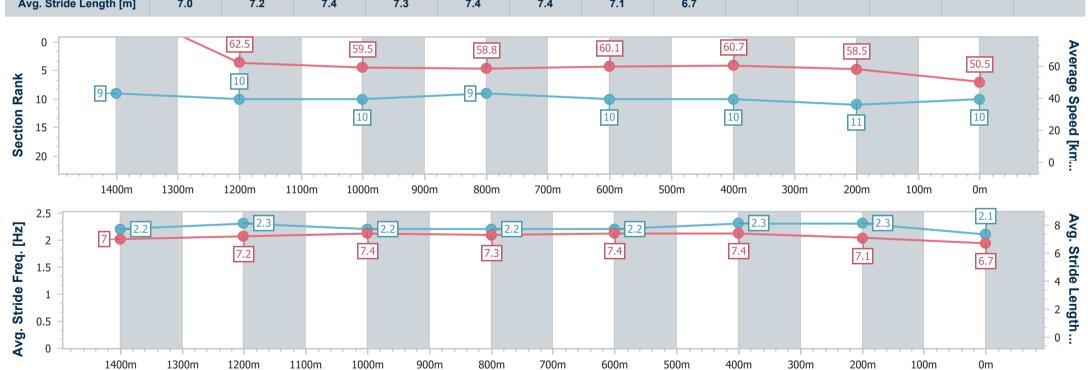
Race 6: BATHERSBY LEGAL BENCHMARK 58 Handicap - 1600m



14 June 2024 - 18:22

Track Rating: Soft 6, Weather: Fine, Rail Position: +7m 400m-W/Post; +9m Remainder

Section	Overall	1400m	1200m	1000m	800m	600m	400m	200m			
Section Times	1:33.79 [10] (0:07.31)	1:26.48 [9] (0:11.59)	1:14.89 [10] (0:12.10)	1:02.79 [10] (0:12.34)	0:50.45 [9] (0:12.06)	0:38.39 [10] (0:11.85)	0:26.54 [10] (0:12.28)	0:14.26 [11] (0:14.26)			
Average Speed [km/h]	98.5	62.5	59.5	58.8	60.1	60.7	58.5	50.5			
Top Speed [km/h]	65.3	63.8	61.5	59.9	61.3	61.3	61.4	51.8			
Avg. Dist. to Rail [m]	3.5	1.9	2.2	2.0	1.4	0.5	0.7	0.4			
Avg. Stride Freq. [Hz]	2.2	2.3	2.2	2.2	2.2	2.3	2.3	2.1			
Avg. Stride Length [m]	7.0	7.2	7.4	7.3	7.4	7.4	7.1	6.7			



Report Created: Fri 14 June 2024 19:00 GMT+10

[] Ranking at each section and finish

-:--- No data available at this section

NA No data available



Page 14/15



Horse/Jockey Name	Going To The Sun
Final Rank	11
Fastest Section Time (Section)	0:06.45 (Overall)
Top Speed [km/h] (Section)	65.7 (1400m)
Race State	Finished



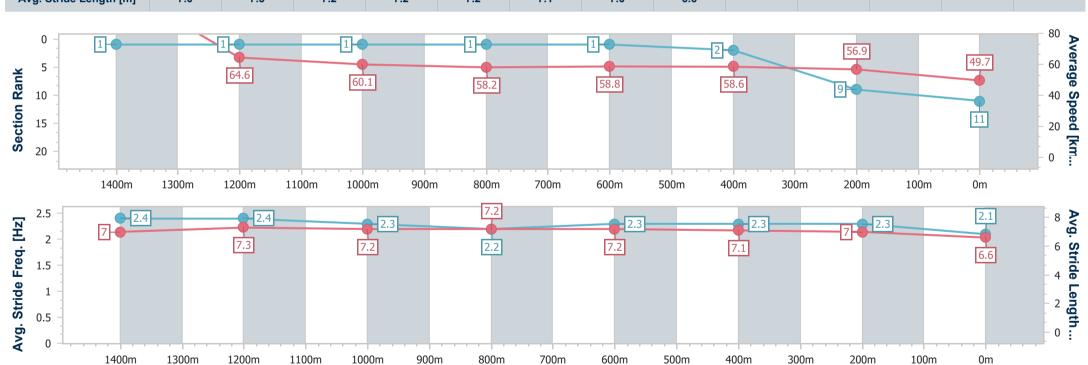
Race 6: BATHERSBY LEGAL BENCHMARK 58 Handicap - 1600m



14 June 2024 - 18:22

Track Rating: Soft 6, Weather: Fine, Rail Position: +7m 400m-W/Post; +9m Remainder

Section	Overall	1400m	1200m	1000m	800m	600m	400m	200m			
Section Times	1:33.86 [11] (0:06.45)	1:27.41 [1] (0:11.26)	1:16.15 [1] (0:11.98)	1:04.17 [1] (0:12.41)	0:51.76 [1] (0:12.31)	0:39.45 [1] (0:12.30)	0:27.15 [2] (0:12.68)	0:14.47 [9] (0:14.47)			
Average Speed [km/h]	111.3	64.6	60.1	58.2	58.8	58.6	56.9	49.7			
Top Speed [km/h]	65.3	65.7	61.9	59.0	59.8	59.4	58.5	53.2			
Avg. Dist. to Rail [m]	7.1	3.2	2.0	1.8	1.1	0.1	0.2	1.8			
Avg. Stride Freq. [Hz]	2.4	2.4	2.3	2.2	2.3	2.3	2.3	2.1			
Avg. Stride Length [m]	7.0	7.3	7.2	7.2	7.2	7.1	7.0	6.6			



Report Created: Fri 14 June 2024 19:00 GMT+10

[] Ranking at each section and finish

-:--- No data available at this section

NA No data available



Page 15/15



Race 7: TAB Class 2 Handicap - 2200m

14 June 2024 - 18:50



Track Rating: Soft 6, Weather: Fine, Rail Position: +7m 400m-W/Post; +9m Remainder

Section Field		\$				Overall 2:17.67 (0:11.29)	2000m 2:06.38 (0:12.17)	1800m 1:54.21 (0:12.56)	1600m 1:41.65 (0:12.62)	1400m 1:29.03 (0:12.74)	1200m 1:16.29 (0:12.84)	1000m 1:03.45 (0:13.17)	Last 600m 0:37.44	
Rank	TAB	Horse/Jockey	Barrier	Top Speed [km/h]	Fastest Section									Distance Travelled [m]
1	2	RING ME UP	1	61.4	0:11.65	2:17.67 [1]	2:06.02 [4]	1:53.66 [4]	1:41.18 [4]	1:28.67 [4]	1:15.99 [3]	1:03.15 [3]	0:37.10	
		James Orman		400m	Overall	(0:11.65)	(0:12.36)	(0:12.48)	(0:12.51)	(0:12.68)	(0:12.84)	(0:13.21)		
2	6	PLEADEEL	10	62.6	0:11.59	2:17.77 [2]	2:06.18 [3]	1:53.90 [3]	1:41.35 [3]	1:28.81 [3]	1:16.03 [4]	1:03.20 [4]	0:37.22	+7
		Jackson Murphy		400m	Overall	(0:11.59)	(0:12.28)	(0:12.55)	(0:12.54)	(0:12.78)	(0:12.83)	(0:13.19)		
3	8	AU REVOIR	8	61.9	0:11.34	2:17.86 [3]	2:06.52 [2]	1:54.25 [2]	1:41.65 [2]	1:29.08 [2]	1:16.33 [2]	1:03.47 [2]	0:37.41	+3
		Jake Bayliss		Overall	Overall	(0:11.34)	(0:12.27)	(0:12.60)	(0:12.57)	(0:12.75)	(0:12.86)	(0:13.22)		
4	4	TUKI TWELVE	4	59.9	0:12.17	2:18.08 [4]	2:05.47 [8]	1:53.23 [7]	1:40.72 [7]	1:28.29 [7]	1:15.55 [7]	1:02.84 [7]	0:37.25	+11
		Samantha Collett		600m	400m	(0:12.61)	(0:12.24)	(0:12.51)	(0:12.43)	(0:12.74)	(0:12.71)	(0:12.99)		
5	5	GIDDY GAN'S JOY	6	60.5	0:12.03	2:18.21 [5]	2:05.77 [7]	1:53.22 [8]	1:40.74 [8]	1:28.37 [8]	1:15.67 [8]	1:02.95 [8]	0:37.20	+0
		Emily Lang		400m	400m	(0:12.44)	(0:12.55)	(0:12.48)	(0:12.37)	(0:12.70)	(0:12.72)	(0:13.11)		
6	7	SECRET RED	2	61.1	0:12.06	2:18.23 [6]	2:06.17 [6]	1:53.71 [6]	1:41.25 [5]	1:28.84 [5]	1:16.13 [5]	1:03.51 [5]	0:37.44	-4
		Nathan Thomas		400m	Overall	(0:12.06)	(0:12.46)	(0:12.46)	(0:12.41)	(0:12.71)	(0:12.62)	(0:13.20)		
7	9	MATSUYAMA	5	62.5	0:11.29	2:18.50 [7]	2:07.21 [1]	1:55.04 [1]	1:42.48 [1]	1:29.86 [1]	1:17.12 [1]	1:04.28 [1]	0:38.27	-1
		Karl Zechner		Overall	Overall	(0:11.29)	(0:12.17)	(0:12.56)	(0:12.62)	(0:12.74)	(0:12.84)	(0:13.17)		
8	12	BRIEF SOJOURN	7	61.1	0:12.11	2:18.61 [8]	2:05.78 [9]	1:53.35 [9]	1:40.93 [9]	1:28.49 [9]	1:15.74 [9]	1:03.04 [9]	0:37.49	-1
		Nikita Beriman		400m	400m	(0:12.83)	(0:12.43)	(0:12.42)	(0:12.44)	(0:12.75)	(0:12.70)	(0:13.03)		
9	10	WILLNOTQUIT	12	60.9	0:12.16	2:19.61 [9]	2:06.70 [10]	1:54.17 [10]	1:41.84 [10]	1:29.44 [10]	1:16.63 [10]	1:03.93 [10]	0:38.35	+10
		Robbie Dolan		600m	400m	(0:12.91)	(0:12.53)	(0:12.33)	(0:12.40)	(0:12.81)	(0:12.70)	(0:12.97)		
10	1	MR PLUME	3	60.7	0:12.02	2:20.81 [10]	2:08.79 [5]	1:56.29 [5]	1:43.73 [6]	1:31.36 [6]	1:18.68 [6]	1:05.97 [6]	0:40.13	+10
		Adin Thompson		400m	Overall	(0:12.02)	(0:12.50)	(0:12.56)	(0:12.37)	(0:12.68)	(0:12.71)	(0:13.13)		

Scratched: Aiden (#3), Patti Waggin (#11)

Report Created: Fri 14 June 2024 19:17 GMT+10 (Note: Timing is based on position data)

[] Ranking at each section and finish .:--.- No data available at this section

NA No data available

SCN Saddle cloth number

DNF Did not finishDNT Did not track



Page 1/12



Race 7: TAB Class 2 Handicap - 2200m

14 June 2024 - 18:50



Track Rating: Soft 6, Weather: Fine, Rail Position: +7m 400m-W/Post; +9m Remainder

Section Field		5				800m 0:50.28 (0:12.84)	600m 0:37.44 (0:12.23)	400m 0:25.21 (0:12.22)	200m 0:12.99 (0:12.99)		Last 600m 0:37.44	
Rank	TAB	B Horse/Jockey	Barrier	Top Speed [km/h]	Fastest Section					Margin		Distance Travelled [m]
1	2	RING ME UP	1	61.4	0:11.65	0:49.94 [3]	0:37.10 [4]	0:24.86 [4]	0:12.96 [2]	2:17.67	0:37.10	
		James Orman		400m	Overall	(0:12.84)	(0:12.24)	(0:11.90)	(0:12.96)			
2	6	PLEADEEL	10	62.6	0:11.59	0:50.01 [4]	0:37.22 [3]	0:25.02 [3]	0:13.09 [1]	0.5L	0:37.22	+7
		Jackson Murphy		400m	Overall	(0:12.79)	(0:12.20)	(0:11.93)	(0:13.09)			
3	8	AU REVOIR	8	61.9	0:11.34	0:50.25 [2]	0:37.41 [2]	0:25.19 [2]	0:13.11 [3]	0.9L	0:37.41	+3
		Jake Bayliss		Overall	Overall	(0:12.84)	(0:12.22)	(0:12.08)	(0:13.11)			
4	4	TUKI TWELVE	4	59.9	0:12.17	0:49.85 [7]	0:37.25 [7]	0:24.96 [7]	0:12.79 [6]	2.2L	0:37.25	+11
		Samantha Collett		600m	400m	(0:12.60)	(0:12.29)	(0:12.17)	(0:12.79)			
5	5	GIDDY GAN'S JOY	6	60.5	0:12.03	0:49.84 [8]	0:37.20 [8]	0:24.88 [9]	0:12.85 [8]	2.7L	0:37.20	+0
		Emily Lang		400m	400m	(0:12.64)	(0:12.32)	(0:12.03)	(0:12.85)			
6	7	SECRET RED	2	61.1	0:12.06	0:50.31 [5]	0:37.44 [6]	0:25.23 [5]	0:12.97 [5]	2.8L	0:37.44	-4
		Nathan Thomas		400m	Overall	(0:12.87)	(0:12.21)	(0:12.26)	(0:12.97)			
7	9	MATSUYAMA	5	62.5	0:11.29	0:51.11 [1]	0:38.27 [1]	0:26.04 [1]	0:13.55 [4]	4.3L	0:38.27	-1
		Karl Zechner		Overall	Overall	(0:12.84)	(0:12.23)	(0:12.49)	(0:13.55)			
8	12	BRIEF SOJOURN	7	61.1	0:12.11	0:50.01 [9]	0:37.49 [9]	0:25.30 [8]	0:13.19 [9]	4.8L	0:37.49	-1
		Nikita Beriman		400m	400m	(0:12.52)	(0:12.19)	(0:12.11)	(0:13.19)			
9	10	WILLNOTQUIT	12	60.9	0:12.16	0:50.96 [10]	0:38.35 [10]	0:26.13 [10]	0:13.97 [10]	10.6L	0:38.35	+10
		Robbie Dolan		600m	400m	(0:12.61)	(0:12.22)	(0:12.16)	(0:13.97)			
10	1	MR PLUME	3	60.7	0:12.02	0:52.84 [6]	0:40.13 [5]	0:27.71 [6]	0:15.48 [7]	17.6L	0:40.13	+10
		Adin Thompson		400m	Overall	(0:12.71)	(0:12.42)	(0:12.23)	(0:15.48)			

Scratched: Aiden (#3), Patti Waggin (#11)

(Note: Timing is based on position data) Report Created: Fri 14 June 2024 19:17 GMT+10

[] Ranking at each section and finish No data available at this section

NA No data available SCN Saddle cloth number DNF Did not finish Did not track

DNT



Page 2/12



Horse/Jockey Name Ring Me Up Final Rank 1 Fastest Section Time (Section) 0:11.65 (Overall) Top Speed [km/h] (Section) 61.4 (400m) Race State Finished



Sunshine Coast QLD Professional

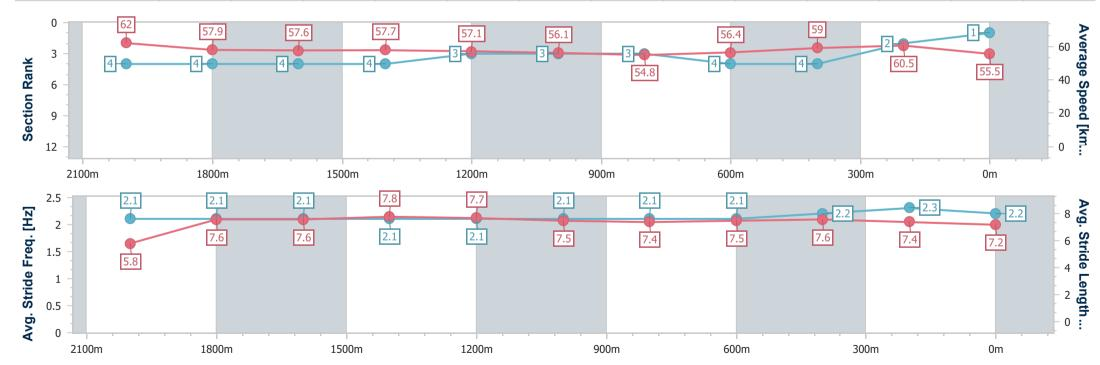
Race 7: TAB Class 2 Handicap - 2200m



14 June 2024 - 18:50

Track Rating: Soft 6, Weather: Fine, Rail Position: +7m 400m-W/Post; +9m Remainder

Section	Overall	2000m	1800m	1600m	1400m	1200m	1000m	800m	600m	400m	200m	
Section Times	2:17.67 [1] (0:11.65)	2:06.02 [4] (0:12.36)	1:53.66 [4] (0:12.48)	1:41.18 [4] (0:12.51)	1:28.67 [4] (0:12.68)	1:15.99 [3] (0:12.84)	1:03.15 [3] (0:13.21)	0:49.94 [3] (0:12.84)	0:37.10 [4] (0:12.24)	0:24.86 [4] (0:11.90)	0:12.96 [2] (0:12.96)	
Average Speed [km/h]	62.0	57.9	57.6	57.7	57.1	56.1	54.8	56.4	59.0	60.5	55.5	
Top Speed [km/h]	60.4	59.8	58.6	59.4	57.5	56.6	55.8	58.4	60.7	61.4	58.6	
Avg. Dist. to Rail [m]	6.3	1.3	0.2	1.5	2.0	2.1	2.0	1.1	0.4	1.9	1.1	
Avg. Stride Freq. [Hz]	2.1	2.1	2.1	2.1	2.1	2.1	2.1	2.1	2.2	2.3	2.2	
Avg. Stride Length [m]	5.8	7.6	7.6	7.8	7.7	7.5	7.4	7.5	7.6	7.4	7.2	



Report Created: Fri 14 June 2024 19:17 GMT+10

[] Ranking at each section and finish

-:--- No data available at this section

NA No data available





Horse/Jockey Name Pleadeel Final Rank 2 Fastest Section Time (Section) 0:11.59 (Overall) Top Speed [km/h] (Section) 62.6 (400m) Race State Finished



Sunshine Coast QLD Professional

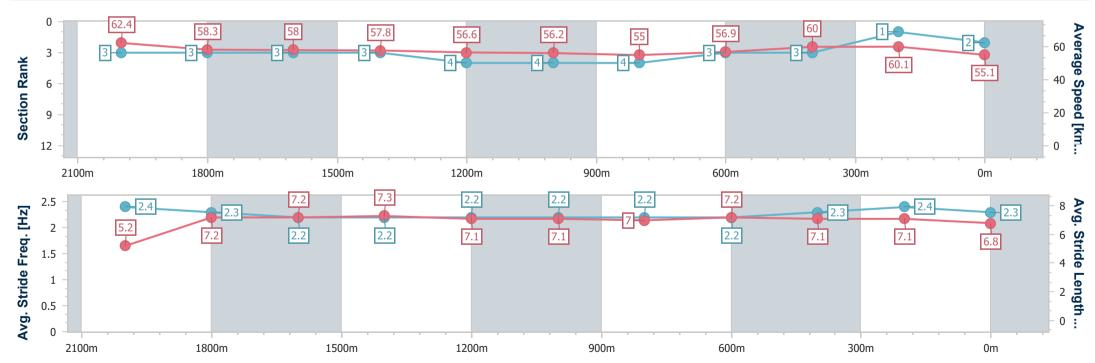
Race 7: TAB Class 2 Handicap - 2200m



14 June 2024 - 18:50

Track Rating: Soft 6, Weather: Fine, Rail Position: +7m 400m-W/Post; +9m Remainder

Section	Overall	2000m	1800m	1600m	1400m	1200m	1000m	800m	600m	400m	200m	
Section Times	2:17.77 [2] (0:11.59)	2:06.18 [3] (0:12.28)	1:53.90 [3] (0:12.55)	1:41.35 [3] (0:12.54)	1:28.81 [3] (0:12.78)	1:16.03 [4] (0:12.83)	1:03.20 [4] (0:13.19)	0:50.01 [4] (0:12.79)	0:37.22 [3] (0:12.20)	0:25.02 [3] (0:11.93)	0:13.09 [1] (0:13.09)	
Average Speed [km/h]	62.4	58.3	58.0	57.8	56.6	56.2	55.0	56.9	60.0	60.1	55.1	
Top Speed [km/h]	61.0	60.2	58.2	59.1	57.4	57.1	55.6	58.2	61.4	62.6	58.2	
Avg. Dist. to Rail [m]	7.6	0.7	1.3	2.7	2.9	3.1	2.6	2.0	2.2	4.9	4.3	
Avg. Stride Freq. [Hz]	2.4	2.3	2.2	2.2	2.2	2.2	2.2	2.2	2.3	2.4	2.3	
Avg. Stride Length [m]	5.2	7.2	7.2	7.3	7.1	7.1	7.0	7.2	7.1	7.1	6.8	



Report Created: Fri 14 June 2024 19:17 GMT+10

[] Ranking at each section and finish

-:--- No data available at this section

NA No data available



Page 4/12



Horse/Jockey Name Au Revoir Final Rank 3 Fastest Section Time (Section) Top Speed [km/h] (Section) 61.9 (Overall) Race State Finished



Sunshine Coast QLD Professional

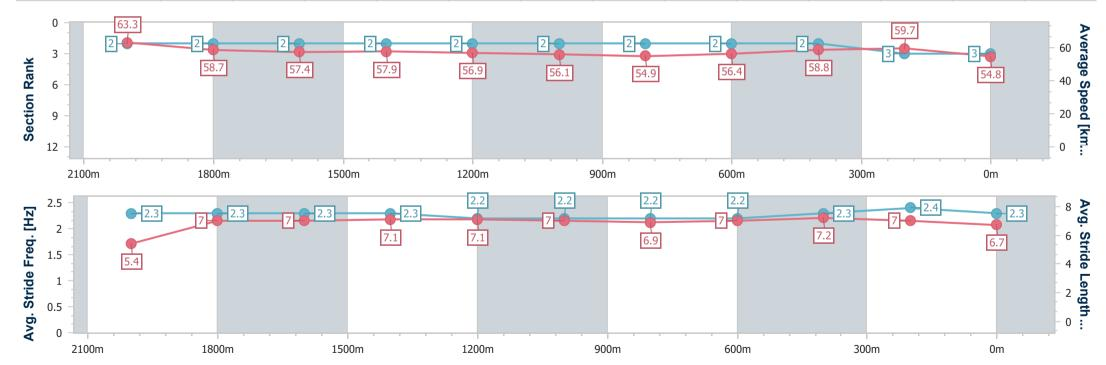
Race 7: TAB Class 2 Handicap - 2200m



14 June 2024 - 18:50

Track Rating: Soft 6, Weather: Fine, Rail Position: +7m 400m-W/Post; +9m Remainder

Section	Overall	2000m	1800m	1600m	1400m	1200m	1000m	800m	600m	400m	200m	
Section Times	2:17.86 [3] (0:11.34)	2:06.52 [2] (0:12.27)	1:54.25 [2] (0:12.60)	1:41.65 [2] (0:12.57)	1:29.08 [2] (0:12.75)	1:16.33 [2] (0:12.86)	1:03.47 [2] (0:13.22)	0:50.25 [2] (0:12.84)	0:37.41 [2] (0:12.22)	0:25.19 [2] (0:12.08)	0:13.11 [3] (0:13.11)	
Average Speed [km/h]	63.3	58.7	57.4	57.9	56.9	56.1	54.9	56.4	58.8	59.7	54.8	
Top Speed [km/h]	61.9	60.1	58.4	58.5	57.7	57.1	55.8	58.5	60.6	61.0	57.3	
Avg. Dist. to Rail [m]	7.5	0.6	1.2	2.9	3.4	3.3	2.6	1.2	0.4	1.4	2.2	
Avg. Stride Freq. [Hz]	2.3	2.3	2.3	2.3	2.2	2.2	2.2	2.2	2.3	2.4	2.3	
Avg. Stride Length [m]	5.4	7.0	7.0	7.1	7.1	7.0	6.9	7.0	7.2	7.0	6.7	



Report Created: Fri 14 June 2024 19:17 GMT+10

[] Ranking at each section and finish

-:--- No data available at this section

NA No data available



Page 5/12



Horse/Jockey Name Final Rank Fastest Section Time (Section) Top Speed [km/h] (Section) Race State Tuki Twelve 4 0:12.17 (400m) 59.9 (600m) Finished



Sunshine Coast QLD Professional

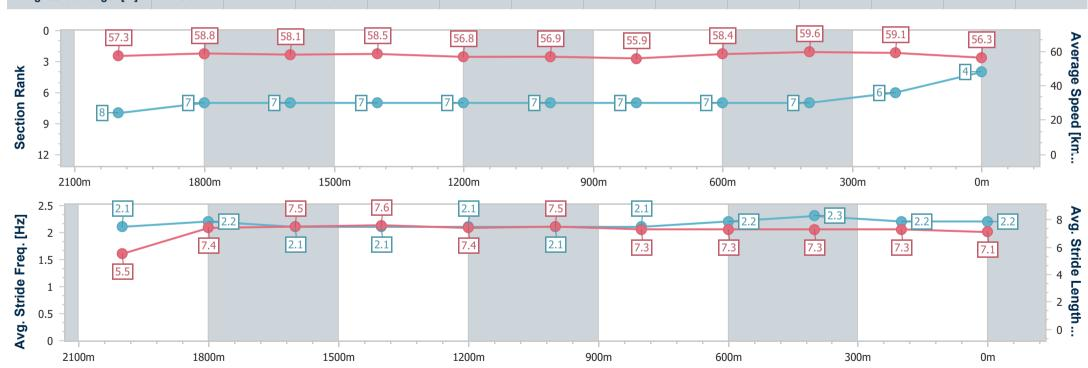
Race 7: TAB Class 2 Handicap - 2200m



14 June 2024 - 18:50

Track Rating: Soft 6, Weather: Fine, Rail Position: +7m 400m-W/Post; +9m Remainder

Section	Overall	2000m	1800m	1600m	1400m	1200m	1000m	800m	600m	400m	200m	
Section Times	2:18.08 [4] (0:12.61)	2:05.47 [8] (0:12.24)	1:53.23 [7] (0:12.51)	1:40.72 [7] (0:12.43)	1:28.29 [7] (0:12.74)	1:15.55 [7] (0:12.71)	1:02.84 [7] (0:12.99)	0:49.85 [7] (0:12.60)	0:37.25 [7] (0:12.29)	0:24.96 [7] (0:12.17)	0:12.79 [6] (0:12.79)	
Average Speed [km/h]	57.3	58.8	58.1	58.5	56.8	56.9	55.9	58.4	59.6	59.1	56.3	
Top Speed [km/h]	57.7	59.5	58.5	58.9	57.9	57.3	57.2	59.5	59.9	59.6	58.7	
Avg. Dist. to Rail [m]	5.7	0.7	1.6	3.0	3.0	3.2	3.3	3.6	2.9	4.1	4.2	
Avg. Stride Freq. [Hz]	2.1	2.2	2.1	2.1	2.1	2.1	2.1	2.2	2.3	2.2	2.2	
Avg. Stride Length [m]	5.5	7.4	7.5	7.6	7.4	7.5	7.3	7.3	7.3	7.3	7.1	



Report Created: Fri 14 June 2024 19:17 GMT+10

[] Ranking at each section and finish

-:--- No data available at this section

NA No data available



Page 6/12



Horse/Jockey Name Giddy Gan's Joy Final Rank 5 Fastest Section Time (Section) Top Speed [km/h] (Section) Race State Giddy Gan's Joy 60:12.03 (400m) Finished



Sunshine Coast QLD Professional

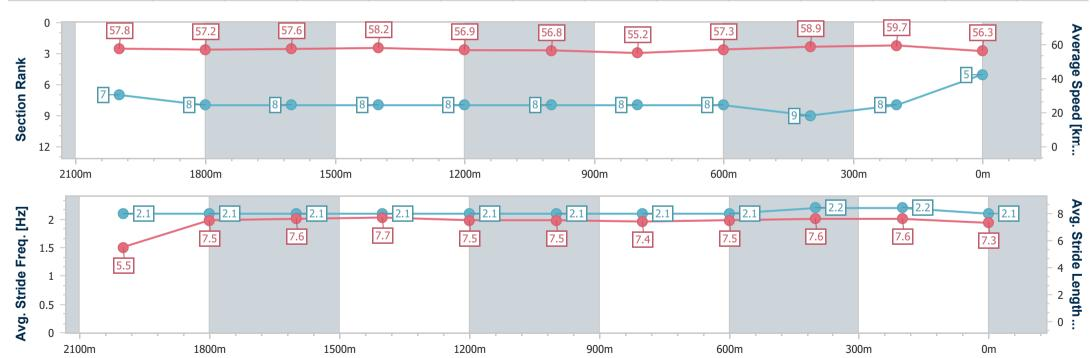
Race 7: TAB Class 2 Handicap - 2200m



14 June 2024 - 18:50

Track Rating: Soft 6, Weather: Fine, Rail Position: +7m 400m-W/Post; +9m Remainder

Section	Overall	2000m	1800m	1600m	1400m	1200m	1000m	800m	600m	400m	200m	
Section Times	2:18.21 [5] (0:12.44)	2:05.77 [7] (0:12.55)	1:53.22 [8] (0:12.48)	1:40.74 [8] (0:12.37)	1:28.37 [8] (0:12.70)	1:15.67 [8] (0:12.72)	1:02.95 [8] (0:13.11)	0:49.84 [8] (0:12.64)	0:37.20 [8] (0:12.32)	0:24.88 [9] (0:12.03)	0:12.85 [8] (0:12.85)	
Average Speed [km/h]	57.8	57.2	57.6	58.2	56.9	56.8	55.2	57.3	58.9	59.7	56.3	
Top Speed [km/h]	57.4	58.4	58.0	58.9	58.3	57.3	56.6	59.2	59.7	60.5	58.7	
Avg. Dist. to Rail [m]	6.1	0.8	0.5	0.8	1.2	2.0	2.0	1.4	1.1	2.6	2.9	
Avg. Stride Freq. [Hz]	2.1	2.1	2.1	2.1	2.1	2.1	2.1	2.1	2.2	2.2	2.1	
Avg. Stride Length [m]	5.5	7.5	7.6	7.7	7.5	7.5	7.4	7.5	7.6	7.6	7.3	



Report Created: Fri 14 June 2024 19:17 GMT+10

[] Ranking at each section and finish

-:--- No data available at this section

NA No data available



Page 7/12



Horse/Jockey Name Final Rank Fastest Section Time (Section) Top Speed [km/h] (Section) Race State Secret Red 0:12.06 (Overall) 61.1 (400m) Finished



Sunshine Coast QLD Professional

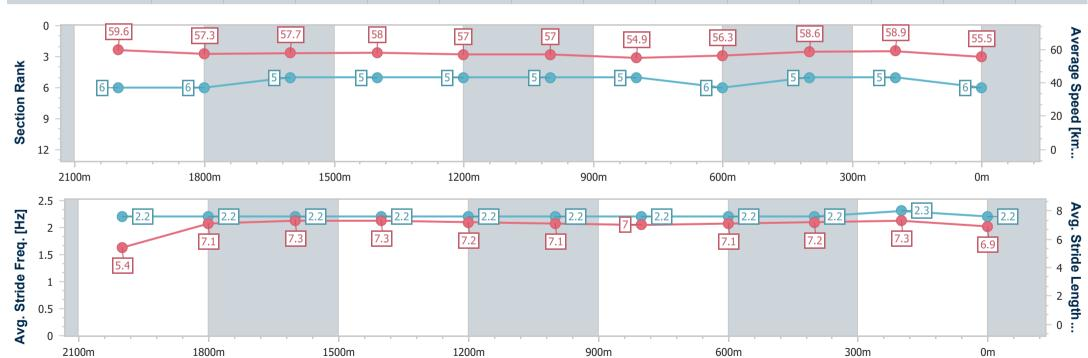
Race 7: TAB Class 2 Handicap - 2200m



14 June 2024 - 18:50

Track Rating: Soft 6, Weather: Fine, Rail Position: +7m 400m-W/Post; +9m Remainder

Section	Overall	2000m	1800m	1600m	1400m	1200m	1000m	800m	600m	400m	200m	
Section Times	2:18.23 [6] (0:12.06)	2:06.17 [6] (0:12.46)	1:53.71 [6] (0:12.46)	1:41.25 [5] (0:12.41)	1:28.84 [5] (0:12.71)	1:16.13 [5] (0:12.62)	1:03.51 [5] (0:13.20)	0:50.31 [5] (0:12.87)	0:37.44 [6] (0:12.21)	0:25.23 [5] (0:12.26)	0:12.97 [5] (0:12.97)	
Average Speed [km/h]	59.6	57.3	57.7	58.0	57.0	57.0	54.9	56.3	58.6	58.9	55.5	
Top Speed [km/h]	59.6	59.0	59.2	58.7	59.8	60.3	56.2	57.7	60.2	61.1	57.1	
Avg. Dist. to Rail [m]	6.0	1.6	0.7	1.2	1.6	2.3	2.1	1.2	1.0	0.8	0.4	
Avg. Stride Freq. [Hz]	2.2	2.2	2.2	2.2	2.2	2.2	2.2	2.2	2.2	2.3	2.2	
Avg. Stride Length [m]	5.4	7.1	7.3	7.3	7.2	7.1	7.0	7.1	7.2	7.3	6.9	



Report Created: Fri 14 June 2024 19:17 GMT+10

[] Ranking at each section and finish

-:--- No data available at this section

NA No data available



Page 8/12



Horse/Jockey Name Matsuyama Final Rank 7 Fastest Section Time (Section) 0:11.29 (Overall) Top Speed [km/h] (Section) 62.5 (Overall) Race State Finished



Sunshine Coast QLD Professional

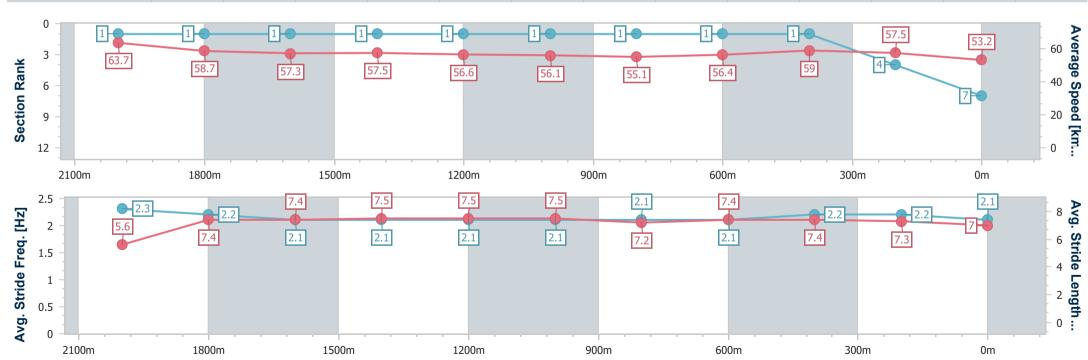
Race 7: TAB Class 2 Handicap - 2200m



14 June 2024 - 18:50

Track Rating: Soft 6, Weather: Fine, Rail Position: +7m 400m-W/Post; +9m Remainder

Section	Overall	2000m	1800m	1600m	1400m	1200m	1000m	800m	600m	400m	200m	
Section Times	2:18.50 [7] (0:11.29)	2:07.21 [1] (0:12.17)	1:55.04 [1] (0:12.56)	1:42.48 [1] (0:12.62)	1:29.86 [1] (0:12.74)	1:17.12 [1] (0:12.84)	1:04.28 [1] (0:13.17)	0:51.11 [1] (0:12.84)	0:38.27 [1] (0:12.23)	0:26.04 [1] (0:12.49)	0:13.55 [4] (0:13.55)	
Average Speed [km/h]	63.7	58.7	57.3	57.5	56.6	56.1	55.1	56.4	59.0	57.5	53.2	
Top Speed [km/h]	62.5	62.0	58.1	58.1	57.9	56.8	55.2	58.1	59.5	59.0	55.3	
Avg. Dist. to Rail [m]	5.9	1.6	0.3	1.8	2.1	2.2	2.0	1.2	0.2	0.5	0.2	
Avg. Stride Freq. [Hz]	2.3	2.2	2.1	2.1	2.1	2.1	2.1	2.1	2.2	2.2	2.1	
Avg. Stride Length [m]	5.6	7.4	7.4	7.5	7.5	7.5	7.2	7.4	7.4	7.3	7.0	



Report Created: Fri 14 June 2024 19:17 GMT+10

[] Ranking at each section and finish

-:--- No data available at this section

NA No data available



Page 9/12



Horse/Jockey Name Final Rank Fastest Section Time (Section) Top Speed [km/h] (Section) Brief Sojourn 8 0:12.11 (400m) 61.1 (400m)

Finished



Sunshine Coast QLD Professional

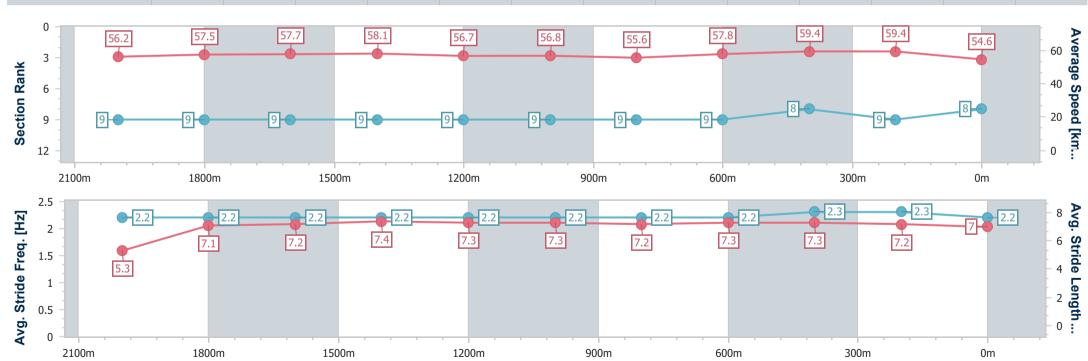
Race 7: TAB Class 2 Handicap - 2200m



14 June 2024 - 18:50

Track Rating: Soft 6, Weather: Fine, Rail Position: +7m 400m-W/Post; +9m Remainder

Section	Overall	2000m	1800m	1600m	1400m	1200m	1000m	800m	600m	400m	200m	
Section Times	2:18.61 [8] (0:12.83)	2:05.78 [9] (0:12.43)	1:53.35 [9] (0:12.42)	1:40.93 [9] (0:12.44)	1:28.49 [9] (0:12.75)	1:15.74 [9] (0:12.70)	1:03.04 [9] (0:13.03)	0:50.01 [9] (0:12.52)	0:37.49 [9] (0:12.19)	0:25.30 [8] (0:12.11)	0:13.19 [9] (0:13.19)	
Average Speed [km/h]	56.2	57.5	57.7	58.1	56.7	56.8	55.6	57.8	59.4	59.4	54.6	
Top Speed [km/h]	58.4	58.3	58.8	59.1	58.0	57.7	56.3	60.2	60.8	61.1	57.7	
Avg. Dist. to Rail [m]	6.5	1.9	0.6	1.3	1.8	2.2	1.9	1.3	0.9	0.6	0.9	
Avg. Stride Freq. [Hz]	2.2	2.2	2.2	2.2	2.2	2.2	2.2	2.2	2.3	2.3	2.2	
Avg. Stride Length [m]	5.3	7.1	7.2	7.4	7.3	7.3	7.2	7.3	7.3	7.2	7.0	



Report Created: Fri 14 June 2024 19:17 GMT+10

[] Ranking at each section and finish

-:--- No data available at this section

NA No data available



Page 10/12



Horse/Jockey Name Willnotquit Final Rank 9 Fastest Section Time (Section) Top Speed [km/h] (Section) Race State Willnotquit 60.12.16 (400m) Finished



Sunshine Coast QLD Professional

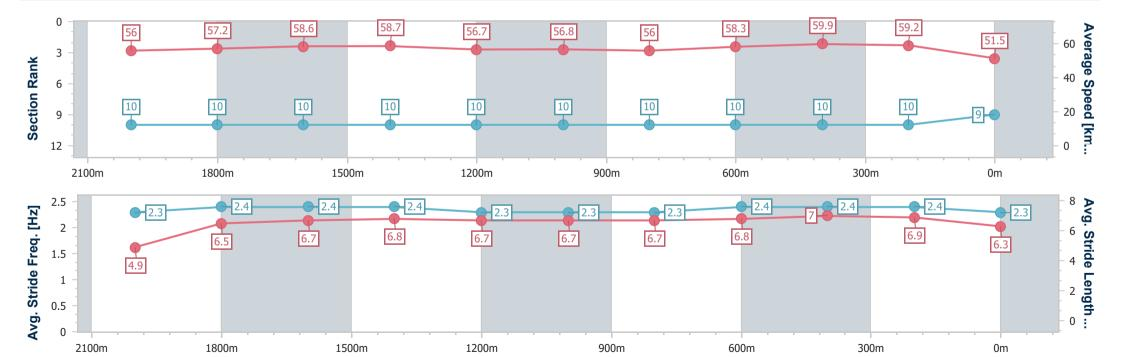
Race 7: TAB Class 2 Handicap - 2200m



14 June 2024 - 18:50

Track Rating: Soft 6, Weather: Fine, Rail Position: +7m 400m-W/Post; +9m Remainder

Section	Overall	2000m	1800m	1600m	1400m	1200m	1000m	800m	600m	400m	200m	
Section Times	2:19.61 [9] (0:12.91)	2:06.70 [10] (0:12.53)	1:54.17 [10] (0:12.33)	1:41.84 [10] (0:12.40)	1:29.44 [10] (0:12.81)	1:16.63 [10] (0:12.70)	1:03.93 [10] (0:12.97)	0:50.96 [10] (0:12.61)	0:38.35 [10] (0:12.22)	0:26.13 [10] (0:12.16)	0:13.97 [10] (0:13.97)	
Average Speed [km/h]	56.0	57.2	58.6	58.7	56.7	56.8	56.0	58.3	59.9	59.2	51.5	
Top Speed [km/h]	58.0	58.4	60.3	59.6	57.9	57.6	57.9	60.0	60.9	60.3	57.5	
Avg. Dist. to Rail [m]	6.9	0.8	1.2	4.1	3.5	3.2	2.8	3.5	3.0	3.8	4.2	
Avg. Stride Freq. [Hz]	2.3	2.4	2.4	2.4	2.3	2.3	2.3	2.4	2.4	2.4	2.3	
Avg. Stride Length [m]	4.9	6.5	6.7	6.8	6.7	6.7	6.7	6.8	7.0	6.9	6.3	



Report Created: Fri 14 June 2024 19:17 GMT+10

[] Ranking at each section and finish

-:--- No data available at this section

NA No data available



Page 11/12



Horse/Jockey Name Mr Plume Final Rank 10 Fastest Section Time (Section) 0:12.02 (Overall) Top Speed [km/h] (Section) 60.7 (400m) Race State Finished



Sunshine Coast QLD Professional

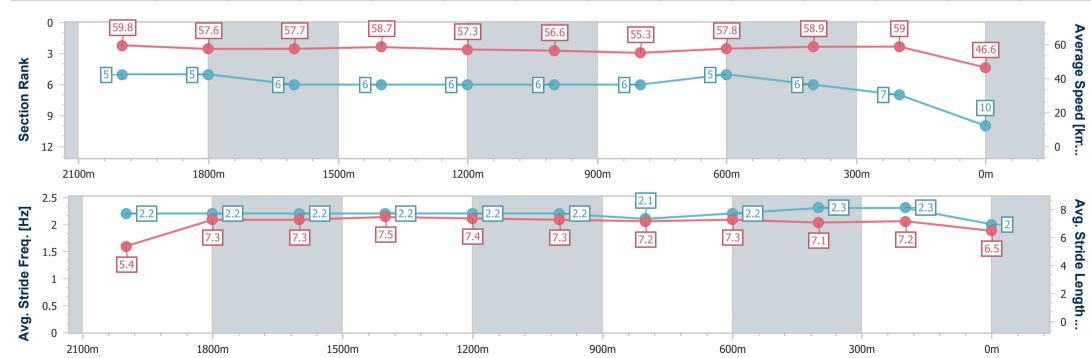
Race 7: TAB Class 2 Handicap - 2200m



14 June 2024 - 18:50

Track Rating: Soft 6, Weather: Fine, Rail Position: +7m 400m-W/Post; +9m Remainder

Section	Overall	2000m	1800m	1600m	1400m	1200m	1000m	800m	600m	400m	200m	
Section Times	2:20.81 [10] (0:12.02)	2:08.79 [5] (0:12.50)	1:56.29 [5] (0:12.56)	1:43.73 [6] (0:12.37)	1:31.36 [6] (0:12.68)	1:18.68 [6] (0:12.71)	1:05.97 [6] (0:13.13)	0:52.84 [6] (0:12.71)	0:40.13 [5] (0:12.42)	0:27.71 [6] (0:12.23)	0:15.48 [7] (0:15.48)	
Average Speed [km/h]	59.8	57.6	57.7	58.7	57.3	56.6	55.3	57.8	58.9	59.0	46.6	
Top Speed [km/h]	59.2	59.0	58.6	58.9	57.9	57.7	56.4	59.1	60.7	60.7	57.4	
Avg. Dist. to Rail [m]	5.7	0.8	1.6	3.1	3.0	3.2	3.0	3.2	3.2	2.3	2.8	
Avg. Stride Freq. [Hz]	2.2	2.2	2.2	2.2	2.2	2.2	2.1	2.2	2.3	2.3	2.0	
Avg. Stride Length [m]	5.4	7.3	7.3	7.5	7.4	7.3	7.2	7.3	7.1	7.2	6.5	



Report Created: Fri 14 June 2024 19:17 GMT+10

[] Ranking at each section and finish

-:--- No data available at this section

NA No data available



Page 12/12