

# Townsville QLD Professional Race 2: GREAT NORTHERN QTIS Two-Year-Old & Three-Year-Old Maiden Handicap - 1000m 13 June 2024 - 12:57



### Track Rating: Good 4, Weather: Fine, Rail Position: +3m 1000m-W/Post; True Remainder

Sectio Field		s				Overall 0:57.00 (0:12.79)	800m 0:44.21 (0:10.00)	600m 0:34.21 (0:10.86)	400m 0:23.35 (0:11.57)	200m 0:11.78 (0:11.78)		Last 600m 0:34.21	
Rank	TA	B Horse/Jockey	Barrier	Top Speed [km/h]	Fastest Section						Margin		Distance Travelled [m]
1	9	ROTH 'N' BUBBLE	6	72.4	0:10.19	0:57.00 [1]	0:44.02 [6]	0:33.83 [6]	0:23.01 [5]	0:11.78 [1]	0:57.00	0:33.83	
		Carl Spry		800m	800m	(0:12.98)	(0:10.19)	(0:10.82)	(0:11.23)	(0:11.78)			
2	3	SUPER FREEZE	3	72.0	0:10.04	0:57.53 [2]	0:44.65 [4]	0:34.61 [3]	0:23.73 [2]	0:12.17 [3]	3.16L	0:34.61	+2
		Adrian Layt		800m	800m	(0:12.88)	(0:10.04)	(0:10.88)	(0:11.56)	(0:12.17)			
3	6	STEP TO SUCCESS	11	71.6	0:10.28	0:57.61 [3]	0:44.74 [3]	0:34.46 [5]	0:23.50 [6]	0:12.03 [5]	3.6L	0:34.46	+3
		Justin Stanley		800m	800m	(0:12.87)	(0:10.28)	(0:10.96)	(0:11.47)	(0:12.03)			
4	10	MAGIC INTENT	2	72.4	0:09.89	0:57.67 [4]	0:44.77 [5]	0:34.88 [1]	0:24.02 [1]	0:12.43 [2]	3.94L	0:34.88	-4
		Nathan Thomas		800m	800m	(0:12.90)	(0:09.89)	(0:10.86)	(0:11.59)	(0:12.43)			
5	7	CARE TAKER	4	70.6	0:10.20	0:57.67 [5]	0:44.33 [11]	0:34.13 [9]	0:23.43 [7]	0:11.93 [7]	3.99L	0:34.13	-3
		Jackson Murphy		800m	800m	(0:13.34)	(0:10.20)	(0:10.70)	(0:11.50)	(0:11.93)			
6	13	SHIHO	5	70.6	0:10.13	0:58.24 [6]	0:45.38 [2]	0:35.25 [4]	0:24.34 [4]	0:12.65 [6]	7.32L	0:35.25	+0
		Chelsea Jokic		600m	800m	(0:12.86)	(0:10.13)	(0:10.91)	(0:11.69)	(0:12.65)			
7	12	WHENHARRY METELSIE	1	70.6	0:10.09	0:58.41 [7]	0:45.23 [7]	0:35.14 [7]	0:23.99 [8]	0:12.29 [8]	8.33L	0:35.14	-3
		Adam Spinks		800m	800m	(0:13.18)	(0:10.09)	(0:11.15)	(0:11.70)	(0:12.29)			
8	4	HEEZA HUBSESSION	9	71.3	0:10.03	0:58.51 [8]	0:45.72 [1]	0:35.69 [2]	0:24.66 [3]	0:12.94 [4]	8.88L	0:35.69	+5
		Graham Kliese		800m	800m	(0:12.79)	(0:10.03)	(0:11.03)	(0:11.72)	(0:12.94)			
9	8	CRIMSON ECHO	10	70.9	0:10.38	0:58.80 [9]	0:45.56 [8]	0:35.18 [11]	0:23.69 [11]	0:11.97 [10]	10.62L	0:35.18	+5
		Denicious Smith		800m	800m	(0:13.24)	(0:10.38)	(0:11.49)	(0:11.72)	(0:11.97)			
10	5	HEROIC NIC	7	71.6	0:10.16	0:58.83 [10]	0:45.51 [10]	0:35.35 [8]	0:24.31 [9]	0:12.16 [9]	10.78L	0:35.35	+0
		Lacey Morrison		800m	800m	(0:13.32)	(0:10.16)	(0:11.04)	(0:12.15)	(0:12.16)			

Scratched: Jungle Juice (#2), Come On Let's Kiss (#11)

Report Created: Thu 13 June 2024 13:30 GMT+10 (Note: Timing is based on position data)

- [] Ranking at each section and finish
- -:--- No data available at this section

NA No data available

**SCN** Saddle cloth number

**DNF** Did not finish

DNT Did not track



Page 1/13



Townsville QLD Professional Race 2: GREAT NORTHERN QTIS Two-Year-Old & Three-Year-Old Maiden Handicap - 1000m 13 June 2024 - 12:57



## Track Rating: Good 4, Weather: Fine, Rail Position: +3m 1000m-W/Post; True Remainder

Sect Field							Overall 0:57.00 (0:12.79)	800m 0:44.21 (0:10.00)	600m 0:34.21 (0:10.86)	400m 0:23.35 (0:11.57)	200m 0:11.78 (0:11.78)		Last 600m 0:34.21	
Ran	<b>k</b> 1	ГАВ	Horse/Jockey	Barrier	Top Speed [km/h]	Fastest Section						Margin		Distance Travelled [m]
11		1	FEARGACH	8	70.2	0:10.31	1:03.80 [11]	0:50.54 [9]	0:40.23 [10]	0:28.73 [10]	0:16.36 [11]	40.02L	0:40.23	+2
			Nathan Day		800m	800m	(0:13.26)	(0:10.31)	(0:11.50)	(0:12.37)	(0:16.36)			

Scratched: Jungle Juice (#2), Come On Let's Kiss (#11)

Report Created: Thu 13 June 2024 13:30 GMT+10 (Note: Timing is based on position data)

- [] Ranking at each section and finish
- -:--- No data available at this section

NA No data available

SCN Saddle cloth number DNF Did not finish

DNT Did not track



Horse/Jockey Name	Roth 'N' Bubble
Final Rank	1
Fastest Section Time (Section)	0:10.19 (800m)
Top Speed [km/h] (Section)	72.4 (800m)
Race State	Finished

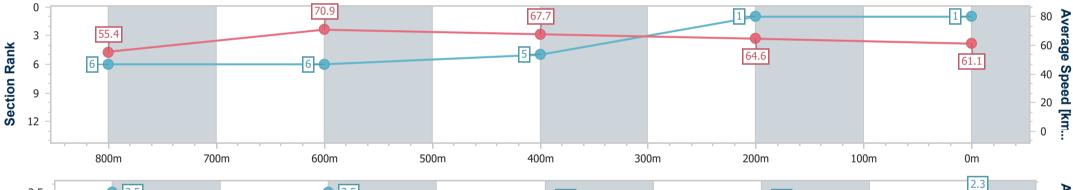
Race 2: GREAT NORTHERN QTIS Two-Year-Old & Three-Year-Old Maiden Handicap - 1000m

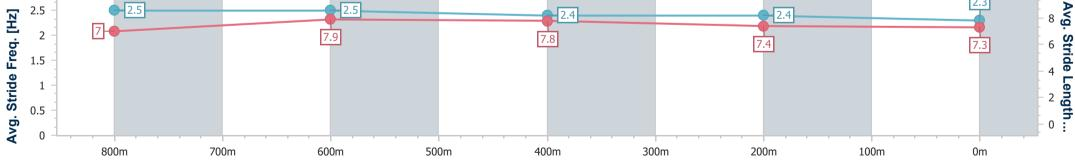
13 June 2024 - 12:57

Track Rating: Good 4, Weather: Fine, Rail Position: +3m 1000m-W/Post; True Remainder

Section	Overall	800m	600m	400m	200m				
Section Times	0:57.00 [1] (0:12.98)	0:44.02 [6] (0:10.19)	0:33.83 [6] (0:10.82)	0:23.01 [5] (0:11.23)	0:11.78 [1] (0:11.78)				
Average Speed [km/h]	55.4	70.9	67.7	64.6	61.1				
Top Speed [km/h]	72.0	72.4	69.8	67.1	64.0				
Avg. Dist. to Rail [m]	8.1	5.4	3.8	4.1	4.1				
Avg. Stride Freq. [Hz]	2.5	2.5	2.4	2.4	2.3				
Avg. Stride Length [m]	7.0	7.9	7.8	7.4	7.3				

RACING





Report Created: Thu 13 June 2024 13:30 GMT+10

[] Ranking at each section and finish

-:--- No data available at this section

NA No data available



Page 3/13

ADL

Horse/Jockey Name	Super Freeze
Final Rank	2
Fastest Section Time (Section)	0:10.04 (800m)
Top Speed [km/h] (Section)	72.0 (800m)
Race State	Finished

#### Townsville QLD Professional

ADL

Page 4/13

TRIPLESDATA

Race 2: GREAT NORTHERN QTIS Two-Year-Old & Three-Year-Old Maiden Handicap - 1000m

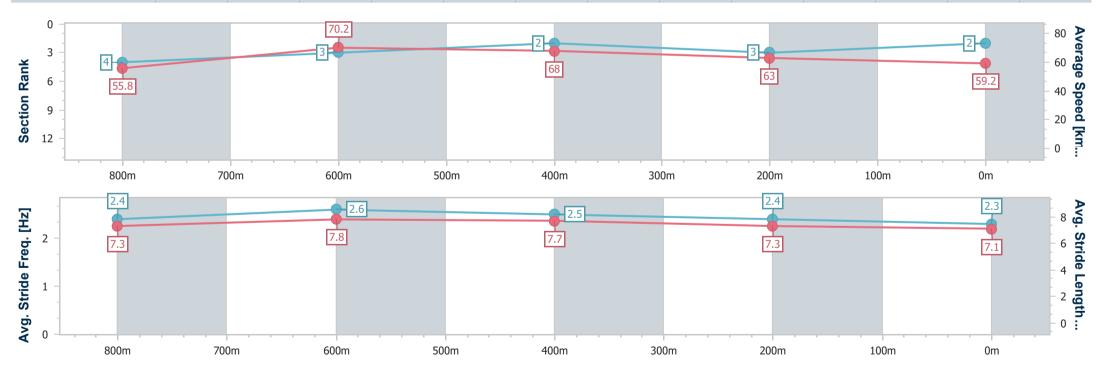
13 June 2024 - 12:57

Track Rating: Good 4, Weather: Fine, Rail Position: +3m 1000m-W/Post; True Remainder

data processed by

Section	Overall	800m	600m	400m	200m				
Section Times	0:57.53 [2] (0:12.88)	0:44.65 [4] (0:10.04)	0:34.61 [3] (0:10.88)	0:23.73 [2] (0:11.56)	0:12.17 [3] (0:12.17)				
Average Speed [km/h]	55.8	70.2	68.0	63.0	59.2				
Top Speed [km/h]	71.6	72.0	71.1	65.2	61.3				
Avg. Dist. to Rail [m]	5.2	3.9	5.8	7.4	7.4				
Avg. Stride Freq. [Hz]	2.4	2.6	2.5	2.4	2.3				
Avg. Stride Length [m]	7.3	7.8	7.7	7.3	7.1				

RACING



Report Created: Thu 13 June 2024 13:30 GMT+10

[] Ranking at each section and finish

No data available at this section  $\{a_i^*\}_{i=1,\dots,n-1}$ 

No data available NA

Horse/Jockey Name	Step To Success
Final Rank	3
Fastest Section Time (Section)	0:10.28 (800m)
Top Speed [km/h] (Section)	71.6 (800m)
Race State	Finished

ADL

Page 5/13

TRIPLESDATA

Race 2: GREAT NORTHERN QTIS Two-Year-Old & Three-Year-Old Maiden Handicap - 1000m

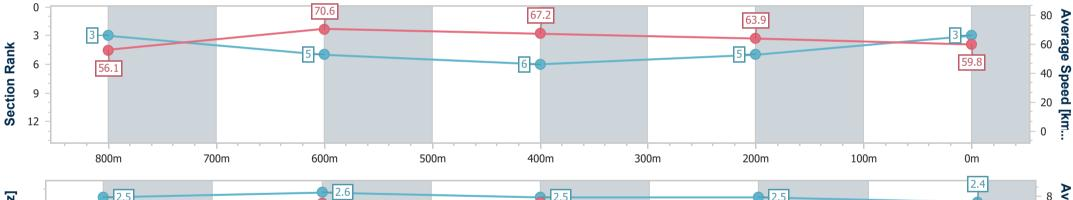
13 June 2024 - 12:57

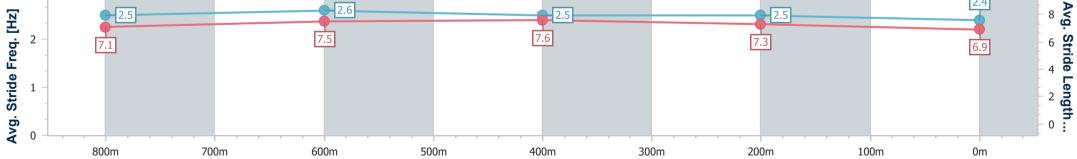
Track Rating: Good 4, Weather: Fine, Rail Position: +3m 1000m-W/Post; True Remainder

data processed by

Section	Overall	800m	600m	400m	200m				
Section Times	0:57.61 [3] (0:12.87)	0:44.74 [3] (0:10.28)	0:34.46 [5] (0:10.96)	0:23.50 [6] (0:11.47)	0:12.03 [5] (0:12.03)				
Average Speed [km/h]	56.1	70.6	67.2	63.9	59.8				
Top Speed [km/h]	71.3	71.6	70.4	65.6	62.8				
Avg. Dist. to Rail [m]	13.1	6.2	4.7	9.1	9.2				
Avg. Stride Freq. [Hz]	2.5	2.6	2.5	2.5	2.4				
Avg. Stride Length [m]	7.1	7.5	7.6	7.3	6.9				

RACING





Report Created: Thu 13 June 2024 13:30 GMT+10

[] Ranking at each section and finish

-:--- No data available at this section

Horse/Jockey Name	Magic Intent
Final Rank	4
Fastest Section Time (Section)	0:09.89 (800m)
Top Speed [km/h] (Section)	72.4 (800m)
Race State	Finished

#### Townsville QLD Professional

Race 2: GREAT NORTHERN QTIS Two-Year-Old & Three-Year-Old Maiden Handicap - 1000m

13 June 2024 - 12:57

ADL

Page 6/13

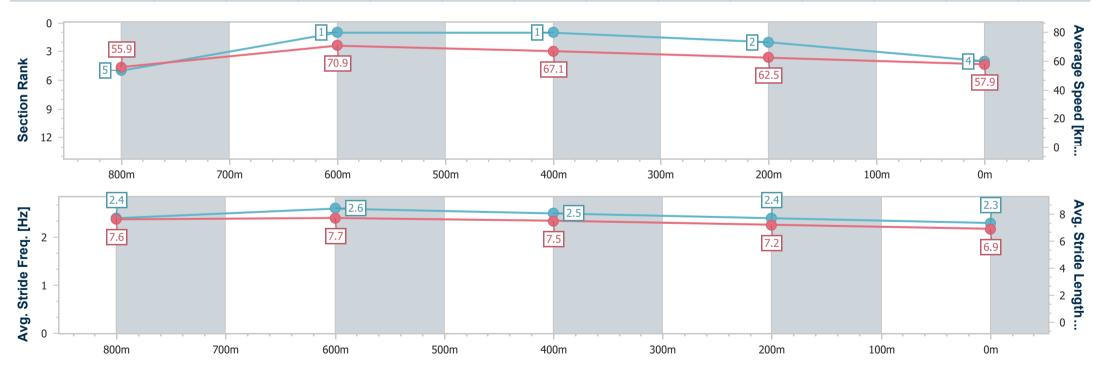
TRIPLESDATA

Track Rating: Good 4, Weather: Fine, Rail Position: +3m 1000m-W/Post; True Remainder

data processed by

Section	Overall	800m	600m	400m	200m				
Section Times	0:57.67 [4] (0:12.90)	0:44.77 [5] (0:09.89)	0:34.88 [1] (0:10.86)	0:24.02 [1] (0:11.59)	0:12.43 [2] (0:12.43)				
Average Speed [km/h]	55.9	70.9	67.1	62.5	57.9				
Top Speed [km/h]	70.6	72.4	69.8	65.1	62.0				
Avg. Dist. to Rail [m]	3.1	1.9	2.2	3.2	2.5				
Avg. Stride Freq. [Hz]	2.4	2.6	2.5	2.4	2.3				
Avg. Stride Length [m]	7.6	7.7	7.5	7.2	6.9				

RACING



Report Created: Thu 13 June 2024 13:30 GMT+10

[] Ranking at each section and finish

No data available at this section  $\{a_i^*\}_{i=1,\dots,n-1}$ 

No data available NA

Horse/Jockey Name	Care Taker
Final Rank	5
Fastest Section Time (Section)	0:10.20 (800m)
Top Speed [km/h] (Section)	70.6 (800m)
Race State	Finished

#### Townsville QLD Professional

ADL

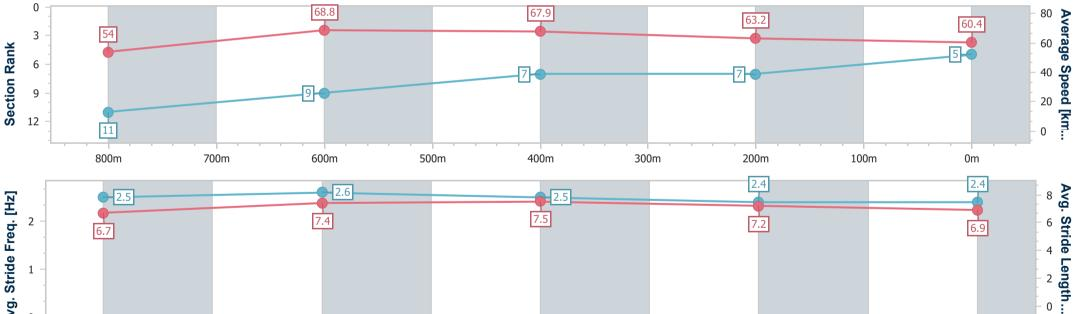
Race 2: GREAT NORTHERN QTIS Two-Year-Old & Three-Year-Old Maiden Handicap - 1000m

13 June 2024 - 12:57

Track Rating: Good 4, Weather: Fine, Rail Position: +3m 1000m-W/Post; True Remainder

Section	Overall	800m	600m	400m	200m				
Section Times	0:57.67 [5] (0:13.34)	0:44.33 [11] (0:10.20)	0:34.13 [9] (0:10.70)	0:23.43 [7] (0:11.50)	0:11.93 [7] (0:11.93)				
Average Speed [km/h]	54.0	68.8	67.9	63.2	60.4				
Top Speed [km/h]	70.2	70.6	70.3	65.0	62.6				
Avg. Dist. to Rail [m]	6.2	2.4	1.9	7.2	11.4				
Avg. Stride Freq. [Hz]	2.5	2.6	2.5	2.4	2.4				
Avg. Stride Length [m]	6.7	7.4	7.5	7.2	6.9				

RACING



Avg. Stride Freq. [Hz] 0 800m 700m 600m 500m 400m 300m 200m 100m 0m

Report Created: Thu 13 June 2024 13:30 GMT+10

[] Ranking at each section and finish

No data available at this section  $\{a_i^*\}_{i=1,\dots,n-1}$ 

No data available NA



Page 7/13

Horse/Jockey Name	Shiho
Final Rank	6
Fastest Section Time (Section)	0:10.13 (800m)
Top Speed [km/h] (Section)	70.6 (600m)
Race State	Finished



ADL

Page 8/13

TRIPLESDATA

Race 2: GREAT NORTHERN QTIS Two-Year-Old & Three-Year-Old Maiden Handicap - 1000m

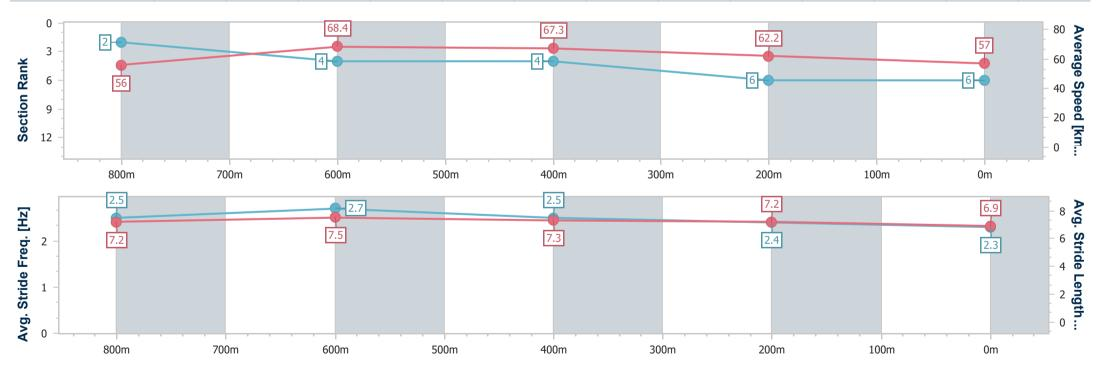
13 June 2024 - 12:57

Track Rating: Good 4, Weather: Fine, Rail Position: +3m 1000m-W/Post; True Remainder

data processed by

Section	Overall	800m	600m	400m	200m				
Section Times	0:58.24 [6] (0:12.86)	0:45.38 [2] (0:10.13)	0:35.25 [4] (0:10.91)	0:24.34 [4] (0:11.69)	0:12.65 [6] (0:12.65)				
Average Speed [km/h]	56.0	68.4	67.3	62.2	57.0				
Top Speed [km/h]	70.2	70.6	70.6	64.2	60.0				
Avg. Dist. to Rail [m]	5.9	3.8	3.8	6.3	6.6				
Avg. Stride Freq. [Hz]	2.5	2.7	2.5	2.4	2.3				
Avg. Stride Length [m]	7.2	7.5	7.3	7.2	6.9				

RACING



Report Created: Thu 13 June 2024 13:30 GMT+10

[] Ranking at each section and finish

-:--- No data available at this section

Horse/Jockey Name	Whenharry Metelsie
Final Rank	7
Fastest Section Time (Section)	0:10.09 (800m)
Top Speed [km/h] (Section)	70.6 (800m)
Race State	Finished



ARK

Page 9/13

TRIPLESDATA

Race 2: GREAT NORTHERN QTIS Two-Year-Old & Three-Year-Old Maiden Handicap - 1000m

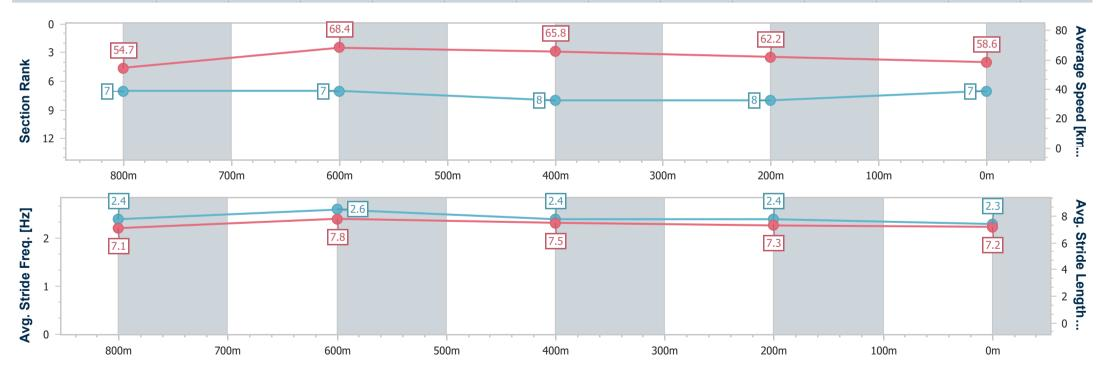
13 June 2024 - 12:57

Track Rating: Good 4, Weather: Fine, Rail Position: +3m 1000m-W/Post; True Remainder

data processed by

Section	Overall	800m	600m	400m	200m				
Section Times	0:58.41 [7] (0:13.18)	0:45.23 [7] (0:10.09)	0:35.14 [7] (0:11.15)	0:23.99 [8] (0:11.70)	0:12.29 [8] (0:12.29)				
Average Speed [km/h]	54.7	68.4	65.8	62.2	58.6				
Top Speed [km/h]	70.2	70.6	68.4	64.7	60.5				
Avg. Dist. to Rail [m]	2.0	0.9	3.7	5.8	5.5				
Avg. Stride Freq. [Hz]	2.4	2.6	2.4	2.4	2.3				
Avg. Stride Length [m]	7.1	7.8	7.5	7.3	7.2				

RACING



Report Created: Thu 13 June 2024 13:30 GMT+10

[] Ranking at each section and finish

-:--- No data available at this section

1	

Horse/Jockey Name	Heeza Hubsession
Final Rank	8
Fastest Section Time (Section)	0:10.03 (800m)
Top Speed [km/h] (Section)	71.3 (800m)
Race State	Finished

ADL

Page 10/13

TRIPLESDATA

Race 2: GREAT NORTHERN QTIS Two-Year-Old & Three-Year-Old Maiden Handicap - 1000m

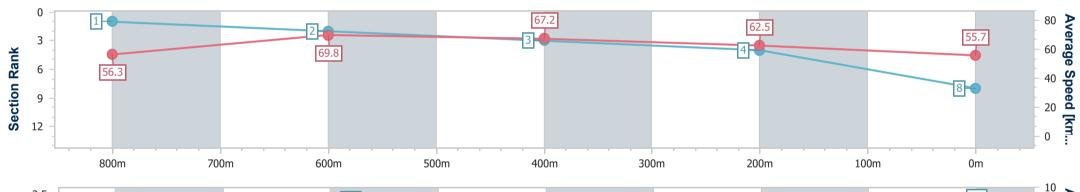
13 June 2024 - 12:57

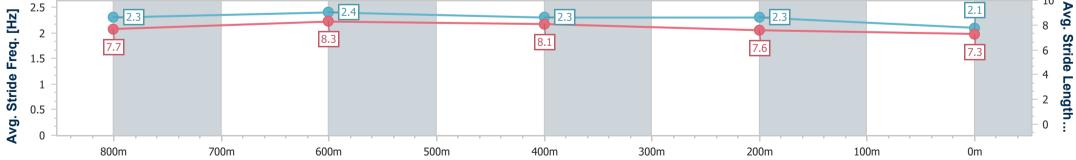
Track Rating: Good 4, Weather: Fine, Rail Position: +3m 1000m-W/Post; True Remainder

data processed by

Section	Overall	800m	600m	400m	200m				
Section Times	0:58.51 [8] (0:12.79)	0:45.72 [1] (0:10.03)	0:35.69 [2] (0:11.03)	0:24.66 [3] (0:11.72)	0:12.94 [4] (0:12.94)				
Average Speed [km/h]	56.3	69.8	67.2	62.5	55.7				
Top Speed [km/h]	70.9	71.3	70.5	65.0	60.2				
Avg. Dist. to Rail [m]	9.6	5.7	6.4	8.6	8.7				
Avg. Stride Freq. [Hz]	2.3	2.4	2.3	2.3	2.1				
Avg. Stride Length [m]	7.7	8.3	8.1	7.6	7.3				

RACING





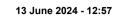
Report Created: Thu 13 June 2024 13:30 GMT+10

[] Ranking at each section and finish

-:--- No data available at this section

Horse/Jockey Name	Crimson Echo
Final Rank	9
Fastest Section Time (Section)	0:10.38 (800m)
Top Speed [km/h] (Section)	70.9 (800m)
Race State	Finished

Race 2: GREAT NORTHERN QTIS Two-Year-Old & Three-Year-Old Maiden Handicap - 1000m



ADL

Page 11/13

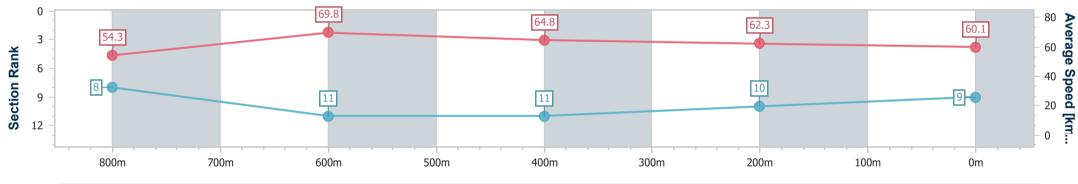
TRIPLESDATA

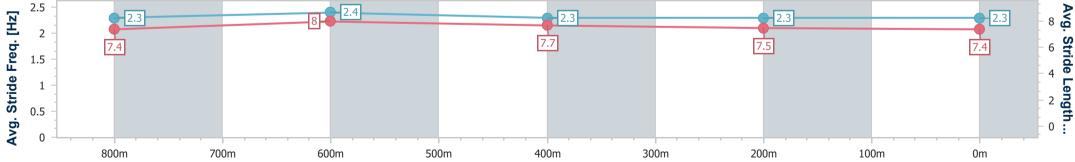
Track Rating: Good 4, Weather: Fine, Rail Position: +3m 1000m-W/Post; True Remainder

data processed by

Section	Overall	800m	600m	400m	200m			
Section Times	0:58.80 [9] (0:13.24)	0:45.56 [8] (0:10.38)	0:35.18 [11] (0:11.49)	0:23.69 [11] (0:11.72)	0:11.97 [10] (0:11.97)			
Average Speed [km/h]	54.3	69.8	64.8	62.3	60.1			
Top Speed [km/h]	69.8	70.9	69.0	63.3	62.3			
Avg. Dist. to Rail [m]	11.3	5.8	6.8	7.4	5.8			
Avg. Stride Freq. [Hz]	2.3	2.4	2.3	2.3	2.3			
Avg. Stride Length [m]	7.4	8.0	7.7	7.5	7.4			

RACING





Report Created: Thu 13 June 2024 13:30 GMT+10

[] Ranking at each section and finish

-:--- No data available at this section

Horse/Jockey Name	Heroic Nic
Final Rank	10
Fastest Section Time (Section)	0:10.16 (800m)
Top Speed [km/h] (Section)	71.6 (800m)
Race State	Finished

ADL

Page 12/13

TRIPLESDATA

Race 2: GREAT NORTHERN QTIS Two-Year-Old & Three-Year-Old Maiden Handicap - 1000m

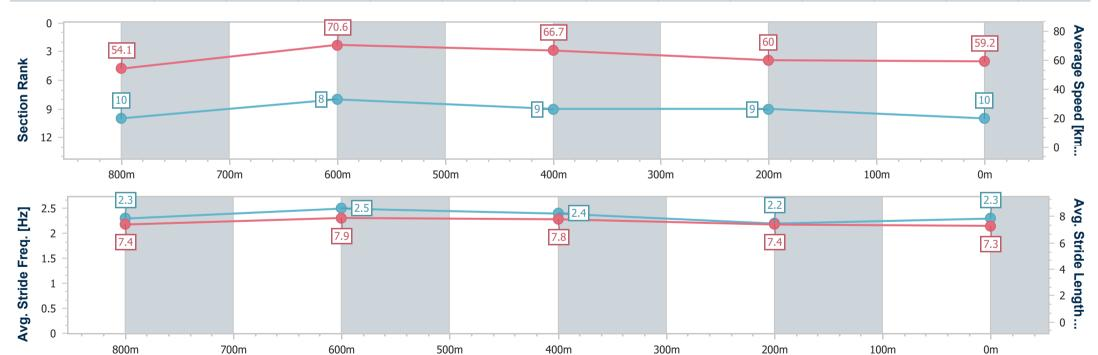
13 June 2024 - 12:57

Track Rating: Good 4, Weather: Fine, Rail Position: +3m 1000m-W/Post; True Remainder

data processed by

Section	Overall	800m	600m	400m	200m				
Section Times	0:58.83 [10] (0:13.32)	0:45.51 [10] (0:10.16)	0:35.35 [8] (0:11.04)	0:24.31 [9] (0:12.15)	0:12.16 [9] (0:12.16)				
Average Speed [km/h]	54.1	70.6	66.7	60.0	59.2				
Top Speed [km/h]	71.3	71.6	70.7	62.1	60.9				
Avg. Dist. to Rail [m]	7.9	2.7	4.6	5.3	4.7				
Avg. Stride Freq. [Hz]	2.3	2.5	2.4	2.2	2.3				
Avg. Stride Length [m]	7.4	7.9	7.8	7.4	7.3				

RACING



Report Created: Thu 13 June 2024 13:30 GMT+10

[] Ranking at each section and finish

-:--- No data available at this section

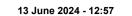
Horse/Jockey Name	Feargach
Final Rank	11
Fastest Section Time (Section)	0:10.31 (800m)
Top Speed [km/h] (Section)	70.2 (800m)
Race State	Finished

ADL

Page 13/13

TRIPLESDATA

Race 2: GREAT NORTHERN QTIS Two-Year-Old & Three-Year-Old Maiden Handicap - 1000m

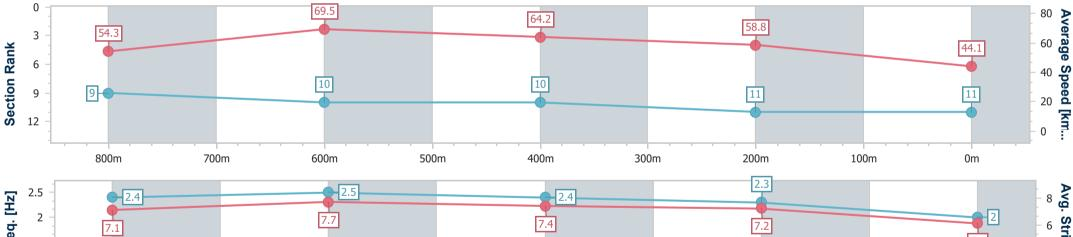


Track Rating: Good 4, Weather: Fine, Rail Position: +3m 1000m-W/Post; True Remainder

data processed by

Section	Overall	800m	600m	400m	200m			
Section Times	1:03.80 [11] (0:13.26)	0:50.54 [9] (0:10.31)	0:40.23 [10] (0:11.50)	0:28.73 [10] (0:12.37)	0:16.36 [11] (0:16.36)			
Average Speed [km/h]	54.3	69.5	64.2	58.8	44.1			
Top Speed [km/h]	69.8	70.2	69.3	62.3	53.9			
Avg. Dist. to Rail [m]	9.9	4.5	5.3	5.1	7.9			
Avg. Stride Freq. [Hz]	2.4	2.5	2.4	2.3	2.0			
Avg. Stride Length [m]	7.1	7.7	7.4	7.2	6.1			

RACING



**Avg. Stride Length**... Avg. Stride Freq. [Hz] 1.5 6.1 1 0.5 0 800m 700m 600m 500m 400m 300m 200m 100m 0m

Report Created: Thu 13 June 2024 13:30 GMT+10

[] Ranking at each section and finish

-:--- No data available at this section