

Townsville QLD Professional Race 5: TRANSPORTABLE LIFESTYLES QTIS Three-Year-Old Handicap -1000m 25 May 2024 - 14:45



Track Rating: Good 4, Weather: Fine, Rail Position: +6.5m 1000m-W/P; +3m Rem

Section Field		5				Overall 0:56.00 (0:12.53)	800m 0:43.47 (0:09.77)	600m 0:33.70 (0:10.46)	400m 0:23.24 (0:11.05)	200m 0:12.19 (0:12.19)		Last 600m 0:33.70	
Rank	TAE	3 Horse/Jockey	Barrier	Top Speed [km/h]	Fastest Section						Margin		Distance Travelled [m]
1	1	ROWEINER'S DANCE	3	72.3	0:09.77	0:56.00 [1]	0:43.47 [1]	0:33.70 [1]	0:23.24 [1]	0:12.19 [1]	0:56.00	0:33.70	
		Gabrielle Semmens		600m	800m	(0:12.53)	(0:09.77)	(0:10.46)	(0:11.05)	(0:12.19)			
2	8	WIN AND TONIC	8	72.6	0:09.91	0:56.29 [2]	0:43.30 [8]	0:33.39 [8]	0:22.81 [7]	0:11.72 [6]	1.67L	0:33.39	+1
		Lacey Morrison		600m	800m	(0:12.99)	(0:09.91)	(0:10.58)	(0:11.09)	(0:11.72)			
3	6	I EFF OH	10	72.4	0:09.90	0:56.50 [3]	0:43.89 [2]	0:33.99 [3]	0:23.34 [4]	0:12.04 [3]	2.91L	0:33.99	+6
		Nathan Thomas		800m	800m	(0:12.61)	(0:09.90)	(0:10.65)	(0:11.30)	(0:12.04)			
4	4	MISHANI MYSTIQUE	7	71.6	0:09.92	0:56.59 [4]	0:43.94 [4]	0:34.02 [5]	0:23.26 [6]	0:12.01 [7]	3.45L	0:34.02	+8
		Jason Taylor		600m	800m	(0:12.65)	(0:09.92)	(0:10.76)	(0:11.25)	(0:12.01)			
5	3	DRAGON'S SNIP	6	71.9	0:09.87	0:56.64 [5]	0:44.01 [3]	0:34.14 [2]	0:23.56 [3]	0:12.18 [4]	3.78L	0:34.14	+2
		Jackson Murphy		600m	800m	(0:12.63)	(0:09.87)	(0:10.58)	(0:11.38)	(0:12.18)			
5	5	YAMABUSHI	4	70.9	0:09.94	0:56.64 [5]	0:43.90 [6]	0:33.96 [6]	0:23.35 [5]	0:12.08 [5]	3.78L	0:33.96	+3
		Tyler Leslight		800m	800m	(0:12.74)	(0:09.94)	(0:10.61)	(0:11.27)	(0:12.08)			
7	7	MISHANI MAVERICK	2	71.3	0:09.84	0:56.77 [7]	0:44.10 [5]	0:34.26 [4]	0:23.69 [2]	0:12.48 [2]	4.5L	0:34.26	+2
		Denicious Smith		800m	800m	(0:12.67)	(0:09.84)	(0:10.57)	(0:11.21)	(0:12.48)			
8	2	NAZORIAN	11	71.4	0:10.01	0:57.24 [8]	0:44.40 [7]	0:34.39 [7]	0:23.69 [8]	0:12.33 [9]	7.28L	0:34.39	+7
		Jenna Edwards		600m	800m	(0:12.84)	(0:10.01)	(0:10.70)	(0:11.36)	(0:12.33)			
9	11	HEEZA HUBSESSION	9	72.1	0:09.95	0:57.37 [9]	0:44.12 [10]	0:34.17 [10]	0:23.66 [9]	0:12.49 [8]	8.07L	0:34.17	+1
		Graham Kliese		600m	800m	(0:13.25)	(0:09.95)	(0:10.51)	(0:11.17)	(0:12.49)			
10	9	SPONTANEOUS CHOICE	1	73.1	0:10.16	0:57.72 [10]	0:43.95 [11]	0:33.79 [11]	0:23.16 [11]	0:12.03 [11]	10.13L	0:33.79	+5
		Chelsea Jokic		800m	800m	(0:13.77)	(0:10.16)	(0:10.63)	(0:11.13)	(0:12.03)			

Report Created: Sat 25 May 2024 17:30 GMT+10 (Note: Timing is based on position data)

- [] Ranking at each section and finish
- -:--- No data available at this section

NA No data available

SCN Saddle cloth number

DNF Did not finish

DNT Did not track



Page 1/13



Townsville QLD Professional Race 5: TRANSPORTABLE LIFESTYLES QTIS Three-Year-Old Handicap -1000m 25 May 2024 - 14:45



Track Rating: Good 4, Weather: Fine, Rail Position: +6.5m 1000m-W/P; +3m Rem

Section Field Times					Overall 0:56.00 (0:12.53)	800m 0:43.47 (0:09.77)	600m 0:33.70 (0:10.46)	400m 0:23.24 (0:11.05)	200m 0:12.19 (0:12.19)		Last 600m 0:33.70		
Rank	TAE	3 Horse/Jockey	Barrier	Top Speed [km/h]	Fastest Section						Margin		Distance Travelled [m]
11	10	COME ON LET'S KISS	5	70.6	0:09.99	0:57.81 [11]	0:44.76 [9]	0:34.77 [9]	0:24.06 [10]	0:12.71 [10]	10.66L	0:34.77	+2
		Wanderson D'Avila		600m	800m	(0:13.05)	(0:09.99)	(0:10.71)	(0:11.35)	(0:12.71)			

Report Created: Sat 25 May 2024 17:30 GMT+10 (Note: Timing is based on position data)

- [] Ranking at each section and finish
- -:--- No data available at this section

NA No data available

SCNSaddle cloth numberDNFDid not finish

DNT Did not track



Page 2/13

E

Т

Horse/Jockey Name	Roweiner's Dance
Final Rank	1
Fastest Section Time (Section)	0:09.77 (800m)
Top Speed [km/h] (Section)	72.3 (600m)
Race State	Finished

Townsville QLD Professional

Race 5: TRANSPORTABLE LIFESTYLES QTIS Three-Year-Old Handicap - 1000m

25 May 2024 - 14:45 Track Rating: Good 4, Weather: Fine, Rail Position: +6.5m 1000m-W/P; +3m Rem

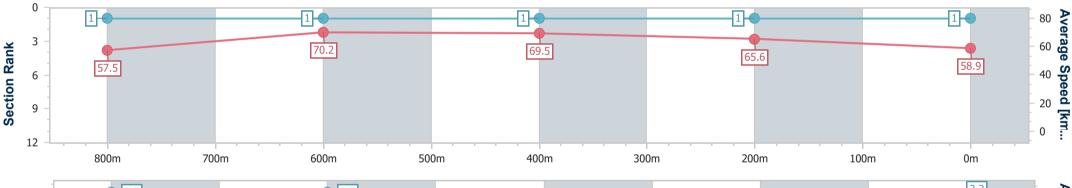
data processed by

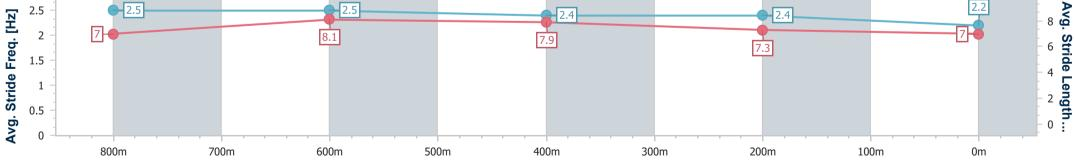
Page 3/13

TRIPLESDATA

Section	Overall	800m	600m	400m	200m				
Section Times	0:56.00 [1] (0:12.53)	0:43.47 [1] (0:09.77)	0:33.70 [1] (0:10.46)	0:23.24 [1] (0:11.05)	0:12.19 [1] (0:12.19)				
Average Speed [km/h]	57.5	70.2	69.5	65.6	58.9				
Top Speed [km/h]	71.6	72.0	72.3	67.6	63.8				
Avg. Dist. to Rail [m]	2.2	1.1	2.0	3.2	3.9				
Avg. Stride Freq. [Hz]	2.5	2.5	2.4	2.4	2.2				
Avg. Stride Length [m]	7.0	8.1	7.9	7.3	7.0				

RACING





Report Created: Sat 25 May 2024 17:30 GMT+10

[] Ranking at each section and finish

-:--- No data available at this section

Horse/Jockey Name	Win And Tonic
Final Rank	2
Fastest Section Time (Section)	0:09.91 (800m)
Top Speed [km/h] (Section)	72.6 (600m)
Race State	Finished

Townsville QLD Professional

ADL

Page 4/13

TRIPLESDATA

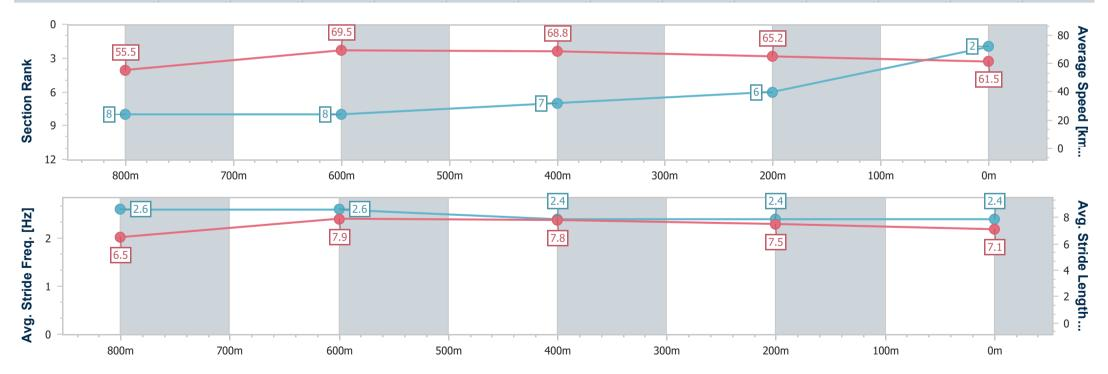
Race 5: TRANSPORTABLE LIFESTYLES QTIS Three-Year-Old Handicap - 1000m

25 May 2024 - 14:45 Track Rating: Good 4, Weather: Fine, Rail Position: +6.5m 1000m-W/P; +3m Rem

data processed by

Section	Overall	800m	600m	400m	200m				
Section Times	0:56.29 [2] (0:12.99)	0:43.30 [8] (0:09.91)	0:33.39 [8] (0:10.58)	0:22.81 [7] (0:11.09)	0:11.72 [6] (0:11.72)				
Average Speed [km/h]	55.5	69.5	68.8	65.2	61.5				
Top Speed [km/h]	70.9	70.9	72.6	66.4	65.3				
Avg. Dist. to Rail [m]	3.5	1.9	2.2	2.3	3.8				
Avg. Stride Freq. [Hz]	2.6	2.6	2.4	2.4	2.4				
Avg. Stride Length [m]	6.5	7.9	7.8	7.5	7.1				

RACING



Report Created: Sat 25 May 2024 17:30 GMT+10

Ranking at each section and finish []

No data available at this section -0----

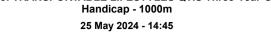
No data available NA

1	

Horse/Jockey Name	l Eff Oh
Final Rank	3
Fastest Section Time (Section)	0:09.90 (800m)
Top Speed [km/h] (Section)	72.4 (800m)
Race State	Finished



Race 5: TRANSPORTABLE LIFESTYLES QTIS Three-Year-Old Handicap - 1000m



Page 5/13

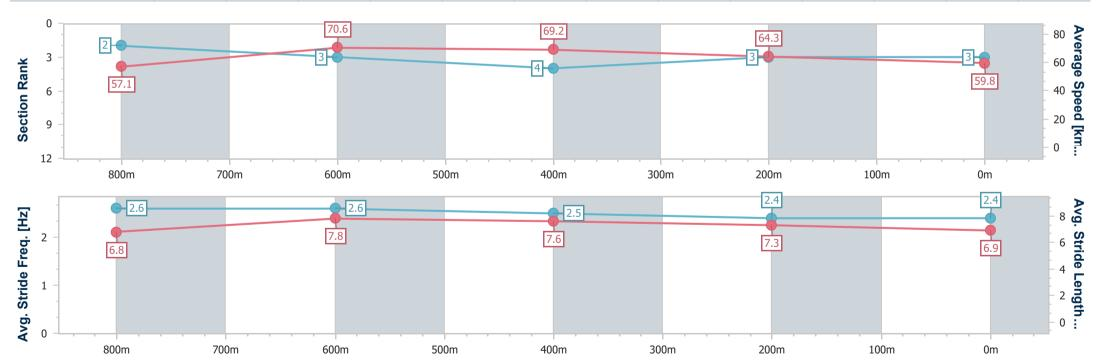
TRIPLESDATA

Track Rating: Good 4, Weather: Fine, Rail Position: +6.5m 1000m-W/P; +3m Rem

data processed by

Section	Overall	800m	600m	400m	200m				
Section Times	0:56.50 [3] (0:12.61)	0:43.89 [2] (0:09.90)	0:33.99 [3] (0:10.65)	0:23.34 [4] (0:11.30)	0:12.04 [3] (0:12.04)				
Average Speed [km/h]	57.1	70.6	69.2	64.3	59.8				
Top Speed [km/h]	72.0	72.4	72.3	65.7	65.7				
Avg. Dist. to Rail [m]	7.2	4.9	4.7	5.7	6.9				
Avg. Stride Freq. [Hz]	2.6	2.6	2.5	2.4	2.4				
Avg. Stride Length [m]	6.8	7.8	7.6	7.3	6.9				

RACING



Report Created: Sat 25 May 2024 17:30 GMT+10

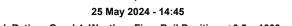
[] Ranking at each section and finish

-:--- No data available at this section

Horse/Jockey Name	Mishani Mystique
Final Rank	4
Fastest Section Time (Section)	0:09.92 (800m)
Top Speed [km/h] (Section)	71.6 (600m)
Race State	Finished

Townsville QLD Professional

Race 5: TRANSPORTABLE LIFESTYLES QTIS Three-Year-Old Handicap - 1000m



data processed by

ADL

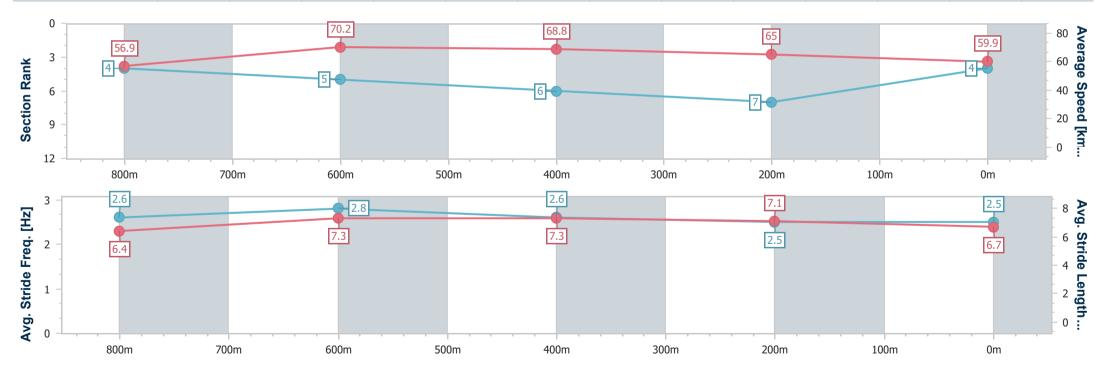
Page 6/13

TRIPLESDATA

Track Rating: Good 4, Weather: Fine, Rail Position: +6.5m 1000m-W/P; +3m Rem

Section	Overall	800m	600m	400m	200m				
Section Times	0:56.59 [4] (0:12.65)	0:43.94 [4] (0:09.92)	0:34.02 [5] (0:10.76)	0:23.26 [6] (0:11.25)	0:12.01 [7] (0:12.01)				
Average Speed [km/h]	56.9	70.2	68.8	65.0	59.9				
Top Speed [km/h]	71.3	71.6	71.6	66.6	63.6				
Avg. Dist. to Rail [m]	5.6	3.9	6.1	7.3	8.7				
Avg. Stride Freq. [Hz]	2.6	2.8	2.6	2.5	2.5				
Avg. Stride Length [m]	6.4	7.3	7.3	7.1	6.7				

RACING



Report Created: Sat 25 May 2024 17:30 GMT+10

Ranking at each section and finish []

No data available at this section -0----

No data available NA

Dragon's Snip
5
0:09.87 (800m)
71.9 (600m)
Finished

Townsville QLD Professional

Race 5: TRANSPORTABLE LIFESTYLES QTIS Three-Year-Old Handicap - 1000m

25 May 2024 - 14:45 Track Rating: Good 4, Weather: Fine, Rail Position: +6.5m 1000m-

W/P; +3m Rem

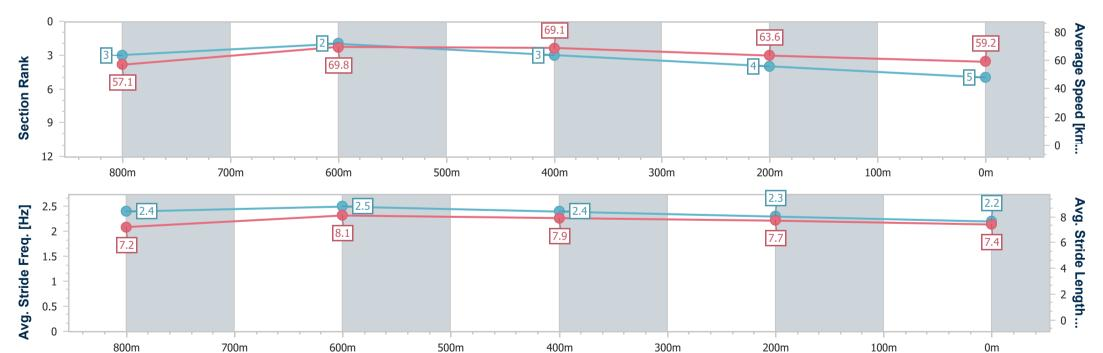
data processed by

Page 7/13

TRIPLESDATA

Section	Overall	800m	600m	400m	200m				
Section Times	0:56.64 [5] (0:12.63)	0:44.01 [3] (0:09.87)	0:34.14 [2] (0:10.58)	0:23.56 [3] (0:11.38)	0:12.18 [4] (0:12.18)				
Average Speed [km/h]	57.1	69.8	69.1	63.6	59.2				
Top Speed [km/h]	70.6	70.6	71.9	65.5	61.9				
Avg. Dist. to Rail [m]	3.7	2.6	3.1	3.3	3.6				
Avg. Stride Freq. [Hz]	2.4	2.5	2.4	2.3	2.2				
Avg. Stride Length [m]	7.2	8.1	7.9	7.7	7.4				

RACING



Report Created: Sat 25 May 2024 17:30 GMT+10

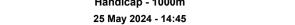
[] Ranking at each section and finish

-:--- No data available at this section

Horse/Jockey Name	Yamabushi
Final Rank	5
Fastest Section Time (Section)	0:09.94 (800m)
Top Speed [km/h] (Section)	70.9 (800m)
Race State	Finished

Townsville QLD Professional

Race 5: TRANSPORTABLE LIFESTYLES QTIS Three-Year-Old Handicap - 1000m

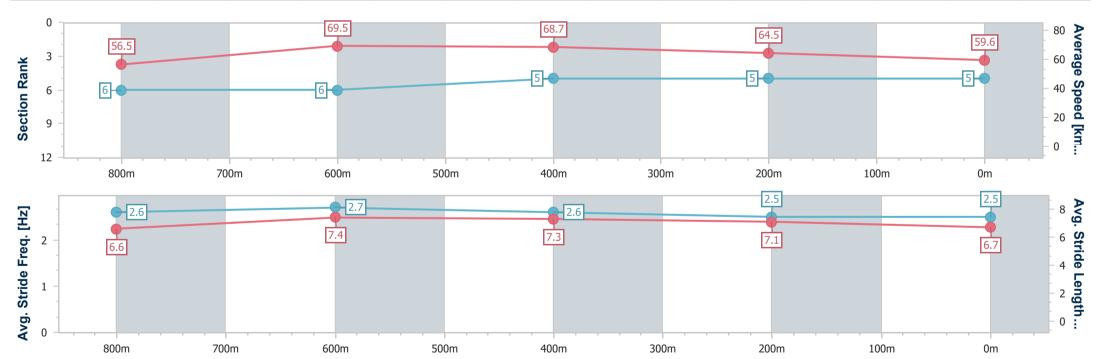


ADL

Track Rating: Good 4, Weather: Fine, Rail Position: +6.5m 1000m-W/P; +3m Rem

Section	Overall	800m	600m	400m	200m				
Section Times	0:56.64 [5] (0:12.74)	0:43.90 [6] (0:09.94)	0:33.96 [6] (0:10.61)	0:23.35 [5] (0:11.27)	0:12.08 [5] (0:12.08)				
Average Speed [km/h]	56.5	69.5	68.7	64.5	59.6				
Top Speed [km/h]	70.6	70.9	69.1	65.5	63.1				
Avg. Dist. to Rail [m]	3.5	2.6	2.9	4.5	7.6				
Avg. Stride Freq. [Hz]	2.6	2.7	2.6	2.5	2.5				
Avg. Stride Length [m]	6.6	7.4	7.3	7.1	6.7				

RACING



Report Created: Sat 25 May 2024 17:30 GMT+10

Ranking at each section and finish []

No data available at this section -0----

No data available NA



Page 8/13

Horse/Jockey Name	Mishani Maverick
Final Rank	7
Fastest Section Time (Section)	0:09.84 (800m)
Top Speed [km/h] (Section)	71.3 (800m)
Race State	Finished

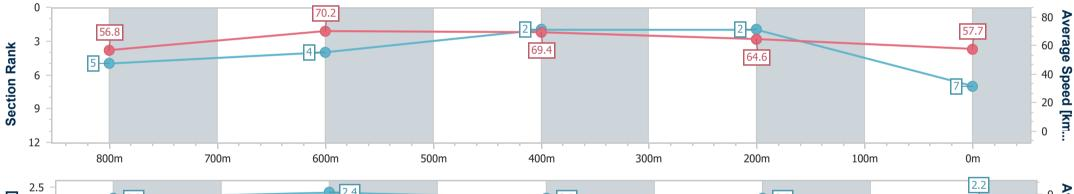


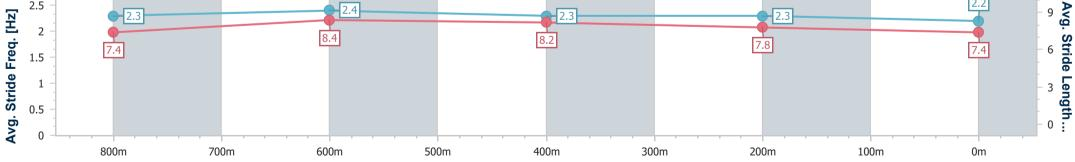
Race 5: TRANSPORTABLE LIFESTYLES QTIS Three-Year-Old Handicap - 1000m

25 May 2024 - 14:45 Track Rating: Good 4, Weather: Fine, Rail Position: +6.5m 1000m-W/P; +3m Rem

Section	Overall	800m	600m	400m	200m				
Section Times	0:56.77 [7] (0:12.67)	0:44.10 [5] (0:09.84)	0:34.26 [4] (0:10.57)	0:23.69 [2] (0:11.21)	0:12.48 [2] (0:12.48)				
Average Speed [km/h]	56.8	70.2	69.4	64.6	57.7				
Top Speed [km/h]	70.9	71.3	70.9	68.0	61.7				
Avg. Dist. to Rail [m]	1.1	2.0	3.6	4.6	5.6				
Avg. Stride Freq. [Hz]	2.3	2.4	2.3	2.3	2.2				
Avg. Stride Length [m]	7.4	8.4	8.2	7.8	7.4				

RACING





Report Created: Sat 25 May 2024 17:30 GMT+10

[] Ranking at each section and finish

-:--- No data available at this section

NA No data available

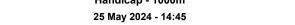


Page 9/13

Horse/Jockey Name	Nazorian
Final Rank	8
Fastest Section Time (Section)	0:10.01 (800m)
Top Speed [km/h] (Section)	71.4 (600m)
Race State	Finished

Townsville QLD Professional

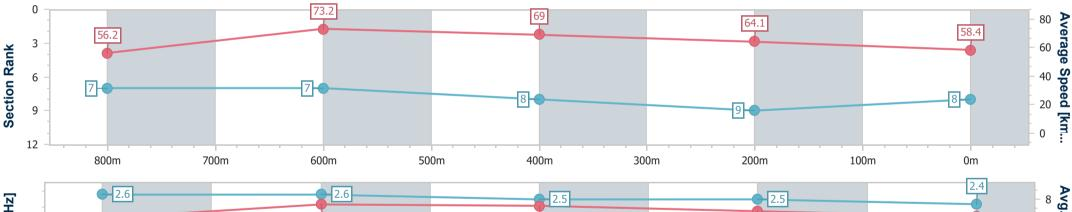
Race 5: TRANSPORTABLE LIFESTYLES QTIS Three-Year-Old Handicap - 1000m

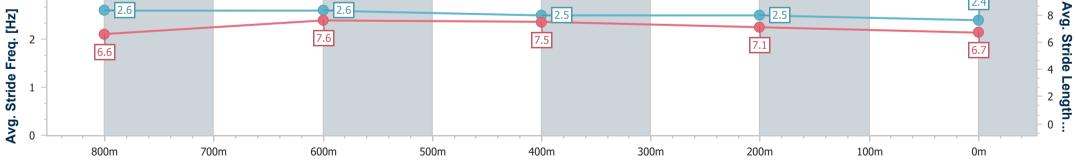


Track Rating: Good 4, Weather: Fine, Rail Position: +6.5m 1000m-W/P; +3m Rem

Section	Overall	800m	600m	400m	200m				
Section Times	0:57.24 [8] (0:12.84)	0:44.40 [7] (0:10.01)	0:34.39 [7] (0:10.70)	0:23.69 [8] (0:11.36)	0:12.33 [9] (0:12.33)				
Average Speed [km/h]	56.2	73.2	69.0	64.1	58.4				
Top Speed [km/h]	69.5	70.9	71.4	65.7	62.5				
Avg. Dist. to Rail [m]	7.2	4.7	5.4	6.9	8.0				
Avg. Stride Freq. [Hz]	2.6	2.6	2.5	2.5	2.4				
Avg. Stride Length [m]	6.6	7.6	7.5	7.1	6.7				

RACING





Report Created: Sat 25 May 2024 17:30 GMT+10

Ranking at each section and finish []

No data available at this section -0----

No data available NA



Page 10/13

ADL

Heeza Hubsession
9
0:09.95 (800m)
72.1 (600m)
Finished



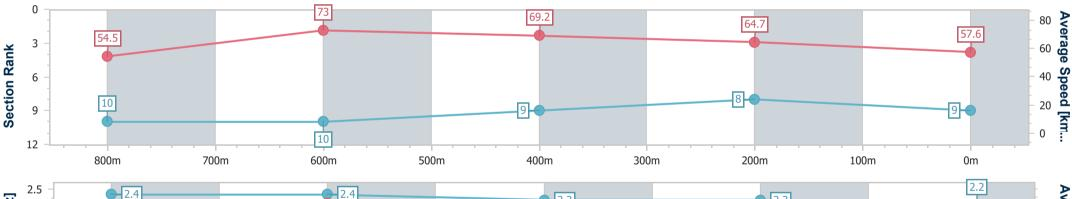
Race 5: TRANSPORTABLE LIFESTYLES QTIS Three-Year-Old Handicap - 1000m

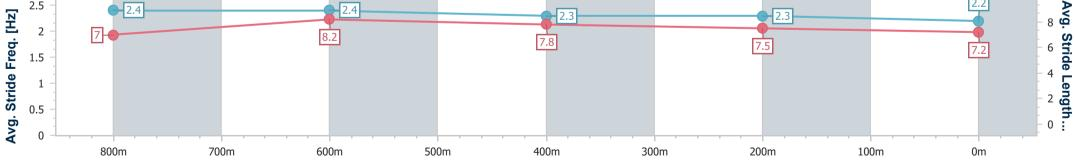
25 May 2024 - 14:45

Track Rating: Good 4, Weather: Fine, Rail Position: +6.5m 1000m-W/P; +3m Rem

Section	Overall	800m	600m	400m	200m				
Section Times	0:57.37 [9] (0:13.25)	0:44.12 [10] (0:09.95)	0:34.17 [10] (0:10.51)	0:23.66 [9] (0:11.17)	0:12.49 [8] (0:12.49)				
Average Speed [km/h]	54.5	73.0	69.2	64.7	57.6				
Top Speed [km/h]	69.8	70.2	72.1	67.1	61.7				
Avg. Dist. to Rail [m]	5.9	2.3	2.0	4.7	6.5				
Avg. Stride Freq. [Hz]	2.4	2.4	2.3	2.3	2.2				
Avg. Stride Length [m]	7.0	8.2	7.8	7.5	7.2				

RACING





Report Created: Sat 25 May 2024 17:30 GMT+10

Ranking at each section and finish []

No data available at this section $\{a_i^*\}_{i=1,\dots,n-1}$

No data available NA



Page 11/13

ADL

Horse/Jockey Name	Spontaneous Choice
Final Rank	10
Fastest Section Time (Section)	0:10.16 (800m)
Top Speed [km/h] (Section)	73.1 (800m)
Race State	Finished



Townsville QLD Professional

ADL

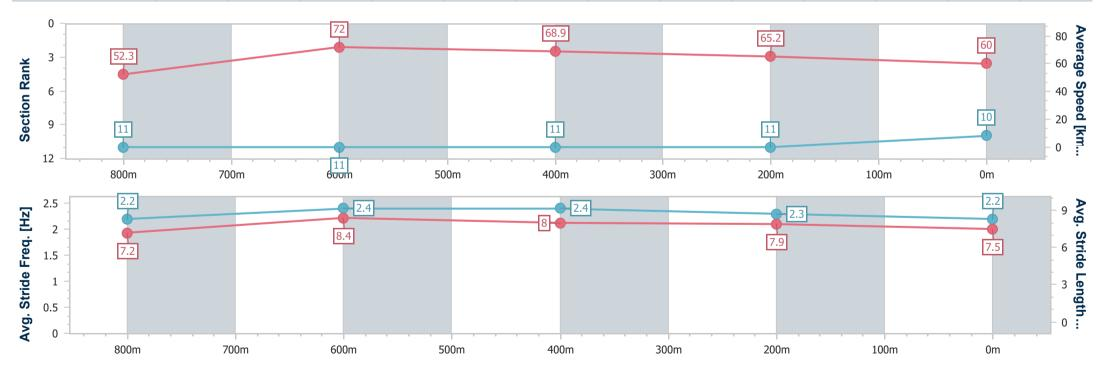
Page 12/13

Race 5: TRANSPORTABLE LIFESTYLES QTIS Three-Year-Old Handicap - 1000m

25 May 2024 - 14:45 Track Rating: Good 4, Weather: Fine, Rail Position: +6.5m 1000m-W/P; +3m Rem

data processed by

Section	Overall	800m	600m	400m	200m				
Section Times	0:57.72 [10] (0:13.77)	0:43.95 [11] (0:10.16)	0:33.79 [11] (0:10.63)	0:23.16 [11] (0:11.13)	0:12.03 [11] (0:12.03)				
Average Speed [km/h]	52.3	72.0	68.9	65.2	60.0				
Top Speed [km/h]	71.1	73.1	70.9	68.1	63.5				
Avg. Dist. to Rail [m]	2.9	3.9	3.6	5.8	9.4				
Avg. Stride Freq. [Hz]	2.2	2.4	2.4	2.3	2.2				
Avg. Stride Length [m]	7.2	8.4	8.0	7.9	7.5				



Report Created: Sat 25 May 2024 17:30 GMT+10

[] Ranking at each section and finish

-:--- No data available at this section

Horse/Jockey Name	Come On Let's Kiss
Final Rank	11
Fastest Section Time (Section)	0:09.99 (800m)
Top Speed [km/h] (Section)	70.6 (600m)
Race State	Finished

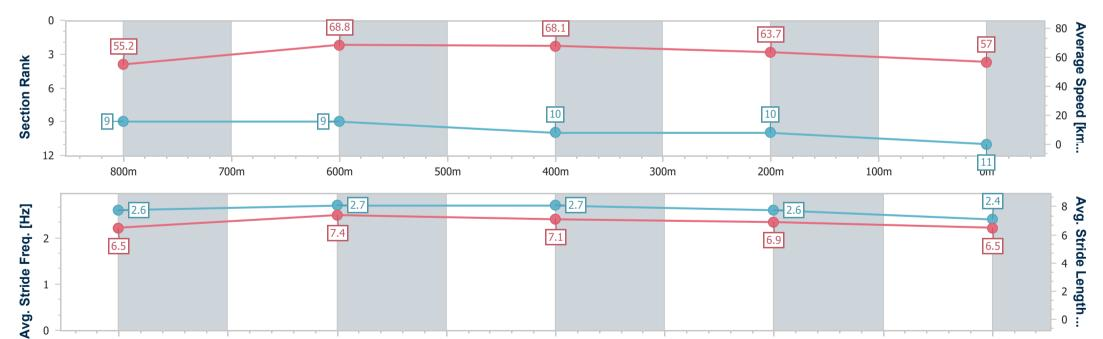
Townsville QLD Professional

Race 5: TRANSPORTABLE LIFESTYLES QTIS Three-Year-Old Handicap - 1000m 25 May 2024 - 14:45



Track Rating: Good 4, Weather: Fine, Rail Position: +6.5m 1000m-W/P; +3m Rem

Section	Overall	800m	600m	400m	200m				
Section Times	0:57.81 [11] (0:13.05)	0:44.76 [9] (0:09.99)	0:34.77 [9] (0:10.71)	0:24.06 [10] (0:11.35)	0:12.71 [10] (0:12.71)				
Average Speed [km/h]	55.2	68.8	68.1	63.7	57.0				
Top Speed [km/h]	69.8	70.6	70.6	67.0	61.2				
Avg. Dist. to Rail [m]	2.7	1.3	2.8	3.4	4.8				
Avg. Stride Freq. [Hz]	2.6	2.7	2.7	2.6	2.4				
Avg. Stride Length [m]	6.5	7.4	7.1	6.9	6.5				



400m

300m

200m

Report Created: Sat 25 May 2024 17:30 GMT+10

600m

500m

700m

Ranking at each section and finish []

800m

No data available at this section -0----

No data available NA

0



0m

100m

Page 13/13