

Race 1: TAB BETS FRIENDS GCTC Maiden Handicap - 1050m



25 May 2024 - 13:09

Track Rating: Synthetic, Weather: Fine, Rail Position: True

Section Field		3				Overall 1:00.45 (0:04.96)	1000m 0:55.49 (0:10.96)	800m 0:44.53 (0:10.75)	600m 0:33.78 (0:11.01)	400m 0:22.77 (0:11.33)	200m 0:11.44 (0:11.44)		Last 600m 0:33.78	
Rank	TAE	B Horse/Jockey	Barrier	Top Speed [km/h]	Fastest Section							Margin		Distance Travelled [m]
1	3	PROCYON MISS	6	69.5	0:05.29	1:00.45 [1]	0:55.16 [6]	0:44.14 [5]	0:33.37 [5]	0:22.45 [5]	0:11.40 [2]	1:00.45	0:33.37	
		Jag Guthmann-Chester		1000m	Overall	(0:05.29)	(0:11.02)	(0:10.77)	(0:10.92)	(0:11.05)	(0:11.40)			
2	1	MEGHAN	3	71.6	0:05.10	1:00.81 [2]	0:55.71 [4]	0:44.70 [3]	0:34.12 [2]	0:23.13 [1]	0:11.74 [3]	2L	0:34.12	+3
		Jon Grisedale		1000m	Overall	(0:05.10)	(0:11.01)	(0:10.58)	(0:10.99)	(0:11.39)	(0:11.74)			
3	4	EXCEED TO AMBITION	5	68.7	0:04.96	1:00.93 [3]	0:55.97 [1]	0:45.01 [1]	0:34.26 [1]	0:23.23 [2]	0:11.92 [1]	2.5L	0:34.26	-6
		Jai Williams		1000m	Overall	(0:04.96)	(0:10.96)	(0:10.75)	(0:11.03)	(0:11.31)	(0:11.92)			
4	7	I AM AMAZES	1	69.2	0:05.04	1:01.07 [4]	0:56.03 [3]	0:45.01 [2]	0:34.28 [3]	0:23.27 [3]	0:11.90 [4]	3.3L	0:34.28	+1
		Micheal Hellyer		600m	Overall	(0:05.04)	(0:11.02)	(0:10.73)	(0:11.01)	(0:11.37)	(0:11.90)			
5	6	RUSSIAN INN	2	68.5	0:05.04	1:01.43 [5]	0:56.39 [2]	0:45.27 [4]	0:34.51 [4]	0:23.47 [4]	0:11.93 [5]	5.3L	0:34.51	+1
		Melea Castle		600m	Overall	(0:05.04)	(0:11.12)	(0:10.76)	(0:11.04)	(0:11.54)	(0:11.93)			
6	2	SHADOW MISTRESS	7	68.2	0:05.11	1:01.72 [6]	0:56.61 [5]	0:45.34 [6]	0:34.30 [6]	0:23.02 [6]	0:11.49 [6]	6.8L	0:34.30	+6
		Casey Waddell		800m	Overall	(0:05.11)	(0:11.27)	(0:11.04)	(0:11.28)	(0:11.53)	(0:11.49)			

Scratched: Look It's Lucy (#5)

Report Created: Sat 25 May 2024 13:28 GMT+10

Ranking at each section and finish
No data available at this section

NA No data available

[]

SCN Saddle cloth number
DNF Did not finish
DNT Did not track

(Note: Timing is based on position data)





Horse/Jockey Name	Procyon Miss
Final Rank	1
Fastest Section Time (Section)	0:05.29 (Overall)
Top Speed [km/h] (Section)	69.5 (1000m)
Race State	Finished



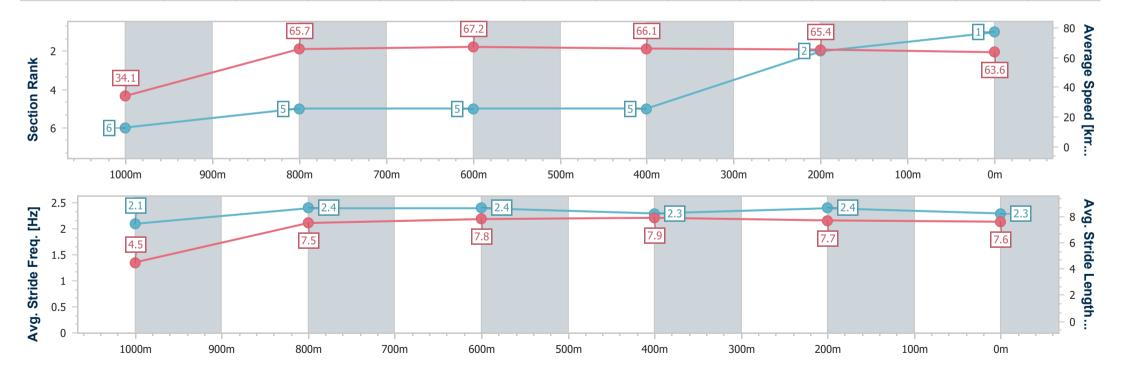
Race 1: TAB BETS FRIENDS GCTC Maiden Handicap - 1050m



25 May 2024 - 13:09

Track Rating: Synthetic, Weather: Fine, Rail Position: True

Section	Overall	1000m	800m	600m	400m	200m
Section Times	1:00.45 [1] (0:05.29)	0:55.16 [6] (0:11.02)	0:44.14 [5] (0:10.77)	0:33.37 [5] (0:10.92)	0:22.45 [5] (0:11.05)	0:11.40 [2] (0:11.40)
Average Speed [km/h]	34.1	65.7	67.2	66.1	65.4	63.6
Top Speed [km/h]	55.6	69.5	68.5	68.6	66.6	66.0
Avg. Dist. to Rail [m]	4.1	1.7	1.2	0.8	3.1	4.7
Avg. Stride Freq. [Hz]	2.1	2.4	2.4	2.3	2.4	2.3
		7.5	7.8	7.9	7.7	7.6



Report Created: Sat 25 May 2024 13:28 GMT+10

[] Ranking at each section and finish

-:--- No data available at this section

NA No data available





Horse/Jockey Name	Meghan							
Final Rank	2							
Fastest Section Time (Section)	0:05.10 (Overall)							
Top Speed [km/h] (Section)	71.6 (1000m)							
Race State	Finished							



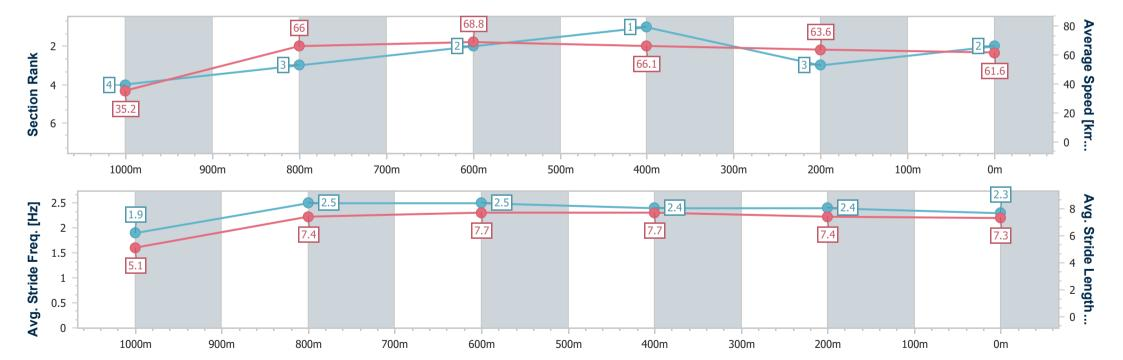
Race 1: TAB BETS FRIENDS GCTC Maiden Handicap - 1050m



25 May 2024 - 13:09

Track Rating: Synthetic, Weather: Fine, Rail Position: True

Section	Overall	1000m	800m	600m	400m	200m			
Section Times	1:00.81 [2] (0:05.10)	0:55.71 [4] (0:11.01)	0:44.70 [3] (0:10.58)	0:34.12 [2] (0:10.99)	0:23.13 [1] (0:11.39)	0:11.74 [3] (0:11.74)			
Average Speed [km/h]	35.2	66.0	68.8	66.1	63.6	61.6			
Top Speed [km/h]	56.4	71.6	71.6	68.8	64.4	63.7			
Avg. Dist. to Rail [m]	2.9	2.3	2.5	1.6	2.2	2.7			
Avg. Stride Freq. [Hz]	1.9	2.5	2.5	2.4	2.4	2.3			
Avg. Stride Length [m]	5.1	7.4	7.7	7.7	7.4	7.3			



Report Created: Sat 25 May 2024 13:28 GMT+10

[] Ranking at each section and finish

-:--- No data available at this section

NA No data available



Page 3/7



Horse/Jockey Name	Exceed To Ambition
Final Rank	3
Fastest Section Time (Section)	0:04.96 (Overall)
Top Speed [km/h] (Section)	68.7 (1000m)
Race State	Finished



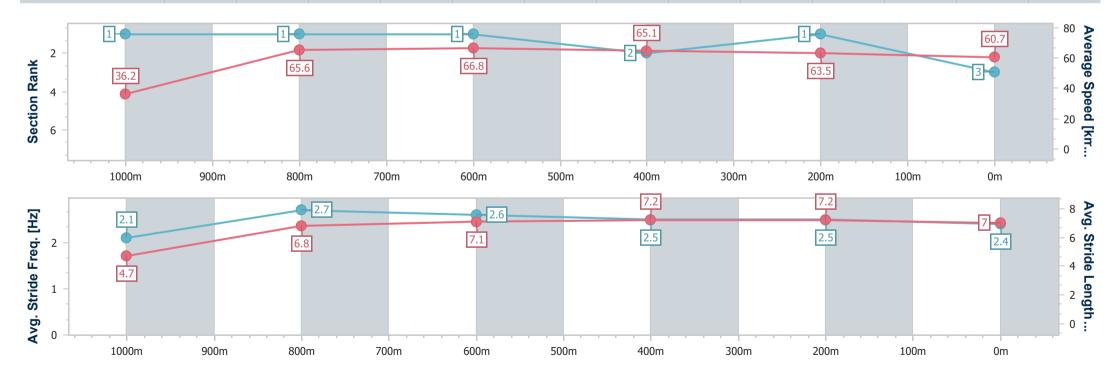
Race 1: TAB BETS FRIENDS GCTC Maiden Handicap - 1050m



25 May 2024 - 13:09

Track Rating: Synthetic, Weather: Fine, Rail Position: True

Section	Overall	1000m	800m	600m	400m	200m			
Section Times	1:00.93 [3] (0:04.96)	0:55.97 [1] (0:10.96)	0:45.01 [1] (0:10.75)	0:34.26 [1] (0:11.03)	0:23.23 [2] (0:11.31)	0:11.92 [1] (0:11.92)			
Average Speed [km/h]	36.2	65.6	66.8	65.1	63.5	60.7			
Top Speed [km/h]	56.5	68.7	67.9	68.0	64.4	63.0			
Avg. Dist. to Rail [m]	4.1	1.5	0.9	0.7	0.3	0.9			
Avg. Stride Freq. [Hz]	2.1	2.7	2.6	2.5	2.5	2.4			
Avg. Stride Length [m]	4.7	6.8	7.1	7.2	7.2	7.0			



Report Created: Sat 25 May 2024 13:28 GMT+10

[] Ranking at each section and finish

-:--- No data available at this section

NA No data available





Horse/Jockey Name	I Am Amazes
Final Rank	4
Fastest Section Time (Section)	0:05.04 (Overall)
Top Speed [km/h] (Section)	69.2 (600m)
Race State	Finished



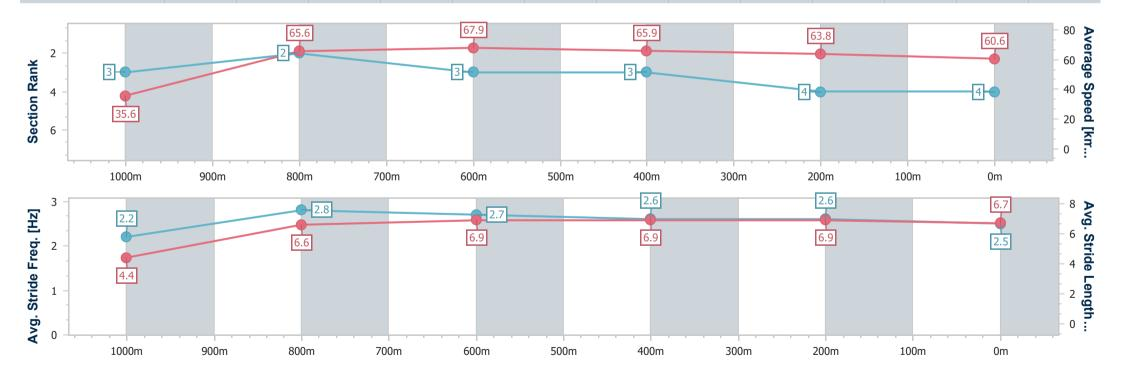
Race 1: TAB BETS FRIENDS GCTC Maiden Handicap - 1050m



25 May 2024 - 13:09

Track Rating: Synthetic, Weather: Fine, Rail Position: True

Section	Overall	1000m	800m	600m	400m	200m			
Section Times	1:01.07 [4] (0:05.04)	0:56.03 [3] (0:11.02)	0:45.01 [2] (0:10.73)	0:34.28 [3] (0:11.01)	0:23.27 [3] (0:11.37)	0:11.90 [4] (0:11.90)			
Average Speed [km/h]	35.6	65.6	67.9	65.9	63.8	60.6			
Top Speed [km/h]	56.0	68.2	69.0	69.2	64.4	62.4			
Avg. Dist. to Rail [m]	0.8	0.6	1.9	2.3	1.5	1.1			
Avg. Stride Freq. [Hz]	2.2	2.8	2.7	2.6	2.6	2.5			
Avg. Stride Length [m]	4.4	6.6	6.9	6.9	6.9	6.7			



Report Created: Sat 25 May 2024 13:28 GMT+10

[] Ranking at each section and finish

-:--- No data available at this section

NA No data available





Horse/Jockey Name	Russian Inn						
Final Rank	5						
Fastest Section Time (Section)	0:05.04 (Overall)						
Top Speed [km/h] (Section)	68.5 (600m)						
Race State	Finished						



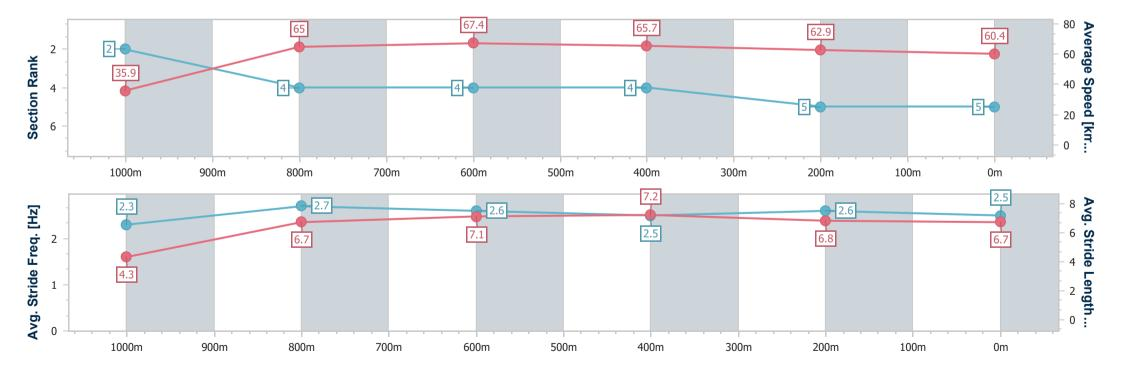
Race 1: TAB BETS FRIENDS GCTC Maiden Handicap - 1050m



25 May 2024 - 13:09

Track Rating: Synthetic, Weather: Fine, Rail Position: True

Section	Overall	1000m	800m	600m	400m	200m			
Section Times	1:01.43 [5] (0:05.04)	0:56.39 [2] (0:11.12)	0:45.27 [4] (0:10.76)	0:34.51 [4] (0:11.04)	0:23.47 [4] (0:11.54)	0:11.93 [5] (0:11.93)			
Average Speed [km/h]	35.9	65.0	67.4	65.7	62.9	60.4			
Top Speed [km/h]	56.6	68.2	68.2	68.5	64.4	61.9			
Avg. Dist. to Rail [m]	1.1	1.1	1.2	1.5	3.6	5.6			
Avg. Stride Freq. [Hz]	2.3	2.7	2.6	2.5	2.6	2.5			
Avg. Stride Length [m]	4.3	6.7	7.1	7.2	6.8	6.7			



Report Created: Sat 25 May 2024 13:28 GMT+10

[] Ranking at each section and finish

-:--- No data available at this section

NA No data available



Page 6/7



Horse/Jockey Name	Shadow Mistress						
Final Rank	6						
Fastest Section Time (Section)	0:05.11 (Overall)						
Top Speed [km/h] (Section)	68.2 (800m)						
Race State	Finished						



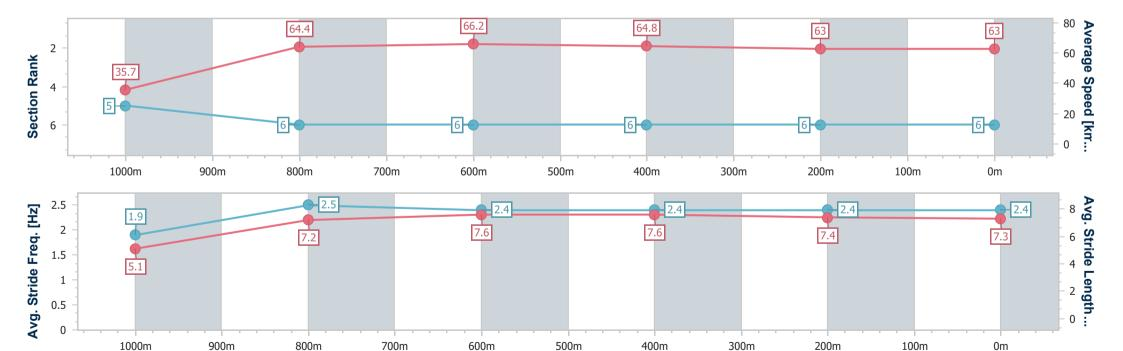
Race 1: TAB BETS FRIENDS GCTC Maiden Handicap - 1050m



25 May 2024 - 13:09

Track Rating: Synthetic, Weather: Fine, Rail Position: True

Section	Overall	1000m	800m	600m	400m	200m
Section Times	1:01.72 [6] (0:05.11)	0:56.61 [5] (0:11.27)	0:45.34 [6] (0:11.04)	0:34.30 [6] (0:11.28)	0:23.02 [6] (0:11.53)	0:11.49 [6] (0:11.49)
Average Speed [km/h]	35.7	64.4	66.2	64.8	63.0	63.0
Top Speed [km/h]	55.4	67.5	68.2	66.7	64.4	64.1
Avg. Dist. to Rail [m]	5.7	4.2	2.6	2.9	4.2	6.6
Avg. Stride Freq. [Hz]	1.9	2.5	2.4	2.4	2.4	2.4
Avg. Stride Length [m]	5.1	7.2	7.6	7.6	7.4	7.3



Report Created: Sat 25 May 2024 13:28 GMT+10

[] Ranking at each section and finish

-:--- No data available at this section

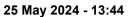
NA No data available



Page 7/7



Race 2: AQUIS THE HOME OF 2YO SPEED QTIS Three-Year-Old Maiden Plate - 1200m





Track Rating: Synthetic, Weather: Fine, Rail Position: True

EPIC FLASH	Barrier 1	Top Speed [km/h]	Fastest Section									
	1		00000011							Margin		Distance Travelled [m]
lag Guthmann-Chester		67.2	0:10.92	1:09.62 [1]	0:56.18 [1]	0:45.26 [1]	0:34.04 [1]	0:22.88 [1]	0:11.68 [1]	1:09.62	0:34.04	
Jag Gullillalli-Chestel		1000m	1000m	(0:13.44)	(0:10.92)	(0:11.22)	(0:11.16)	(0:11.20)	(0:11.68)			
JOHN'S ROAD	2	67.6	0:10.92	1:10.12 [2]	0:56.44 [4]	0:45.52 [3]	0:34.23 [3]	0:23.03 [4]	0:11.74 [2]	2.8L	0:34.23	+5
Karl Zechner		Overall	1000m	(0:13.68)	(0:10.92)	(0:11.29)	(0:11.20)	(0:11.29)	(0:11.74)			
NEO DIAMOND	8	67.8	0:11.04	1:10.13 [3]	0:56.49 [3]	0:45.45 [4]	0:34.17 [4]	0:23.04 [3]	0:11.71 [4]	2.9L	0:34.17	+12
Corey Sutherland		1000m	1000m	(0:13.64)	(0:11.04)	(0:11.28)	(0:11.13)	(0:11.33)	(0:11.71)			
EASTOWN	7	68.8	0:10.83	1:10.14 [4]	0:55.95 [7]	0:45.12 [7]	0:33.83 [7]	0:22.55 [7]	0:11.40 [6]	3L	0:33.83	+7
Yvette Lewis		1000m	1000m	(0:14.19)	(0:10.83)	(0:11.29)	(0:11.28)	(0:11.15)	(0:11.40)			
SILVERADO MISS	6	68.2	0:10.93	1:10.28 [5]	0:56.66 [2]	0:45.73 [2]	0:34.55 [2]	0:23.22 [2]	0:11.86 [3]	3.8L	0:34.55	+6
Jai Williams		Overall	1000m	(0:13.62)	(0:10.93)	(0:11.18)	(0:11.33)	(0:11.36)	(0:11.86)			
BEAN SHAMELESS	3	67.5	0:10.97	1:10.49 [6]	0:56.70 [5]	0:45.73 [5]	0:34.52 [5]	0:23.20 [5]	0:11.82 [5]	5.1L	0:34.52	+7
Brendan Ward		1000m	1000m	(0:13.79)	(0:10.97)	(0:11.21)	(0:11.32)	(0:11.38)	(0:11.82)			
BENNU	4	67.8	0:10.94	1:11.05 [7]	0:57.03 [6]	0:46.09 [6]	0:34.86 [6]	0:23.73 [6]	0:12.30 [7]	8.4L	0:34.86	+3
Andrew Spinks		1000m	1000m	(0:14.02)	(0:10.94)	(0:11.23)	(0:11.13)	(0:11.43)	(0:12.30)			
	Karl Zechner NEO DIAMOND Corey Sutherland EASTOWN Yvette Lewis SILVERADO MISS Jai Williams BEAN SHAMELESS Brendan Ward BENNU	JOHN'S ROAD 2 Karl Zechner NEO DIAMOND 8 Corey Sutherland EASTOWN 7 Yvette Lewis SILVERADO MISS 6 Jai Williams BEAN SHAMELESS 3 Brendan Ward BENNU 4	JOHN'S ROAD 2 67.6 Karl Zechner Overall NEO DIAMOND 8 67.8 Corey Sutherland 1000m EASTOWN 7 68.8 Yvette Lewis 1000m SILVERADO MISS 6 68.2 Jai Williams Overall BEAN SHAMELESS 3 67.5 Brendan Ward 1000m BENNU 4 67.8	JOHN'S ROAD 2 67.6 0:10.92 Karl Zechner Overall 1000m NEO DIAMOND 8 67.8 0:11.04 Corey Sutherland 1000m 1000m EASTOWN 7 68.8 0:10.83 Yvette Lewis 1000m 1000m SILVERADO MISS 6 68.2 0:10.93 Jai Williams Overall 1000m BEAN SHAMELESS 3 67.5 0:10.97 Brendan Ward 1000m 1000m BENNU 4 67.8 0:10.94	JOHN'S ROAD 2 67.6 0:10.92 1:10.12 [2] Karl Zechner Overall 1000m (0:13.68) NEO DIAMOND 8 67.8 0:11.04 1:10.13 [3] Corey Sutherland 1000m 1000m (0:13.64) EASTOWN 7 68.8 0:10.83 1:10.14 [4] Yvette Lewis 1000m 1000m (0:14.19) SILVERADO MISS 6 68.2 0:10.93 1:10.28 [5] Jai Williams Overall 1000m (0:13.62) BEAN SHAMELESS 3 67.5 0:10.97 1:10.49 [6] Brendan Ward 1000m 1000m (0:13.79) BENNU 4 67.8 0:10.94 1:11.05 [7]	JOHN'S ROAD 2 67.6 0:10.92 1:10.12 [2] 0:56.44 [4] Karl Zechner Overall 1000m (0:13.68) (0:10.92) NEO DIAMOND 8 67.8 0:11.04 1:10.13 [3] 0:56.49 [3] Corey Sutherland 1000m 1000m (0:13.64) (0:11.04) EASTOWN 7 68.8 0:10.83 1:10.14 [4] 0:55.95 [7] Yvette Lewis 1000m 1000m (0:14.19) (0:10.83) SILVERADO MISS 6 68.2 0:10.93 1:10.28 [5] 0:56.66 [2] Jai Williams Overall 1000m (0:13.62) (0:10.93) BEAN SHAMELESS 3 67.5 0:10.97 1:10.49 [6] 0:56.70 [5] Brendan Ward 1000m 1000m (0:13.79) (0:10.97) BENNU 4 67.8 0:10.94 1:11.05 [7] 0:57.03 [6]	JOHN'S ROAD 2 67.6 0:10.92 1:10.12 [2] 0:56.44 [4] 0:45.52 [3] Karl Zechner Overall 1000m (0:13.68) (0:10.92) (0:11.29) NEO DIAMOND 8 67.8 0:11.04 1:10.13 [3] 0:56.49 [3] 0:45.45 [4] Corey Sutherland 1000m 1000m (0:13.64) (0:11.04) (0:11.28) EASTOWN 7 68.8 0:10.83 1:10.14 [4] 0:55.95 [7] 0:45.12 [7] Yvette Lewis 1000m 1000m (0:14.19) (0:10.83) (0:11.29) SILVERADO MISS 6 68.2 0:10.93 1:10.28 [5] 0:56.66 [2] 0:45.73 [2] Jai Williams Overall 1000m (0:13.62) (0:10.93) (0:11.18) BEAN SHAMELESS 3 67.5 0:10.97 1:10.49 [6] 0:56.70 [5] 0:45.73 [5] Bendan Ward 1000m 1000m (0:13.79) (0:10.97) (0:11.21) BENNU 4 67.8 0:10.94 1:11.05 [7] 0:57.03 [6]	JOHN'S ROAD 2 67.6 0:10.92 1:10.12 [2] 0:56.44 [4] 0:45.52 [3] 0:34.23 [3] Karl Zechner Overall 1000m (0:13.68) (0:10.92) (0:11.29) (0:11.20) NEO DIAMOND 8 67.8 0:11.04 1:10.13 [3] 0:56.49 [3] 0:45.45 [4] 0:34.17 [4] Corey Sutherland 1000m 1000m (0:13.64) (0:11.04) (0:11.28) (0:11.13) EASTOWN 7 68.8 0:10.83 1:10.14 [4] 0:55.95 [7] 0:45.12 [7] 0:33.83 [7] Yvette Lewis 1000m 1000m (0:14.19) (0:10.83) (0:11.29) (0:11.28) SILVERADO MISS 6 68.2 0:10.93 1:10.28 [5] 0:56.66 [2] 0:45.73 [2] 0:34.55 [2] Jai Williams Overall 1000m (0:13.62) (0:10.93) (0:11.18) (0:11.33) BEAN SHAMELESS 3 67.5 0:10.97 1:10.49 [6] 0:56.70 [5] 0:45.73 [5] 0:34.52 [5] BENNU 4 67.8	JOHN'S ROAD 2 67.6 0:10.92 1:10.12 [2] 0:56.44 [4] 0:45.52 [3] 0:34.23 [3] 0:23.03 [4] Karl Zechner Overall 1000m (0:13.68) (0:10.92) (0:11.29) (0:11.29) NEO DIAMOND 8 67.8 0:11.04 1:10.13 [3] 0:56.49 [3] 0:45.45 [4] 0:34.17 [4] 0:23.04 [3] Corey Sutherland 1000m 1000m (0:13.64) (0:11.04) (0:11.28) (0:11.13) (0:11.33) EASTOWN 7 68.8 0:10.83 1:10.14 [4] 0:55.95 [7] 0:45.12 [7] 0:33.83 [7] 0:22.55 [7] Yvette Lewis 1000m 1000m (0:14.19) (0:10.83) (0:11.29) (0:11.28) (0:11.15) SILVERADO MISS 6 68.2 0:10.93 1:10.28 [5] 0:56.66 [2] 0:45.73 [2] 0:34.55 [2] 0:23.22 [2] Jai Williams Overall 1000m (0:13.62) (0:10.93) (0:11.18) (0:11.33) (0:11.36) BEAN SHAMELESS 3 67.5 0:10.97	JOHN'S ROAD 2 67.6 0:10.92 1:10.12 [2] 0:56.44 [4] 0:45.52 [3] 0:34.23 [3] 0:23.03 [4] 0:11.74 [2] Karl Zechner Overall 1000m (0:13.68) (0:10.92) (0:11.29) (0:11.20) (0:11.29) (0:11.74) NEO DIAMOND 8 67.8 0:11.04 1:10.13 [3] 0:56.49 [3] 0:34.45 [4] 0:34.17 [4] 0:23.04 [3] 0:11.71 [4] Corey Sutherland 1000m 1000m (0:13.64) (0:11.04) (0:11.28) (0:11.13) (0:11.33) (0:11.71) EASTOWN 7 68.8 0:10.83 1:10.14 [4] 0:55.95 [7] 0:45.12 [7] 0:33.83 [7] 0:22.55 [7] 0:11.40 [6] Yvette Lewis 1000m 1000m (0:14.19) (0:10.83) (0:11.29) (0:11.28) (0:11.15) (0:11.40) SILVERADO MISS 6 68.2 0:10.93 1:10.28 [5] 0:56.66 [2] 0:34.55 [2] 0:34.55 [2] 0:23.22 [2] 0:11.86 [3] Jai Williams Overall 1000m (0:13.62)	JOHN'S ROAD 2 67.6 0:10.92 1:10.12 [2] 0:56.44 [4] 0:45.52 [3] 0:34.23 [3] 0:23.03 [4] 0:11.74 [2] 2.8L Karl Zechner Overall 1000m (0:13.68) (0:10.92) (0:11.29) (0:11.20) (0:11.29) (0:11.29) (0:11.74) NEO DIAMOND 8 67.8 0:11.04 1:10.13 [3] 0:56.49 [3] 0:45.45 [4] 0:34.17 [4] 0:23.04 [3] 0:11.71 [4] 2.9L Corey Sutherland 1000m 1000m (0:13.64) (0:11.04) (0:11.28) (0:11.13) (0:11.33) (0:11.71) EASTOWN 7 68.8 0:10.83 1:10.14 [4] 0:55.95 [7] 0:45.12 [7] 0:33.83 [7] 0:22.55 [7] 0:11.40 [6] 3L Yvette Lewis 1000m 1000m (0:14.19) (0:10.83) (0:11.29) (0:11.28) (0:11.15) (0:11.40) SILVERADO MISS 6 68.2 0:10.93 1:10.28 [5] 0:56.66 [2] 0:45.73 [2] 0:34.55 [2] 0:23.22 [2] 0:11.86 [3] 3.8L Jai Williams Overall 1000m (0:13.62) (0:10.93) (0:11.18) (0:11.33) (0:11.36) (0:11.86) BEAN SHAMELESS 3 67.5 0:10.97 1:10.49 [6] 0:56.70 [5] 0:45.73 [5] 0:34.52 [5] 0:23.20 [5] 0:11.82 [5] 5.1L Brendan Ward 1000m 1000m (0:13.79) (0:10.97) (0:11.21) (0:11.32) (0:11.38) (0:11.38) BENNU 4 67.8 0:10.94 1:11.05 [7] 0:57.03 [6] 0:46.09 [6] 0:34.86 [6] 0:23.73 [6] 0:12.30 [7] 8.4L	JOHN'S ROAD 2 67.6 0:10.92 1:10.12 [2] 0:56.44 [4] 0:45.52 [3] 0:34.23 [3] 0:23.03 [4] 0:11.74 [2] 2.8L 0:34.23 Karl Zechner Overall 1000m (0:13.68) (0:10.92) (0:11.29) (0:11.29) (0:11.74) (0:11.74) NEO DIAMOND 8 67.8 0:11.04 1:10.13 [3] 0:56.49 [3] 0:45.45 [4] 0:34.17 [4] 0:23.04 [3] 0:11.71 [4] 2.9L 0:34.17 Corey Sutherland 1000m 1000m (0:13.64) (0:11.04) (0:11.28) (0:11.13) (0:11.33) (0:11.71) EASTOWN 7 68.8 0:10.83 1:10.14 [4] 0:55.95 [7] 0:45.12 [7] 0:33.83 [7] 0:22.55 [7] 0:11.40 [6] 3L 0:33.83 Yvette Lewis 1000m 1000m (0:10.83) (0:11.29) (0:11.28) (0:11.15) (0:11.40) 0:33.83 SILVERADO MISS 6 68.2 0:10.93 1:10.28 [5] 0:45.73 [2] 0:34.55 [2] 0:23.22 [2] 0:11.86 [3] 3.8L </td

Scratched: Ballroom Blitz (#7)

NA

Report Created: Sat 25 May 2024 13:55 GMT+10 (Note: Timing is based on position data)

[] Ranking at each section and finish .:-..- No data available at this section

No data available

SCN Saddle cloth number
DNF Did not finish
DNT Did not track





Horse/Jockey Name	Epic Flash
Final Rank	1
Fastest Section Time (Section)	0:10.92 (1000m)
Top Speed [km/h] (Section)	67.2 (1000m)
Race State	Finished



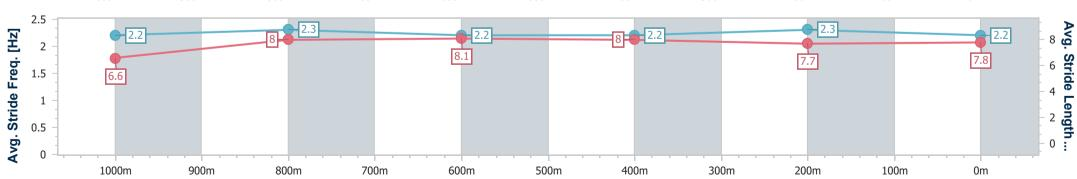
Race 2: AQUIS THE HOME OF 2YO SPEED QTIS Three-Year- AQUIS PARK Old Maiden Plate - 1200m



25 May 2024 - 13:44

Track Rating: Synthetic, Weather: Fine, Rail Position: True





Report Created: Sat 25 May 2024 13:55 GMT+10

[] Ranking at each section and finish

No data available at this section

NA No data available





Horse/Jockey Name	John's Road
Final Rank	2
Fastest Section Time (Section)	0:10.92 (1000m)
Top Speed [km/h] (Section)	67.6 (Overall)
Race State	Finished

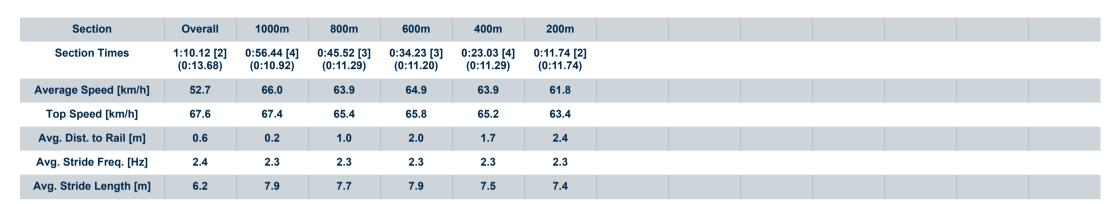


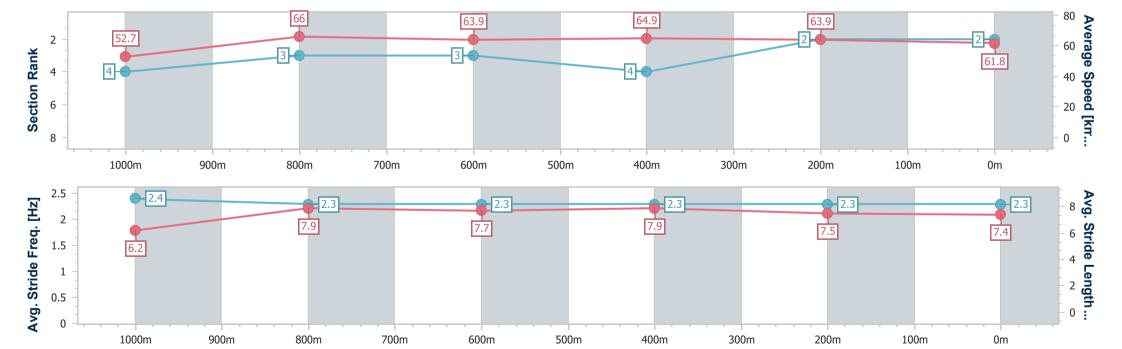
Race 2: AQUIS THE HOME OF 2YO SPEED QTIS Three-Year- AQUIS PARK Old Maiden Plate - 1200m



25 May 2024 - 13:44

Track Rating: Synthetic, Weather: Fine, Rail Position: True





Report Created: Sat 25 May 2024 13:55 GMT+10

[] Ranking at each section and finish

No data available at this section

NA No data available





Horse/Jockey Name	Neo Diamond
Final Rank	3
Fastest Section Time (Section)	0:11.04 (1000m)
Top Speed [km/h] (Section)	67.8 (1000m)
Race State	Finished

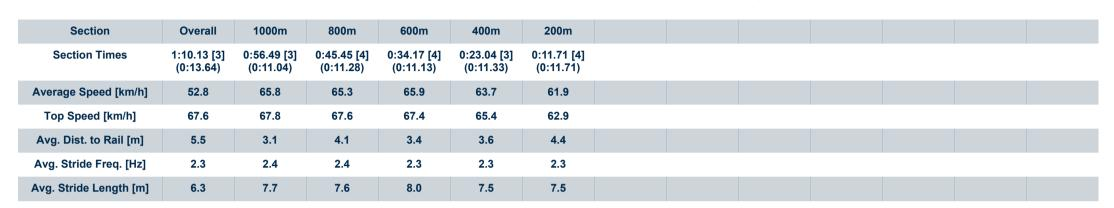


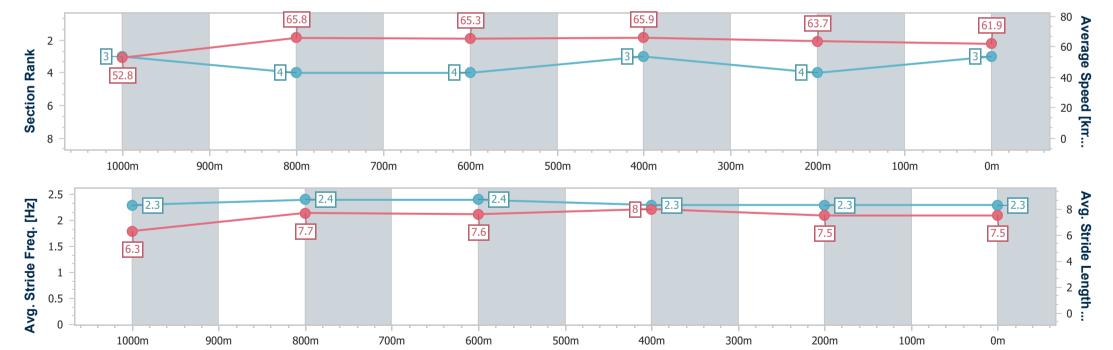
Race 2: AQUIS THE HOME OF 2YO SPEED QTIS Three-Year- AQUIS PARK Old Maiden Plate - 1200m



25 May 2024 - 13:44

Track Rating: Synthetic, Weather: Fine, Rail Position: True





Report Created: Sat 25 May 2024 13:55 GMT+10

[] Ranking at each section and finish

No data available at this section

NA No data available



Page 4/8



Horse/Jockey Name	Eastown
Final Rank	4
Fastest Section Time (Section)	0:10.83 (1000m)
Top Speed [km/h] (Section)	68.8 (1000m)
Race State	Finished

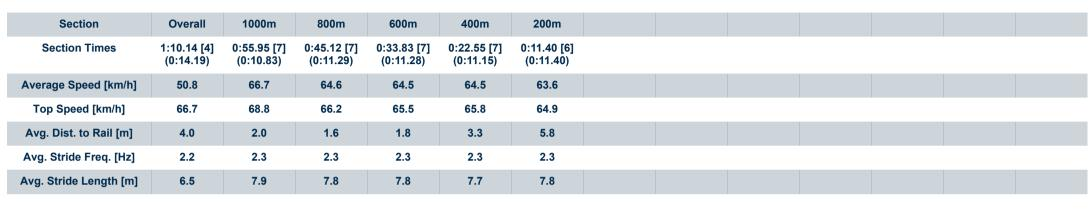


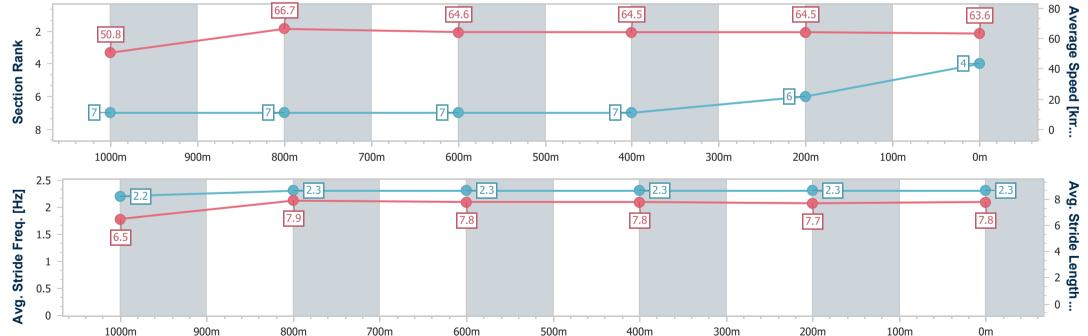
Race 2: AQUIS THE HOME OF 2YO SPEED QTIS Three-Year- AQUIS PARK Old Maiden Plate - 1200m



25 May 2024 - 13:44

Track Rating: Synthetic, Weather: Fine, Rail Position: True





Report Created: Sat 25 May 2024 13:55 GMT+10

[] Ranking at each section and finish

No data available at this section

NA No data available





Horse/Jockey Name	Silverado Miss
Final Rank	5
Fastest Section Time (Section)	0:10.93 (1000m)
Top Speed [km/h] (Section)	68.2 (Overall)
Race State	Finished

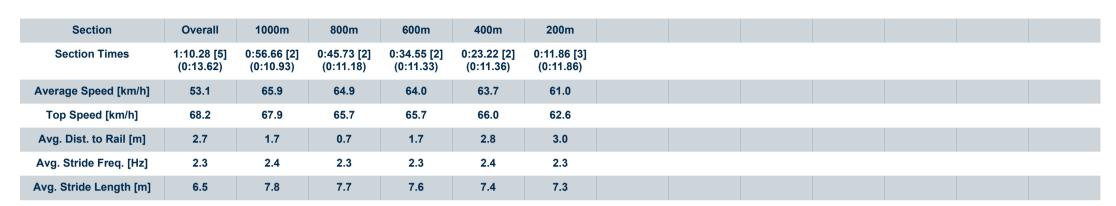


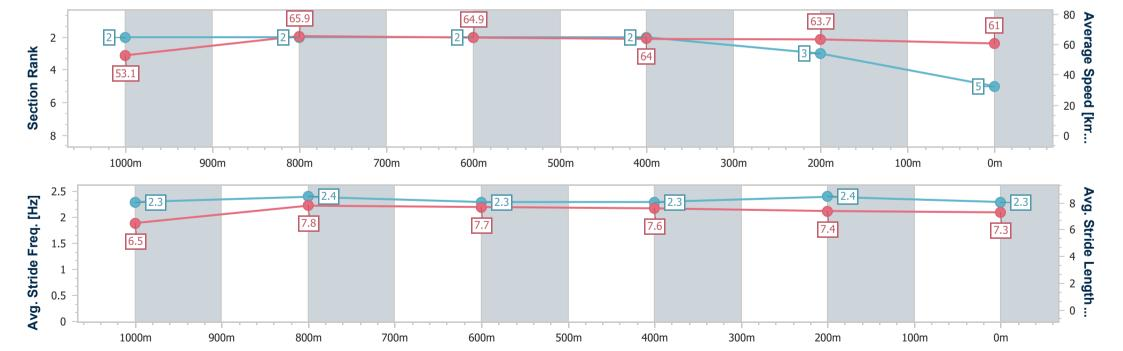
Race 2: AQUIS THE HOME OF 2YO SPEED QTIS Three-Year- AQUIS PARK Old Maiden Plate - 1200m



25 May 2024 - 13:44

Track Rating: Synthetic, Weather: Fine, Rail Position: True





Report Created: Sat 25 May 2024 13:55 GMT+10

[] Ranking at each section and finish

No data available at this section

NA No data available



Page 6/8



Horse/Jockey Name	Bean Shameless
Final Rank	6
Fastest Section Time (Section)	0:10.97 (1000m)
Top Speed [km/h] (Section)	67.5 (1000m)
Race State	Finished

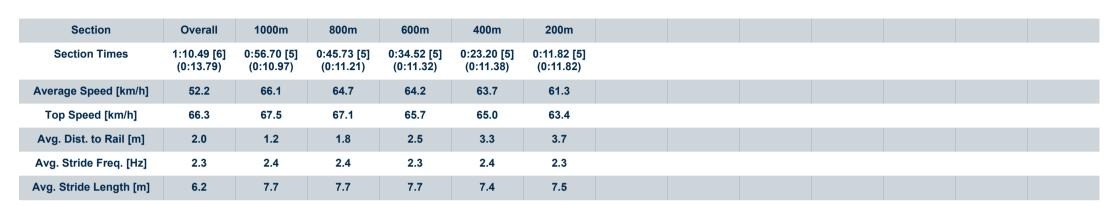


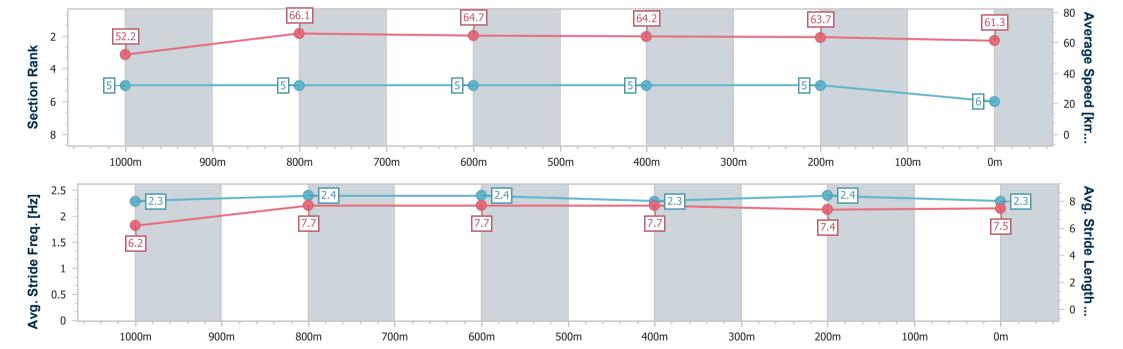
Race 2: AQUIS THE HOME OF 2YO SPEED QTIS Three-Year- AQUIS PARK Old Maiden Plate - 1200m



25 May 2024 - 13:44

Track Rating: Synthetic, Weather: Fine, Rail Position: True





Report Created: Sat 25 May 2024 13:55 GMT+10

[] Ranking at each section and finish

No data available at this section

NA No data available



Page 7/8



Horse/Jockey Name	Bennu
Final Rank	7
Fastest Section Time (Section)	0:10.94 (1000m)
Top Speed [km/h] (Section)	67.8 (1000m)
Race State	Finished

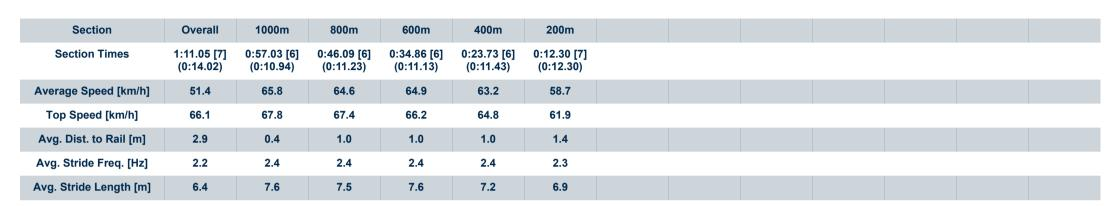


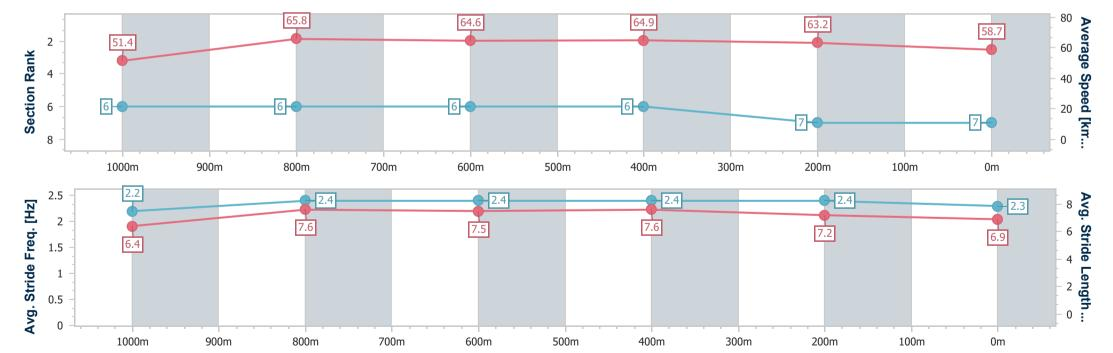
Race 2: AQUIS THE HOME OF 2YO SPEED QTIS Three-Year- AQUIS PARK Old Maiden Plate - 1200m



25 May 2024 - 13:44

Track Rating: Synthetic, Weather: Fine, Rail Position: True





Report Created: Sat 25 May 2024 13:55 GMT+10

[] Ranking at each section and finish

No data available at this section

NA No data available



Page 8/8



Race 3: MEN MATTER JULY 20 BENCHMARK 58 Handicap - 1900m



25 May 2024 - 14:20

Track Rating: Synthetic, Weather: Fine, Rail Position: True

Section Field		s				Overall 1:54.99 (0:08.15)	1800m 1:46.84 (0:11.05)	1600m 1:35.79 (0:11.61)	1400m 1:24.18 (0:12.27)	1200m 1:11.91 (0:12.28)	1000m 0:59.63 (0:12.27)	800m 0:47.36 (0:11.85)	Last 600m 0:35.51	
Rank	TAE	3 Horse/Jockey	Barrier	Top Speed [km/h]	Fastest Section									Distance Travelled [m]
1	4	IRENE'S BEST	9	65.8	0:08.44	1:54.99 [1]	1:46.55 [9]	1:34.75 [10]	1:22.95 [10]	1:10.58 [10]	0:58.38 [10]	0:46.14 [10]	0:34.55	
		Jag Guthmann-Chester		600m	Overall	(0:08.44)	(0:11.80)	(0:11.80)	(0:12.37)	(0:12.20)	(0:12.24)	(0:11.59)		
2	11	NEWMARKET MISS	8	67.0	0:08.28	1:55.39 [2]	1:47.11 [4]	1:35.91 [4]	1:24.14 [4]	1:11.68 [4]	0:59.58 [4]	0:47.29 [4]	0:35.52	+4
		Brooke Ainsworth		1800m	Overall	(0:08.28)	(0:11.20)	(0:11.77)	(0:12.46)	(0:12.10)	(0:12.29)	(0:11.77)		
3	10	BUMP'N'RUN	4	63.8	0:08.15	1:55.42 [3]	1:47.27 [1]	1:35.72 [5]	1:23.83 [6]	1:11.54 [6]	0:59.40 [5]	0:47.20 [5]	0:35.42	-1
		Casey Waddell		600m	Overall	(0:08.15)	(0:11.55)	(0:11.89)	(0:12.29)	(0:12.14)	(0:12.20)	(0:11.78)		
4	8	BLUE VELVET	5	65.9	0:08.28	1:55.55 [4]	1:47.27 [3]	1:35.82 [6]	1:24.03 [5]	1:11.67 [5]	0:59.49 [7]	0:47.22 [7]	0:35.54	+5
		Micheal Hellyer		1800m	Overall	(0:08.28)	(0:11.45)	(0:11.79)	(0:12.36)	(0:12.18)	(0:12.27)	(0:11.68)		
5	3	AIDEN	1	64.5	0:08.52	1:55.61 [5]	1:47.09 [10]	1:35.62 [9]	1:23.78 [9]	1:11.44 [9]	0:59.26 [9]	0:47.02 [8]	0:35.38	-4
		Corey Sutherland		1800m	Overall	(0:08.52)	(0:11.47)	(0:11.84)	(0:12.34)	(0:12.18)	(0:12.24)	(0:11.64)		
6	2	WORD FROM ABOVE	11	66.7	0:08.35	1:55.66 [6]	1:47.31 [6]	1:36.22 [3]	1:24.74 [2]	1:12.53 [2]	1:00.19 [2]	0:47.95 [2]	0:36.18	+0
		Jai Williams		1800m	Overall	(0:08.35)	(0:11.09)	(0:11.48)	(0:12.21)	(0:12.34)	(0:12.24)	(0:11.77)		
7	1	ZOOMURUDI	13	64.8	0:08.87	1:55.70 [7]	1:46.83 [11]	1:34.91 [11]	1:23.15 [11]	1:11.02 [11]	0:58.75 [11]	0:46.56 [11]	0:34.94	-6
		Jasper Franklin		600m	Overall	(0:08.87)	(0:11.92)	(0:11.76)	(0:12.13)	(0:12.27)	(0:12.19)	(0:11.62)		
8	7	THE SEEKER	3	65.8	0:08.16	1:55.94 [8]	1:47.78 [2]	1:36.58 [2]	1:24.84 [3]	1:12.57 [3]	1:00.26 [3]	0:48.04 [3]	0:36.32	-2
		Melea Castle		1800m	Overall	(0:08.16)	(0:11.20)	(0:11.74)	(0:12.27)	(0:12.31)	(0:12.22)	(0:11.72)		
9	5	FIDDLER ONTHE ROOF	12	68.2	0:08.32	1:56.86 [9]	1:48.54 [5]	1:37.66 [1]	1:26.05 [1]	1:13.78 [1]	1:01.50 [1]	0:49.23 [1]	0:37.32	+4
		Matthew Palmer		1800m	Overall	(0:08.32)	(0:10.88)	(0:11.61)	(0:12.27)	(0:12.28)	(0:12.27)	(0:11.91)		
10	12	PUSH TURBO	2	64.0	0:08.39	1:56.93 [10]	1:48.54 [8]	1:37.00 [7]	1:25.20 [7]	1:12.84 [8]	1:00.60 [8]	0:48.32 [9]	0:36.59	+5
		Rikki Jamieson		1800m	Overall	(0:08.39)	(0:11.54)	(0:11.80)	(0:12.36)	(0:12.24)	(0:12.28)	(0:11.73)		

Scratched: Victory Beans (#13), I'mtimmyzou (#6)

Report Created: Sat 25 May 2024 15:05 GMT+10 (Note: Timing is based on position data)

[] Ranking at each section and finish No data available at this section

No data available

NA

SCN Saddle cloth number DNF Did not finish Did not track

DNT

Page 1/15



Race 3: MEN MATTER JULY 20 BENCHMARK 58 Handicap - 1900m



25 May 2024 - 14:20

Track Rating: Synthetic, Weather: Fine, Rail Position: True

Section Field		S				Overall 1:54.99 (0:08.15)	1800m 1:46.84 (0:11.05)	1600m 1:35.79 (0:11.61)	1400m 1:24.18 (0:12.27)	1200m 1:11.91 (0:12.28)	1000m 0:59.63 (0:12.27)	800m 0:47.36 (0:11.85)	Last 600m 0:35.51	
Rank	TAE	3 Horse/Jockey	Barrier	Top Speed [km/h]	Fastest Section									Distance Travelled [m]
11	9	SIR ZINO	6	64.6	0:08.37	1:57.20 [11]	1:48.83 [7]	1:37.27 [7]	1:25.47 [8]	1:13.12 [7]	1:01.18 [6]	0:48.98 [6]	0:37.13	+19
		Paul Payne		1800m	Overall	(0:08.37)	(0:11.56)	(0:11.80)	(0:12.35)	(0:11.94)	(0:12.20)	(0:11.85)		

Scratched: Victory Beans (#13), I'mtimmyzou (#6)

Report Created: Sat 25 May 2024 15:05 GMT+10

Ranking at each section and finish No data available at this section

No data available

[]

NA

SCN Saddle cloth number
DNF Did not finish
DNT Did not track

(Note: Timing is based on position data)





Race 3: MEN MATTER JULY 20 BENCHMARK 58 Handicap - 1900m



25 May 2024 - 14:20

Track Rating: Synthetic, Weather: Fine, Rail Position: True

Section Field		5				600m 0:35.51 (0:11.73)	400m 0:23.78 (0:12.07)	200m 0:11.71 (0:11.71)		Last 600n 0:35.51	1
Rank	TAE	B Horse/Jockey	Barrier	Top Speed [km/h]	Fastest Section				Margin		Distance Travelled [m]
1	4	IRENE'S BEST	9	65.8	0:08.44	0:34.55 [10]	0:23.41 [5]	0:11.62 [3]	1:54.99	0:34.55	
		Jag Guthmann-Chester		600m	Overall	(0:11.14)	(0:11.79)	(0:11.62)			
2	11	NEWMARKET MISS	8	67.0	0:08.28	0:35.52 [4]	0:23.81 [4]	0:12.07 [2]	2.3L	0:35.52	+4
		Brooke Ainsworth		1800m	Overall	(0:11.71)	(0:11.74)	(0:12.07)			
3	10	BUMP'N'RUN	4	63.8	0:08.15	0:35.42 [5]	0:23.84 [6]	0:12.02 [4]	2.5L	0:35.42	-1
		Casey Waddell		600m	Overall	(0:11.58)	(0:11.82)	(0:12.02)			
4	8	BLUE VELVET	5	65.9	0:08.28	0:35.54 [6]	0:23.85 [7]	0:11.99 [7]	3.3L	0:35.54	+5
		Micheal Hellyer		1800m	Overall	(0:11.69)	(0:11.86)	(0:11.99)			
5	3	AIDEN	1	64.5	0:08.52	0:35.38 [8]	0:23.84 [8]	0:12.06 [6]	3.5L	0:35.38	-4
		Corey Sutherland		1800m	Overall	(0:11.54)	(0:11.78)	(0:12.06)			
6	2	WORD FROM ABOVE	11	66.7	0:08.35	0:36.18 [1]	0:24.45 [1]	0:12.38 [1]	3.7L	0:36.18	+0
		Jai Williams		1800m	Overall	(0:11.73)	(0:12.07)	(0:12.38)			
7	1	ZOOMURUDI	13	64.8	0:08.87	0:34.94 [11]	0:23.76 [10]	0:12.04 [8]	3.9L	0:34.94	-6
		Jasper Franklin		600m	Overall	(0:11.18)	(0:11.72)	(0:12.04)			
8	7	THE SEEKER	3	65.8	0:08.16	0:36.32 [3]	0:24.45 [3]	0:12.43 [5]	5.2L	0:36.32	-2
		Melea Castle		1800m	Overall	(0:11.87)	(0:12.02)	(0:12.43)			
9	5	FIDDLER ONTHE ROOF	12	68.2	0:08.32	0:37.32 [2]	0:25.38 [2]	0:13.12 [9]	10.5L	0:37.32	+4
		Matthew Palmer		1800m	Overall	(0:11.94)	(0:12.26)	(0:13.12)			
10	12	PUSH TURBO	2	64.0	0:08.39	0:36.59 [9]	0:24.83 [11]	0:12.65 [10]	10.8L	0:36.59	+5
		Rikki Jamieson		1800m	Overall	(0:11.76)	(0:12.18)	(0:12.65)			

Scratched: Victory Beans (#13), I'mtimmyzou (#6)

Report Created: Sat 25 May 2024 15:05 GMT+10 (Note: Timing is based on position data)

[] Ranking at each section and finish .:--.- No data available at this section

No data available

NA

DNF DNT

SCN Saddle cloth number
DNF Did not finish
DNT Did not track



Page 3/15



Race 3: MEN MATTER JULY 20 BENCHMARK 58 Handicap - 1900m



25 May 2024 - 14:20

Track Rating: Synthetic, Weather: Fine, Rail Position: True

	ection eld T	n imes	5				600m 0:35.51 (0:11.73)	400m 0:23.78 (0:12.07)	200m 0:11.71 (0:11.71)		Last 600m 0:35.51	
Ra	ank	TAE	3 Horse/Jockey	Barrier	Top Speed [km/h]	Fastest Section				Margin		Distance Travelled [m]
1	11	9	SIR ZINO	6	64.6	0:08.37	0:37.13 [7]	0:25.29 [9]	0:12.80 [11]	12.3L	0:37.13	+19
			Paul Payne		1800m	Overall	(0:11.84)	(0:12.49)	(0:12.80)			

Scratched: Victory Beans (#13), I'mtimmyzou (#6)

Report Created: Sat 25 May 2024 15:05 GMT+10 (Note: Timing is based on position data)

[] Ranking at each section and finish:---- No data available at this sectionNo data available

SCN Saddle cloth number
DNF Did not finish
DNT Did not track



Page 4/15



Horse/Jockey Name	Irene's Best
Final Rank	1
Fastest Section Time (Section)	0:08.44 (Overall)
Top Speed [km/h] (Section)	65.8 (600m)
Race State	Finished



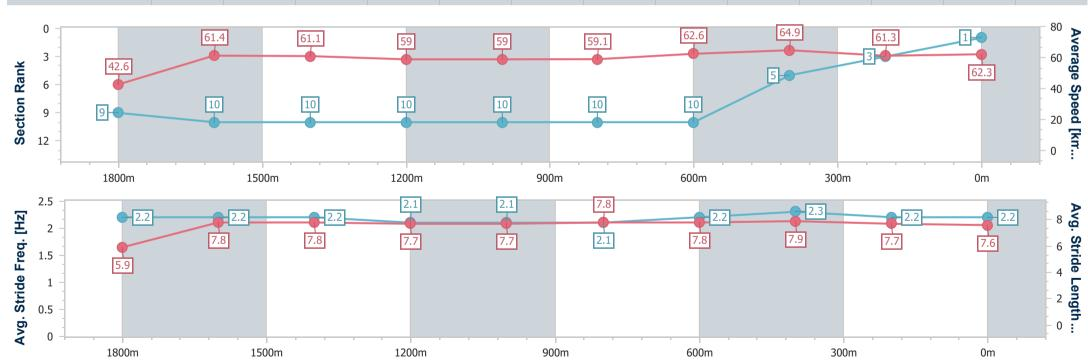
Race 3: MEN MATTER JULY 20 BENCHMARK 58 Handicap - 1900m



25 May 2024 - 14:20

Track Rating: Synthetic, Weather: Fine, Rail Position: True

Section	Overall	1800m	1600m	1400m	1200m	1000m	800m	600m	400m	200m		
Section Times	1:54.99 [1] (0:08.44)	1:46.55 [9] (0:11.80)	1:34.75 [10] (0:11.80)	1:22.95 [10] (0:12.37)	1:10.58 [10] (0:12.20)	0:58.38 [10] (0:12.24)	0:46.14 [10] (0:11.59)	0:34.55 [10] (0:11.14)	0:23.41 [5] (0:11.79)	0:11.62 [3] (0:11.62)		
Average Speed [km/h]	42.6	61.4	61.1	59.0	59.0	59.1	62.6	64.9	61.3	62.3		
Top Speed [km/h]	57.8	63.8	61.9	60.5	60.1	60.0	64.9	65.8	63.0	62.8		
Avg. Dist. to Rail [m]	6.2	3.1	1.0	1.3	1.3	1.3	0.9	1.2	1.4	0.9		
Avg. Stride Freq. [Hz]	2.2	2.2	2.2	2.1	2.1	2.1	2.2	2.3	2.2	2.2		
Avg. Stride Length [m]	5.9	7.8	7.8	7.7	7.7	7.8	7.8	7.9	7.7	7.6		



Report Created: Sat 25 May 2024 15:05 GMT+10

[] Ranking at each section and finish

-:--- No data available at this section

NA No data available



Page 5/15



Horse/Jockey Name	Newmarket Miss
Final Rank	2
Fastest Section Time (Section)	0:08.28 (Overall)
Top Speed [km/h] (Section)	67.0 (1800m)
Race State	Finished



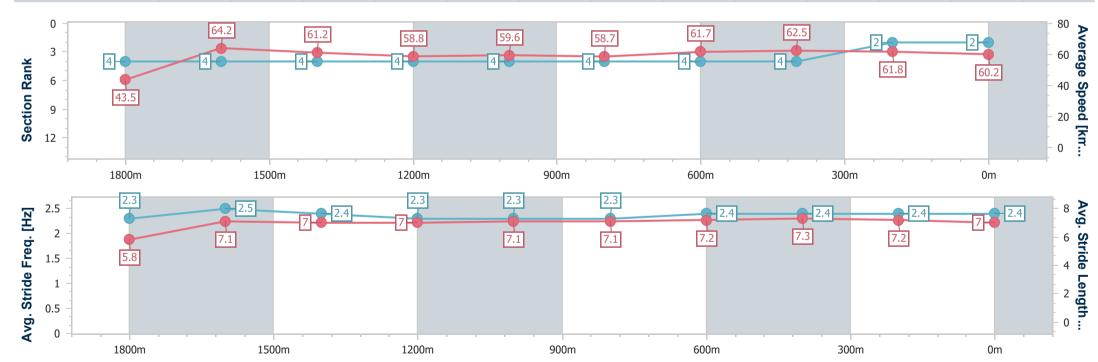
Race 3: MEN MATTER JULY 20 BENCHMARK 58 Handicap - 1900m



25 May 2024 - 14:20

Track Rating: Synthetic, Weather: Fine, Rail Position: True

Section	Overall	1800m	1600m	1400m	1200m	1000m	800m	600m	400m	200m		
Section Times	1:55.39 [2] (0:08.28)	1:47.11 [4] (0:11.20)	1:35.91 [4] (0:11.77)	1:24.14 [4] (0:12.46)	1:11.68 [4] (0:12.10)	0:59.58 [4] (0:12.29)	0:47.29 [4] (0:11.77)	0:35.52 [4] (0:11.71)	0:23.81 [4] (0:11.74)	0:12.07 [2] (0:12.07)		
Average Speed [km/h]	43.5	64.2	61.2	58.8	59.6	58.7	61.7	62.5	61.8	60.2		
Top Speed [km/h]	63.0	67.0	62.4	59.8	60.9	60.2	63.5	63.8	63.2	60.6		
Avg. Dist. to Rail [m]	3.7	1.0	1.4	2.0	1.5	0.8	2.2	3.7	3.6	3.4		
Avg. Stride Freq. [Hz]	2.3	2.5	2.4	2.3	2.3	2.3	2.4	2.4	2.4	2.4		
Avg. Stride Length [m]	5.8	7.1	7.0	7.0	7.1	7.1	7.2	7.3	7.2	7.0		



Report Created: Sat 25 May 2024 15:05 GMT+10

[] Ranking at each section and finish

-:---- No data available at this section

NA No data available



Page 6/15



Horse/Jockey Name	Bump'n'run
Final Rank	3
Fastest Section Time (Section)	0:08.15 (Overall)
Top Speed [km/h] (Section)	63.8 (600m)
Race State	Finished



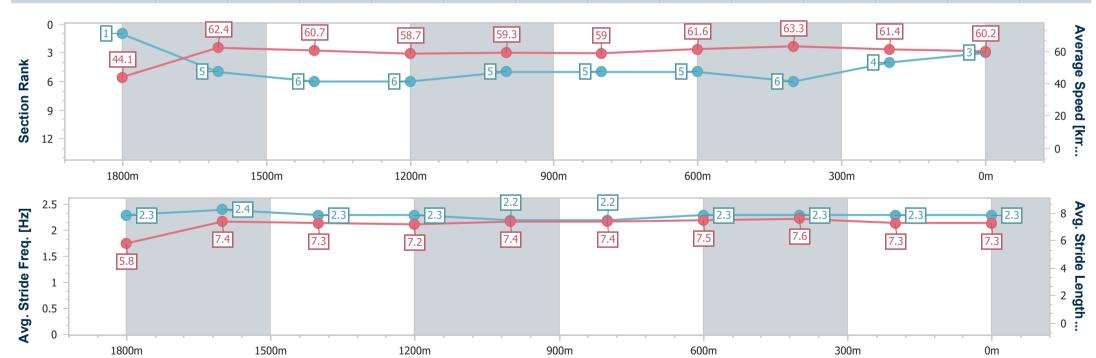
Race 3: MEN MATTER JULY 20 BENCHMARK 58 Handicap - 1900m



25 May 2024 - 14:20

Track Rating: Synthetic, Weather: Fine, Rail Position: True

Section	Overall	1800m	1600m	1400m	1200m	1000m	800m	600m	400m	200m		
Section Times	1:55.42 [3] (0:08.15)	1:47.27 [1] (0:11.55)	1:35.72 [5] (0:11.89)	1:23.83 [6] (0:12.29)	1:11.54 [6] (0:12.14)	0:59.40 [5] (0:12.20)	0:47.20 [5] (0:11.78)	0:35.42 [5] (0:11.58)	0:23.84 [6] (0:11.82)	0:12.02 [4] (0:12.02)		
Average Speed [km/h]	44.1	62.4	60.7	58.7	59.3	59.0	61.6	63.3	61.4	60.2		
Top Speed [km/h]	61.1	63.4	61.3	59.7	59.8	59.7	63.0	63.8	63.2	60.9		
Avg. Dist. to Rail [m]	3.4	2.1	0.4	0.2	0.4	0.5	1.7	3.4	3.5	4.5		
Avg. Stride Freq. [Hz]	2.3	2.4	2.3	2.3	2.2	2.2	2.3	2.3	2.3	2.3		
Avg. Stride Length [m]	5.8	7.4	7.3	7.2	7.4	7.4	7.5	7.6	7.3	7.3		



Report Created: Sat 25 May 2024 15:05 GMT+10

[] Ranking at each section and finish

-:--- No data available at this section

NA No data available



Page 7/15



Horse/Jockey Name	Blue Velvet
Final Rank	4
Fastest Section Time (Section)	0:08.28 (Overall)
Top Speed [km/h] (Section)	65.9 (1800m)
Race State	Finished



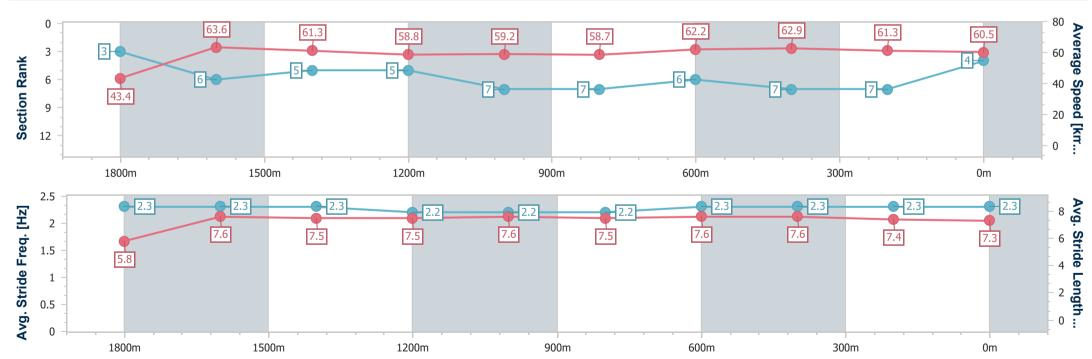
Race 3: MEN MATTER JULY 20 BENCHMARK 58 Handicap - 1900m



25 May 2024 - 14:20

Track Rating: Synthetic, Weather: Fine, Rail Position: True

Section	Overall	1800m	1600m	1400m	1200m	1000m	800m	600m	400m	200m		
Section Times	1:55.55 [4] (0:08.28)	1:47.27 [3] (0:11.45)	1:35.82 [6] (0:11.79)	1:24.03 [5] (0:12.36)	1:11.67 [5] (0:12.18)	0:59.49 [7] (0:12.27)	0:47.22 [7] (0:11.68)	0:35.54 [6] (0:11.69)	0:23.85 [7] (0:11.86)	0:11.99 [7] (0:11.99)		
Average Speed [km/h]	43.4	63.6	61.3	58.8	59.2	58.7	62.2	62.9	61.3	60.5		
Top Speed [km/h]	59.5	65.9	62.1	59.9	60.2	60.5	63.6	64.3	62.1	61.5		
Avg. Dist. to Rail [m]	4.2	3.2	1.6	1.3	1.2	1.0	1.7	3.9	5.0	7.2		
Avg. Stride Freq. [Hz]	2.3	2.3	2.3	2.2	2.2	2.2	2.3	2.3	2.3	2.3		
Avg. Stride Length [m]	5.8	7.6	7.5	7.5	7.6	7.5	7.6	7.6	7.4	7.3		



Report Created: Sat 25 May 2024 15:05 GMT+10

[] Ranking at each section and finish

-:---- No data available at this section

NA No data available



Page 8/15



Horse/Jockey Name	Aiden
Final Rank	5
Fastest Section Time (Section)	0:08.52 (Overall)
Top Speed [km/h] (Section)	64.5 (1800m)
Race State	Finished



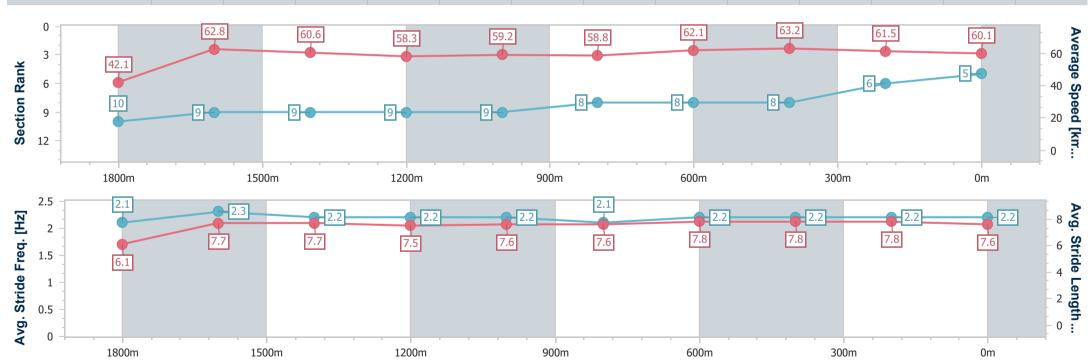
Race 3: MEN MATTER JULY 20 BENCHMARK 58 Handicap - 1900m



25 May 2024 - 14:20

Track Rating: Synthetic, Weather: Fine, Rail Position: True

Section	Overall	1800m	1600m	1400m	1200m	1000m	800m	600m	400m	200m		
Section Times	1:55.61 [5] (0:08.52)	1:47.09 [10] (0:11.47)	1:35.62 [9] (0:11.84)	1:23.78 [9] (0:12.34)	1:11.44 [9] (0:12.18)	0:59.26 [9] (0:12.24)	0:47.02 [8] (0:11.64)	0:35.38 [8] (0:11.54)	0:23.84 [8] (0:11.78)	0:12.06 [6] (0:12.06)		
Average Speed [km/h]	42.1	62.8	60.6	58.3	59.2	58.8	62.1	63.2	61.5	60.1		
Top Speed [km/h]	59.2	64.5	61.4	59.8	59.4	60.3	63.5	64.1	62.6	61.0		
Avg. Dist. to Rail [m]	0.6	0.3	0.6	0.2	0.5	0.4	0.7	2.5	4.1	4.9		
Avg. Stride Freq. [Hz]	2.1	2.3	2.2	2.2	2.2	2.1	2.2	2.2	2.2	2.2		
Avg. Stride Length [m]	6.1	7.7	7.7	7.5	7.6	7.6	7.8	7.8	7.8	7.6		



Report Created: Sat 25 May 2024 15:05 GMT+10

[] Ranking at each section and finish

-:--- No data available at this section

NA No data available



Page 9/15



Horse/Jockey Name	Word From Above
Final Rank	6
Fastest Section Time (Section)	0:08.35 (Overall)
Top Speed [km/h] (Section)	66.7 (1800m)
Pace State	Finished



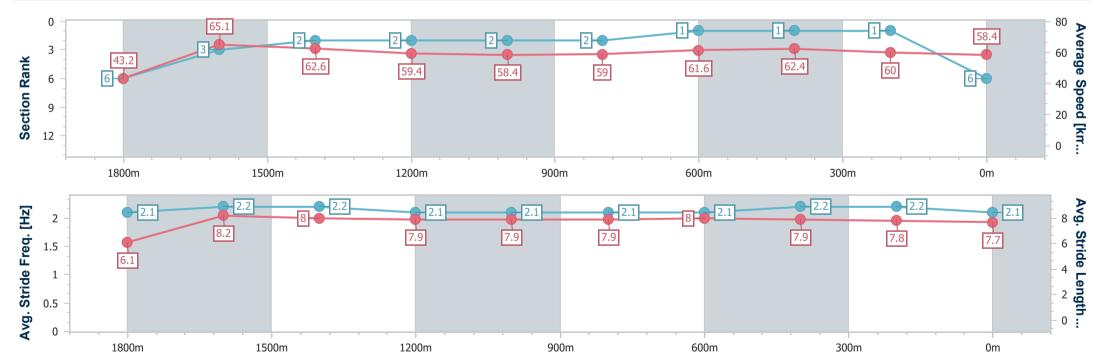
Race 3: MEN MATTER JULY 20 BENCHMARK 58 Handicap - 1900m



25 May 2024 - 14:20

Track Rating: Synthetic, Weather: Fine, Rail Position: True

Section	Overall	1800m	1600m	1400m	1200m	1000m	800m	600m	400m	200m		
Section Times	1:55.66 [6] (0:08.35)	1:47.31 [6] (0:11.09)	1:36.22 [3] (0:11.48)	1:24.74 [2] (0:12.21)	1:12.53 [2] (0:12.34)	1:00.19 [2] (0:12.24)	0:47.95 [2] (0:11.77)	0:36.18 [1] (0:11.73)	0:24.45 [1] (0:12.07)	0:12.38 [1] (0:12.38)		
Average Speed [km/h]	43.2	65.1	62.6	59.4	58.4	59.0	61.6	62.4	60.0	58.4		
Top Speed [km/h]	62.9	66.7	63.7	60.5	58.7	60.5	63.4	63.6	60.7	59.3		
Avg. Dist. to Rail [m]	5.5	2.7	0.8	0.7	1.3	1.1	1.8	2.9	3.1	2.1		
Avg. Stride Freq. [Hz]	2.1	2.2	2.2	2.1	2.1	2.1	2.1	2.2	2.2	2.1		
Avg. Stride Length [m]	6.1	8.2	8.0	7.9	7.9	7.9	8.0	7.9	7.8	7.7		



Report Created: Sat 25 May 2024 15:05 GMT+10

[] Ranking at each section and finish

-:--- No data available at this section

NA No data available



Page 10/15



Horse/Jockey Name	Zoomurudi
Final Rank	7
Fastest Section Time (Section)	0:08.87 (Overall)
Top Speed [km/h] (Section)	64.8 (600m)
Race State	Finished



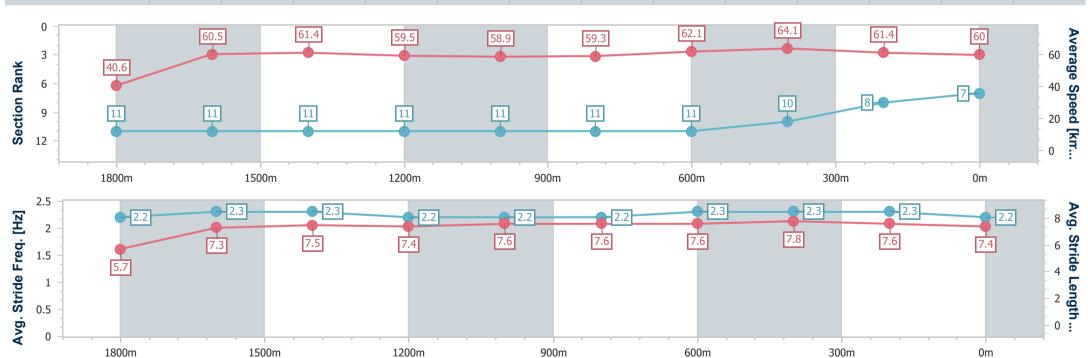
Race 3: MEN MATTER JULY 20 BENCHMARK 58 Handicap - 1900m



25 May 2024 - 14:20

Track Rating: Synthetic, Weather: Fine, Rail Position: True

Section	Overall	1800m	1600m	1400m	1200m	1000m	800m	600m	400m	200m	
Section Times	1:55.70 [7] (0:08.87)	1:46.83 [11] (0:11.92)	1:34.91 [11] (0:11.76)	1:23.15 [11] (0:12.13)	1:11.02 [11] (0:12.27)	0:58.75 [11] (0:12.19)	0:46.56 [11] (0:11.62)	0:34.94 [11] (0:11.18)	0:23.76 [10] (0:11.72)	0:12.04 [8] (0:12.04)	
Average Speed [km/h]	40.6	60.5	61.4	59.5	58.9	59.3	62.1	64.1	61.4	60.0	
Top Speed [km/h]	58.4	61.6	62.7	61.9	60.0	59.8	64.7	64.8	62.9	61.4	
Avg. Dist. to Rail [m]	8.6	2.0	0.9	0.8	1.7	1.3	0.7	1.2	1.0	0.4	
Avg. Stride Freq. [Hz]	2.2	2.3	2.3	2.2	2.2	2.2	2.3	2.3	2.3	2.2	
Avg. Stride Length [m]	5.7	7.3	7.5	7.4	7.6	7.6	7.6	7.8	7.6	7.4	



Report Created: Sat 25 May 2024 15:05 GMT+10

[] Ranking at each section and finish

-:--- No data available at this section

NA No data available



Page 11/15



Horse/Jockey Name	The Seeker
Final Rank	8
Fastest Section Time (Section)	0:08.16 (Overall)
Top Speed [km/h] (Section)	65.8 (1800m)
Race State	Finished



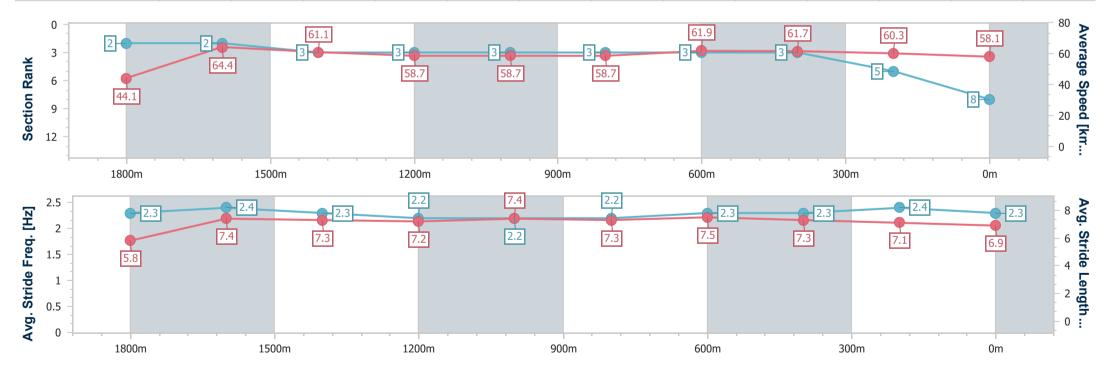
Race 3: MEN MATTER JULY 20 BENCHMARK 58 Handicap - 1900m



25 May 2024 - 14:20

Track Rating: Synthetic, Weather: Fine, Rail Position: True

Section	Overall	1800m	1600m	1400m	1200m	1000m	800m	600m	400m	200m		
Section Times	1:55.94 [8] (0:08.16)	1:47.78 [2] (0:11.20)	1:36.58 [2] (0:11.74)	1:24.84 [3] (0:12.27)	1:12.57 [3] (0:12.31)	1:00.26 [3] (0:12.22)	0:48.04 [3] (0:11.72)	0:36.32 [3] (0:11.87)	0:24.45 [3] (0:12.02)	0:12.43 [5] (0:12.43)		
Average Speed [km/h]	44.1	64.4	61.1	58.7	58.7	58.7	61.9	61.7	60.3	58.1		
Top Speed [km/h]	62.7	65.8	62.5	59.6	59.6	60.1	62.4	63.3	61.6	59.8		
Avg. Dist. to Rail [m]	2.1	1.1	0.8	0.6	0.2	0.2	1.5	3.3	2.9	3.3		
Avg. Stride Freq. [Hz]	2.3	2.4	2.3	2.2	2.2	2.2	2.3	2.3	2.4	2.3		
Avg. Stride Length [m]	5.8	7.4	7.3	7.2	7.4	7.3	7.5	7.3	7.1	6.9		



Report Created: Sat 25 May 2024 15:05 GMT+10

[] Ranking at each section and finish

:--.- No data available at this section

NA No data available



Page 12/15



Horse/Jockey Name	Fiddler Onthe Roof
Final Rank	9
Fastest Section Time (Section)	0:08.32 (Overall)
Top Speed [km/h] (Section)	68.2 (1800m)
Race State	Finished



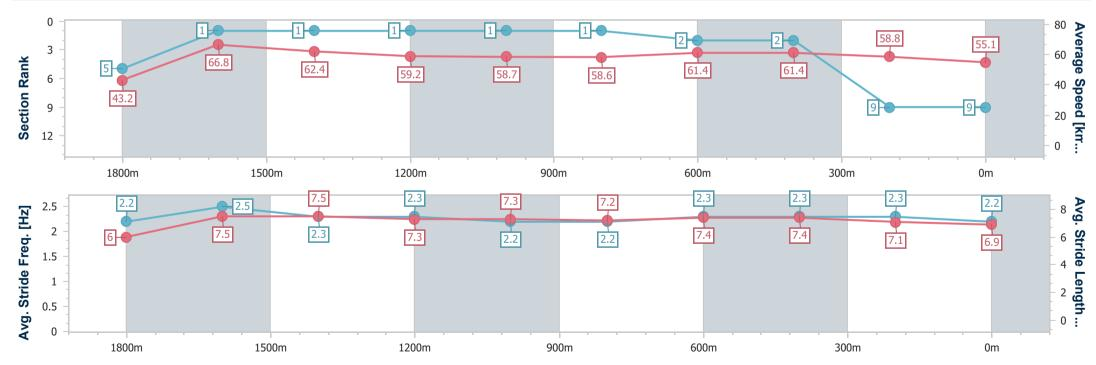
Race 3: MEN MATTER JULY 20 BENCHMARK 58 Handicap - 1900m



25 May 2024 - 14:20

Track Rating: Synthetic, Weather: Fine, Rail Position: True

Section	Overall	1800m	1600m	1400m	1200m	1000m	800m	600m	400m	200m		
Section Times	1:56.86 [9] (0:08.32)	1:48.54 [5] (0:10.88)	1:37.66 [1] (0:11.61)	1:26.05 [1] (0:12.27)	1:13.78 [1] (0:12.28)	1:01.50 [1] (0:12.27)	0:49.23 [1] (0:11.91)	0:37.32 [2] (0:11.94)	0:25.38 [2] (0:12.26)	0:13.12 [9] (0:13.12)		
Average Speed [km/h]	43.2	66.8	62.4	59.2	58.7	58.6	61.4	61.4	58.8	55.1		
Top Speed [km/h]	64.0	68.2	63.6	59.8	59.5	59.9	62.9	62.7	60.5	57.1		
Avg. Dist. to Rail [m]	8.3	4.6	1.7	1.0	1.0	0.5	2.5	3.7	1.4	2.7		
Avg. Stride Freq. [Hz]	2.2	2.5	2.3	2.3	2.2	2.2	2.3	2.3	2.3	2.2		
Avg. Stride Length [m]	6.0	7.5	7.5	7.3	7.3	7.2	7.4	7.4	7.1	6.9		



Report Created: Sat 25 May 2024 15:05 GMT+10

[] Ranking at each section and finish

-:--- No data available at this section

NA No data available



Page 13/15



Horse/Jockey Name	Push Turbo
Final Rank	10
Fastest Section Time (Section)	0:08.39 (Overall)
Top Speed [km/h] (Section)	64.0 (1800m)
Race State	Finished



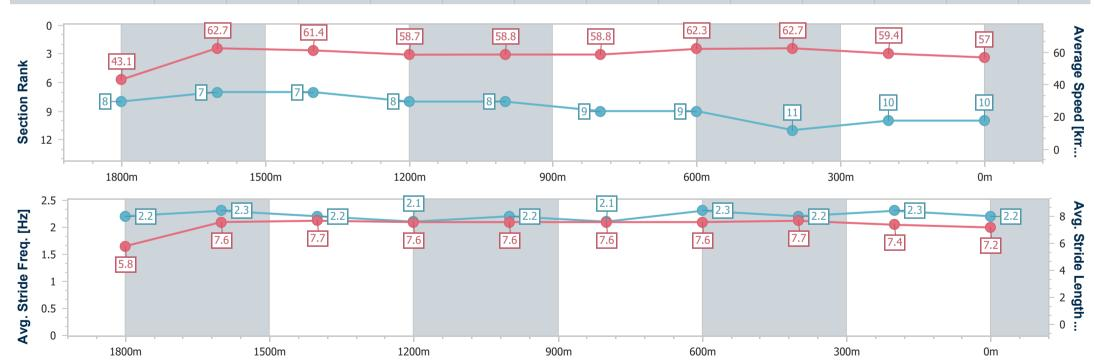
Race 3: MEN MATTER JULY 20 BENCHMARK 58 Handicap - 1900m



25 May 2024 - 14:20

Track Rating: Synthetic, Weather: Fine, Rail Position: True

Section	Overall	1800m	1600m	1400m	1200m	1000m	800m	600m	400m	200m		
Section Times	1:56.93 [10] (0:08.39)	1:48.54 [8] (0:11.54)	1:37.00 [7] (0:11.80)	1:25.20 [7] (0:12.36)	1:12.84 [8] (0:12.24)	1:00.60 [8] (0:12.28)	0:48.32 [9] (0:11.73)	0:36.59 [9] (0:11.76)	0:24.83 [11] (0:12.18)	0:12.65 [10] (0:12.65)		
Average Speed [km/h]	43.1	62.7	61.4	58.7	58.8	58.8	62.3	62.7	59.4	57.0		
Top Speed [km/h]	59.3	64.0	62.3	59.5	59.9	60.6	63.4	63.9	61.3	58.7		
Avg. Dist. to Rail [m]	1.4	1.7	1.8	1.0	2.0	2.0	2.7	4.0	4.2	6.4		
Avg. Stride Freq. [Hz]	2.2	2.3	2.2	2.1	2.2	2.1	2.3	2.2	2.3	2.2		
Avg. Stride Length [m]	5.8	7.6	7.7	7.6	7.6	7.6	7.6	7.7	7.4	7.2		



Report Created: Sat 25 May 2024 15:05 GMT+10

[] Ranking at each section and finish

-:--- No data available at this section

NA No data available





Horse/Jockey Name	Sir Zino
Final Rank	11
Fastest Section Time (Section)	0:08.37 (Overall)
Top Speed [km/h] (Section)	64.6 (1800m)
Race State	Finished



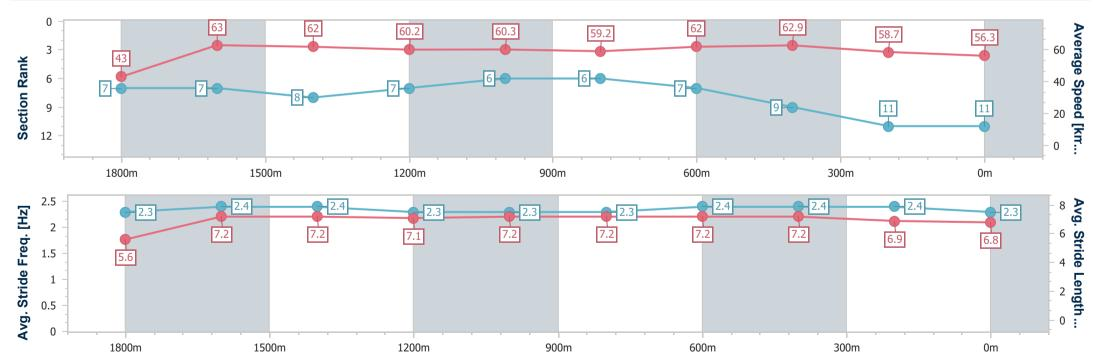
Race 3: MEN MATTER JULY 20 BENCHMARK 58 Handicap - 1900m



25 May 2024 - 14:20

Track Rating: Synthetic, Weather: Fine, Rail Position: True

Section	Overall	1800m	1600m	1400m	1200m	1000m	800m	600m	400m	200m		
Section Times	1:57.20 [11] (0:08.37)	1:48.83 [7] (0:11.56)	1:37.27 [7] (0:11.80)	1:25.47 [8] (0:12.35)	1:13.12 [7] (0:11.94)	1:01.18 [6] (0:12.20)	0:48.98 [6] (0:11.85)	0:37.13 [7] (0:11.84)	0:25.29 [9] (0:12.49)	0:12.80 [11] (0:12.80)		
Average Speed [km/h]	43.0	63.0	62.0	60.2	60.3	59.2	62.0	62.9	58.7	56.3		
Top Speed [km/h]	59.3	64.6	63.6	61.1	61.2	60.3	63.5	64.3	60.4	58.7		
Avg. Dist. to Rail [m]	4.4	3.7	5.6	4.4	2.9	1.4	4.0	6.5	7.8	8.2		
Avg. Stride Freq. [Hz]	2.3	2.4	2.4	2.3	2.3	2.3	2.4	2.4	2.4	2.3		
Avg. Stride Length [m]	5.6	7.2	7.2	7.1	7.2	7.2	7.2	7.2	6.9	6.8		



Report Created: Sat 25 May 2024 15:05 GMT+10

[] Ranking at each section and finish

-:--- No data available at this section

NA No data available



Page 15/15



Race 4: HAPPY 70TH JOHN MUNTZ BENCHMARK 65 Handicap - 1540m



25 May 2024 - 14:54

Track Rating: Synthetic, Weather: Fine, Rail Position: True

Section Field						Overall 1:31.38 (0:10.13)	1400m 1:21.25 (0:11.38)	1200m 1:09.87 (0:11.44)	1000m 0:58.43 (0:11.66)	800m 0:46.77 (0:11.79)	600m 0:34.98 (0:11.50)	400m 0:23.48 (0:11.77)	Last 600m 0:34.98	
Rank	TAB	Horse/Jockey	Barrier	Top Speed [km/h]	Fastest Section									Distance Travelled [m]
1	1	KERCHAK	2	65.1	0:10.57	1:31.38 [1]	1:20.81 [6]	1:09.26 [6]	0:57.84 [6]	0:46.27 [6]	0:34.52 [6]	0:22.93 [6]	0:34.52	
		Jasper Franklin		Overall	Overall	(0:10.57)	(0:11.55)	(0:11.42)	(0:11.57)	(0:11.75)	(0:11.59)	(0:11.49)		
2	6	ALL'S FAIR	9	65.8	0:10.49	1:31.60 [2]	1:21.11 [5]	1:09.69 [5]	0:58.20 [5]	0:46.63 [5]	0:34.83 [5]	0:23.32 [4]	0:34.83	+3
		Rikki Jamieson		1400m	Overall	(0:10.49)	(0:11.42)	(0:11.49)	(0:11.57)	(0:11.80)	(0:11.51)	(0:11.54)		
3	4	JOVITA	5	65.9	0:10.22	1:31.72 [3]	1:21.50 [4]	1:10.10 [2]	0:58.65 [2]	0:47.04 [2]	0:35.28 [2]	0:23.72 [2]	0:35.28	+0
		Yvette Lewis		1400m	Overall	(0:10.22)	(0:11.40)	(0:11.45)	(0:11.61)	(0:11.76)	(0:11.56)	(0:11.67)		
4	3	PERNELL	1	64.6	0:10.57	1:32.05 [4]	1:21.48 [7]	1:09.93 [7]	0:58.48 [7]	0:46.92 [7]	0:35.17 [7]	0:23.53 [7]	0:35.17	-4
		Jai Williams		1200m	Overall	(0:10.57)	(0:11.55)	(0:11.45)	(0:11.56)	(0:11.75)	(0:11.64)	(0:11.71)		
5	9	LORD LUKER	4	65.0	0:10.14	1:32.16 [5]	1:22.02 [2]	1:10.34 [4]	0:58.87 [4]	0:47.28 [4]	0:35.51 [4]	0:23.89 [3]	0:35.51	+1
		Girish Goomany		Overall	Overall	(0:10.14)	(0:11.68)	(0:11.47)	(0:11.59)	(0:11.77)	(0:11.62)	(0:11.77)		
6	5	OUR FREE SPIRIT	10	65.3	0:10.13	1:32.79 [6]	1:22.66 [1]	1:11.28 [1]	0:59.84 [1]	0:48.18 [1]	0:36.39 [1]	0:24.89 [1]	0:36.39	-6
		Jag Guthmann-Chester		1400m	Overall	(0:10.13)	(0:11.38)	(0:11.44)	(0:11.66)	(0:11.79)	(0:11.50)	(0:11.93)		
7	2	SO DAPPER	3	64.5	0:10.17	1:33.07 [7]	1:22.90 [3]	1:11.29 [3]	0:59.82 [3]	0:48.25 [3]	0:36.46 [3]	0:24.76 [5]	0:36.46	-6
		Marnu Potgieter		Overall	Overall	(0:10.17)	(0:11.61)	(0:11.47)	(0:11.57)	(0:11.79)	(0:11.70)	(0:11.91)		

Scratched: Bie'res (#8), Saddles (#7), Drake Passage (#10)

Report Created: Sat 25 May 2024 15:45 GMT+10

[] Ranking at each section and finish .:-..- No data available at this section

NA No data available

SCN Saddle cloth number
DNF Did not finish
DNT Did not track

(Note: Timing is based on position data)





Race 4: HAPPY 70TH JOHN MUNTZ BENCHMARK 65 Handicap - 1540m



25 May 2024 - 14:54

Track Rating: Synthetic, Weather: Fine, Rail Position: True

Section Field		es				200m 0:11.71 (0:11.71)			ast 600m 0:34.98	
Rank	TA	B Horse/Jockey	Barrier	Top Speed [km/h]	Fastest Section		Margin			Distance Travelled [m]
1	1	KERCHAK	2	65.1	0:10.57	0:11.44 [4]	1:31.38		0:34.52	
		Jasper Franklin		Overall	Overall	(0:11.44)				
2	6	ALL'S FAIR	9	65.8	0:10.49	0:11.78 [2]	1.3L		0:34.83	+3
		Rikki Jamieson		1400m	Overall	(0:11.78)				
3	4	JOVITA	5	65.9	0:10.22	0:12.05 [1]	1.8L		0:35.28	+0
		Yvette Lewis		1400m	Overall	(0:12.05)				
4	3	PERNELL	1	64.6	0:10.57	0:11.82 [7]	3.6L		0:35.17	-4
		Jai Williams		1200m	Overall	(0:11.82)				
5	9	LORD LUKER	4	65.0	0:10.14	0:12.12 [5]	4.1L		0:35.51	+1
		Girish Goomany		Overall	Overall	(0:12.12)				
6	5	OUR FREE SPIRIT	10	65.3	0:10.13	0:12.96 [3]	7.6L		0:36.39	-6

9.1L

Scratched: Bie'res (#8), Saddles (#7), Drake Passage (#10)

1400m

64.5

Overall

Overall

0:10.17

Overall

(0:12.96) **0:12.85 [6]**

(0:12.85)

Jag Guthmann-Chester

2 SO DAPPER

Marnu Potgieter

Report Created: Sat 25 May 2024 15:45 GMT+10

[] Ranking at each section and finish .:-..- No data available at this section

NA No data available

SCN Saddle cloth number
DNF Did not finish
DNT Did not track

(Note: Timing is based on position data)



0:36.46



Horse/Jockey Name	Kerchak
Final Rank	1
Fastest Section Time (Section)	0:10.57 (Overall)
Top Speed [km/h] (Section)	65.1 (Overall)
Race State	Finished



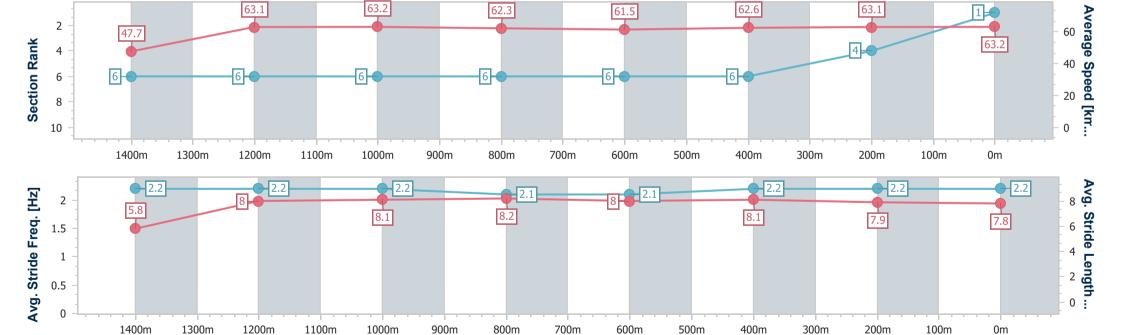
Race 4: HAPPY 70TH JOHN MUNTZ BENCHMARK 65 Handicap AQUIS PARK - 1540m



25 May 2024 - 14:54

Track Rating: Synthetic, Weather: Fine, Rail Position: True

Section	Overall	1400m	1200m	1000m	800m	600m	400m	200m			
Section Times	1:31.38 [1] (0:10.57)	1:20.81 [6] (0:11.55)	1:09.26 [6] (0:11.42)	0:57.84 [6] (0:11.57)	0:46.27 [6] (0:11.75)	0:34.52 [6] (0:11.59)	0:22.93 [6] (0:11.49)	0:11.44 [4] (0:11.44)			
Average Speed [km/h]	47.7	63.1	63.2	62.3	61.5	62.6	63.1	63.2			
Top Speed [km/h]	65.1	65.1	64.4	63.0	62.4	64.3	64.4	64.3			
Avg. Dist. to Rail [m]	3.7	1.5	1.5	1.4	0.9	1.5	3.9	6.2			
Avg. Stride Freq. [Hz]	2.2	2.2	2.2	2.1	2.1	2.2	2.2	2.2			
Avg. Stride Length [m]	5.8	8.0	8.1	8.2	8.0	8.1	7.9	7.8			



Report Created: Sat 25 May 2024 15:45 GMT+10

[] Ranking at each section and finish

No data available at this section -0----

NA No data available





Horse/Jockey Name	All's Fair
Final Rank	2
Fastest Section Time (Section)	0:10.49 (Overall)
Top Speed [km/h] (Section)	65.8 (1400m)
Race State	Finished



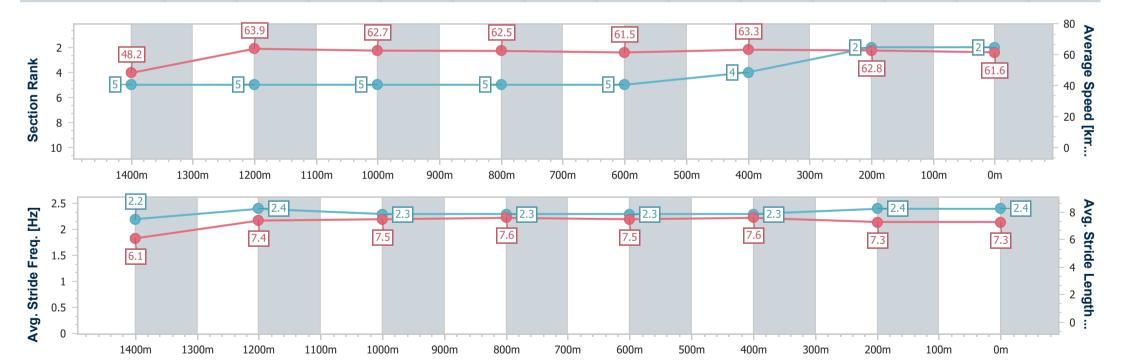
Race 4: HAPPY 70TH JOHN MUNTZ BENCHMARK 65 Handicap AQUIS PARK - 1540m



25 May 2024 - 14:54

Track Rating: Synthetic, Weather: Fine, Rail Position: True

Section	Overall	1400m	1200m	1000m	800m	600m	400m	200m			
Section Times	1:31.60 [2] (0:10.49)	1:21.11 [5] (0:11.42)	1:09.69 [5] (0:11.49)	0:58.20 [5] (0:11.57)	0:46.63 [5] (0:11.80)	0:34.83 [5] (0:11.51)	0:23.32 [4] (0:11.54)	0:11.78 [2] (0:11.78)			
Average Speed [km/h]	48.2	63.9	62.7	62.5	61.5	63.3	62.8	61.6			
Top Speed [km/h]	65.4	65.8	63.6	63.7	63.0	64.6	64.3	63.1			
Avg. Dist. to Rail [m]	5.4	1.9	2.0	2.0	1.6	2.4	3.4	5.3			
Avg. Stride Freq. [Hz]	2.2	2.4	2.3	2.3	2.3	2.3	2.4	2.4			
Avg. Stride Length [m]	6.1	7.4	7.5	7.6	7.5	7.6	7.3	7.3			



Report Created: Sat 25 May 2024 15:45 GMT+10

[] Ranking at each section and finish

No data available at this section -0----

NA No data available



Page 4/9



Horse/Jockey Name Jovita **Final Rank** 3 0:10.22 (Overall) **Fastest Section Time (Section)** Top Speed [km/h] (Section) 65.9 (1400m) Race State Finished



Aguis Park Gold Coast Poly QLD Professional

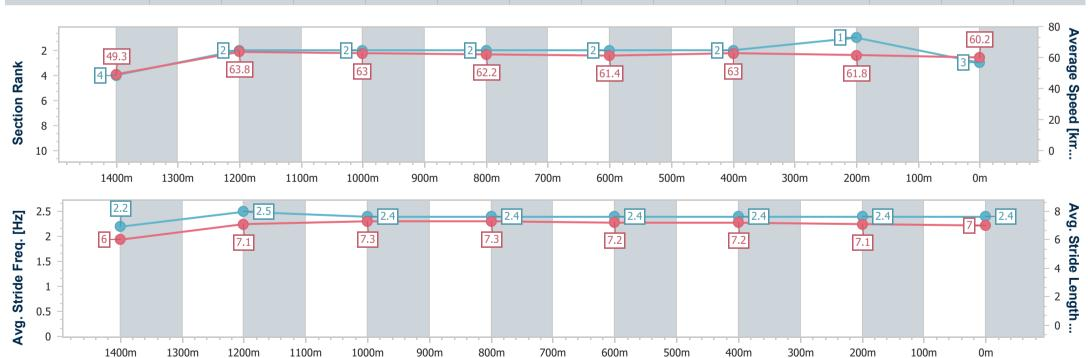
Race 4: HAPPY 70TH JOHN MUNTZ BENCHMARK 65 Handicap AQUIS PARK - 1540m



25 May 2024 - 14:54

Track Rating: Synthetic, Weather: Fine, Rail Position: True

Section	Overall	1400m	1200m	1000m	800m	600m	400m	200m			
Section Times	1:31.72 [3] (0:10.22)	1:21.50 [4] (0:11.40)	1:10.10 [2] (0:11.45)	0:58.65 [2] (0:11.61)	0:47.04 [2] (0:11.76)	0:35.28 [2] (0:11.56)	0:23.72 [2] (0:11.67)	0:12.05 [1] (0:12.05)			
Average Speed [km/h]	49.3	63.8	63.0	62.2	61.4	63.0	61.8	60.2			
Top Speed [km/h]	63.5	65.9	63.5	62.9	62.8	63.7	62.7	61.7			
Avg. Dist. to Rail [m]	4.7	1.6	0.8	0.8	0.8	2.1	2.1	3.5			
Avg. Stride Freq. [Hz]	2.2	2.5	2.4	2.4	2.4	2.4	2.4	2.4			
Avg. Stride Length [m]	6.0	7.1	7.3	7.3	7.2	7.2	7.1	7.0			



Report Created: Sat 25 May 2024 15:45 GMT+10

[] Ranking at each section and finish

No data available at this section -:----

NA No data available





Horse/Jockey Name	Pernell
Final Rank	4
Fastest Section Time (Section)	0:10.57 (Overall)
Top Speed [km/h] (Section)	64.6 (1200m)
Race State	Finished



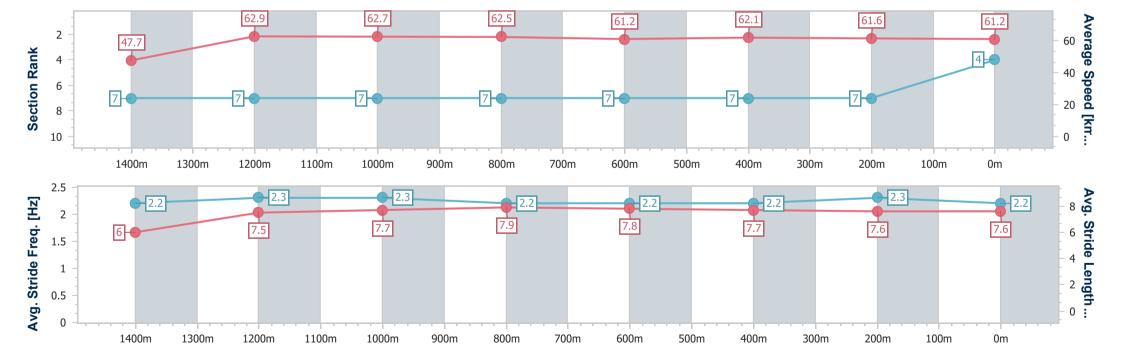
Race 4: HAPPY 70TH JOHN MUNTZ BENCHMARK 65 Handicap AQUIS PARK - 1540m



25 May 2024 - 14:54

Track Rating: Synthetic, Weather: Fine, Rail Position: True

Continu	Overell	1400m	1200m	4000m	900m	600m	400m	200m	
Section	Overall	1400m	1200M	1000m	800m	600m	400m	200m	
Section Times	1:32.05 [4] (0:10.57)	1:21.48 [7] (0:11.55)	1:09.93 [7] (0:11.45)	0:58.48 [7] (0:11.56)	0:46.92 [7] (0:11.75)	0:35.17 [7] (0:11.64)	0:23.53 [7] (0:11.71)	0:11.82 [7] (0:11.82)	
Average Speed [km/h]	47.7	62.9	62.7	62.5	61.2	62.1	61.6	61.2	
Top Speed [km/h]	64.1	63.9	64.6	63.0	62.3	62.9	63.6	63.4	
Avg. Dist. to Rail [m]	1.8	1.0	2.0	1.4	0.4	0.4	2.4	2.8	
Avg. Stride Freq. [Hz]	2.2	2.3	2.3	2.2	2.2	2.2	2.3	2.2	
Avg. Stride Length [m]	6.0	7.5	7.7	7.9	7.8	7.7	7.6	7.6	



Report Created: Sat 25 May 2024 15:45 GMT+10

[] Ranking at each section and finish

No data available at this section -0----

NA No data available



Page 6/9



Horse/Jockey Name	Lord Luker
Final Rank	5
Fastest Section Time (Section)	0:10.14 (Overall)
Top Speed [km/h] (Section)	65.0 (Overall)
Race State	Finished



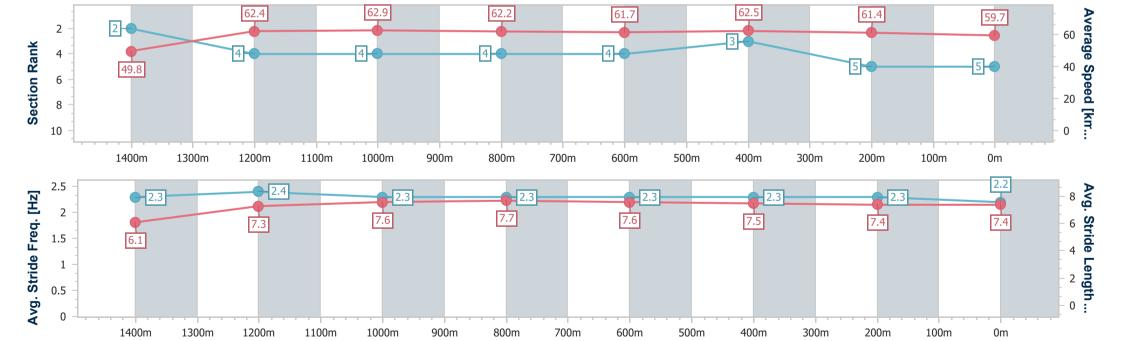
Race 4: HAPPY 70TH JOHN MUNTZ BENCHMARK 65 Handicap AQUIS PARK - 1540m



25 May 2024 - 14:54

Track Rating: Synthetic, Weather: Fine, Rail Position: True

Section	Overall	1400m	1200m	1000m	800m	600m	400m	200m			
Section Times	1:32.16 [5] (0:10.14)	1:22.02 [2] (0:11.68)	1:10.34 [4] (0:11.47)	0:58.87 [4] (0:11.59)	0:47.28 [4] (0:11.77)	0:35.51 [4] (0:11.62)	0:23.89 [3] (0:11.77)	0:12.12 [5] (0:12.12)			
Average Speed [km/h]	49.8	62.4	62.9	62.2	61.7	62.5	61.4	59.7			
Top Speed [km/h]	65.0	63.4	63.4	62.8	62.2	63.5	62.7	60.7			
Avg. Dist. to Rail [m]	3.6	1.8	2.6	2.2	0.9	1.8	2.8	4.8			
Avg. Stride Freq. [Hz]	2.3	2.4	2.3	2.3	2.3	2.3	2.3	2.2			
Avg. Stride Length [m]	6.1	7.3	7.6	7.7	7.6	7.5	7.4	7.4			



Report Created: Sat 25 May 2024 15:45 GMT+10

[] Ranking at each section and finish

No data available at this section -0----

NA No data available





Horse/Jockey Name **Our Free Spirit Final Rank** 6 0:10.13 (Overall) **Fastest Section Time (Section)** Top Speed [km/h] (Section) 65.3 (1400m) Race State Finished



Aguis Park Gold Coast Poly QLD Professional

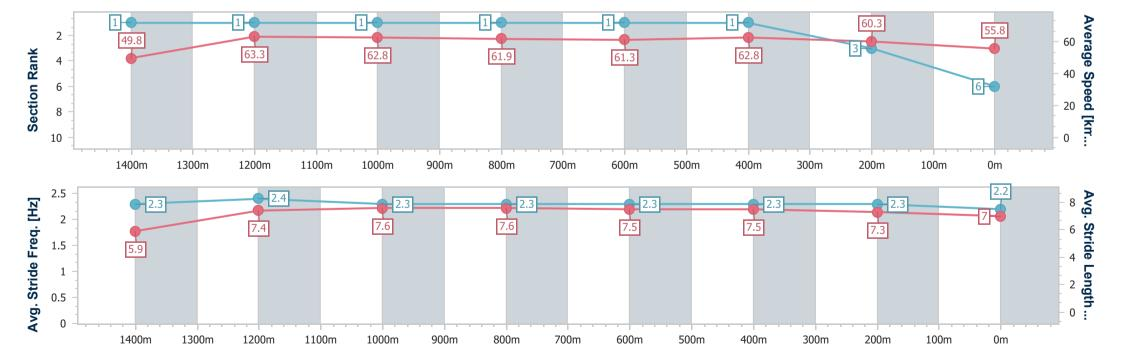
Race 4: HAPPY 70TH JOHN MUNTZ BENCHMARK 65 Handicap AQUIS PARK - 1540m



25 May 2024 - 14:54

Track Rating: Synthetic, Weather: Fine, Rail Position: True

Section	Overall	1400m	1200m	1000m	800m	600m	400m	200m	
Section Times	1:32.79 [6] (0:10.13)	1:22.66 [1] (0:11.38)	1:11.28 [1] (0:11.44)	0:59.84 [1] (0:11.66)	0:48.18 [1] (0:11.79)	0:36.39 [1] (0:11.50)	0:24.89 [1] (0:11.93)	0:12.96 [3] (0:12.96)	
Average Speed [km/h]	49.8	63.3	62.8	61.9	61.3	62.8	60.3	55.8	
Top Speed [km/h]	65.2	65.3	64.0	62.9	62.6	63.9	62.3	58.5	
Avg. Dist. to Rail [m]	5.6	1.0	0.3	0.7	0.5	0.5	0.7	1.3	
Avg. Stride Freq. [Hz]	2.3	2.4	2.3	2.3	2.3	2.3	2.3	2.2	
Avg. Stride Length [m]	5.9	7.4	7.6	7.6	7.5	7.5	7.3	7.0	



Report Created: Sat 25 May 2024 15:45 GMT+10

[] Ranking at each section and finish

No data available at this section -:----

NA No data available



Page 8/9



Horse/Jockey Name So Dapper **Final Rank** 7 0:10.17 (Overall) **Fastest Section Time (Section)** Top Speed [km/h] (Section) 64.5 (Overall) Race State Finished



Aguis Park Gold Coast Poly QLD Professional

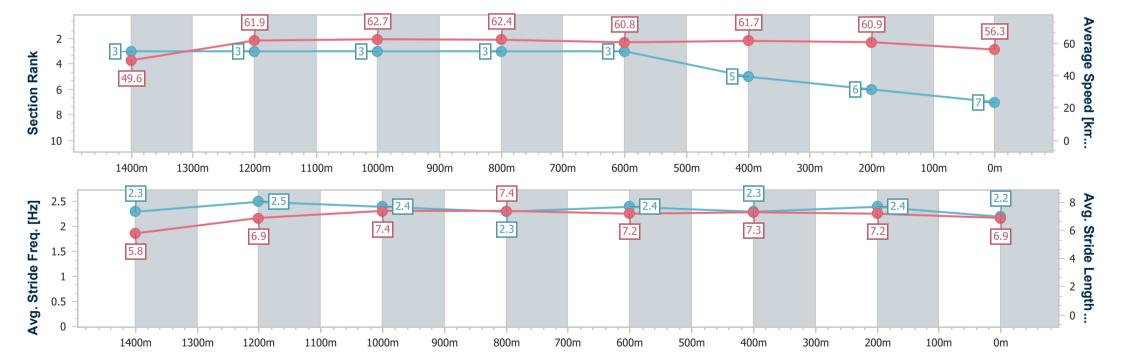
Race 4: HAPPY 70TH JOHN MUNTZ BENCHMARK 65 Handicap AQUIS PARK - 1540m



25 May 2024 - 14:54

Track Rating: Synthetic, Weather: Fine, Rail Position: True

Section	Overall	1400m	1200m	1000m	800m	600m	400m	200m			
Section Times	1:33.07 [7] (0:10.17)	1:22.90 [3] (0:11.61)	1:11.29 [3] (0:11.47)	0:59.82 [3] (0:11.57)	0:48.25 [3] (0:11.79)	0:36.46 [3] (0:11.70)	0:24.76 [5] (0:11.91)	0:12.85 [6] (0:12.85)			
Average Speed [km/h]	49.6	61.9	62.7	62.4	60.8	61.7	60.9	56.3			
Top Speed [km/h]	64.5	63.9	63.6	62.8	62.1	62.3	62.0	59.9			
Avg. Dist. to Rail [m]	3.3	0.2	0.8	0.4	0.4	0.8	1.8	1.1			
Avg. Stride Freq. [Hz]	2.3	2.5	2.4	2.3	2.4	2.3	2.4	2.2			
Avg. Stride Length [m]	5.8	6.9	7.4	7.4	7.2	7.3	7.2	6.9			



Report Created: Sat 25 May 2024 15:45 GMT+10

[] Ranking at each section and finish

No data available at this section -:----

NA No data available



Page 9/9



Race 5: GIRLS ON TOUR JUNE 29 BENCHMARK 58 Handicap - 1100m



25 May 2024 - 15:36

Track Rating: Synthetic, Weather: Fine, Rail Position: True

Section Field						Overall 1:03.17 (0:07.70)	1000m 0:55.47 (0:10.56)	800m 0:44.91 (0:10.74)	600m 0:34.17 (0:11.13)	400m 0:23.04 (0:11.17)	200m 0:11.87 (0:11.87)		Last 600m 0:34.17	
Rank	TAB	Horse/Jockey	Barrier	Top Speed [km/h]	Fastest Section							Margin		Distance Travelled [m]
1	2	GHOST HUNTER	7	69.7	0:07.82	1:03.17 [1]	0:55.35 [2]	0:44.91 [1]	0:34.17 [1]	0:23.04 [1]	0:11.87 [1]	1:03.17	0:34.17	
		Yvette Lewis		1000m	Overall	(0:07.82)	(0:10.44)	(0:10.74)	(0:11.13)	(0:11.17)	(0:11.87)			
2	5	MAGURO	11	70.3	0:07.70	1:03.49 [2]	0:55.79 [1]	0:45.20 [2]	0:34.17 [3]	0:23.32 [2]	0:12.10 [3]	1.8L	0:34.17	+5
		Boris Thornton		1000m	Overall	(0:07.70)	(0:10.59)	(0:11.03)	(0:10.85)	(0:11.22)	(0:12.10)			
3	1	COSMIC SERENADE	9	69.6	0:07.88	1:03.53 [3]	0:55.65 [3]	0:45.01 [4]	0:34.27 [2]	0:23.35 [3]	0:12.16 [2]	2L	0:34.27	+4
		Jasper Franklin		800m	Overall	(0:07.88)	(0:10.64)	(0:10.74)	(0:10.92)	(0:11.19)	(0:12.16)			
4	11	MAGIC OF MILLO	14	70.7	0:08.18	1:04.09 [4]	0:55.91 [8]	0:45.19 [9]	0:34.29 [9]	0:23.12 [9]	0:11.72 [8]	5.3L	0:34.29	+9
		Brendan Ward		1000m	Overall	(0:08.18)	(0:10.72)	(0:10.90)	(0:11.17)	(0:11.40)	(0:11.72)			
5	10	VELVET	1	70.4	0:07.97	1:04.10 [5]	0:56.13 [4]	0:45.51 [5]	0:34.68 [5]	0:23.48 [5]	0:11.88 [5]	5.4L	0:34.68	+3
		Casey Waddell		1000m	Overall	(0:07.97)	(0:10.62)	(0:10.83)	(0:11.20)	(0:11.60)	(0:11.88)			
6	9	MISS SHU	3	69.3	0:08.07	1:04.11 [6]	0:56.04 [6]	0:45.36 [7]	0:34.44 [7]	0:23.35 [7]	0:11.93 [4]	5.5L	0:34.44	+13
		Micheal Hellyer		1000m	Overall	(0:08.07)	(0:10.68)	(0:10.92)	(0:11.09)	(0:11.42)	(0:11.93)			
7	7	DEEP MYSTIQUE	2	70.3	0:08.07	1:04.50 [7]	0:56.43 [7]	0:45.85 [6]	0:34.98 [6]	0:23.77 [6]	0:12.11 [9]	7.8L	0:34.98	+8
		Jag Guthmann-Chester		1000m	Overall	(0:08.07)	(0:10.58)	(0:10.87)	(0:11.21)	(0:11.66)	(0:12.11)			
8	12	SHOTGUN DIVA	8	70.3	0:08.27	1:04.52 [8]	0:56.25 [9]	0:45.63 [8]	0:34.84 [8]	0:23.76 [8]	0:12.18 [7]	7.9L	0:34.84	+1
		Girish Goomany		1000m	Overall	(0:08.27)	(0:10.62)	(0:10.79)	(0:11.08)	(0:11.58)	(0:12.18)			
9	8	HAYDEN'S REQUEST	5	71.0	0:08.05	1:04.84 [9]	0:56.79 [5]	0:46.35 [3]	0:35.43 [4]	0:24.28 [4]	0:12.61 [6]	9.7L	0:35.43	+9
		Noriyuki Masuda		1000m	Overall	(0:08.05)	(0:10.44)	(0:10.92)	(0:11.15)	(0:11.67)	(0:12.61)			

Scratched: On Merit (#4), Bulsara (#3), Northern Invader (#13), Peregrination (#14), Hidden Melody (#6)

Report Created: Sat 25 May 2024 15:58 GMT+10 (Note: Timing is based on position data)

[] Ranking at each section and finish .:-..- No data available at this section

NA No data available

SCN Saddle cloth number
DNF Did not finish

DNF Did not finishDNT Did not track





Horse/Jockey Name	Ghost Hunter
Final Rank	1
Fastest Section Time (Section)	0:07.82 (Overall)
Top Speed [km/h] (Section)	69.7 (1000m)
Race State	Finished

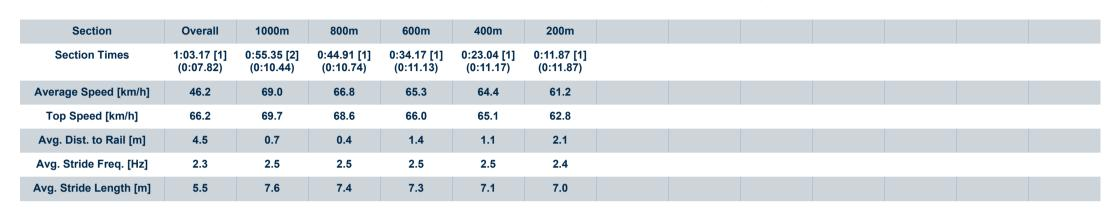


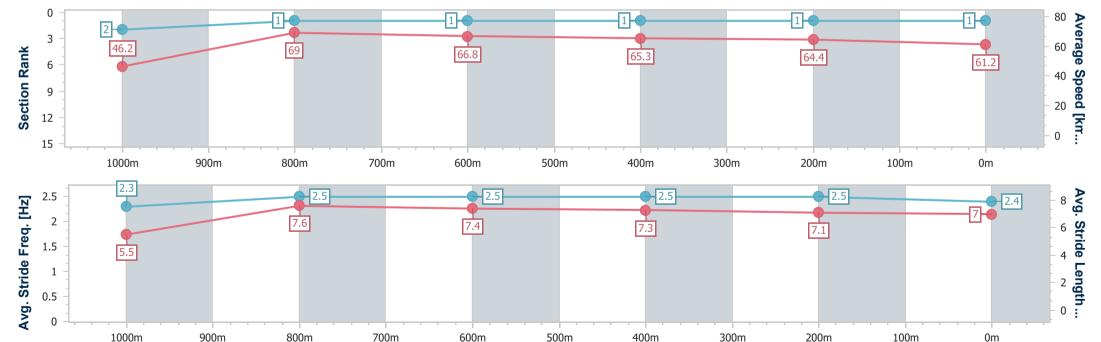
Race 5: GIRLS ON TOUR JUNE 29 BENCHMARK 58 Handicap - AQUIS PARK



25 May 2024 - 15:36

Track Rating: Synthetic, Weather: Fine, Rail Position: True





Report Created: Sat 25 May 2024 15:58 GMT+10

[] Ranking at each section and finish

No data available at this section

NA No data available





Horse/Jockey Name	Maguro	
Final Rank	2	
Fastest Section Time (Section)	0:07.70 (Overall)	
Top Speed [km/h] (Section)	70.3 (1000m)	
Paca Stata	Finished	



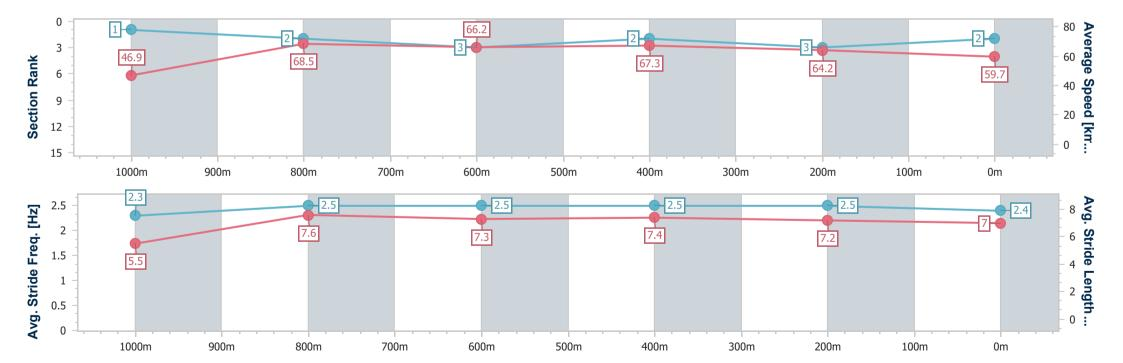
Race 5: GIRLS ON TOUR JUNE 29 BENCHMARK 58 Handicap - AQUIS PARK



25 May 2024 - 15:36

Track Rating: Synthetic, Weather: Fine, Rail Position: True

Section	Overall	1000m	800m	600m	400m	200m
Section Times	1:03.49 [2] (0:07.70)	0:55.79 [1] (0:10.59)	0:45.20 [2] (0:11.03)	0:34.17 [3] (0:10.85)	0:23.32 [2] (0:11.22)	0:12.10 [3] (0:12.10)
Average Speed [km/h]	46.9	68.5	66.2	67.3	64.2	59.7
Top Speed [km/h]	65.9	70.3	68.5	68.7	66.2	62.8
Avg. Dist. to Rail [m]	5.9	2.7	3.3	2.8	1.4	2.9
Avg. Stride Freq. [Hz]	2.3	2.5	2.5	2.5	2.5	2.4
Avg. Stride Length [m]	5.5	7.6	7.3	7.4	7.2	7.0



Report Created: Sat 25 May 2024 15:58 GMT+10

Ranking at each section and finish []

No data available at this section -0----

NA No data available



Page 3/10



Horse/Jockey Name	Cosmic Serenade
Final Rank	3
Fastest Section Time (Section)	0:07.88 (Overall)
Top Speed [km/h] (Section)	69.6 (800m)
Pace State	Finished



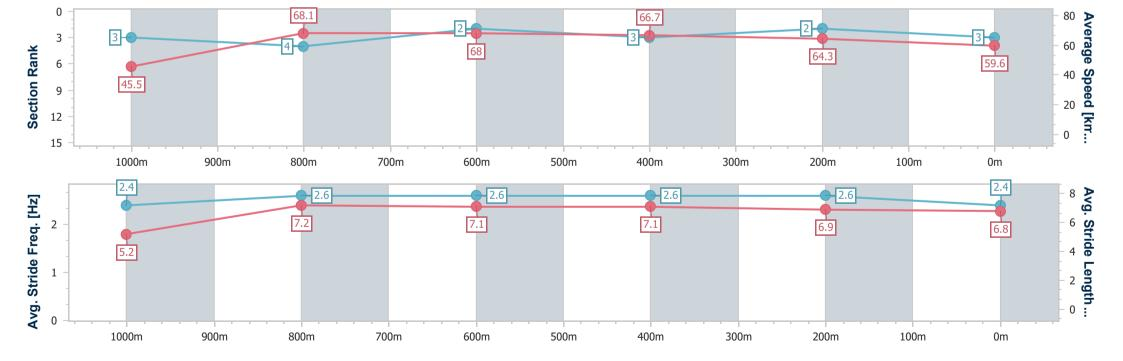
Race 5: GIRLS ON TOUR JUNE 29 BENCHMARK 58 Handicap - AQUIS PARK



25 May 2024 - 15:36

Track Rating: Synthetic, Weather: Fine, Rail Position: True

	Section	Overall	1000m	800m	600m	400m	200m
Se	ction Times	1:03.53 [3] (0:07.88)	0:55.65 [3] (0:10.64)	0:45.01 [4] (0:10.74)	0:34.27 [2] (0:10.92)	0:23.35 [3] (0:11.19)	0:12.16 [2] (0:12.16)
Averag	ge Speed [km/h]	45.5	68.1	68.0	66.7	64.3	59.6
Тор	Speed [km/h]	64.7	69.4	69.6	69.1	66.1	62.4
Avg. [Dist. to Rail [m]	5.9	2.2	2.6	2.3	2.3	5.0
Avg. S	tride Freq. [Hz]	2.4	2.6	2.6	2.6	2.6	2.4
Avg. St	tride Length [m]	5.2	7.2	7.1	7.1	6.9	6.8



Report Created: Sat 25 May 2024 15:58 GMT+10

Ranking at each section and finish []

No data available at this section -0----

No data available NA



Page 4/10



Horse/Jockey Name	Magic Of Millo
Final Rank	4
Fastest Section Time (Section)	0:08.18 (Overall)
Top Speed [km/h] (Section)	70.7 (1000m)
Race State	Finished



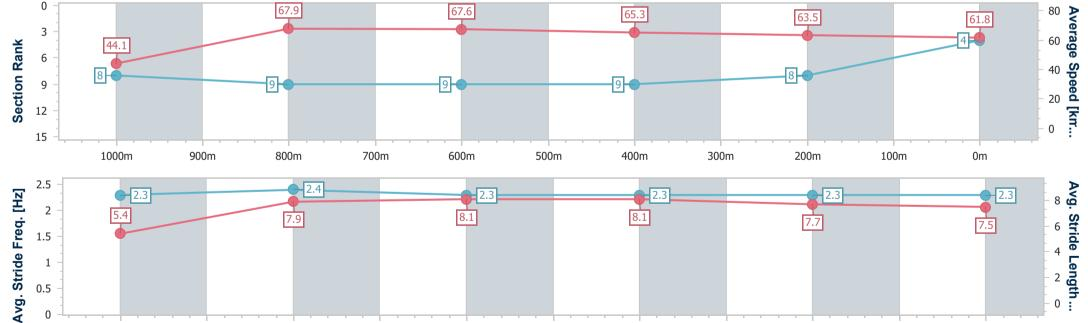
Race 5: GIRLS ON TOUR JUNE 29 BENCHMARK 58 Handicap - AQUIS PARK



25 May 2024 - 15:36

Track Rating: Synthetic, Weather: Fine, Rail Position: True

Section	Overall	1000m	800m	600m	400m	200m
Section Times	1:04.09 [4] (0:08.18)	0:55.91 [8] (0:10.72)	0:45.19 [9] (0:10.90)	0:34.29 [9] (0:11.17)	0:23.12 [9] (0:11.40)	0:11.72 [8] (0:11.72)
Average Speed [km/h]	44.1	67.9	67.6	65.3	63.5	61.8
Top Speed [km/h]	63.0	70.7	69.4	67.2	64.0	63.2
Avg. Dist. to Rail [m]	7.8	3.7	4.1	3.2	4.1	7.0
Avg. Stride Freq. [Hz]	2.3	2.4	2.3	2.3	2.3	2.3
Avg. Stride Length [m]	5.4	7.9	8.1	8.1	7.7	7.5



500m

400m

300m

200m

Report Created: Sat 25 May 2024 15:58 GMT+10

900m

800m

700m

600m

Ranking at each section and finish []

No data available at this section -:----

No data available

NA

1000m

0m

100m



Horse/Jockey Name	Velvet
Final Rank	5
Fastest Section Time (Section)	0:07.97 (Overall)
Top Speed [km/h] (Section)	70.4 (1000m)
Race State	Finished



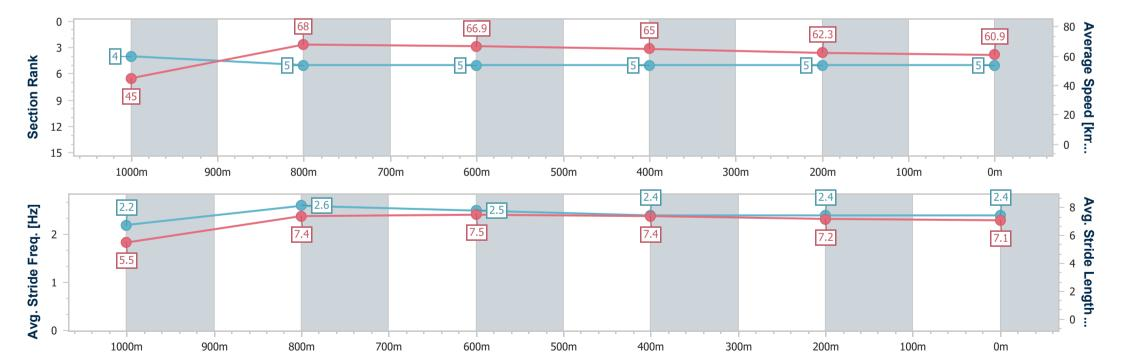
Race 5: GIRLS ON TOUR JUNE 29 BENCHMARK 58 Handicap - AQUIS PARK



25 May 2024 - 15:36

Track Rating: Synthetic, Weather: Fine, Rail Position: True

Section	Overall	1000m	800m	600m	400m	200m			
Section Times	1:04.10 [5] (0:07.97)	0:56.13 [4] (0:10.62)	0:45.51 [5] (0:10.83)	0:34.68 [5] (0:11.20)	0:23.48 [5] (0:11.60)	0:11.88 [5] (0:11.88)			
Average Speed [km/h]	45.0	68.0	66.9	65.0	62.3	60.9			
Top Speed [km/h]	62.3	70.4	68.5	67.9	63.3	62.4			
Avg. Dist. to Rail [m]	0.4	0.3	1.8	2.6	1.8	3.0			
Avg. Stride Freq. [Hz]	2.2	2.6	2.5	2.4	2.4	2.4			
Avg. Stride Length [m]	5.5	7.4	7.5	7.4	7.2	7.1			



Report Created: Sat 25 May 2024 15:58 GMT+10

Ranking at each section and finish []

No data available at this section -:----

NA No data available



Page 6/10



Horse/Jockey Name	Miss Shu
Final Rank	6
Fastest Section Time (Section)	0:08.07 (Overall)
Top Speed [km/h] (Section)	69.3 (1000m)
Race State	Finished



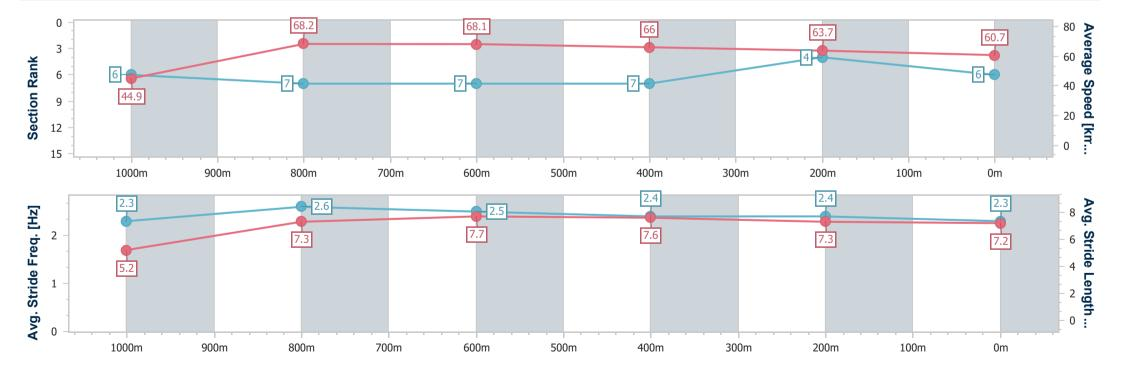
Race 5: GIRLS ON TOUR JUNE 29 BENCHMARK 58 Handicap - AQUIS PARK



25 May 2024 - 15:36

Track Rating: Synthetic, Weather: Fine, Rail Position: True

Section	Overall	1000m	800m	600m	400m	200m			
Section Times	1:04.11 [6] (0:08.07)	0:56.04 [6] (0:10.68)	0:45.36 [7] (0:10.92)	0:34.44 [7] (0:11.09)	0:23.35 [7] (0:11.42)	0:11.93 [4] (0:11.93)			
Average Speed [km/h]	44.9	68.2	68.1	66.0	63.7	60.7			
Top Speed [km/h]	63.9	69.3	69.2	67.1	65.4	62.1			
Avg. Dist. to Rail [m]	2.9	3.8	5.2	4.3	5.3	7.0			
Avg. Stride Freq. [Hz]	2.3	2.6	2.5	2.4	2.4	2.3			
Avg. Stride Length [m]	5.2	7.3	7.7	7.6	7.3	7.2			



Report Created: Sat 25 May 2024 15:58 GMT+10

Ranking at each section and finish []

No data available at this section -:----

No data available NA



Page 7/10



Horse/Jockey Name	Deep Mystique
Final Rank	7
Fastest Section Time (Section)	0:08.07 (Overall)
Top Speed [km/h] (Section)	70.3 (1000m)
Race State	Finished



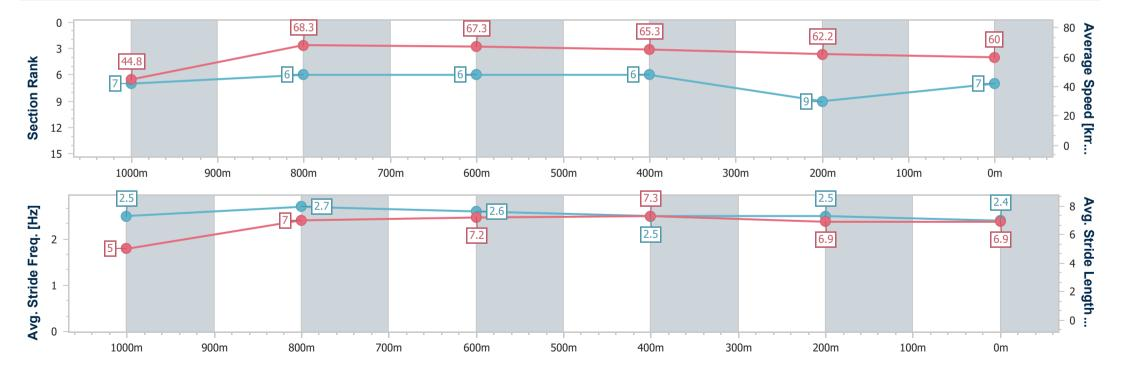
Race 5: GIRLS ON TOUR JUNE 29 BENCHMARK 58 Handicap - AQUIS PARK



25 May 2024 - 15:36

Track Rating: Synthetic, Weather: Fine, Rail Position: True

Section	Overall	1000m	800m	600m	400m	200m
Section Times	1:04.50 [7] (0:08.07)	0:56.43 [7] (0:10.58)	0:45.85 [6] (0:10.87)	0:34.98 [6] (0:11.21)	0:23.77 [6] (0:11.66)	0:12.11 [9] (0:12.11)
Average Speed [km/h]	44.8	68.3	67.3	65.3	62.2	60.0
Top Speed [km/h]	63.2	70.3	69.2	67.0	63.1	61.7
Avg. Dist. to Rail [m]	1.7	1.6	3.1	3.4	4.0	4.5
Avg. Stride Freq. [Hz]	2.5	2.7	2.6	2.5	2.5	2.4
Avg. Stride Length [m]	5.0	7.0	7.2	7.3	6.9	6.9



Report Created: Sat 25 May 2024 15:58 GMT+10

Ranking at each section and finish []

No data available at this section -0----

No data available NA



Page 8/10



Horse/Jockey Name	Shotgun Diva
Final Rank	8
Fastest Section Time (Section)	0:08.27 (Overall)
Top Speed [km/h] (Section)	70.3 (1000m)
Race State	Finished



Race 5: GIRLS ON TOUR JUNE 29 BENCHMARK 58 Handicap - AQUIS PARK 1100m



25 May 2024 - 15:36

Track Rating: Synthetic, Weather: Fine, Rail Position: True

Section	Overall	1000m	800m	600m	400m	200m						
Section Times	1:04.52 [8] (0:08.27)	0:56.25 [9] (0:10.62)	0:45.63 [8] (0:10.79)	0:34.84 [8] (0:11.08)	0:23.76 [8] (0:11.58)	0:12.18 [7] (0:12.18)						
Average Speed [km/h]	43.8	67.9	67.0	65.3	62.0	59.7						
Top Speed [km/h]	62.1	70.3	68.1	67.2	62.8	61.1						
Avg. Dist. to Rail [m]	5.1	1.3	1.2	0.7	0.4	0.5						
Avg. Stride Freq. [Hz]	2.2	2.5	2.5	2.4	2.4	2.4						
Avg. Stride Length [m]	5.4	7.5	7.4	7.5	7.0	6.9						
3 - 43.8 6 9 9 12 15 1000m	000	8		700m	67 8	FOOm	65.3 8	200m	7	10000	59.7	- 80 Average Speed [km
1000m 2.5 2.7 2.7 2.7 2.8 1.5 5.4	900m	800	.5	700m	600m	500m	400m 2.4 7.5	300m	200m	100m	0m	Avg. Stride Lengt

500m

400m

300m

200m

Report Created: Sat 25 May 2024 15:58 GMT+10

900m

800m

700m

600m

Ranking at each section and finish []

No data available at this section

1000m

No data available NA



0m

100m



Horse/Jockey Name	Hayden's Request
Final Rank	9
Fastest Section Time (Section)	0:08.05 (Overall)
Top Speed [km/h] (Section)	71.0 (1000m)
Race State	Finished



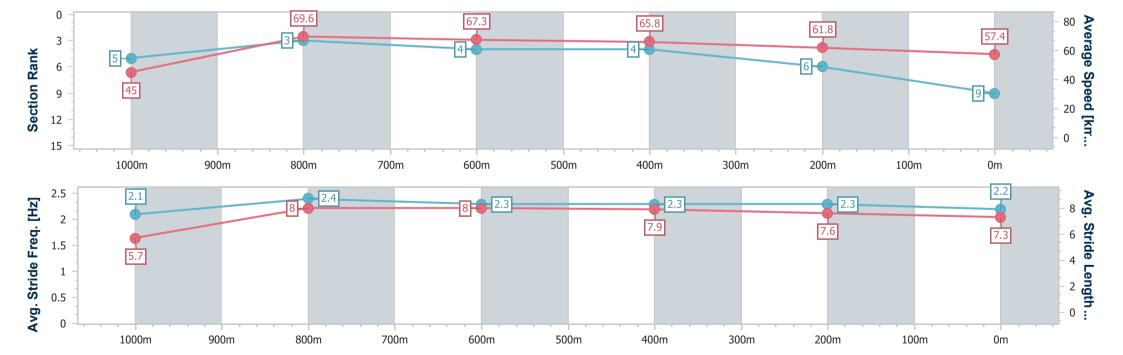
Race 5: GIRLS ON TOUR JUNE 29 BENCHMARK 58 Handicap - AQUIS PARK



25 May 2024 - 15:36

Track Rating: Synthetic, Weather: Fine, Rail Position: True

Section	Overall	1000m	800m	600m	400m	200m
Section Times	1:04.84 [9] (0:08.05)	0:56.79 [5] (0:10.44)	0:46.35 [3] (0:10.92)	0:35.43 [4] (0:11.15)	0:24.28 [4] (0:11.67)	0:12.61 [6] (0:12.61)
verage Speed [km/h]	45.0	69.6	67.3	65.8	61.8	57.4
Top Speed [km/h]	65.2	71.0	69.5	67.8	63.3	60.3
Avg. Dist. to Rail [m]	3.3	3.3	4.5	3.1	2.4	4.7
Avg. Stride Freq. [Hz]	2.1	2.4	2.3	2.3	2.3	2.2
Avg. Stride Length [m]	5.7	8.0	8.0	7.9	7.6	7.3



Report Created: Sat 25 May 2024 15:58 GMT+10

Ranking at each section and finish []

No data available at this section

No data available NA



Page 10/10



Aguis Park Gold Coast Poly QLD Professional Race 6: MEMBERS & MATES JUNE 29 BENCHMARK 55 Handicap -1540m



25 May 2024 - 16:14

Track Rating: Synthetic, Weather: Fine, Rail Position: True

Section Field		s				Overall 1:32.06 (0:10.32)	1400m 1:21.74 (0:11.61)	1200m 1:10.13 (0:11.44)	1000m 0:58.69 (0:11.54)	800m 0:47.15 (0:11.57)	600m 0:35.58 (0:11.50)	400m 0:24.08 (0:11.90)	Last 600m 0:35.58	
Rank	TAB	3 Horse/Jockey	Barrier	Top Speed [km/h]	Fastest Section									Distance Travelled [m]
1	12	HOT BANANAS	15	65.2	0:10.47	1:32.06 [1]	1:21.59 [3]	1:09.87 [4]	0:58.54 [2]	0:46.95 [3]	0:35.40 [2]	0:23.94 [2]	0:35.40	
		Yvette Lewis		600m	Overall	(0:10.47)	(0:11.72)	(0:11.33)	(0:11.59)	(0:11.55)	(0:11.46)	(0:11.76)		
2	1	BREAKING GROUND	4	65.6	0:10.72	1:32.17 [2]	1:21.45 [6]	1:10.04 [2]	0:58.63 [3]	0:47.03 [4]	0:35.29 [5]	0:23.87 [3]	0:35.29	-1
		Jai Williams		600m	Overall	(0:10.72)	(0:11.41)	(0:11.41)	(0:11.60)	(0:11.74)	(0:11.42)	(0:11.76)		
3	13	FIFTY CARATS	9	64.1	0:10.44	1:32.31 [3]	1:21.87 [2]	1:10.17 [3]	0:58.66 [5]	0:47.07 [5]	0:35.46 [4]	0:23.96 [4]	0:35.46	-6
		Girish Goomany		600m	Overall	(0:10.44)	(0:11.70)	(0:11.51)	(0:11.59)	(0:11.61)	(0:11.50)	(0:11.73)		
4	9	NAILS AND PRIDE	14	63.8	0:10.32	1:32.35 [4]	1:22.03 [1]	1:10.42 [1]	0:58.98 [1]	0:47.44 [1]	0:35.87 [1]	0:24.37 [1]	0:35.87	-7
		Brendan Ward		1400m	Overall	(0:10.32)	(0:11.61)	(0:11.44)	(0:11.54)	(0:11.57)	(0:11.50)	(0:11.93)		
5	5	DRAKE PASSAGE	2	63.9	0:10.76	1:32.44 [5]	1:21.68 [8]	1:09.98 [7]	0:58.50 [7]	0:46.92 [7]	0:35.37 [7]	0:23.92 [5]	0:35.37	-13
		Michael Cahill		600m	Overall	(0:10.76)	(0:11.70)	(0:11.48)	(0:11.58)	(0:11.55)	(0:11.45)	(0:11.74)		
6	3	AZURE PRIDE	11	66.2	0:10.86	1:33.05 [6]	1:22.19 [10]	1:10.21 [9]	0:58.75 [9]	0:47.07 [9]	0:35.67 [10]	0:24.17 [9]	0:35.67	+3
		Dan McGillivray		800m	Overall	(0:10.86)	(0:11.98)	(0:11.46)	(0:11.68)	(0:11.40)	(0:11.50)	(0:11.82)		
7	16	NGOZI	7	64.6	0:11.03	1:33.06 [7]	1:22.03 [11]	1:09.94 [11]	0:58.42 [11]	0:46.89 [11]	0:35.51 [11]	0:24.05 [11]	0:35.51	-9
		Casey Waddell		800m	Overall	(0:11.03)	(0:12.09)	(0:11.52)	(0:11.53)	(0:11.38)	(0:11.46)	(0:11.97)		
8	7	HOT PROFIT	8	64.9	0:10.74	1:33.10 [8]	1:22.36 [7]	1:10.41 [8]	0:58.96 [8]	0:47.37 [8]	0:35.84 [8]	0:24.30 [8]	0:35.84	-2
		Boris Thornton		600m	Overall	(0:10.74)	(0:11.95)	(0:11.45)	(0:11.59)	(0:11.53)	(0:11.54)	(0:11.93)		
9	2	SADDLES	13	65.8	0:10.86	1:33.23 [9]	1:22.37 [9]	1:10.34 [10]	0:58.79 [10]	0:47.20 [10]	0:35.90 [9]	0:24.33 [10]	0:35.90	+10
		Corey Sutherland		800m	Overall	(0:10.86)	(0:12.03)	(0:11.55)	(0:11.59)	(0:11.30)	(0:11.57)	(0:11.84)		
10	10	INDENTED HEAD	6	64.0	0:10.56	1:33.72 [10]	1:23.16 [5]	1:11.28 [6]	0:59.84 [6]	0:48.26 [6]	0:36.69 [6]	0:24.96 [7]	0:36.69	+1
		Micheal Hellyer		600m	Overall	(0:10.56)	(0:11.88)	(0:11.44)	(0:11.58)	(0:11.57)	(0:11.73)	(0:12.28)		

Scratched: Gleaming Legend (#6), Don Quixote (#4), Rapid Dude (#15), Northern Invader (#17), Champagnes On Me (#14), Blue Velvet (#11)

DNT

Report Created: Sat 25 May 2024 16:37 GMT+10 (Note: Timing is based on position data)

[] Ranking at each section and finish No data available at this section

NA No data available SCN Saddle cloth number DNF Did not finish Did not track



Page 1/15



Aquis Park Gold Coast Poly QLD Professional Race 6: MEMBERS & MATES JUNE 29 BENCHMARK 55 Handicap 1540m



25 May 2024 - 16:14

Track Rating: Synthetic, Weather: Fine, Rail Position: True

Section Field						Overall 1:32.06 (0:10.32)	1400m 1:21.74 (0:11.61)	1200m 1:10.13 (0:11.44)	1000m 0:58.69 (0:11.54)	800m 0:47.15 (0:11.57)	600m 0:35.58 (0:11.50)	400m 0:24.08 (0:11.90)	Last 600m 0:35.58	
Rank	TAB	Horse/Jockey	Barrier	Top Speed [km/h]	Fastest Section									Distance Travelled [m]
11	8	MONEY BEAR	10	64.6	0:10.54	1:33.82 [11]	1:23.28 [4]	1:11.53 [5]	1:00.26 [4]	0:48.77 [2]	0:37.09 [3]	0:25.27 [6]	0:37.09	+7
		Jag Guthmann-Chester		1200m	Overall	(0:10.54)	(0:11.75)	(0:11.27)	(0:11.49)	(0:11.68)	(0:11.82)	(0:12.29)		

Scratched: Gleaming Legend (#6), Don Quixote (#4), Rapid Dude (#15), Northern Invader (#17), Champagnes On Me (#14), Blue Velvet (#11)

Report Created: Sat 25 May 2024 16:37 GMT+10 (Note: Timing is based on position data)

Ranking at each section and finish
No data available at this section

[]

NA

No data available at this section No data available SCN Saddle cloth number
DNF Did not finish
DNT Did not track





Aquis Park Gold Coast Poly QLD Professional Race 6: MEMBERS & MATES JUNE 29 BENCHMARK 55 Handicap 1540m



25 May 2024 - 16:14

Track Rating: Synthetic, Weather: Fine, Rail Position: True

 Section
 200m
 Last 600m

 Field Times
 0:12.18 (0:12.18)
 0:35.58

						(-			
Rank	TAB	B Horse/Jockey	Barrier	Top Speed [km/h]	Fastest Section		Margin		Distance Travelled [m]
1	12	HOT BANANAS	15	65.2	0:10.47	0:12.18 [1]	1:32.06	0:35.40	
		Yvette Lewis		600m	Overall	(0:12.18)			
2	1	BREAKING GROUND	4	65.6	0:10.72	0:12.11 [3]	0.5L	0:35.29	-1
		Jai Williams		600m	Overall	(0:12.11)			
3	13	FIFTY CARATS	9	64.1	0:10.44	0:12.23 [4]	1.3L	0:35.46	-6
		Girish Goomany		600m	Overall	(0:12.23)			
4	9	NAILS AND PRIDE	14	63.8	0:10.32	0:12.44 [2]	1.5L	0:35.87	-7
		Brendan Ward		1400m	Overall	(0:12.44)			
5	5	DRAKE PASSAGE	2	63.9	0:10.76	0:12.18 [5]	2L	0:35.37	-13
		Michael Cahill		600m	Overall	(0:12.18)			
6	3	AZURE PRIDE	11	66.2	0:10.86	0:12.35 [6]	5.5L	0:35.67	+3
		Dan McGillivray		800m	Overall	(0:12.35)			
7	16	NGOZI	7	64.6	0:11.03	0:12.08 [10]	5.6L	0:35.51	-9
		Casey Waddell		800m	Overall	(0:12.08)			
8	7	HOT PROFIT	8	64.9	0:10.74	0:12.37 [7]	5.8L	0:35.84	-2
		Boris Thornton		600m	Overall	(0:12.37)			
9	2	SADDLES	13	65.8	0:10.86	0:12.49 [8]	6.6L	0:35.90	+10
		Corey Sutherland		800m	Overall	(0:12.49)			
10	10	INDENTED HEAD	6	64.0	0:10.56	0:12.68 [11]	9.4L	0:36.69	+1
		Micheal Hellyer		600m	Overall	(0:12.68)			

Scratched: Gleaming Legend (#6), Don Quixote (#4), Rapid Dude (#15), Northern Invader (#17), Champagnes On Me (#14), Blue Velvet (#11)

Report Created: Sat 25 May 2024 16:37 GMT+10 (Note: Timing is based on position data)

[] Ranking at each section and finish .:-..- No data available at this section

NA No data available

SCN Saddle cloth number
DNF Did not finish
DNT Did not track



Page 3/15



Aquis Park Gold Coast Poly QLD Professional Race 6: MEMBERS & MATES JUNE 29 BENCHMARK 55 Handicay

Race 6: MEMBERS & MATES JUNE 29 BENCHMARK 55 Handicap - 1540m



25 May 2024 - 16:14

Track Rating: Synthetic, Weather: Fine, Rail Position: True

 Section
 200m
 Last 600m

 Field Times
 0:12.18
 0:35.58

 (0:12.18)
 0:42.18
 0:35.58

Rank	TAB	Horse/Jockey	Barrier	Top Speed [km/h]	Fastest Section		Margin		Distance Travelled [m]
11	8	MONEY BEAR	10	64.6	0:10.54	0:12.98 [9]	9.9L	0:37.09	+7
		Jag Guthmann-Chester		1200m	Overall	(0:12.98)			

Scratched: Gleaming Legend (#6), Don Quixote (#4), Rapid Dude (#15), Northern Invader (#17), Champagnes On Me (#14), Blue Velvet (#11)

Report Created: Sat 25 May 2024 16:37 GMT+10

Ranking at each section and finish No data available at this section

No data available

[]

NA

SCN Saddle cloth number
DNF Did not finish
DNT Did not track

(Note: Timing is based on position data)





Horse/Jockey Name	Hot Bananas
Final Rank	1
Fastest Section Time (Section)	0:10.47 (Overall)
Top Speed [km/h] (Section)	65.2 (600m)
Race State	Finished



Race 6: MEMBERS & MATES JUNE 29 BENCHMARK 55 Handicap - 1540m

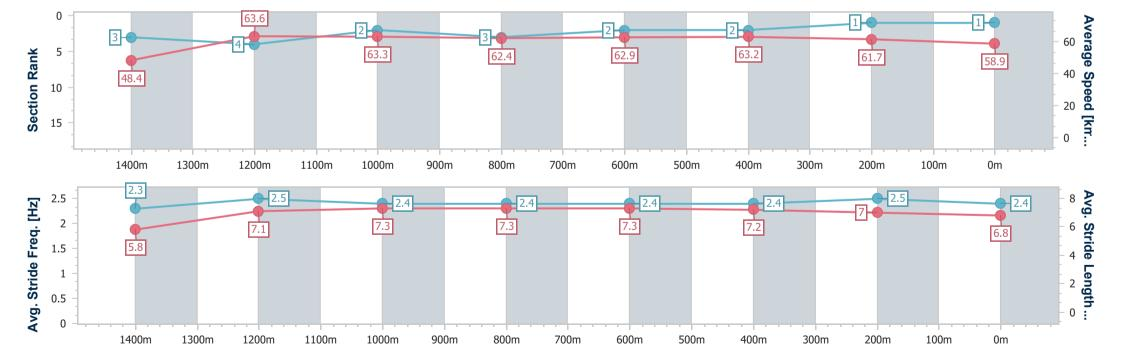


AQUIS PARK

25 May 2024 - 16:14

Track Rating: Synthetic, Weather: Fine, Rail Position: True

Section	Overall	1400m	1200m	1000m	800m	600m	400m	200m			
Section Times	1:32.06 [1] (0:10.47)	1:21.59 [3] (0:11.72)	1:09.87 [4] (0:11.33)	0:58.54 [2] (0:11.59)	0:46.95 [3] (0:11.55)	0:35.40 [2] (0:11.46)	0:23.94 [2] (0:11.76)	0:12.18 [1] (0:12.18)			
Average Speed [km/h]	48.4	63.6	63.3	62.4	62.9	63.2	61.7	58.9			
Top Speed [km/h]	63.5	64.7	64.8	63.3	65.0	65.2	62.2	60.9			
Avg. Dist. to Rail [m]	9.2	4.6	2.0	1.4	1.7	1.7	2.6	6.0			
Avg. Stride Freq. [Hz]	2.3	2.5	2.4	2.4	2.4	2.4	2.5	2.4			
Avg. Stride Length [m]	5.8	7.1	7.3	7.3	7.3	7.2	7.0	6.8			



Report Created: Sat 25 May 2024 16:37 GMT+10

[] Ranking at each section and finish

-:--- No data available at this section

NA No data available



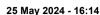
Page 5/15



Horse/Jockey Name	Breaking Ground
Final Rank	2
Fastest Section Time (Section)	0:10.72 (Overall)
Top Speed [km/h] (Section)	65.6 (600m)
Race State	Finished



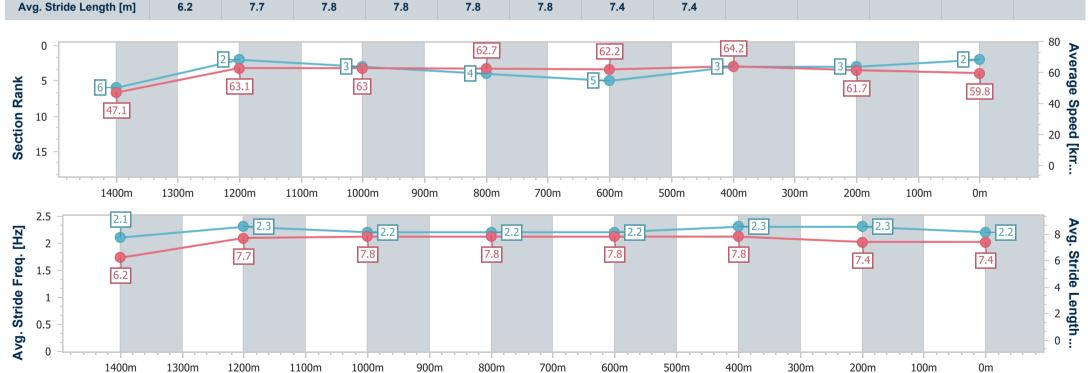
Race 6: MEMBERS & MATES JUNE 29 BENCHMARK 55 Handicap - 1540m







Section	Overall	1400m	1200m	1000m	800m	600m	400m	200m			
Section Times	1:32.17 [2] (0:10.72)	1:21.45 [6] (0:11.41)	1:10.04 [2] (0:11.41)	0:58.63 [3] (0:11.60)	0:47.03 [4] (0:11.74)	0:35.29 [5] (0:11.42)	0:23.87 [3] (0:11.76)	0:12.11 [3] (0:12.11)			
Average Speed [km/h]	47.1	63.1	63.0	62.7	62.2	64.2	61.7	59.8			
Top Speed [km/h]	62.9	65.0	64.3	63.0	64.3	65.6	62.7	61.8			
Avg. Dist. to Rail [m]	2.6	0.4	1.9	1.9	2.9	3.0	5.1	6.6			
Avg. Stride Freq. [Hz]	2.1	2.3	2.2	2.2	2.2	2.3	2.3	2.2			
Avg. Stride Length [m]	6.2	7.7	7.8	7.8	7.8	7.8	7.4	7.4			



Report Created: Sat 25 May 2024 16:37 GMT+10

[] Ranking at each section and finish

-:--- No data available at this section

NA No data available



Page 6/15



Horse/Jockey Name	Fifty Carats
Final Rank	3
Fastest Section Time (Section)	0:10.44 (Overall)
Top Speed [km/h] (Section)	64.1 (600m)
Race State	Finished

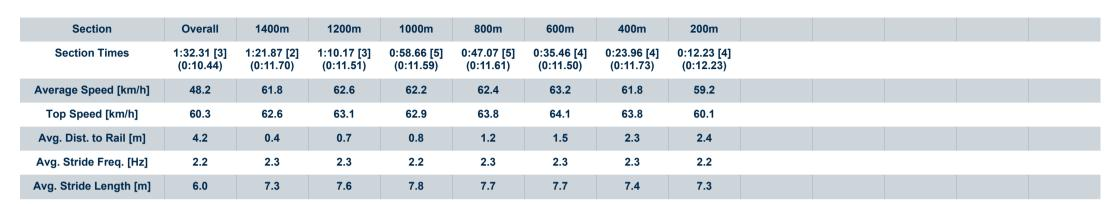


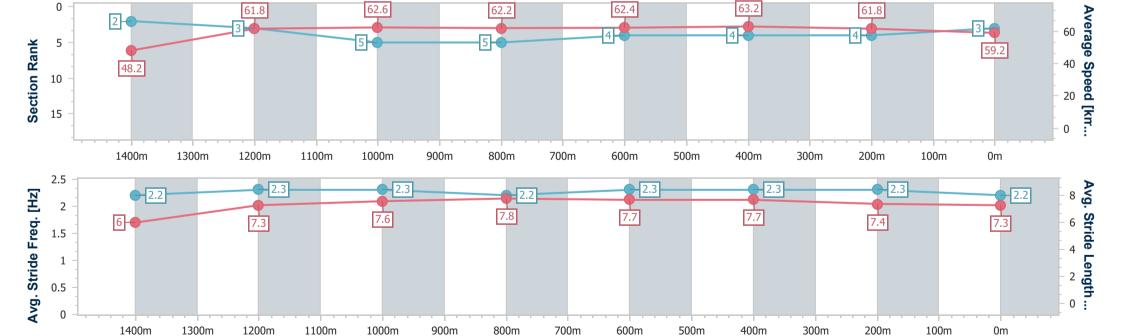
Race 6: MEMBERS & MATES JUNE 29 BENCHMARK 55 Handicap - 1540m



25 May 2024 - 16:14

Track Rating: Synthetic, Weather: Fine, Rail Position: True





Report Created: Sat 25 May 2024 16:37 GMT+10

[] Ranking at each section and finish

-:--- No data available at this section

NA No data available



Page 7/15



Horse/Jockey Name	Nails And Pride
Final Rank	4
Fastest Section Time (Section)	0:10.32 (Overall)
Top Speed [km/h] (Section)	63.8 (1400m)
Race State	Finished



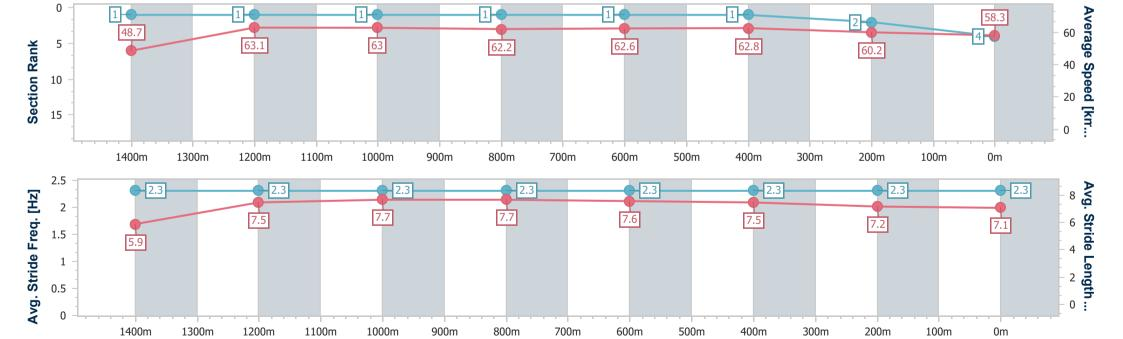
Race 6: MEMBERS & MATES JUNE 29 BENCHMARK 55 Handicap - 1540m



25 May 2024 - 16:14

Track Rating: Synthetic, Weather: Fine, Rail Position: True

Section	Overall	1400m	1200m	1000m	800m	600m	400m	200m	
Section Times	1:32.35 [4] (0:10.32)	1:22.03 [1] (0:11.61)	1:10.42 [1] (0:11.44)	0:58.98 [1] (0:11.54)	0:47.44 [1] (0:11.57)	0:35.87 [1] (0:11.50)	0:24.37 [1] (0:11.93)	0:12.44 [2] (0:12.44)	
Average Speed [km/h]	48.7	63.1	63.0	62.2	62.6	62.8	60.2	58.3	
Top Speed [km/h]	62.8	63.8	63.3	62.7	63.6	63.8	61.6	59.8	
Avg. Dist. to Rail [m]	8.5	1.7	0.3	0.4	0.5	0.8	0.3	0.7	
Avg. Stride Freq. [Hz]	2.3	2.3	2.3	2.3	2.3	2.3	2.3	2.3	
Avg. Stride Length [m]	5.9	7.5	7.7	7.7	7.6	7.5	7.2	7.1	



Report Created: Sat 25 May 2024 16:37 GMT+10

[] Ranking at each section and finish

-:--- No data available at this section

NA No data available



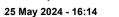
Page 8/15



Horse/Jockey Name	Drake Passage					
Final Rank	5					
Fastest Section Time (Section)	0:10.76 (Overall)					
Top Speed [km/h] (Section)	63.9 (600m)					
Race State	Finished					



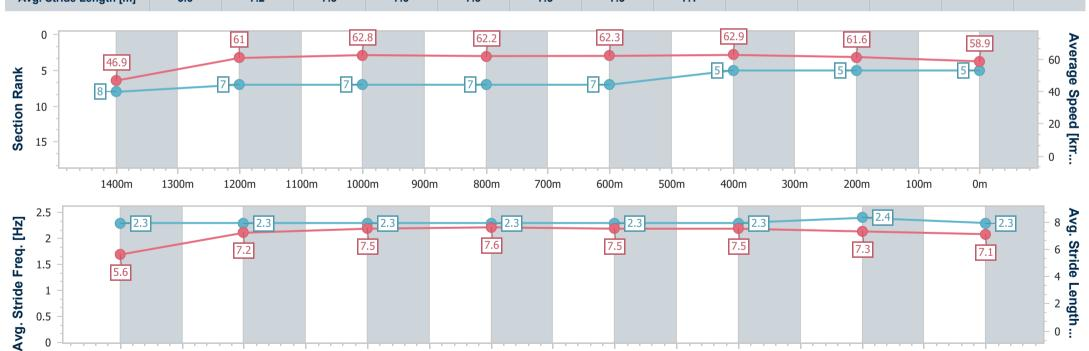
Race 6: MEMBERS & MATES JUNE 29 BENCHMARK 55 Handicap - 1540m



Track Rating: Synthetic, Weather: Fine, Rail Position: True



Section	Overall	1400m	1200m	1000m	800m	600m	400m	200m					
Section Times	1:32.44 [5] (0:10.76)	1:21.68 [8] (0:11.70)	1:09.98 [7] (0:11.48)	0:58.50 [7] (0:11.58)	0:46.92 [7] (0:11.55)	0:35.37 [7] (0:11.45)	0:23.92 [5] (0:11.74)	0:12.18 [5] (0:12.18)					
Average Speed [km/h]	46.9	61.0	62.8	62.2	62.3	62.9	61.6	58.9					
Top Speed [km/h]	60.3	62.3	63.2	63.0	63.7	63.9	62.6	61.2					
Avg. Dist. to Rail [m]	1.0	1.2	0.3	0.3	0.4	0.3	3.6	7.5					
Avg. Stride Freq. [Hz]	2.3	2.3	2.3	2.3	2.3	2.3	2.4	2.3					
Avg. Stride Length [m]	5.6	7.2	7.5	7.6	7.5	7.5	7.3	7.1					
0 -		61	62	8	62.2		62.3		62.9	61.6	1		>
		01	02	.0	02.2		02.3		02.5	01.0		58.9	(Ve



700m

600m

400m

500m

Report Created: Sat 25 May 2024 16:37 GMT+10

1300m

1200m

1100m

1000m

900m

800m

1400m

[] Ranking at each section and finish

-:--- No data available at this section

NA No data available



100m

0m

Page 9/15

200m

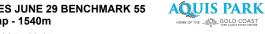
300m



Horse/Jockey Name	Azure Pride
Final Rank	6
Fastest Section Time (Section)	0:10.86 (Overall)
Top Speed [km/h] (Section)	66.2 (800m)
Race State	Finished



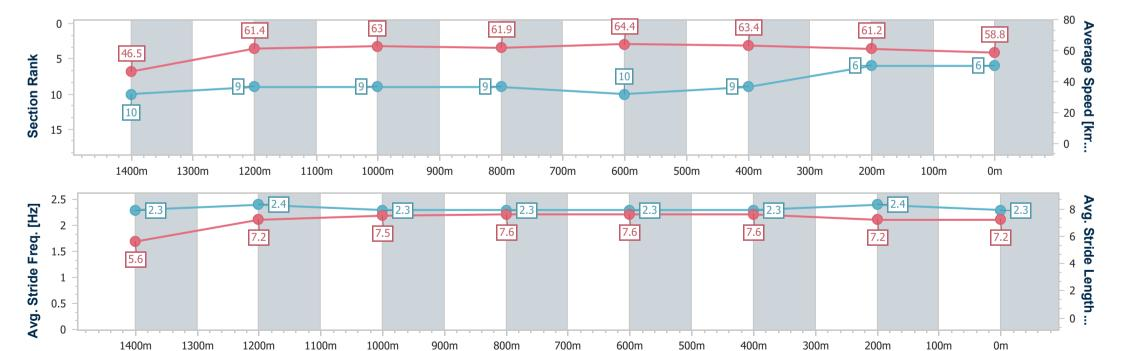
Race 6: MEMBERS & MATES JUNE 29 BENCHMARK 55 Handicap - 1540m



25 May 2024 - 16:14

Track Rating: Synthetic, Weather: Fine, Rail Position: True

Section	Overall	1400m	1200m	1000m	800m	600m	400m	200m			
Section Times	1:33.05 [6] (0:10.86)	1:22.19 [10] (0:11.98)	1:10.21 [9] (0:11.46)	0:58.75 [9] (0:11.68)	0:47.07 [9] (0:11.40)	0:35.67 [10] (0:11.50)	0:24.17 [9] (0:11.82)	0:12.35 [6] (0:12.35)			
Average Speed [km/h]	46.5	61.4	63.0	61.9	64.4	63.4	61.2	58.8			
Top Speed [km/h]	60.6	62.7	63.3	63.1	66.2	64.9	62.7	60.7			
Avg. Dist. to Rail [m]	7.0	3.1	2.6	2.6	3.0	2.9	4.9	8.2			
Avg. Stride Freq. [Hz]	2.3	2.4	2.3	2.3	2.3	2.3	2.4	2.3			
Avg. Stride Length [m]	5.6	7.2	7.5	7.6	7.6	7.6	7.2	7.2			



Report Created: Sat 25 May 2024 16:37 GMT+10

[] Ranking at each section and finish

No data available at this section -0----

NA No data available



Page 10/15



Horse/Jockey Name	Ngozi
Final Rank	7
Fastest Section Time (Section)	0:11.03 (Overall)
Top Speed [km/h] (Section)	64.6 (800m)
Race State	Finished

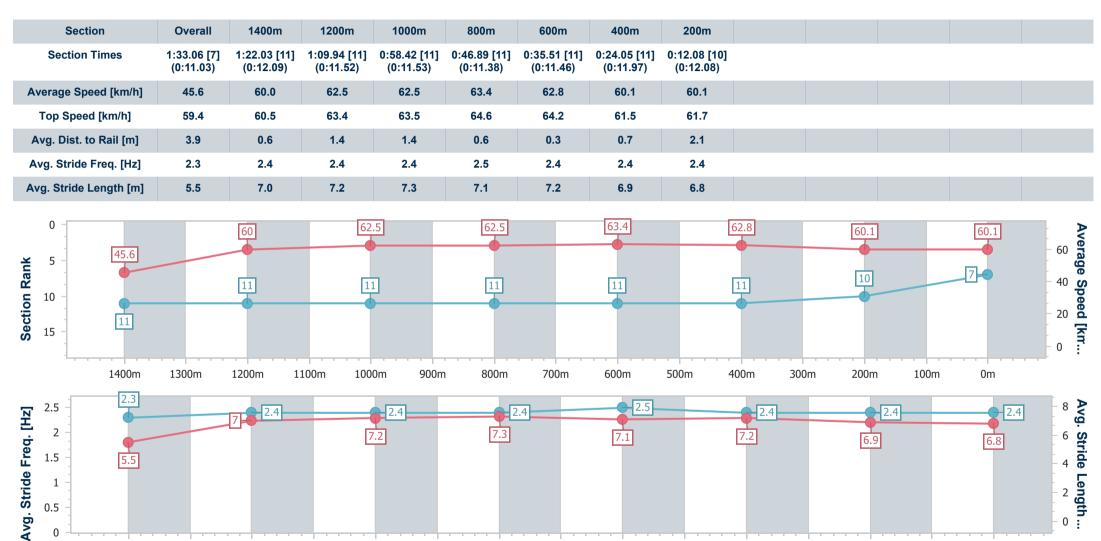


Race 6: MEMBERS & MATES JUNE 29 BENCHMARK 55 Handicap - 1540m



25 May 2024 - 16:14

Track Rating: Synthetic, Weather: Fine, Rail Position: True



Report Created: Sat 25 May 2024 16:37 GMT+10

1300m

1200m

1100m

1000m

900m

800m

700m

600m

500m

400m

300m

200m

[] Ranking at each section and finish

-:--- No data available at this section

1400m

NA No data available



100m

0m



Horse/Jockey Name	Hot Profit
Final Rank	8
Fastest Section Time (Section)	0:10.74 (Overall)
Top Speed [km/h] (Section)	64.9 (600m)
Race State	Finished



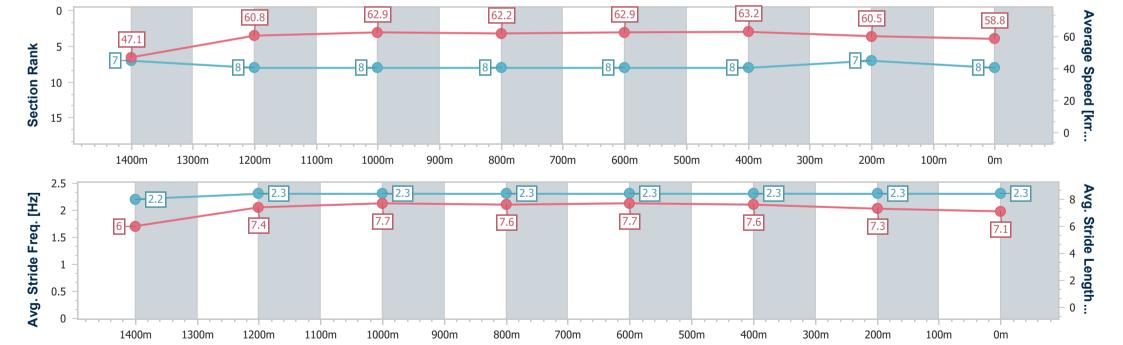
Race 6: MEMBERS & MATES JUNE 29 BENCHMARK 55 Handicap - 1540m



25 May 2024 - 16:14

Track Rating: Synthetic, Weather: Fine, Rail Position: True

Section	Overall	1400m	1200m	1000m	800m	600m	400m	200m			
Section Times	1:33.10 [8] (0:10.74)	1:22.36 [7] (0:11.95)	1:10.41 [8] (0:11.45)	0:58.96 [8] (0:11.59)	0:47.37 [8] (0:11.53)	0:35.84 [8] (0:11.54)	0:24.30 [8] (0:11.93)	0:12.37 [7] (0:12.37)			
Average Speed [km/h]	47.1	60.8	62.9	62.2	62.9	63.2	60.5	58.8			
Top Speed [km/h]	59.8	62.8	63.6	62.9	64.4	64.9	61.2	59.8			
Avg. Dist. to Rail [m]	4.4	1.4	0.9	0.8	1.8	2.3	2.7	3.5			
Avg. Stride Freq. [Hz]	2.2	2.3	2.3	2.3	2.3	2.3	2.3	2.3			
Avg. Stride Length [m]	6.0	7.4	7.7	7.6	7.7	7.6	7.3	7.1			



Report Created: Sat 25 May 2024 16:37 GMT+10

[] Ranking at each section and finish

-:--- No data available at this section

NA No data available



Page 12/15



Horse/Jockey Name	Saddles
Final Rank	9
Fastest Section Time (Section)	0:10.86 (Overall)
Top Speed [km/h] (Section)	65.8 (800m)
Race State	Finished

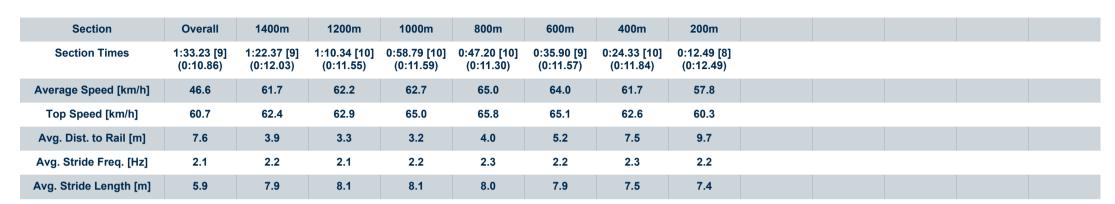


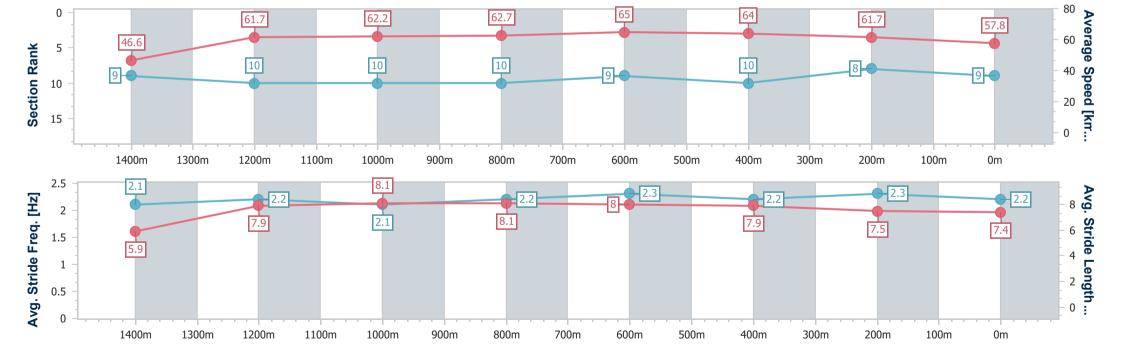
Race 6: MEMBERS & MATES JUNE 29 BENCHMARK 55 Handicap - 1540m



25 May 2024 - 16:14

Track Rating: Synthetic, Weather: Fine, Rail Position: True





Report Created: Sat 25 May 2024 16:37 GMT+10

[] Ranking at each section and finish

-:--.- No data available at this section

NA No data available



Page 13/15



Horse/Jockey Name	Indented Head
Final Rank	10
Fastest Section Time (Section)	0:10.56 (Overall)
Top Speed [km/h] (Section)	64.0 (600m)
Race State	Finished



Race 6: MEMBERS & MATES JUNE 29 BENCHMARK 55 Handicap - 1540m

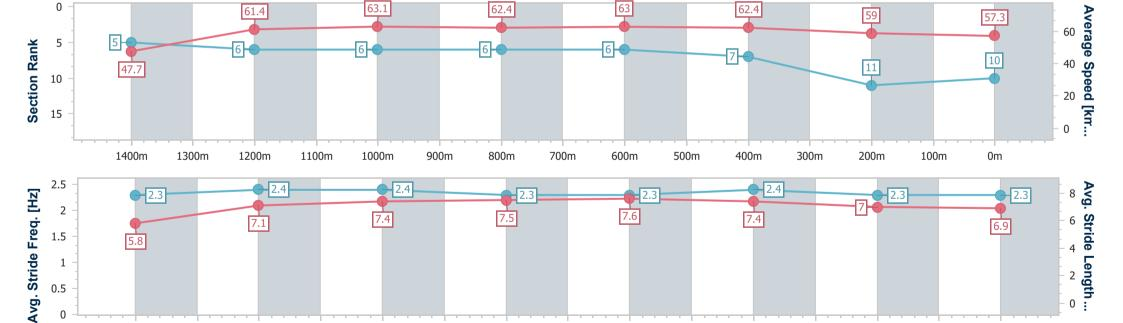


25 May 2024 - 16:14

Track Rating: Synthetic, Weather: Fine, Rail Position: True

400m

Section	Overall	1400m	1200m	1000m	800m	600m	400m	200m	
Section Times	1:33.72 [10]	1:23.16 [5]	1:11.28 [6]	0:59.84 [6]	0:48.26 [6]	0:36.69 [6]	0:24.96 [7]	0:12.68 [11]	
	(0:10.56)	(0:11.88)	(0:11.44)	(0:11.58)	(0:11.57)	(0:11.73)	(0:12.28)	(0:12.68)	
Average Speed [km/h]	47.7	61.4	63.1	62.4	63.0	62.4	59.0	57.3	
Top Speed [km/h]	61.3	63.6	63.9	63.4	63.9	64.0	60.5	59.2	
Avg. Dist. to Rail [m]	3.0	1.9	1.6	1.8	2.5	3.2	3.8	4.1	
Avg. Stride Freq. [Hz]	2.3	2.4	2.4	2.3	2.3	2.4	2.3	2.3	
Avg. Stride Length [m]	5.8	7.1	7.4	7.5	7.6	7.4	7.0	6.9	



700m

600m

500m

Report Created: Sat 25 May 2024 16:37 GMT+10

1300m

1200m

1100m

1000m

900m

800m

[] Ranking at each section and finish

-:--- No data available at this section

1400m

NA No data available



100m

0m

Page 14/15

200m

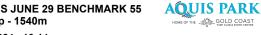
300m



Horse/Jockey Name	Money Bear
Final Rank	11
Fastest Section Time (Section)	0:10.54 (Overall)
Top Speed [km/h] (Section)	64.6 (1200m)
Race State	Finished



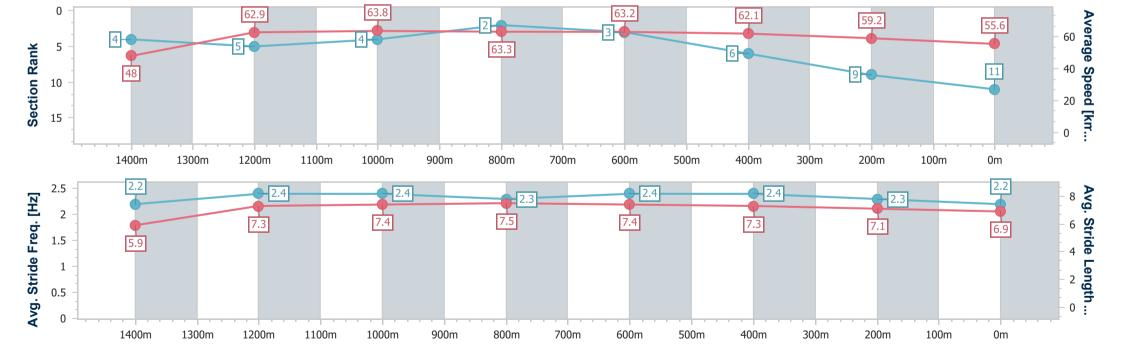
Race 6: MEMBERS & MATES JUNE 29 BENCHMARK 55 Handicap - 1540m



25 May 2024 - 16:14

Track Rating: Synthetic, Weather: Fine, Rail Position: True

		4.00	1000	1000			400				
Section	Overall	1400m	1200m	1000m	800m	600m	400m	200m			
Section Times	1:33.82 [11] (0:10.54)	1:23.28 [4] (0:11.75)	1:11.53 [5] (0:11.27)	1:00.26 [4] (0:11.49)	0:48.77 [2] (0:11.68)	0:37.09 [3] (0:11.82)	0:25.27 [6] (0:12.29)	0:12.98 [9] (0:12.98)			
Average Speed [km/h]	48.0	62.9	63.8	63.3	63.2	62.1	59.2	55.6			
Top Speed [km/h]	62.0	64.4	64.6	64.0	64.1	64.1	60.4	57.8			
Avg. Dist. to Rail [m]	6.8	3.4	3.1	3.1	4.2	4.2	4.7	5.6			
Avg. Stride Freq. [Hz]	2.2	2.4	2.4	2.3	2.4	2.4	2.3	2.2			
Avg. Stride Length [m]	5.9	7.3	7.4	7.5	7.4	7.3	7.1	6.9			



Report Created: Sat 25 May 2024 16:37 GMT+10

[] Ranking at each section and finish

No data available at this section -0----

NA No data available



Page 15/15