

Race 8: Rocky Cup 13 July Tickets On Sale Now BENCHMARK 55 Handicap - 1200m 23 May 2024 - 16:51



Track Rating: Soft 5, Weather: Fine, Rail Position: +6.5m Entire

Secti Field	on Times	s				Overall 1:09.92 (0:13.05)	1000m 0:56.87 (0:11.16)	800m 0:45.71 (0:11.52)	600m 0:34.19 (0:11.11)	400m 0:23.08 (0:11.05)	200m 0:12.03 (0:12.03)		Last 600m 0:34.19	
Rank	TAE	B Horse/Jockey	Barrier	Top Speed [km/h]	Fastest Section							Margin		Distance Travelled [m]
1	4	JUNGLE BEAT	6	66.6	0:11.05	1:09.92 [1]	0:56.87 [1]	0:45.71 [1]	0:34.19 [1]	0:23.08 [1]	0:12.03 [1]	1:09.92	0:34.19	
		Tahlia Fenlon		600m	400m	(0:13.05)	(0:11.16)	(0:11.52)	(0:11.11)	(0:11.05)	(0:12.03)			
2	1	PALATIAL PRINCE	7	66.9	0:10.96	1:10.47 [2]	0:57.32 [2]	0:46.03 [2]	0:34.48 [2]	0:23.52 [2]	0:12.30 [2]	3.24L	0:34.48	+3
		Hannah Richardson		600m	600m	(0:13.15)	(0:11.29)	(0:11.55)	(0:10.96)	(0:11.22)	(0:12.30)			
3	7	OBLIQUITY	4	66.0	0:11.10	1:10.78 [3]	0:57.28 [8]	0:45.80 [7]	0:34.22 [8]	0:23.12 [9]	0:11.94 [4]	5.05L	0:34.22	+3
		Les Tilley		600m	600m	(0:13.50)	(0:11.48)	(0:11.58)	(0:11.10)	(0:11.18)	(0:11.94)			
4	6	MASONRY MAN	1	65.5	0:11.23	1:10.80 [4]	0:57.49 [4]	0:46.15 [3]	0:34.59 [4]	0:23.36 [3]	0:12.12 [3]	5.2L	0:34.59	+0
		Georgina Cartwright		600m	600m	(0:13.31)	(0:11.34)	(0:11.56)	(0:11.23)	(0:11.24)	(0:12.12)			
5	15	DOOM DIVA	5	66.6	0:11.11	1:10.96 [5]	0:57.26 [10]	0:45.98 [8]	0:34.47 [7]	0:23.36 [5]	0:12.06 [5]	6.14L	0:34.47	+1
		Samantha Collett		600m	600m	(0:13.70)	(0:11.28)	(0:11.51)	(0:11.11)	(0:11.30)	(0:12.06)			
6	2	LUVIN' OUR GRACE	8	66.2	0:11.01	1:11.23 [6]	0:57.68 [9]	0:46.02 [10]	0:34.38 [11]	0:23.37 [10]	0:12.08 [9]	7.69L	0:34.38	+7
		Ryan Wiggins		600m	600m	(0:13.55)	(0:11.66)	(0:11.64)	(0:11.01)	(0:11.29)	(0:12.08)			
7	8	THE HAIRDRESSER	10	65.6	0:11.32	1:11.28 [7]	0:58.08 [3]	0:46.50 [5]	0:35.09 [3]	0:23.77 [4]	0:12.37 [6]	7.98L	0:35.09	+4
		Brooke Johnson		600m	600m	(0:13.20)	(0:11.58)	(0:11.41)	(0:11.32)	(0:11.40)	(0:12.37)			
8	14	TAKERU	15	66.2	0:11.03	1:11.33 [8]	0:57.85 [7]	0:46.25 [9]	0:34.71 [9]	0:23.68 [8]	0:12.40 [7]	8.27L	0:34.71	+10
		Ron Stewart		600m	600m	(0:13.48)	(0:11.60)	(0:11.54)	(0:11.03)	(0:11.28)	(0:12.40)			
9	12	TOM ROCKS	11	65.5	0:11.07	1:11.61 [9]	0:57.91 [10]	0:46.29 [11]	0:34.77 [10]	0:23.70 [11]	0:12.09 [12]	9.94L	0:34.77	+9
		Chris Whiteley		600m	600m	(0:13.70)	(0:11.62)	(0:11.52)	(0:11.07)	(0:11.61)	(0:12.09)			
10	9	LORD VADER	2	65.8	0:11.23	1:11.75 [10]	0:58.37 [6]	0:47.00 [4]	0:35.36 [5]	0:24.13 [6]	0:12.70 [8]	10.76L	0:35.36	+3
		Justin Huxtable		600m	600m	(0:13.38)	(0:11.37)	(0:11.64)	(0:11.23)	(0:11.43)	(0:12.70)			

Scratched: Valentina Express (#13), Cryptic Prism (#5), Replace The Ace (#10), Storm Force Ten (#3)

Report Created: Thu 23 May 2024 17:04 GMT+10 (Note: Timing is based on position data)

[] Ranking at each section and finish No data available at this section

No data available

NA

SCN Saddle cloth number DNF Did not finish Did not track

DNT

Page 1/14



Race 8: Rocky Cup 13 July Tickets On Sale Now BENCHMARK 55 Handicap - 1200m 23 May 2024 - 16:51



Track Rating: Soft 5, Weather: Fine, Rail Position: +6.5m Entire

Section Field		s				Overall 1:09.92 (0:13.05)	1000m 0:56.87 (0:11.16)	800m 0:45.71 (0:11.52)	600m 0:34.19 (0:11.11)	400m 0:23.08 (0:11.05)	200m 0:12.03 (0:12.03)		Last 600m 0:34.19	
Rank	TAI	3 Horse/Jockey	Barrier	Top Speed [km/h]	Fastest Section							Margin		Distance Travelled [m]
11	16	WHATJEUDOIN'	3	64.9	0:11.13	1:11.78 [11]	0:57.99 [12]	0:46.38 [12]	0:34.91 [12]	0:23.78 [12]	0:12.35 [11]	10.93L	0:34.91	-1
		Melea Castle		600m	600m	(0:13.79)	(0:11.61)	(0:11.47)	(0:11.13)	(0:11.43)	(0:12.35)			
12	11	IMAGINE THAT	13	65.0	0:11.20	1:11.98 [12]	0:58.66 [5]	0:47.13 [6]	0:35.56 [6]	0:24.36 [7]	0:12.73 [10]	12.12L	0:35.56	+8
		Justin Stanley		600m	600m	(0:13.32)	(0:11.53)	(0:11.57)	(0:11.20)	(0:11.63)	(0:12.73)			

Scratched: Valentina Express (#13), Cryptic Prism (#5), Replace The Ace (#10), Storm Force Ten (#3)

data processed by TRIPLESDA

Page 2/14

(Note: Timing is based on position data)



Horse/Jockey Name	Jungle Beat
Final Rank	1
Fastest Section Time (Section)	0:11.05 (400m)
Top Speed [km/h] (Section)	66.6 (600m)
Race State	Finished



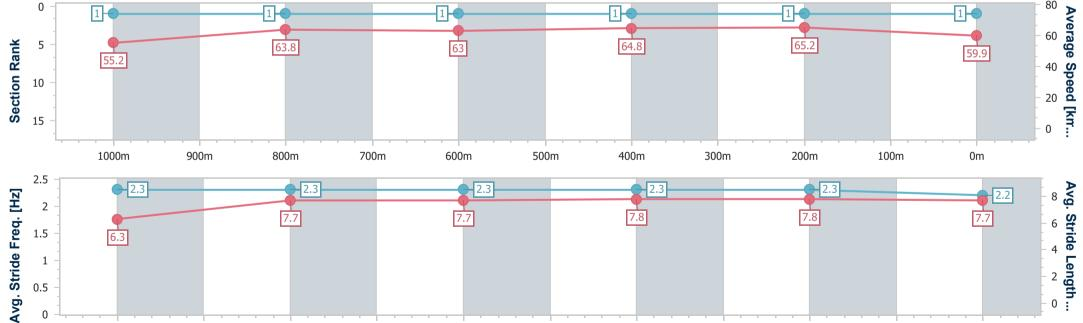
Race 8: Rocky Cup 13 July Tickets On Sale Now BENCHMARK 55 Handicap - 1200m

23 May 2024 - 16:51



Track Rating: Soft 5, Weather: Fine, Rail Position: +6.5m Entire

Section	Overall	1000m	800m	600m	400m	200m
Section Times	1:09.92 [1] (0:13.05)	0:56.87 [1] (0:11.16)	0:45.71 [1] (0:11.52)	0:34.19 [1] (0:11.11)	0:23.08 [1] (0:11.05)	0:12.03 [1] (0:12.03)
Average Speed [km/h]	55.2	63.8	63.0	64.8	65.2	59.9
Top Speed [km/h]	64.2	64.6	64.4	66.6	66.5	63.2
Avg. Dist. to Rail [m]	1.6	1.7	1.1	3.3	3.3	3.4
Avg. Stride Freq. [Hz]	2.3	2.3	2.3	2.3	2.3	2.2
Avg. Stride Length [m]	6.3	7.7	7.7	7.8	7.8	7.7



500m

400m

300m

200m

Report Created: Thu 23 May 2024 17:04 GMT+10

900m

800m

700m

600m

[] Ranking at each section and finish

No data available at this section -0----

1000m

No data available NA

0



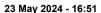
0m

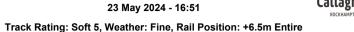


Horse/Jockey Name	Palatial Prince
Final Rank	2
Fastest Section Time (Section)	0:10.96 (600m)
Top Speed [km/h] (Section)	66.9 (600m)
Race State	Finished



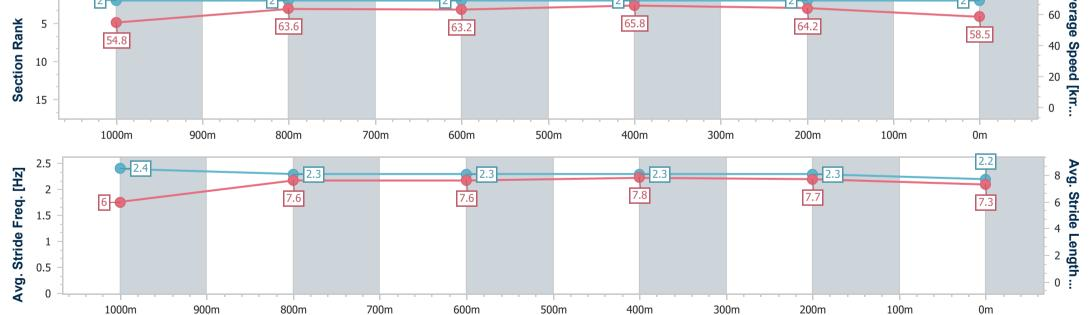
Race 8: Rocky Cup 13 July Tickets On Sale Now BENCHMARK 55 Handicap - 1200m







Section	Overall	1000m	800m	600m	400m	200m				
Section Times	1:10.47 [2] (0:13.15)	0:57.32 [2] (0:11.29)	0:46.03 [2] (0:11.55)	0:34.48 [2] (0:10.96)	0:23.52 [2] (0:11.22)	0:12.30 [2] (0:12.30)				
Average Speed [km/h]	54.8	63.6	63.2	65.8	64.2	58.5				
Top Speed [km/h]	64.2	64.5	63.4	66.9	66.2	61.5				
Avg. Dist. to Rail [m]	2.6	0.4	1.7	4.5	7.3	7.5				
Avg. Stride Freq. [Hz]	2.4	2.3	2.3	2.3	2.3	2.2				
Avg. Stride Length [m]	6.0	7.6	7.6	7.8	7.7	7.3				



Report Created: Thu 23 May 2024 17:04 GMT+10

[] Ranking at each section and finish

No data available at this section -0----

No data available NA



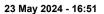
Page 4/14



Horse/Jockey Name	Obliquity
Final Rank	3
Fastest Section Time (Section)	0:11.10 (600m)
Top Speed [km/h] (Section)	66.0 (600m)
Race State	Finished



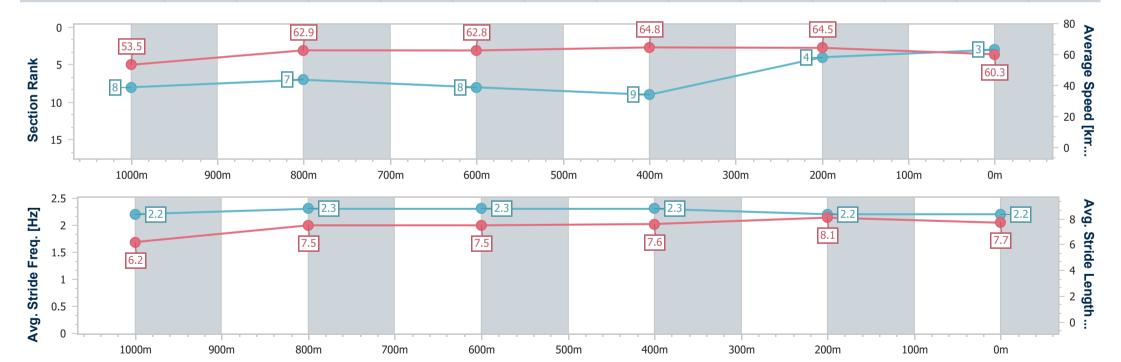
Race 8: Rocky Cup 13 July Tickets On Sale Now BENCHMARK 55 Handicap - 1200m





Track Rating: Soft 5, Weather: Fine, Rail Position: +6.5m Entire

Section	Overall	1000m	800m	600m	400m	200m
Section Times	1:10.78 [3] (0:13.50)	0:57.28 [8] (0:11.48)	0:45.80 [7] (0:11.58)	0:34.22 [8] (0:11.10)	0:23.12 [9] (0:11.18)	0:11.94 [4] (0:11.94)
Average Speed [km/h]	53.5	62.9	62.8	64.8	64.5	60.3
Top Speed [km/h]	62.2	64.5	63.5	66.0	66.0	63.1
Avg. Dist. to Rail [m]	1.3	0.8	1.3	3.5	4.2	4.9
Avg. Stride Freq. [Hz]	2.2	2.3	2.3	2.3	2.2	2.2
Avg. Stride Length [m]	6.2	7.5	7.5	7.6	8.1	7.7



Report Created: Thu 23 May 2024 17:04 GMT+10

[] Ranking at each section and finish

-:--.- No data available at this section

No data available

NA

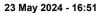




Horse/Jockey Name	Masonry Man
Final Rank	4
Fastest Section Time (Section)	0:11.23 (600m)
Top Speed [km/h] (Section)	65.5 (600m)
Race State	Finished



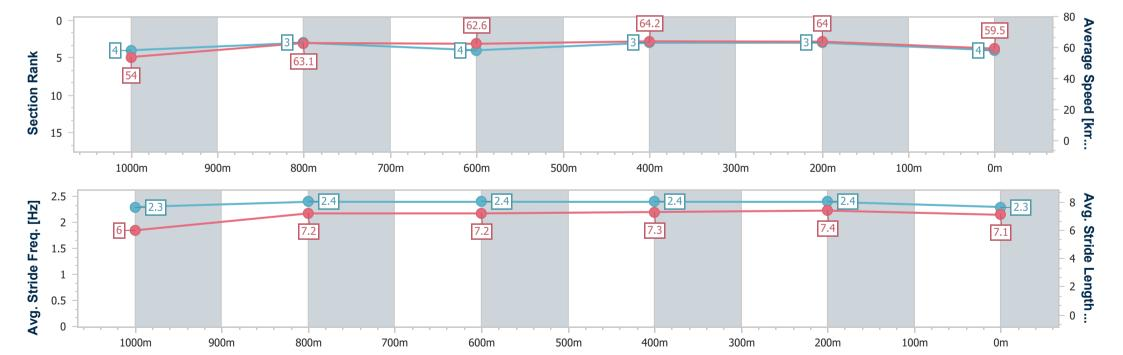
Race 8: Rocky Cup 13 July Tickets On Sale Now BENCHMARK 55 Handicap - 1200m





Track Rating: Soft 5, Weather: Fine, Rail Position: +6.5m Entire

Section	Overall	1000m	800m	600m	400m	200m			
Section Times	1:10.80 [4] (0:13.31)	0:57.49 [4] (0:11.34)	0:46.15 [3] (0:11.56)	0:34.59 [4] (0:11.23)	0:23.36 [3] (0:11.24)	0:12.12 [3] (0:12.12)			
Average Speed [km/h]	54.0	63.1	62.6	64.2	64.0	59.5			
Top Speed [km/h]	65.3	65.1	64.1	65.5	65.1	61.9			
Avg. Dist. to Rail [m]	1.7	1.1	0.8	2.0	0.9	1.3			
Avg. Stride Freq. [Hz]	2.3	2.4	2.4	2.4	2.4	2.3			
Avg. Stride Length [m]	6.0	7.2	7.2	7.3	7.4	7.1			



Report Created: Thu 23 May 2024 17:04 GMT+10

[] Ranking at each section and finish

-:--- No data available at this section

NA No data available



Page 6/14



Horse/Jockey Name	Doom Diva
Final Rank	5
Fastest Section Time (Section)	0:11.11 (600m)
Top Speed [km/h] (Section)	66.6 (600m)
Race State	Finished



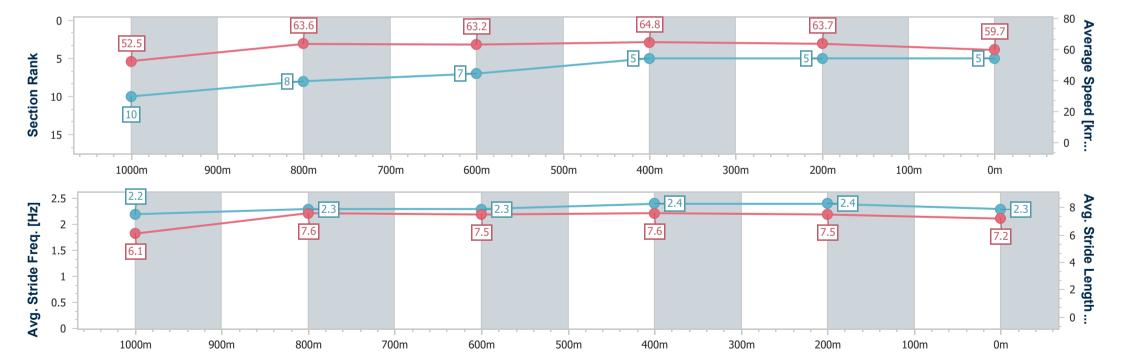
Race 8: Rocky Cup 13 July Tickets On Sale Now BENCHMARK 55 Handicap - 1200m

23 May 2024 - 16:51



Track Rating: Soft 5, Weather: Fine, Rail Position: +6.5m Entire

Section	Overall	1000m	800m	600m	400m	200m			
Section Times	1:10.96 [5] (0:13.70)	0:57.26 [10] (0:11.28)	0:45.98 [8] (0:11.51)	0:34.47 [7] (0:11.11)	0:23.36 [5] (0:11.30)	0:12.06 [5] (0:12.06)			
Average Speed [km/h]	52.5	63.6	63.2	64.8	63.7	59.7			
Top Speed [km/h]	66.4	65.9	64.1	66.6	65.8	62.4			
Avg. Dist. to Rail [m]	1.1	0.9	1.2	1.9	1.9	2.1			
Avg. Stride Freq. [Hz]	2.2	2.3	2.3	2.4	2.4	2.3			
Avg. Stride Length [m]	6.1	7.6	7.5	7.6	7.5	7.2			



Report Created: Thu 23 May 2024 17:04 GMT+10

[] Ranking at each section and finish

-:--- No data available at this section

NA No data available




Page 7/14



Horse/Jockey Name	Luvin' Our Grace
Final Rank	6
Fastest Section Time (Section)	0:11.01 (600m)
Top Speed [km/h] (Section)	66.2 (600m)
Race State	Finished



Race 8: Rocky Cup 13 July Tickets On Sale Now BENCHMARK 55 Handicap - 1200m





Track Rating: Soft 5, Weather: Fine, Rail Position: +6.5m Entire

	Section	Overall	1000m	800m	600m	400m	200m					
Sec	ction Times	1:11.23 [6] (0:13.55)	0:57.68 [9] (0:11.66)	0:46.02 [10] (0:11.64)	0:34.38 [11] (0:11.01)	0:23.37 [10] (0:11.29)	0:12.08 [9] (0:12.08)					
Average	e Speed [km/h]	53.3	62.2	63.2	65.6	63.8	59.6					
Top S	Speed [km/h]	62.9	63.4	63.7	66.2	65.2	62.3					
Avg. D	ist. to Rail [m]	4.5	1.5	2.9	6.5	8.4	10.0					
Avg. St	tride Freq. [Hz]	2.3	2.3	2.4	2.4	2.4	2.3					
Avg. Str	ride Length [m]	6.1	7.4	7.4	7.4	7.3	7.2					
Section Rank 5 - 0 1 10 - 10 - 15 - 15 - 15 - 15 - 15 - 15 -	53.3		10			63.2		65.6	9		59.6	80 - 60 - 40 - 20
2.5 2.1 4 2 3 3 4 4 5 1 5 5 6 6 6 6 6 6 6 6 6 6 6 6 6 6 6 6	1000m	900m		2.3	700m	7.4	500m	400m 2.4 7.4	200m 200m 7.3	100m	0m 2.3	- 8 - 6 - 4 - 2 - 0

500m

400m

300m

200m

Report Created: Thu 23 May 2024 17:04 GMT+10

900m

800m

700m

600m

[] Ranking at each section and finish

:--.-- No data available at this section

1000m

NA No data available



0m

Page 8/14



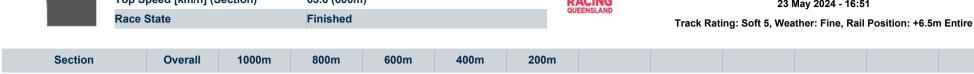
Horse/Jockey Name	The Hairdresser
Final Rank	7
Fastest Section Time (Section)	0:11.32 (600m)
Top Speed [km/h] (Section)	65.6 (600m)
Race State	Finished

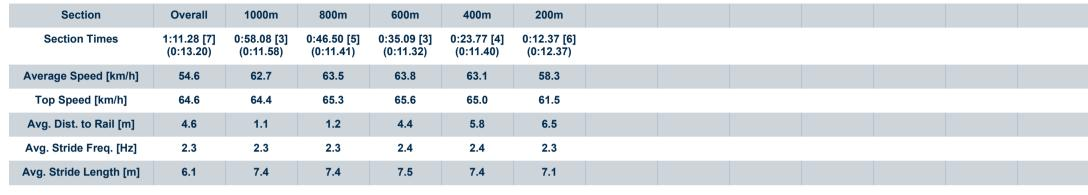


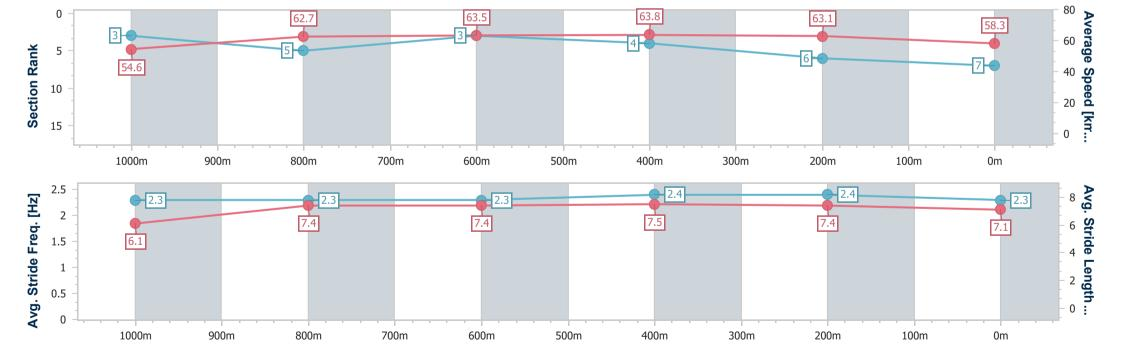
Race 8: Rocky Cup 13 July Tickets On Sale Now BENCHMARK 55 Handicap - 1200m











Report Created: Thu 23 May 2024 17:04 GMT+10

[] Ranking at each section and finish

No data available at this section -:----

NA No data available



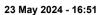
Page 9/14



Horse/Jockey Name	Takeru
Final Rank	8
Fastest Section Time (Section)	0:11.03 (600m)
Top Speed [km/h] (Section)	66.2 (600m)
Race State	Finished



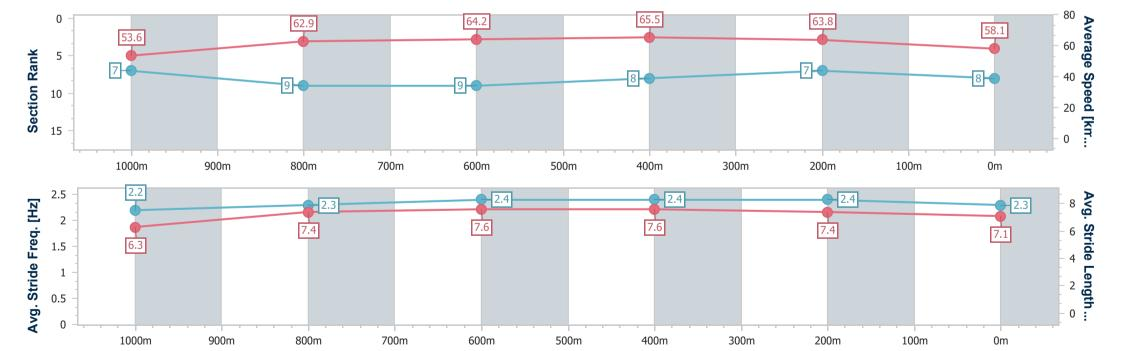
Race 8: Rocky Cup 13 July Tickets On Sale Now BENCHMARK 55 Handicap - 1200m





Track Rating: Soft 5, Weather: Fine, Rail Position: +6.5m Entire

Section	Overall	1000m	800m	600m	400m	200m				
Section Times	1:11.33 [8] (0:13.48)	0:57.85 [7] (0:11.60)	0:46.25 [9] (0:11.54)	0:34.71 [9] (0:11.03)	0:23.68 [8] (0:11.28)	0:12.40 [7] (0:12.40)				
Average Speed [km/h]	53.6	62.9	64.2	65.5	63.8	58.1				
Top Speed [km/h]	63.3	64.5	65.4	66.2	66.1	61.9				
Avg. Dist. to Rail [m]	7.1	2.3	3.8	7.8	8.1	8.4				
Avg. Stride Freq. [Hz]	2.2	2.3	2.4	2.4	2.4	2.3				
Avg. Stride Length [m]	6.3	7.4	7.6	7.6	7.4	7.1				



Report Created: Thu 23 May 2024 17:04 GMT+10

[] Ranking at each section and finish

-:--- No data available at this section

NA No data available



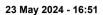
Page 10/14



Horse/Jockey Name	Tom Rocks
Final Rank	9
Fastest Section Time (Section)	0:11.07 (600m)
Top Speed [km/h] (Section)	65.5 (600m)
Race State	Finished



Race 8: Rocky Cup 13 July Tickets On Sale Now BENCHMARK 55 Handicap - 1200m





Track Rating: Soft 5, Weather: Fine, Rail Position: +6.5m Entire

Secti	tion	Overall	1000m	800m	600m	400m	200m						
Section	Times	1:11.61 [9] (0:13.70)	0:57.91 [10] (0:11.62)	0:46.29 [11] (0:11.52)	0:34.77 [10] (0:11.07)	0:23.70 [11] (0:11.61)	0:12.09 [12] (0:12.09)						
Average Spe	eed [km/h]	52.6	62.6	64.2	65.2	62.1	59.6						
Top Speed	ed [km/h]	62.3	62.9	64.6	65.5	63.7	62.3						
Avg. Dist. to	to Rail [m]	4.5	1.7	3.4	7.8	9.7	11.1						
Avg. Stride	Freq. [Hz]	2.3	2.5	2.5	2.5	2.5	2.4						
Avg. Stride L	Length [m]	6.0	7.1	7.1	7.2	6.9	6.8						
Section Rank 5 - 0 10 - 10 - 15 - 15 - 15 - 15 - 15 -	52.6		11	.6		10		11		12		59.6	40 peed Kn
	1000m	900m	800)m	700m	600m	500m	400m	300m	200m	100m	0m	
2.5 - Kride Fred. [Hz] 0.5 - 0.5 -	2.3		7	.1		7.1		7.2		6.9		6.8	Avg. Stride Length

500m

400m

300m

200m

Report Created: Thu 23 May 2024 17:04 GMT+10

900m

800m

700m

600m

[] Ranking at each section and finish

-:--- No data available at this section

1000m

NA No data available



0m

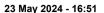
Page 11/14



Horse/Jockey Name	Lord Vader	
Final Rank	10	
Fastest Section Time (Section)	0:11.23 (600m)	
Top Speed [km/h] (Section)	65.8 (600m)	
Race State	Finished	



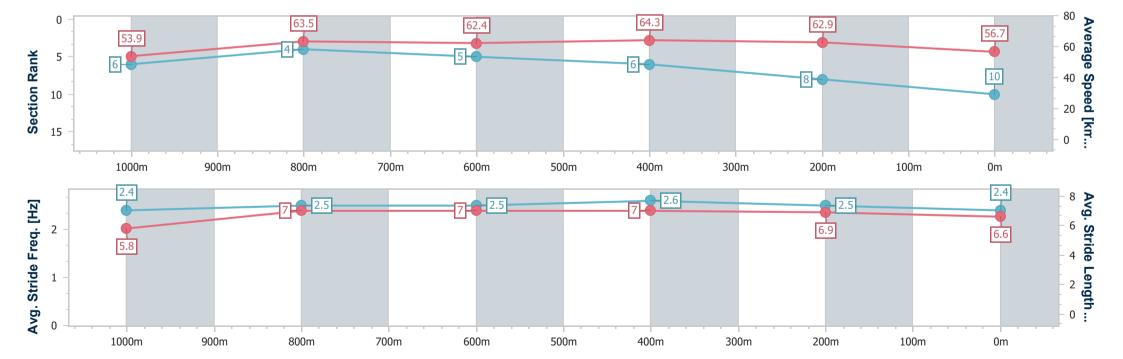
Race 8: Rocky Cup 13 July Tickets On Sale Now BENCHMARK 55 Handicap - 1200m





Track Rating: Soft 5, Weather: Fine, Rail Position: +6.5m Entire

Section	Overall	1000m	800m	600m	400m	200m
Section Times	1:11.75 [10] (0:13.38)	0:58.37 [6] (0:11.37)	0:47.00 [4] (0:11.64)	0:35.36 [5] (0:11.23)	0:24.13 [6] (0:11.43)	0:12.70 [8] (0:12.70)
Average Speed [km/h]	53.9	63.5	62.4	64.3	62.9	56.7
Top Speed [km/h]	63.8	64.3	63.2	65.8	64.7	59.8
Avg. Dist. to Rail [m]	0.5	0.6	1.2	4.0	4.6	3.0
Avg. Stride Freq. [Hz]	2.4	2.5	2.5	2.6	2.5	2.4
Avg. Stride Length [m]	5.8	7.0	7.0	7.0	6.9	6.6



Report Created: Thu 23 May 2024 17:04 GMT+10

[] Ranking at each section and finish

-:--- No data available at this section

NA No data available



Page 12/14



Horse/Jockey Name	Whatjeudoin'
Final Rank	11
Fastest Section Time (Section)	0:11.13 (600m)
Top Speed [km/h] (Section)	64.9 (600m)
Race State	Finished


700m

600m



Rockhampton QLD Professional

Race 8: Rocky Cup 13 July Tickets On Sale Now BENCHMARK 55 Handicap - 1200m





Track Rating: Soft 5, Weather: Fine, Rail Position: +6.5m Entire

Secti	ion	Overall	1000m	800m	600m	400m	200m						
Section '	Times	1:11.78 [11] (0:13.79)	0:57.99 [12] (0:11.61)	0:46.38 [12] (0:11.47)	0:34.91 [12] (0:11.13)	0:23.78 [12] (0:11.43)	0:12.35 [11] (0:12.35)						
Average Spe	eed [km/h]	52.3	61.8	62.6	64.7	63.1	58.3						
Top Speed	d [km/h]	63.8	64.0	63.7	64.9	64.9	61.3						
Avg. Dist. to	o Rail [m]	0.5	0.6	0.6	1.6	3.7	5.5						
Avg. Stride	Freq. [Hz]	2.2	2.3	2.3	2.3	2.3	2.2						
Avg. Stride L	Length [m]	6.1	7.6	7.5	7.6	7.6	7.3						
0 - Section Rank 10 - 10 - 15 - 15 - 15 - 15 - 15 - 15 -	52.3		12			12		12		63.1		58.3	- 40 G
2.5	1000m	900m	800	lm 7	700m	600m	500m	400m	300m	200m	100m	0m	
2.5 1.5 1.5 0.5 0.5	6.1		7	.6		7.5		7.6		7.6		7.3	- 6 G

500m

400m

300m

200m

Report Created: Thu 23 May 2024 17:04 GMT+10

900m

800m

[] Ranking at each section and finish

-:---- No data available at this section

1000m

NA No data available



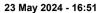
0m



Horse/Jockey Name	Imagine That
Final Rank	12
Fastest Section Time (Section)	0:11.20 (600m)
Top Speed [km/h] (Section)	65.0 (600m)
Race State	Finished



Race 8: Rocky Cup 13 July Tickets On Sale Now BENCHMARK 55 Handicap - 1200m







								Track Nating. Soit S	, weather. I me, it	an i osition. ·o.o	in Little	
Section	Overall	1000m	800m	600m	400m	200m						
Section Times	1:11.98 [12] (0:13.32)	0:58.66 [5] (0:11.53)	0:47.13 [6] (0:11.57)	0:35.56 [6] (0:11.20)	0:24.36 [7] (0:11.63)	0:12.73 [10] (0:12.73)						
verage Speed [km/h]	54.3	63.3	63.6	64.3	62.0	56.5						
Top Speed [km/h]	64.1	64.2	64.3	65.0	63.9	59.4						
Avg. Dist. to Rail [m]	6.8	2.4	2.7	5.3	6.9	8.6						
vg. Stride Freq. [Hz]	2.3	2.3	2.3	2.3	2.3	2.2						
vg. Stride Length [m]	6.0	7.6	7.6	7.7	7.6	7.2						
5 5 10 1000m	900m	6	m	700m	600m	500m	7 400m	300m	200m	100m	12 0m	- 2
2.5 2 - 1.5 - 1 - 0.5 -			.6		7.6		7.7		7.6		7.2	-
2 - 1.5 - 1 - 0.5 - 0												

Report Created: Thu 23 May 2024 17:04 GMT+10

[] Ranking at each section and finish

-:--- No data available at this section

NA No data available

