

Race 3: NAB Regional and Agribusiness Class 3 Plate - 1050m

23 May 2024 - 13:45



Track Rating: Soft 5, Weather: Fine, Rail Position: +6.5m Entire

| Section Field | | S | | | | Overall 1:00.42 (0:04.29) | 1000m 0:56.13 (0:11.54) | 800m 0:44.59 (0:11.11) | 600m 0:33.48 (0:10.90) | 400m 0:22.58 (0:10.95) | 200m 0:11.63 (0:11.63) | | Last 600m 0:33.48 | |
|------------------|-----|-------------------|---------|---------------------|--------------------|---------------------------------|-------------------------------|------------------------------|------------------------------|------------------------------|------------------------------|---------|----------------------|---------------------------|
| Rank | TAI | 3 Horse/Jockey | Barrier | Top Speed [km/h] | Fastest Section | | | | | | | Margin | | Distance Travelled [m] |
| 1 | 6 | SINGLE MEMO | 1 | 67.7 | 0:04.29 | 1:00.42 [1] | 0:56.13 [1] | 0:44.55 [2] | 0:33.33 [2] | 0:22.56 [2] | 0:11.63 [1] | 1:00.42 | 0:33.33 | |
| | | Justin Stanley | | 600m | Overall | (0:04.29) | (0:11.58) | (0:11.22) | (0:10.77) | (0:10.93) | (0:11.63) | | | |
| 2 | 5 | PRETTY SLICK | 5 | 68.4 | 0:04.60 | 1:00.56 [2] | 0:55.96 [3] | 0:44.30 [3] | 0:33.01 [3] | 0:22.28 [3] | 0:11.58 [2] | 0.84L | 0:33.01 | -1 |
| | | Ryan Wiggins | | 400m | Overall | (0:04.60) | (0:11.66) | (0:11.29) | (0:10.73) | (0:10.70) | (0:11.58) | | | |
| 3 | 7 | SIX SIDES | 2 | 68.4 | 0:04.62 | 1:00.68 [3] | 0:56.06 [4] | 0:44.32 [4] | 0:32.96 [4] | 0:22.24 [4] | 0:11.49 [3] | 1.53L | 0:32.96 | -3 |
| | | Samantha Collett | | 600m | Overall | (0:04.62) | (0:11.74) | (0:11.36) | (0:10.72) | (0:10.75) | (0:11.49) | | | |
| 4 | 4 | ACROPHOBIC | 4 | 69.3 | 0:04.82 | 1:00.83 [4] | 0:56.01 [6] | 0:44.26 [6] | 0:32.87 [6] | 0:22.09 [5] | 0:11.51 [5] | 2.41L | 0:32.87 | +1 |
| | | Warwick Satherley | | 600m | Overall | (0:04.82) | (0:11.75) | (0:11.39) | (0:10.78) | (0:10.58) | (0:11.51) | | | |
| 5 | 3 | RUBUNKAR | 6 | 68.3 | 0:04.65 | 1:01.85 [5] | 0:57.20 [5] | 0:46.02 [1] | 0:34.91 [1] | 0:24.01 [1] | 0:12.65 [4] | 8.38L | 0:34.91 | +5 |
| | | Tahlia Fenlon | | 800m | Overall | (0:04.65) | (0:11.18) | (0:11.11) | (0:10.90) | (0:11.36) | (0:12.65) | | | |
| 6 | 1 | CAMAROSA | 3 | 66.7 | 0:04.54 | 1:02.16 [6] | 0:57.62 [2] | 0:45.68 [5] | 0:34.35 [5] | 0:23.32 [6] | 0:12.03 [6] | 10.2L | 0:34.35 | -2 |
| | | Brooke Johnson | | 600m | Overall | (0:04.54) | (0:11.94) | (0:11.33) | (0:11.03) | (0:11.29) | (0:12.03) | | | |

Scratched: Jungle Beat (#2)

Report Created: Thu 23 May 2024 14:07 GMT+10 (Note: Timing is based on position data)

[] Ranking at each section and finish

-:--- No data available at this section

NA No data available

SCNSaddle cloth numberDNFDid not finish

DNT Did not track



Page 1/7

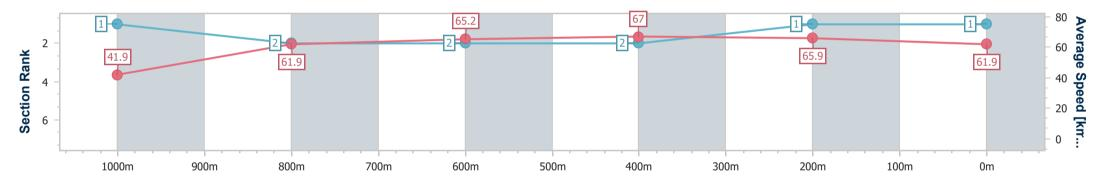
| Horse/Jockey Name | Single Memo |
|--------------------------------|-------------------|
| Final Rank | 1 |
| Fastest Section Time (Section) | 0:04.29 (Overall) |
| Top Speed [km/h] (Section) | 67.7 (600m) |
| Race State | Finished |
| | |

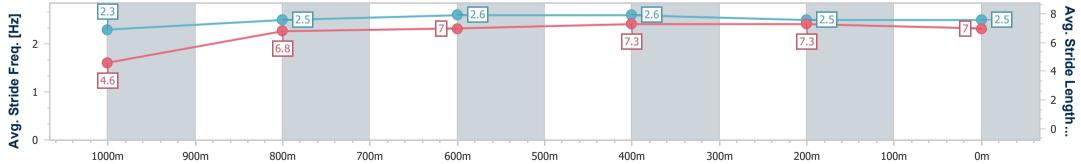
Race 3: NAB Regional and Agribusiness Class 3 Plate - 1050m

Dm Callaghan Park

23 May 2024 - 13:45 Track Rating: Soft 5, Weather: Fine, Rail Position: +6.5m Entire

| Section | Overall | 1000m | 800m | 600m | 400m | 200m | | | | |
|------------------------|--------------------------|--------------------------|--------------------------|--------------------------|--------------------------|--------------------------|--|--|--|--|
| Section Times | 1:00.42 [1] (0:04.29) | 0:56.13 [1] (0:11.58) | 0:44.55 [2] (0:11.22) | 0:33.33 [2] (0:10.77) | 0:22.56 [2] (0:10.93) | 0:11.63 [1] (0:11.63) | | | | |
| Average Speed [km/h] | 41.9 | 61.9 | 65.2 | 67.0 | 65.9 | 61.9 | | | | |
| Top Speed [km/h] | 56.4 | 65.8 | 66.4 | 67.7 | 67.6 | 64.4 | | | | |
| Avg. Dist. to Rail [m] | 3.0 | 1.0 | 2.1 | 3.5 | 1.7 | 2.7 | | | | |
| Avg. Stride Freq. [Hz] | 2.3 | 2.5 | 2.6 | 2.6 | 2.5 | 2.5 | | | | |
| Avg. Stride Length [m] | 4.6 | 6.8 | 7.0 | 7.3 | 7.3 | 7.0 | | | | |





Report Created: Thu 23 May 2024 14:07 GMT+10

[] Ranking at each section and finish

-:--- No data available at this section

NA No data available



Page 2/7

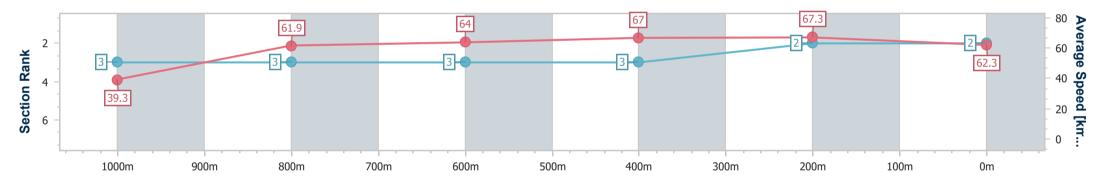
| Horse/Jockey Name | Pretty Slick | |
|--------------------------------|-------------------|------------|
| Final Rank | 2 | |
| Fastest Section Time (Section) | 0:04.60 (Overall) | Ũ |
| Top Speed [km/h] (Section) | 68.4 (400m) | RACING |
| Race State | Finished | QUEENSLAND |

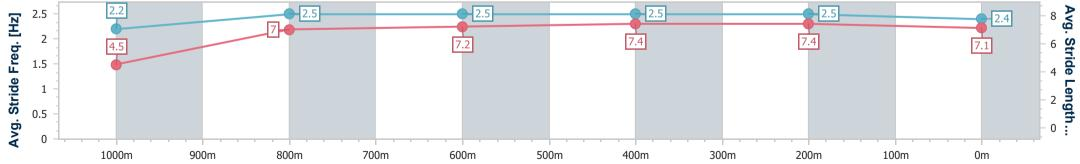
Race 3: NAB Regional and Agribusiness Class 3 Plate - 1050m

n Callaghan Park

23 May 2024 - 13:45 Track Rating: Soft 5, Weather: Fine, Rail Position: +6.5m Entire

| Section | Overall | 1000m | 800m | 600m | 400m | 200m | | | | |
|------------------------|--------------------------|--------------------------|--------------------------|--------------------------|--------------------------|--------------------------|--|--|--|--|
| Section Times | 1:00.56 [2] (0:04.60) | 0:55.96 [3] (0:11.66) | 0:44.30 [3] (0:11.29) | 0:33.01 [3] (0:10.73) | 0:22.28 [3] (0:10.70) | 0:11.58 [2] (0:11.58) | | | | |
| Average Speed [km/h] | 39.3 | 61.9 | 64.0 | 67.0 | 67.3 | 62.3 | | | | |
| Top Speed [km/h] | 57.1 | 64.5 | 65.3 | 68.2 | 68.4 | 65.2 | | | | |
| Avg. Dist. to Rail [m] | 7.1 | 0.8 | 0.5 | 2.3 | 4.6 | 5.2 | | | | |
| Avg. Stride Freq. [Hz] | 2.2 | 2.5 | 2.5 | 2.5 | 2.5 | 2.4 | | | | |
| Avg. Stride Length [m] | 4.5 | 7.0 | 7.2 | 7.4 | 7.4 | 7.1 | | | | |





Report Created: Thu 23 May 2024 14:07 GMT+10

[] Ranking at each section and finish

-:--- No data available at this section

NA No data available



Page 3/7

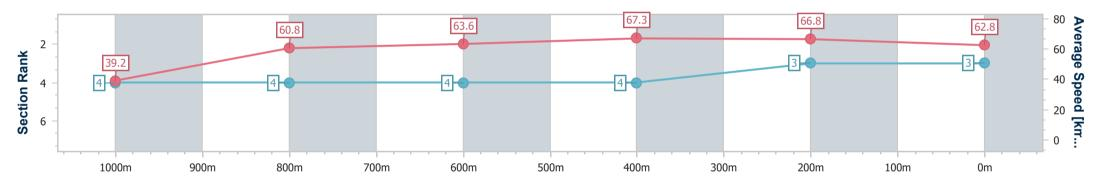
| Horse/Jockey Name | Six Sides | |
|--------------------------------|-------------------|------------|
| Final Rank | 3 | |
| Fastest Section Time (Section) | 0:04.62 (Overall) | Ũ |
| Top Speed [km/h] (Section) | 68.4 (600m) | RACING |
| Race State | Finished | QUEENSLAND |

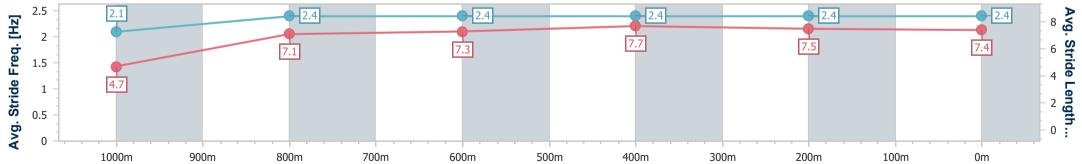
Race 3: NAB Regional and Agribusiness Class 3 Plate - 1050m

Dm Callaghan Park

23 May 2024 - 13:45 Track Rating: Soft 5, Weather: Fine, Rail Position: +6.5m Entire

| Section | Overall | 1000m | 800m | 600m | 400m | 200m | | | |
|------------------------|--------------------------|--------------------------|--------------------------|--------------------------|--------------------------|--------------------------|--|--|--|
| Section Times | 1:00.68 [3] (0:04.62) | 0:56.06 [4] (0:11.74) | 0:44.32 [4] (0:11.36) | 0:32.96 [4] (0:10.72) | 0:22.24 [4] (0:10.75) | 0:11.49 [3] (0:11.49) | | | |
| Average Speed [km/h] | 39.2 | 60.8 | 63.6 | 67.3 | 66.8 | 62.8 | | | |
| Top Speed [km/h] | 55.4 | 64.3 | 65.9 | 68.4 | 68.1 | 65.4 | | | |
| Avg. Dist. to Rail [m] | 4.4 | 1.1 | 1.3 | 2.1 | 3.8 | 5.2 | | | |
| Avg. Stride Freq. [Hz] | 2.1 | 2.4 | 2.4 | 2.4 | 2.4 | 2.4 | | | |
| Avg. Stride Length [m] | 4.7 | 7.1 | 7.3 | 7.7 | 7.5 | 7.4 | | | |





Report Created: Thu 23 May 2024 14:07 GMT+10

[] Ranking at each section and finish

-:--- No data available at this section

NA No data available



Page 4/7

| Horse/Jockey Name |
|--------------------------------|
| Final Rank |
| Fastest Section Time (Section) |
| Top Speed [km/h] (Section) |
| Race State |

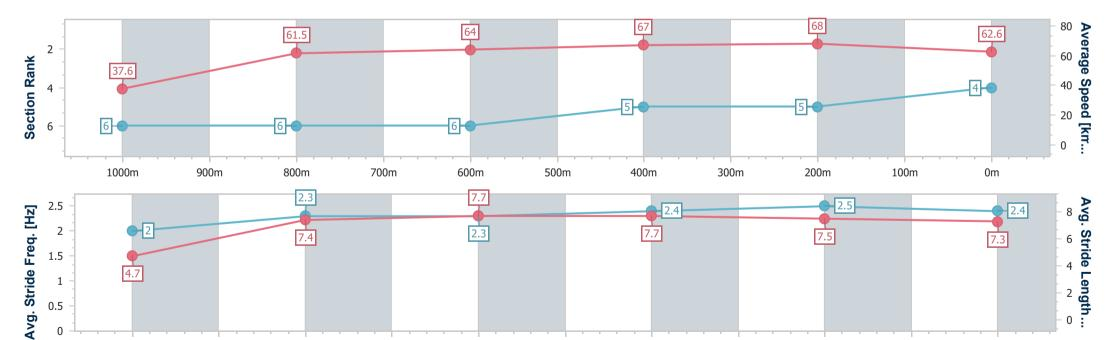
| rse/Jockey Name | Acrophobic | |
|------------------------------|-------------------|------------|
| al Rank | 4 | |
| stest Section Time (Section) | 0:04.82 (Overall) | Ũ |
| o Speed [km/h] (Section) | 69.3 (600m) | RACING |
| ce State | Finished | QUEENSLAND |
| o Speed [km/h] (Section) | 69.3 (600m) | RACING |

Race 3: NAB Regional and Agribusiness Class 3 Plate - 1050m



23 May 2024 - 13:45 Track Rating: Soft 5, Weather: Fine, Rail Position: +6.5m Entire

| Section | Overall | 1000m | 800m | 600m | 400m | 200m | | | |
|------------------------|--------------------------|--------------------------|--------------------------|--------------------------|--------------------------|--------------------------|--|--|--|
| Section Times | 1:00.83 [4] (0:04.82) | 0:56.01 [6] (0:11.75) | 0:44.26 [6] (0:11.39) | 0:32.87 [6] (0:10.78) | 0:22.09 [5] (0:10.58) | 0:11.51 [5] (0:11.51) | | | |
| Average Speed [km/h] | 37.6 | 61.5 | 64.0 | 67.0 | 68.0 | 62.6 | | | |
| Top Speed [km/h] | 54.2 | 63.7 | 64.7 | 69.3 | 69.2 | 65.2 | | | |
| Avg. Dist. to Rail [m] | 6.1 | 0.8 | 1.8 | 4.3 | 4.4 | 4.6 | | | |
| Avg. Stride Freq. [Hz] | 2.0 | 2.3 | 2.3 | 2.4 | 2.5 | 2.4 | | | |
| Avg. Stride Length [m] | 4.7 | 7.4 | 7.7 | 7.7 | 7.5 | 7.3 | | | |



500m

400m

300m

200m

Report Created: Thu 23 May 2024 14:07 GMT+10

900m

800m

700m

600m

Ranking at each section and finish 11

1000m

No data available at this section -0----

No data available NA

0



0m

Page 5/7

100m

| Horse/Jockey Name | Rubunkar | |
|--------------------------------|-------------------|------------|
| Final Rank | 5 | \sim |
| Fastest Section Time (Section) | 0:04.65 (Overall) | Ũ |
| Top Speed [km/h] (Section) | 68.3 (800m) | RACING |
| Race State | Finished | QUEENSLAND |

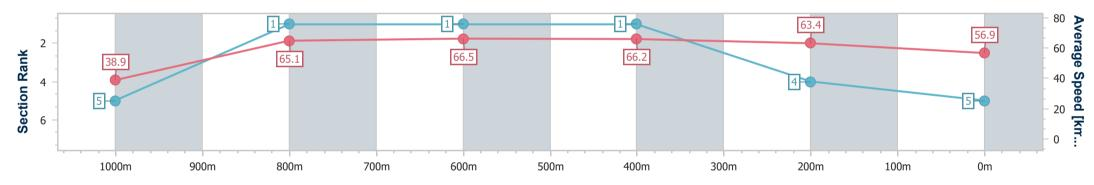
Race 3: NAB Regional and Agribusiness Class 3 Plate - 1050m

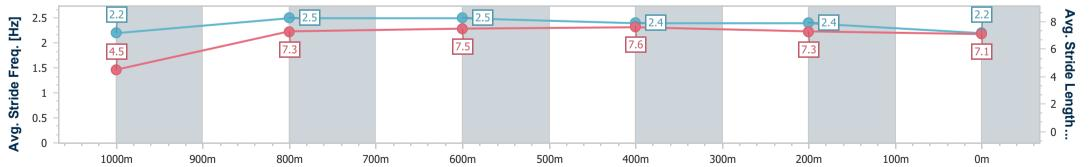
23 May 2024 - 13:45



Track Rating: Soft 5, Weather: Fine, Rail Position: +6.5m Entire

| Section | Overall | 1000m | 800m | 600m | 400m | 200m | | | |
|------------------------|--------------------------|--------------------------|--------------------------|--------------------------|--------------------------|--------------------------|--|--|--|
| Section Times | 1:01.85 [5] (0:04.65) | 0:57.20 [5] (0:11.18) | 0:46.02 [1] (0:11.11) | 0:34.91 [1] (0:10.90) | 0:24.01 [1] (0:11.36) | 0:12.65 [4] (0:12.65) | | | |
| Average Speed [km/h] | 38.9 | 65.1 | 66.5 | 66.2 | 63.4 | 56.9 | | | |
| Top Speed [km/h] | 56.5 | 67.8 | 68.3 | 66.7 | 66.6 | 60.5 | | | |
| Avg. Dist. to Rail [m] | 8.3 | 2.1 | 3.3 | 4.1 | 3.8 | 2.6 | | | |
| Avg. Stride Freq. [Hz] | 2.2 | 2.5 | 2.5 | 2.4 | 2.4 | 2.2 | | | |
| Avg. Stride Length [m] | 4.5 | 7.3 | 7.5 | 7.6 | 7.3 | 7.1 | | | |





Report Created: Thu 23 May 2024 14:07 GMT+10

Ranking at each section and finish 11

No data available at this section -0----

No data available NA



Page 6/7

| Ho |
|-----|
| Fir |
| Fa |
| То |
| Ra |

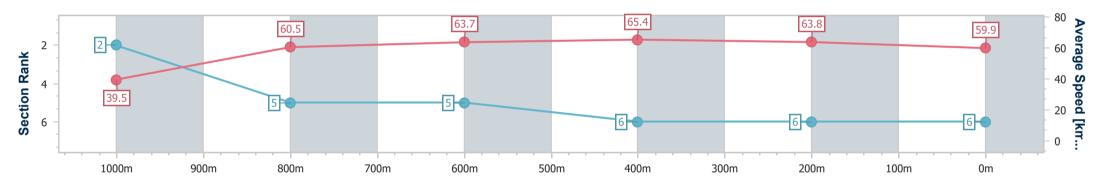
| Horse/Jockey Name | Camarosa | |
|--------------------------------|-------------------|------------|
| Final Rank | 6 | |
| Fastest Section Time (Section) | 0:04.54 (Overall) | Ũ |
| Top Speed [km/h] (Section) | 66.7 (600m) | RACING |
| Race State | Finished | QUEENSLAND |

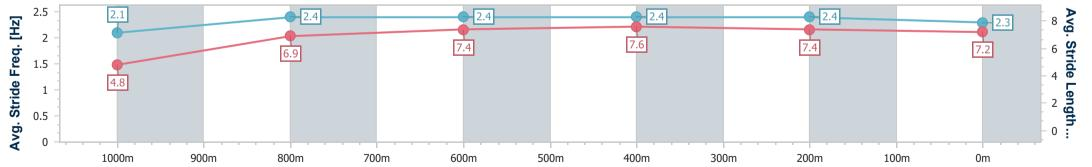
Race 3: NAB Regional and Agribusiness Class 3 Plate - 1050m

23 May 2024 - 13:45 Track Rating: Soft 5, Weather: Fine, Rail Position: +6.5m Entire



Overall 1000m 800m 600m 400m 200m Section Section Times 1:02.16 [6] 0:57.62 [2] 0:45.68 [5] 0:34.35 [5] 0:23.32 [6] 0:12.03 [6] (0:04.54) (0:11.94) (0:11.33) (0:11.03) (0:11.29) (0:12.03) Average Speed [km/h] 39.5 60.5 63.7 65.4 63.8 59.9 Top Speed [km/h] 55.8 63.4 64.0 66.7 66.4 61.6 Avg. Dist. to Rail [m] 5.7 0.8 0.3 2.3 4.5 3.9 Avg. Stride Freq. [Hz] 2.4 2.4 2.3 2.1 2.4 2.4 Avg. Stride Length [m] 6.9 7.2 4.8 7.4 7.6 7.4





Report Created: Thu 23 May 2024 14:07 GMT+10

[] Ranking at each section and finish

No data available at this section -1-----

NA No data available



Page 7/7