

Race 1: MARTIN COLLINS AUSTRALIA Maiden Handicap - 1400m

07 April 2024 - 13:01



Track Rating: Synthetic , Weather: Overcast, Rail Position: True

Section Field		5				Overall 1:23.01 (0:13.54)	1200m 1:09.47 (0:11.07)	1000m 0:58.40 (0:11.11)	800m 0:47.29 (0:11.82)	600m 0:35.47 (0:11.58)	400m 0:23.89 (0:11.57)	Last 600m 0:35.47	
Rank	TAE	B Horse/Jockey	Barrier	Top Speed [km/h]	Fastest Section								Distance Travelled [m]
1	3	BECAMO	3	67.8	0:11.07	1:23.01 [1]	1:09.47 [1]	0:58.40 [1]	0:47.29 [1]	0:35.47 [1]	0:23.89 [1]	0:35.47	
		Emily Lang		Overall	1200m	(0:13.54)	(0:11.07)	(0:11.11)	(0:11.82)	(0:11.58)	(0:11.57)		
2	1	HOLY FLASH	1	67.0	0:11.17	1:23.81 [2]	1:10.09 [4]	0:58.92 [4]	0:47.68 [4]	0:35.80 [4]	0:24.17 [2]	0:35.80	+2
		Angela Jones		1200m	1200m	(0:13.72)	(0:11.17)	(0:11.24)	(0:11.88)	(0:11.63)	(0:11.79)		
3	5	LEGER CHASE	5	66.3	0:11.25	1:24.29 [3]	1:10.49 [5]	0:59.24 [5]	0:47.88 [6]	0:36.00 [5]	0:24.27 [5]	0:36.00	-1
		Robbie Dolan		Overall	1200m	(0:13.80)	(0:11.25)	(0:11.36)	(0:11.88)	(0:11.73)	(0:11.90)		
4	2	PETERMAN	2	69.6	0:11.12	1:24.81 [4]	1:11.11 [3]	0:59.99 [3]	0:48.81 [3]	0:36.99 [2]	0:25.09 [3]	0:36.99	+6
		Mark Du Plessis		Overall	1200m	(0:13.70)	(0:11.12)	(0:11.18)	(0:11.82)	(0:11.90)	(0:12.12)		
5	8	HUKA	8	67.0	0:11.11	1:25.08 [5]	1:11.01 [7]	0:59.90 [7]	0:48.65 [7]	0:36.74 [6]	0:24.85 [6]	0:36.74	+1
		Melea Castle		1200m	1200m	(0:14.07)	(0:11.11)	(0:11.25)	(0:11.91)	(0:11.89)	(0:12.05)		
6	6	CHEMIOSMOSIS	6	67.5	0:11.18	1:25.18 [6]	1:11.61 [2]	1:00.40 [2]	0:49.22 [2]	0:37.32 [3]	0:25.42 [4]	0:37.32	-1
		Georgina Cartwright		Overall	1000m	(0:13.57)	(0:11.21)	(0:11.18)	(0:11.90)	(0:11.90)	(0:12.25)		
7	7	NAVILLUS HELLFIRE	7	67.5	0:11.19	1:26.65 [7]	1:12.75 [6]	1:01.56 [6]	0:50.26 [5]	0:38.23 [7]	0:26.35 [7]	0:38.23	+8
		Karl Zechner		1200m	1200m	(0:13.90)	(0:11.19)	(0:11.30)	(0:12.03)	(0:11.88)	(0:12.49)		

Scratched: Casablanca (#4), Lovezeladys (#9)

Report Created: Sun 7 April 2024 13:45 GMT+10 (Note: Timing is based on position data)

[] Ranking at each section and finish

-:--- No data available at this section

NA No data available

SCN Saddle cloth number DNF Did not finish

DNT Did not track



Page 1/9



Race 1: MARTIN COLLINS AUSTRALIA Maiden Handicap - 1400m

07 April 2024 - 13:01



Track Rating: Synthetic , Weather: Overcast, Rail Position: True

Sectio Field						200m 0:12.32 (0:12.32)		Last 600 0:35.47	
Rank	ТАВ	Horse/Jockey	Barrier	Top Speed [km/h]	Fastest Section		Margin		Distance Travelled [m]
1	3	BECAMO	3	67.8	0:11.07	0:12.32 [1]	1:23.01	0:35.47	
		Emily Lang		Overall	1200m	(0:12.32)			
2	1	HOLY FLASH	1	67.0	0:11.17	0:12.38 [2]	4.5L	0:35.80	+2
		Angela Jones		1200m	1200m	(0:12.38)			
3	5	LEGER CHASE	5	66.3	0:11.25	0:12.37 [4]	7.3L	0:36.00	-1
		Robbie Dolan		Overall	1200m	(0:12.37)			
4	2	PETERMAN	2	69.6	0:11.12	0:12.97 [3]	10.3L	0:36.99	+6
		Mark Du Plessis		Overall	1200m	(0:12.97)			
5	8	НИКА	8	67.0	0:11.11	0:12.80 [6]	11.8L	0:36.74	+1
		Melea Castle		1200m	1200m	(0:12.80)			
6	6	CHEMIOSMOSIS	6	67.5	0:11.18	0:13.17 [5]	12.2L	0:37.32	-1
		Georgina Cartwright		Overall	1000m	(0:13.17)			
7	7	NAVILLUS HELLFIRE	7	67.5	0:11.19	0:13.86 [7]	20.7L	0:38.23	+8
		Karl Zechner		1200m	1200m	(0:13.86)			

Scratched: Casablanca (#4), Lovezeladys (#9)

Report Created: Sun 7 April 2024 13:45 GMT+10 (Note: Timing is based on position data)

[] Ranking at each section and finish

-:--- No data available at this section

NA No data available

SCN Saddle cloth number DNF Did not finish

DNT Did not track



Page 2/9

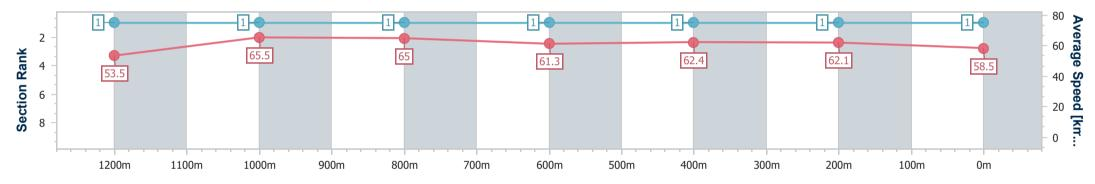
Horse/Jockey Name	Becamo
Final Rank	1
Fastest Section Time (Section)	0:11.07 (1200m)
Fop Speed [km/h] (Section)	67.8 (Overall)
Race State	Finished

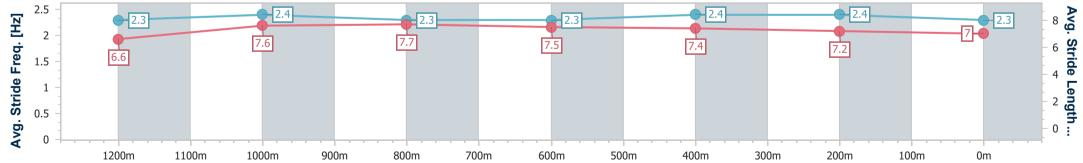




Track Rating: Synthetic , Weather: Overcast, Rail Position: True

Section	Overall	1200m	1000m	800m	600m	400m	200m	
Section Times	1:23.01 [1] (0:13.54)	1:09.47 [1] (0:11.07)	0:58.40 [1] (0:11.11)	0:47.29 [1] (0:11.82)	0:35.47 [1] (0:11.58)	0:23.89 [1] (0:11.57)	0:12.32 [1] (0:12.32)	
Average Speed [km/h]	53.5	65.5	65.0	61.3	62.4	62.1	58.5	
Top Speed [km/h]	67.8	67.5	67.3	62.5	63.2	62.9	60.9	
Avg. Dist. to Rail [m]	7.7	3.1	2.1	1.2	0.3	0.2	0.2	
Avg. Stride Freq. [Hz]	2.3	2.4	2.3	2.3	2.4	2.4	2.3	
Avg. Stride Length [m]	6.6	7.6	7.7	7.5	7.4	7.2	7.0	





Report Created: Sun 7 April 2024 13:45 GMT+10

[] Ranking at each section and finish

-:--- No data available at this section

NA No data available



Page 3/9

Horse/Jockey Name	Holy Flash
Final Rank	2
Fastest Section Time (Section)	0:11.17 (1200m)
Top Speed [km/h] (Section)	67.0 (1200m)
Race State	Finished

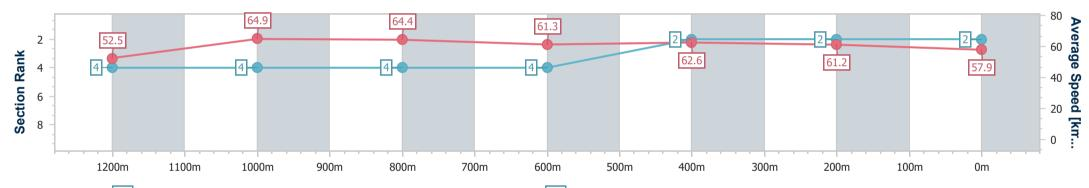


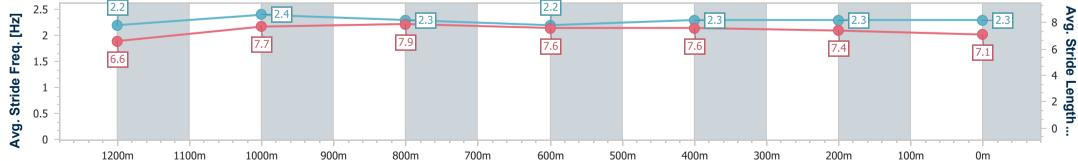
Sunshine Coast Poly Track QLD Professional Race 1: MARTIN COLLINS AUSTRALIA Maiden Handicap -1400m 07 April 2024 - 13:01



Track Rating: Synthetic , Weather: Overcast, Rail Position: True

Section	Overall	1200m	1000m	800m	600m	400m	200m
Section Times	1:23.81 [2] (0:13.72)	1:10.09 [4] (0:11.17)	0:58.92 [4] (0:11.24)	0:47.68 [4] (0:11.88)	0:35.80 [4] (0:11.63)	0:24.17 [2] (0:11.79)	0:12.38 [2] (0:12.38)
Average Speed [km/h]	52.5	64.9	64.4	61.3	62.6	61.2	57.9
Top Speed [km/h]	66.5	67.0	64.7	62.2	63.1	62.3	59.5
Avg. Dist. to Rail [m]	4.0	3.1	2.7	2.1	1.5	3.4	2.8
Avg. Stride Freq. [Hz]	2.2	2.4	2.3	2.2	2.3	2.3	2.3
Avg. Stride Length [m]	6.6	7.7	7.9	7.6	7.6	7.4	7.1





Report Created: Sun 7 April 2024 13:45 GMT+10

[] Ranking at each section and finish


-:--- No data available at this section

NA No data available



Page 4/9

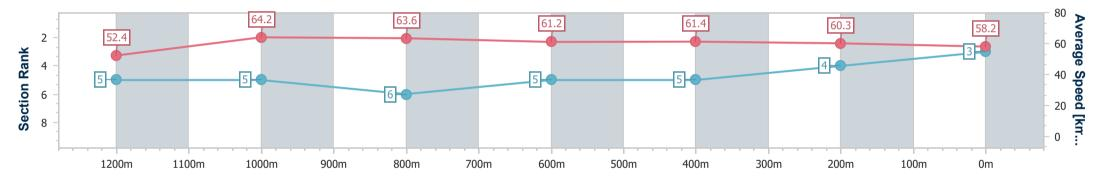
Horse/Jockey Name	Leger Chase
Final Rank	3
Fastest Section Time (Section)	0:11.25 (1200m)
Top Speed [km/h] (Section)	66.3 (Overall)
Race State	Finished

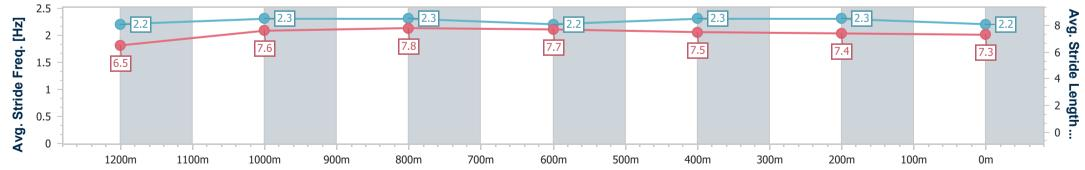




07 April 2024 - 13:01 Track Rating: Synthetic , Weather: Overcast, Rail Position: True

Section	Overall	1200m	1000m	800m	600m	400m	200m
Section Times	1:24.29 [3] (0:13.80)	1:10.49 [5] (0:11.25)	0:59.24 [5] (0:11.36)	0:47.88 [6] (0:11.88)	0:36.00 [5] (0:11.73)	0:24.27 [5] (0:11.90)	0:12.37 [4] (0:12.37)
Average Speed [km/h]	52.4	64.2	63.6	61.2	61.4	60.3	58.2
Top Speed [km/h]	66.3	66.0	64.0	62.6	61.8	61.4	59.8
Avg. Dist. to Rail [m]	2.2	2.3	2.9	1.4	0.7	4.4	4.3
Avg. Stride Freq. [Hz]	2.2	2.3	2.3	2.2	2.3	2.3	2.2
Avg. Stride Length [m]	6.5	7.6	7.8	7.7	7.5	7.4	7.3





Report Created: Sun 7 April 2024 13:45 GMT+10

[] Ranking at each section and finish

No data available at this section -0----

NA No data available



Page 5/9

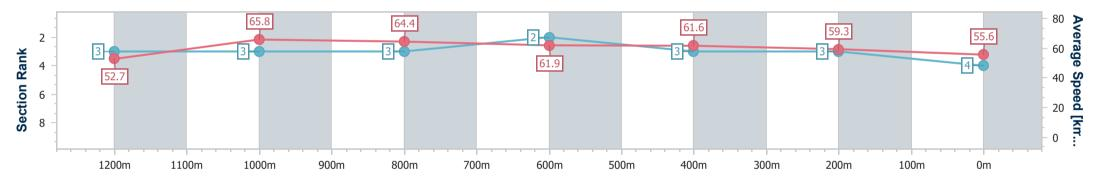
Horse/Jockey Name	Peterman
Final Rank	4
Fastest Section Time (Section)	0:11.12 (1200m)
Top Speed [km/h] (Section)	69.6 (Overall)
Race State	Finished

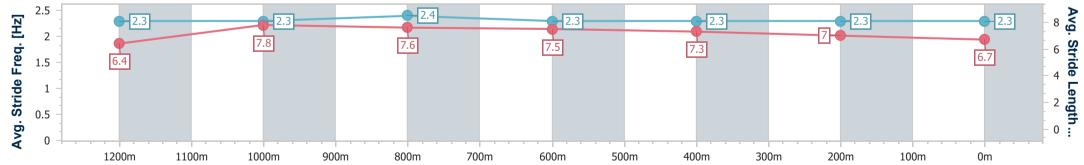
Sunshine Coast Poly Track QLD Professional Race 1: MARTIN COLLINS AUSTRALIA Maiden Handicap -1400m 07 April 2024 - 13:01



Track Rating: Synthetic , Weather: Overcast, Rail Position: True

Section	Overall	1200m	1000m	800m	600m	400m	200m	
Section Times	1:24.81 [4] (0:13.70)	1:11.11 [3] (0:11.12)	0:59.99 [3] (0:11.18)	0:48.81 [3] (0:11.82)	0:36.99 [2] (0:11.90)	0:25.09 [3] (0:12.12)	0:12.97 [3] (0:12.97)	
Average Speed [km/h]	52.7	65.8	64.4	61.9	61.6	59.3	55.6	
Top Speed [km/h]	69.6	68.0	67.2	62.6	63.0	60.6	57.8	
Avg. Dist. to Rail [m]	6.1	4.8	3.8	2.2	2.6	3.6	1.6	
Avg. Stride Freq. [Hz]	2.3	2.3	2.4	2.3	2.3	2.3	2.3	
Avg. Stride Length [m]	6.4	7.8	7.6	7.5	7.3	7.0	6.7	





Report Created: Sun 7 April 2024 13:45 GMT+10

[] Ranking at each section and finish

No data available at this section $\{a_i^*\}_{i=1,\dots,n-1}$

NA No data available



Page 6/9

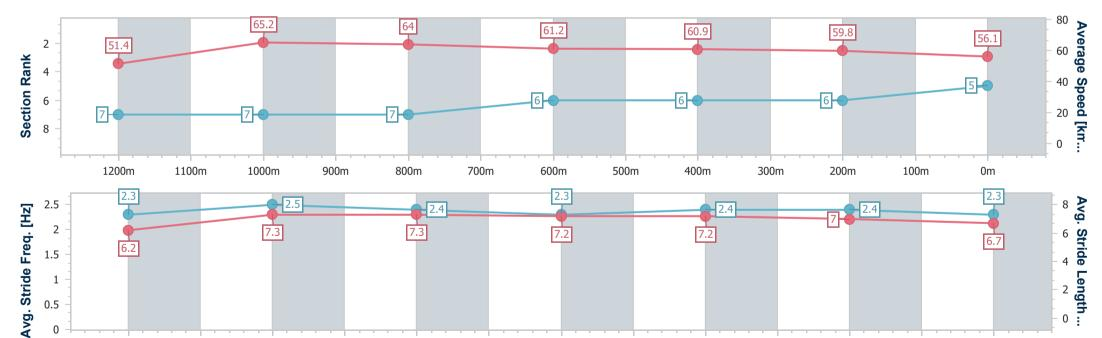
Horse/Jockey Name	Huka
Final Rank	5
Fastest Section Time (Section)	0:11.11 (1200m)
Top Speed [km/h] (Section)	67.0 (1200m)
Race State	Finished





Track Rating: Synthetic , Weather: Overcast, Rail Position: True

Section	Overall	1200m	1000m	800m	600m	400m	200m
Section Times	1:25.08 [5] (0:14.07)	1:11.01 [7] (0:11.11)	0:59.90 [7] (0:11.25)	0:48.65 [7] (0:11.91)	0:36.74 [6] (0:11.89)	0:24.85 [6] (0:12.05)	0:12.80 [6] (0:12.80)
Average Speed [km/h]	51.4	65.2	64.0	61.2	60.9	59.8	56.1
Top Speed [km/h]	66.0	67.0	64.5	63.7	61.7	60.7	58.3
Avg. Dist. to Rail [m]	5.1	2.6	2.4	1.9	0.7	1.5	0.4
Avg. Stride Freq. [Hz]	2.3	2.5	2.4	2.3	2.4	2.4	2.3
Avg. Stride Length [m]	6.2	7.3	7.3	7.2	7.2	7.0	6.7



600m

500m

400m

800m

900m

700m

Report Created: Sun 7 April 2024 13:45 GMT+10

1100m

1000m

[] Ranking at each section and finish

No data available at this section -0----

1200m

NA No data available

1 0.5 0



0m

100m

200m

300m

Page 7/9

Horse/Jockey Name	Chemiosmosis
Final Rank	6
Fastest Section Time (Section)	0:11.18 (1000m)
Top Speed [km/h] (Section)	67.5 (Overall)
Race State	Finished



Sunshine Coast Poly Track QLD Professional Race 1: MARTIN COLLINS AUSTRALIA Maiden Handicap -1400m 07 April 2024 - 13:01

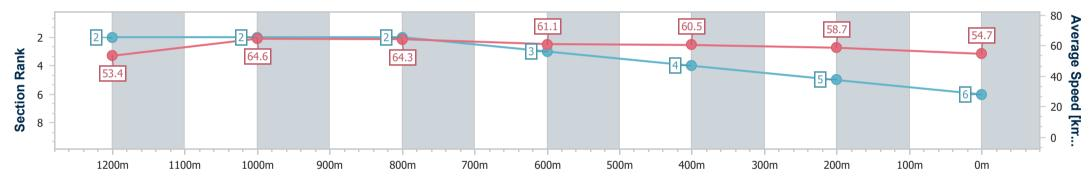


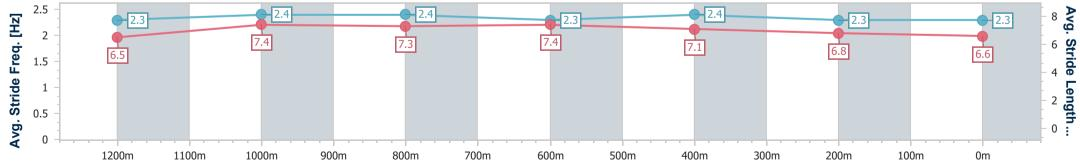
Page 8/9

data processed by

Track Rating: Synthetic , Weather: Overcast, Rail Position: True

Section	Overall	1200m	1000m	800m	600m	400m	200m
Section Times	1:25.18 [6] (0:13.57)	1:11.61 [2] (0:11.21)	1:00.40 [2] (0:11.18)	0:49.22 [2] (0:11.90)	0:37.32 [3] (0:11.90)	0:25.42 [4] (0:12.25)	0:13.17 [5] (0:13.17)
Average Speed [km/h]	53.4	64.6	64.3	61.1	60.5	58.7	54.7
Top Speed [km/h]	67.5	67.0	65.7	62.2	61.9	61.1	56.5
Avg. Dist. to Rail [m]	4.9	2.2	1.9	1.1	0.2	0.7	0.7
Avg. Stride Freq. [Hz]	2.3	2.4	2.4	2.3	2.4	2.3	2.3
Avg. Stride Length [m]	6.5	7.4	7.3	7.4	7.1	6.8	6.6





Report Created: Sun 7 April 2024 13:45 GMT+10

[] Ranking at each section and finish

-:--- No data available at this section

Horse/Jockey Name	Navillus Hellfire
Final Rank	7
Fastest Section Time (Section)	0:11.19 (1200m)
Top Speed [km/h] (Section)	67.5 (1200m)
Race State	Finished

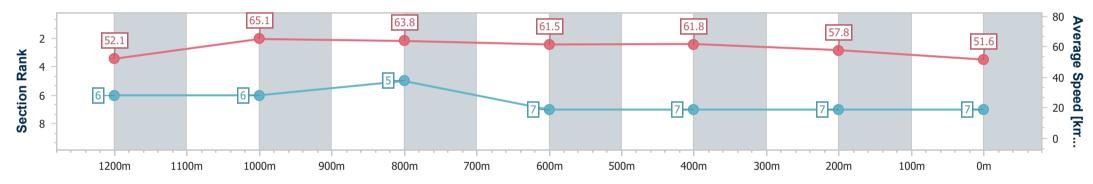


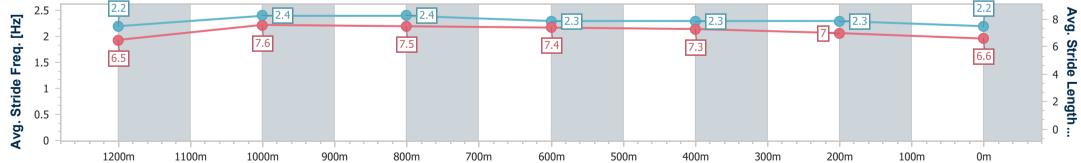
Sunshine Coast Poly Track QLD Professional Race 1: MARTIN COLLINS AUSTRALIA Maiden Handicap -1400m 07 April 2024 - 13:01



Track Rating: Synthetic , Weather: Overcast, Rail Position: True

Section	Overall	1200m	1000m	800m	600m	400m	200m
Section Times	1:26.65 [7] (0:13.90)	1:12.75 [6] (0:11.19)	1:01.56 [6] (0:11.30)	0:50.26 [5] (0:12.03)	0:38.23 [7] (0:11.88)	0:26.35 [7] (0:12.49)	0:13.86 [7] (0:13.86)
Average Speed [km/h]	52.1	65.1	63.8	61.5	61.8	57.8	51.6
Top Speed [km/h]	67.2	67.5	64.8	62.8	62.9	59.4	55.7
Avg. Dist. to Rail [m]	7.7	4.4	5.0	4.1	3.1	6.1	3.6
Avg. Stride Freq. [Hz]	2.2	2.4	2.4	2.3	2.3	2.3	2.2
Avg. Stride Length [m]	6.5	7.6	7.5	7.4	7.3	7.0	6.6





Report Created: Sun 7 April 2024 13:45 GMT+10

[] Ranking at each section and finish

No data available at this section -0----

NA No data available



Page 9/9



Race 2: BLAKE MACHINERY GROUP BM60 Handicap - 1000m

07 April 2024 - 13:38



Track Rating: Synthetic, Weather: Overcast, Rail Position: True

Sectio Field						Overall 0:58.22 (0:13.28)	800m 0:44.94 (0:10.81)	600m 0:34.13 (0:11.35)	400m 0:22.78 (0:11.10)	200m 0:11.68 (0:11.68)		Last 600m 0:34.13	
Rank	TAB	Horse/Jockey	Barrier	Top Speed [km/h]	Fastest Section						Margin		Distance Travelled [m]
1	5	SPIRIT OF BRODIE	5	70.3	0:10.81	0:58.22 [1]	0:44.94 [2]	0:34.13 [1]	0:22.77 [2]	0:11.63 [2]	0:58.22	0:34.13	
		James Orman		Overall	800m	(0:13.28)	(0:10.81)	(0:11.36)	(0:11.14)	(0:11.63)			
2	4	ON HOLD	4	68.2	0:10.90	0:58.23 [2]	0:44.95 [1]	0:34.05 [2]	0:22.79 [1]	0:11.69 [1]	0.1L	0:34.05	-6
		Ryan Maloney		Overall	800m	(0:13.28)	(0:10.90)	(0:11.26)	(0:11.10)	(0:11.69)			
3	9	TORQUE ABOUT MAGIC	9	69.2	0:10.97	0:58.40 [3]	0:44.95 [5]	0:33.98 [4]	0:22.74 [4]	0:11.65 [3]	1.1L	0:33.98	-5
		Kyle Wilson-Taylor		Overall	800m	(0:13.45)	(0:10.97)	(0:11.24)	(0:11.09)	(0:11.65)			
4	6	BULSARA	6	67.7	0:10.98	0:58.49 [4]	0:45.06 [3]	0:34.08 [3]	0:22.83 [5]	0:11.72 [4]	1.5L	0:34.08	-7
		Tahlia Fenlon		800m	800m	(0:13.43)	(0:10.98)	(0:11.25)	(0:11.11)	(0:11.72)			
5	1	OUR ROCKETMAN	1	69.7	0:10.84	0:58.85 [5]	0:44.71 [7]	0:33.87 [7]	0:22.91 [7]	0:11.92 [6]	3.5L	0:33.87	+4
		Nikita Beriman		800m	800m	(0:14.14)	(0:10.84)	(0:10.96)	(0:10.99)	(0:11.92)			
6	2	BOSTON CITY	2	68.7	0:11.02	0:58.86 [6]	0:45.42 [4]	0:34.40 [5]	0:23.25 [3]	0:12.02 [5]	3.6L	0:34.40	+0
		Melea Castle		800m	800m	(0:13.44)	(0:11.02)	(0:11.15)	(0:11.23)	(0:12.02)			
7	8	ZORAYDAH	8	67.5	0:10.87	0:59.10 [7]	0:45.33 [6]	0:34.46 [6]	0:23.31 [6]	0:12.03 [7]	4.9L	0:34.46	-1
		Cejay Graham		800m	800m	(0:13.77)	(0:10.87)	(0:11.15)	(0:11.28)	(0:12.03)			

Scratched: Vancouver Queen (#7), Fastheartbeat (#3)

(Note: Timing is based on position data) Report Created: Sun 7 April 2024 14:23 GMT+10

- [] Ranking at each section and finish
- No data available at this section -0-----

NA No data available SCN Saddle cloth number DNF Did not finish

DNT

Did not track



Page 1/8

E

Т

Horse/Jockey Name	Spirit Of Brodie
Final Rank	1
Fastest Section Time (Section)	0:10.81 (800m)
Гор Speed [km/h] (Section)	70.3 (Overall)
Race State	Finished

Sunshine Coast Poly Track QLD Professional

Race 2: BLAKE MACHINERY GROUP BM60 Handicap - 1000m 07 April 2024 - 13:38



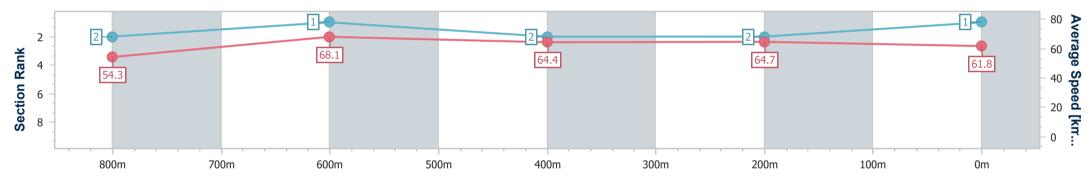
Page 2/8

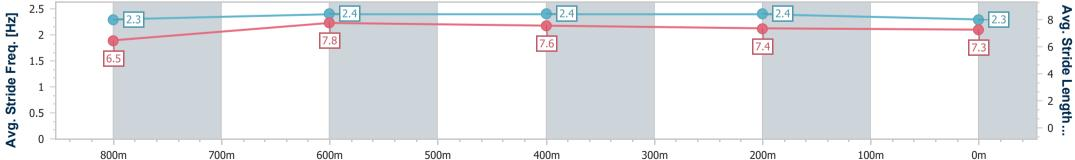
TRIPLESDATA

data processed by

Track Rating: Synthetic, Weather: Overcast, Rail Position: True

Section	Overall	800m	600m	400m	200m
Section Times	0:58.22 [1] (0:13.28)	0:44.94 [2] (0:10.81)	0:34.13 [1] (0:11.36)	0:22.77 [2] (0:11.14)	0:11.63 [2] (0:11.63)
Average Speed [km/h]	54.3	68.1	64.4	64.7	61.8
Top Speed [km/h]	70.3	70.1	65.7	65.2	64.3
Avg. Dist. to Rail [m]	5.9	2.8	2.5	2.6	4.8
Avg. Stride Freq. [Hz]	2.3	2.4	2.4	2.4	2.3
Avg. Stride Length [m]	6.5	7.8	7.6	7.4	7.3





Report Created: Sun 7 April 2024 14:23 GMT+10

[] Ranking at each section and finish

-:--- No data available at this section

On Hold
2
0:10.90 (800m)
68.2 (Overall)
Finished



Race 2: BLAKE MACHINERY GROUP BM60 Handicap - 1000m



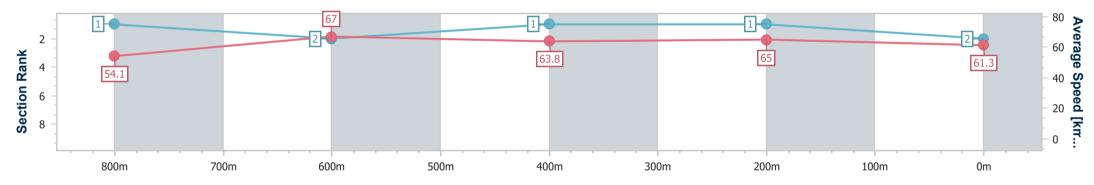
Page 3/8

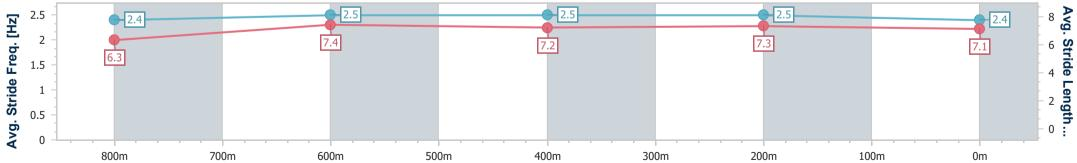
TRIPLESDATA

data processed by

07 April 2024 - 13:38 Track Rating: Synthetic, Weather: Overcast, Rail Position: True

Section	Overall	800m	600m	400m	200m
Section Times	0:58.23 [2] (0:13.28)	0:44.95 [1] (0:10.90)	0:34.05 [2] (0:11.26)	0:22.79 [1] (0:11.10)	0:11.69 [1] (0:11.69)
Average Speed [km/h]	54.1	67.0	63.8	65.0	61.3
Top Speed [km/h]	68.2	68.0	65.1	66.1	64.7
Avg. Dist. to Rail [m]	3.4	1.6	0.3	0.8	1.2
Avg. Stride Freq. [Hz]	2.4	2.5	2.5	2.5	2.4
Avg. Stride Length [m]	6.3	7.4	7.2	7.3	7.1





Report Created: Sun 7 April 2024 14:23 GMT+10

[] Ranking at each section and finish

-:--- No data available at this section

Horse/Jockey Name	Torque About Magic
Final Rank	3
Fastest Section Time (Section)	0:10.97 (800m)
Top Speed [km/h] (Section)	69.2 (Overall)
Race State	Finished

Race 2: BLAKE MACHINERY GROUP BM60 Handicap - 1000m 07 April 2024 - 13:38

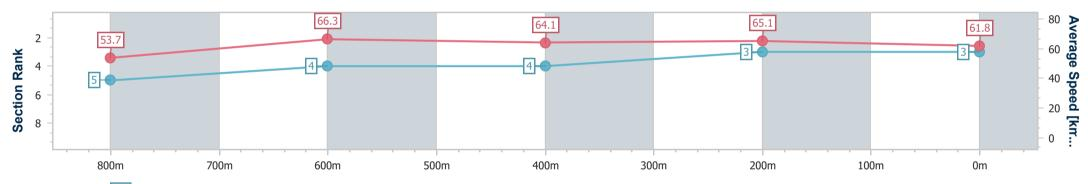


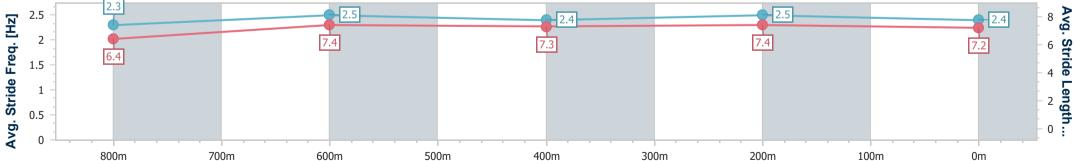
Page 4/8

data processed by

Track Rating: Synthetic, Weather: Overcast, Rail Position: True

Section	Overall	800m	600m	400m	200m
Section Times	0:58.40 [3] (0:13.45)	0:44.95 [5] (0:10.97)	0:33.98 [4] (0:11.24)	0:22.74 [4] (0:11.09)	0:11.65 [3] (0:11.65)
Average Speed [km/h]	53.7	66.3	64.1	65.1	61.8
Top Speed [km/h]	69.2	68.7	64.5	65.7	64.1
Avg. Dist. to Rail [m]	5.2	1.8	0.6	0.7	2.5
Avg. Stride Freq. [Hz]	2.3	2.5	2.4	2.5	2.4
Avg. Stride Length [m]	6.4	7.4	7.3	7.4	7.2





Report Created: Sun 7 April 2024 14:23 GMT+10

[] Ranking at each section and finish

-:--- No data available at this section

Bulsara
4
0:10.98 (800m)
67.7 (800m)
Finished

Race 2: BLAKE MACHINERY GROUP BM60 Handicap - 1000m

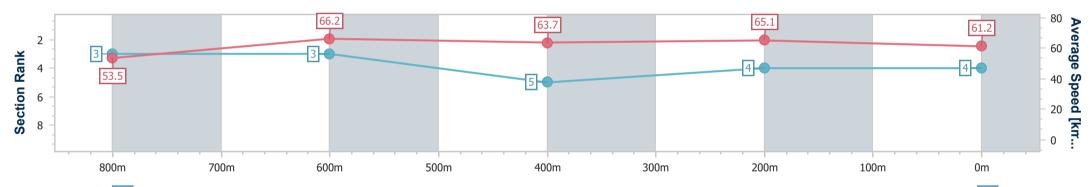


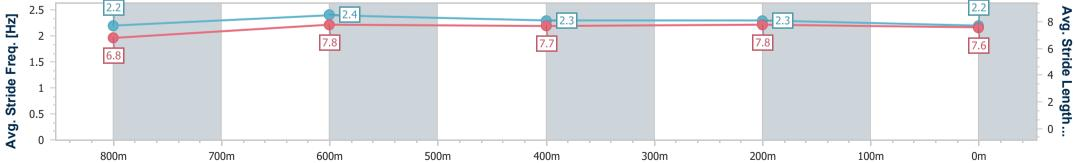
Page 5/8

data processed by

07 April 2024 - 13:38 Track Rating: Synthetic, Weather: Overcast, Rail Position: True

Section	Overall	800m	600m	400m	200m
Section Times	0:58.49 [4] (0:13.43)	0:45.06 [3] (0:10.98)	0:34.08 [3] (0:11.25)	0:22.83 [5] (0:11.11)	0:11.72 [4] (0:11.72)
Average Speed [km/h]	53.5	66.2	63.7	65.1	61.2
Top Speed [km/h]	66.8	67.7	64.3	65.7	64.3
Avg. Dist. to Rail [m]	2.6	1.1	0.6	0.6	0.3
Avg. Stride Freq. [Hz]	2.2	2.4	2.3	2.3	2.2
Avg. Stride Length [m]	6.8	7.8	7.7	7.8	7.6





Report Created: Sun 7 April 2024 14:23 GMT+10

[] Ranking at each section and finish

-:--- No data available at this section

Horse/Jockey Name	Our Rocketman
Final Rank	5
Fastest Section Time (Section)	0:10.84 (800m)
Top Speed [km/h] (Section)	69.7 (800m)
Race State	Finished

Race 2: BLAKE MACHINERY GROUP BM60 Handicap - 1000m 07 April 2024 - 13:38



Page 6/8

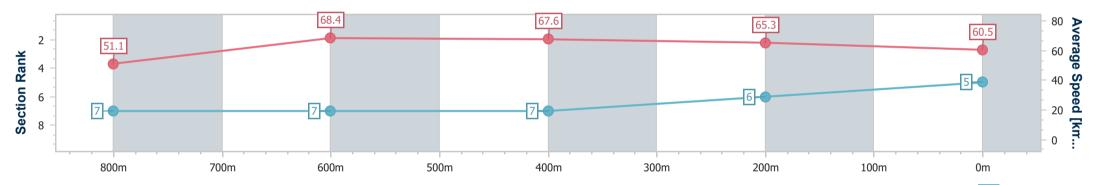
data processed by

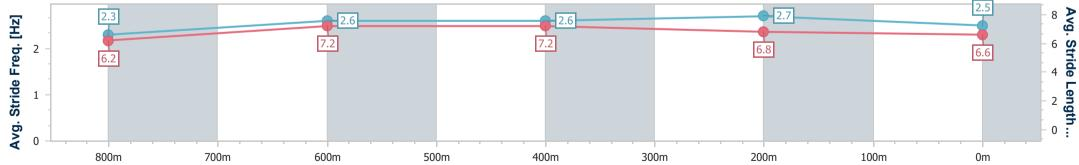
Track Rating: Synthetic, Weather: Overcast, Rail Position: True

Section	Overall	800m	600m	400m	200m
Section Times	0:58.85 [5] (0:14.14)	0:44.71 [7] (0:10.84)	0:33.87 [7] (0:10.96)	0:22.91 [7] (0:10.99)	0:11.92 [6] (0:11.92)
Average Speed [km/h]	51.1	68.4	67.6	65.3	60.5
Top Speed [km/h]	66.5	69.7	69.5	66.7	63.4
Avg. Dist. to Rail [m]	6.8	4.5	4.0	4.9	5.2
Avg. Stride Freq. [Hz]	2.3	2.6	2.6	2.7	2.5
Avg. Stride Length [m]	6.2	7.2	7.2	6.8	6.6

Ï

RACING





Report Created: Sun 7 April 2024 14:23 GMT+10

[] Ranking at each section and finish

-:--- No data available at this section

Horse/Jockey Name	Boston City
Final Rank	6
Fastest Section Time (Section)	0:11.02 (800m)
Top Speed [km/h] (Section)	68.7 (800m)
Race State	Finished

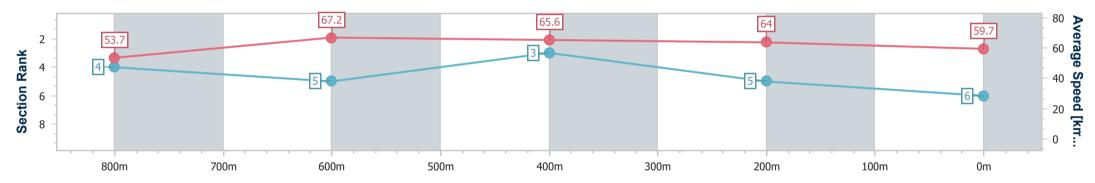
Race 2: BLAKE MACHINERY GROUP BM60 Handicap - 1000m 07 April 2024 - 13:38

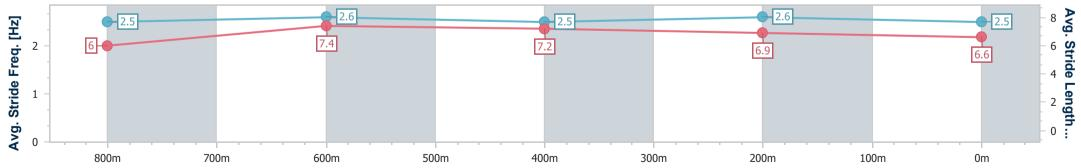


Track Rating: Synthetic, Weather: Overcast, Rail Position: True

Section	Overall	800m	600m	400m	200m				
Section Times	0:58.86 [6] (0:13.44)	0:45.42 [4] (0:11.02)	0:34.40 [5] (0:11.15)	0:23.25 [3] (0:11.23)	0:12.02 [5] (0:12.02)				
Average Speed [km/h]	53.7	67.2	65.6	64.0	59.7				
Top Speed [km/h]	68.6	68.7	66.7	65.2	62.8				
Avg. Dist. to Rail [m]	7.7	4.1	2.0	3.1	4.3				
Avg. Stride Freq. [Hz]	2.5	2.6	2.5	2.6	2.5				
Avg. Stride Length [m]	6.0	7.4	7.2	6.9	6.6				

Ĵ





Report Created: Sun 7 April 2024 14:23 GMT+10

[] Ranking at each section and finish

-:--- No data available at this section

NA No data available



Page 7/8

E

Т

Zoraydah
7
0:10.87 (800m)
67.5 (800m)
Finished

Sunshine Coast Poly Track QLD Professional

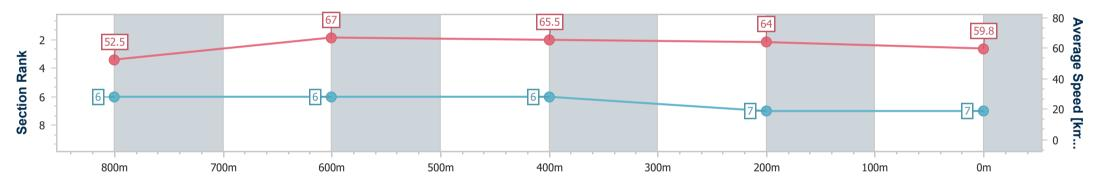
Race 2: BLAKE MACHINERY GROUP BM60 Handicap - 1000m

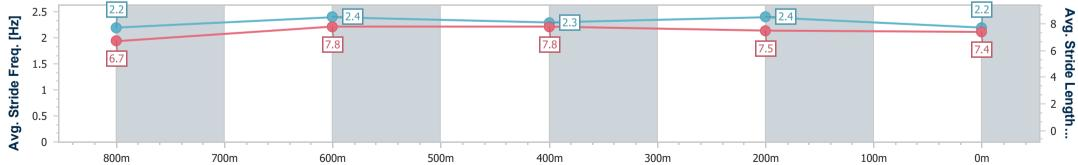


07 April 2024 - 13:38 Track Rating: Synthetic, Weather: Overcast, Rail Position: True

Section	Overall	800m	600m	400m	200m
Section Times	0:59.10 [7] (0:13.77)	0:45.33 [6] (0:10.87)	0:34.46 [6] (0:11.15)	0:23.31 [6] (0:11.28)	0:12.03 [7] (0:12.03)
Average Speed [km/h]	52.5	67.0	65.5	64.0	59.8
Top Speed [km/h]	67.1	67.5	66.2	65.3	61.9
Avg. Dist. to Rail [m]	5.4	2.0	2.1	4.1	4.4
Avg. Stride Freq. [Hz]	2.2	2.4	2.3	2.4	2.2
Avg. Stride Length [m]	6.7	7.8	7.8	7.5	7.4

Ĵ





Report Created: Sun 7 April 2024 14:23 GMT+10

[] Ranking at each section and finish

-:--- No data available at this section

NA No data available



Page 8/8



Sunshine Coast Poly Track QLD Professional Race 3: BRJ ACCOUNTANTS & BUSINESS ADVISORS Two-Years-Old Maiden Handicap - 1000m 07 April 2024 - 14:16



Track Rating: Synthetic, Weather: Overcast, Rail Position: True

Secti Field		5				Overall 0:58.62 (0:13.06)	800m 0:45.56 (0:10.66)	600m 0:34.90 (0:11.20)	400m 0:23.70 (0:11.54)	200m 0:12.16 (0:12.16)		Last 600m 0:34.90	
Rank	TAE	B Horse/Jockey	Barrier	Top Speed [km/h]	Fastest Section						Margin		Distance Travelled [m]
1	7	MISHANI FIRE	7	71.6	0:10.91	0:58.62 [1]	0:45.50 [3]	0:34.59 [3]	0:23.41 [3]	0:12.07 [3]	0:58.62	0:34.59	
		James Orman		Overall	800m	(0:13.12)	(0:10.91)	(0:11.18)	(0:11.34)	(0:12.07)			
2	4	MISHANI HITMAN	4	72.1	0:10.71	0:59.01 [2]	0:45.93 [2]	0:35.22 [2]	0:23.99 [2]	0:12.55 [1]	2.3L	0:35.22	+4
		Samantha Collett		Overall	800m	(0:13.08)	(0:10.71)	(0:11.23)	(0:11.44)	(0:12.55)			
3	12	SCOTTVILLE SCOOTER	12	70.6	0:10.66	0:59.05 [3]	0:45.99 [1]	0:35.33 [1]	0:24.13 [1]	0:12.53 [2]	2.5L	0:35.33	+0
		Jake Bayliss		800m	800m	(0:13.06)	(0:10.66)	(0:11.20)	(0:11.60)	(0:12.53)			
4	1	BEE TWO	1	69.7	0:11.09	0:59.13 [4]	0:45.83 [5]	0:34.74 [5]	0:23.63 [4]	0:12.22 [4]	2.8L	0:34.74	+6
		Ryan Maloney		Overall	800m	(0:13.30)	(0:11.09)	(0:11.11)	(0:11.41)	(0:12.22)			
5	2	CAPTAIN GOOD VIBES	2	69.0	0:11.19	0:59.59 [5]	0:46.34 [4]	0:35.15 [6]	0:23.78 [6]	0:12.31 [5]	5.3L	0:35.15	+6
		Nikita Beriman		Overall	800m	(0:13.25)	(0:11.19)	(0:11.37)	(0:11.47)	(0:12.31)			
6	6	MISHANI HUNTER	6	67.8	0:10.90	0:59.76 [6]	0:45.86 [8]	0:34.96 [7]	0:23.79 [7]	0:12.27 [7]	6.3L	0:34.96	+3
		Jim Byrne		800m	800m	(0:13.90)	(0:10.90)	(0:11.17)	(0:11.52)	(0:12.27)			
7	10	NANA POWER	10	68.6	0:10.81	1:00.06 [7]	0:46.69 [6]	0:35.88 [4]	0:24.51 [5]	0:12.73 [6]	8.1L	0:35.88	+0
		Nathan Thomas		Overall	800m	(0:13.37)	(0:10.81)	(0:11.37)	(0:11.78)	(0:12.73)			
8	11	VALLEY OF OWLS	11	67.0	0:11.27	1:00.66 [8]	0:46.38 [10]	0:34.91 [10]	0:23.41 [10]	0:12.14 [9]	11.6L	0:34.91	+11
		Dale Smith		800m	400m	(0:14.28)	(0:11.47)	(0:11.50)	(0:11.27)	(0:12.14)			
9	5	THE PUBLICAN	5	65.9	0:11.41	1:00.91 [9]	0:46.79 [9]	0:35.38 [9]	0:23.78 [9]	0:12.25 [10]	12.9L	0:35.38	+6
		Georgina Cartwright		800m	800m	(0:14.12)	(0:11.41)	(0:11.60)	(0:11.53)	(0:12.25)			
10	3	KICK AND WIN	3	66.2	0:11.21	1:01.31 [10]	0:47.54 [7]	0:36.33 [8]	0:24.78 [8]	0:12.85 [8]	15.2L	0:36.33	+7
		Minonette Kennedy		800m	800m	(0:13.77)	(0:11.21)	(0:11.55)	(0:11.93)	(0:12.85)			

Scratched: Creativity Miss (#8), Kendyacatchme (#14), Heart And Spirit (#9), Horrible Hank (#13)

Report Created: Sun 7 April 2024 15:12 GMT+10 (Note: Timing is based on position data)

- [] Ranking at each section and finish
- -:--- No data available at this section

NA No data available

SCN Saddle cloth number

DNF Did not finish

DNT Did not track



1	

Horse/Jockey Name	Mishani Fire
Final Rank	1
Fastest Section Time (Section)	0:10.91 (800m)
Top Speed [km/h] (Section)	71.6 (Overall)
Race State	Finished



Sunshine Coast Poly Track QLD Professional Race 3: BRJ ACCOUNTANTS & BUSINESS ADVISORS Two-

Years-Old Maiden Handicap - 1000m 07 April 2024 - 14:16



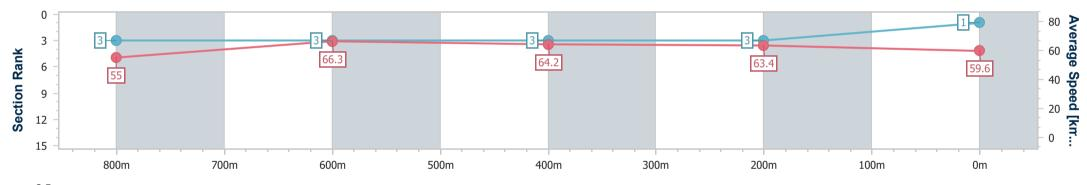
Page 2/11

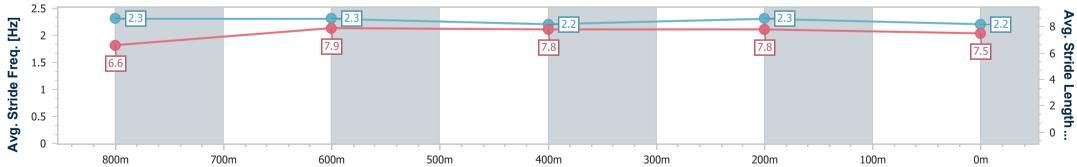
TRIPLESDATA

Track Rating: Synthetic, Weather: Overcast, Rail Position: True

data processed by

Section	Overall	800m	600m	400m	200m				
Section Times	0:58.62 [1] (0:13.12)	0:45.50 [3] (0:10.91)	0:34.59 [3] (0:11.18)	0:23.41 [3] (0:11.34)	0:12.07 [3] (0:12.07)				
Average Speed [km/h]	55.0	66.3	64.2	63.4	59.6				
Top Speed [km/h]	71.6	68.9	65.8	64.8	61.9				
Avg. Dist. to Rail [m]	2.5	1.0	0.7	3.1	4.3				
Avg. Stride Freq. [Hz]	2.3	2.3	2.2	2.3	2.2				
Avg. Stride Length [m]	6.6	7.9	7.8	7.8	7.5				





Report Created: Sun 7 April 2024 15:12 GMT+10

[] Ranking at each section and finish

No data available at this section -0----

Т

Mishani Hitman
2
0:10.71 (800m)
72.1 (Overall)
Finished



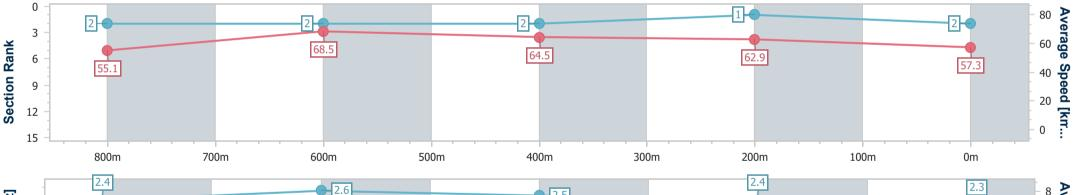
Sunshine Coast Poly Track QLD Professional Race 3: BRJ ACCOUNTANTS & BUSINESS ADVISORS Two-

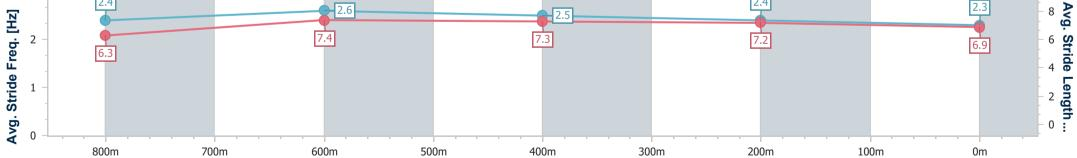
Race 3: BRJ ACCOUNTANTS & BUSINESS ADVISORS Two Years-Old Maiden Handicap - 1000m 07 April 2024 - 14:16



Track Rating: Synthetic, Weather: Overcast, Rail Position: True

Section	Overall	800m	600m	400m	200m
Section Times	0:59.01 [2] (0:13.08)	0:45.93 [2] (0:10.71)	0:35.22 [2] (0:11.23)	0:23.99 [2] (0:11.44)	0:12.55 [1] (0:12.55)
Average Speed [kn	n/h] 55.1	68.5	64.5	62.9	57.3
Top Speed [km/h	n] 72.1	70.9	66.5	64.3	60.9
Avg. Dist. to Rail [m] 9.4	2.5	0.9	2.6	4.0
Avg. Stride Freq. [Hz] 2.4	2.6	2.5	2.4	2.3
Avg. Stride Length	[m] 6.3	7.4	7.3	7.2	6.9





Report Created: Sun 7 April 2024 15:12 GMT+10

[] Ranking at each section and finish

-:--- No data available at this section

NA No data available



Page 3/11

Horse/Jockey Name	Scottville Scooter
Final Rank	3
Fastest Section Time (Section)	0:10.66 (800m)
Top Speed [km/h] (Section)	70.6 (800m)
Race State	Finished



Sunshine Coast Poly Track QLD Professional Race 3: BRJ ACCOUNTANTS & BUSINESS ADVISORS Two-

Years-Old Maiden Handicap - 1000m 07 April 2024 - 14:16



Page 4/11

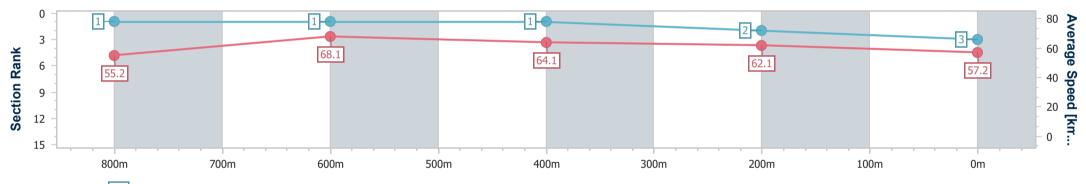
TRIPLESDATA

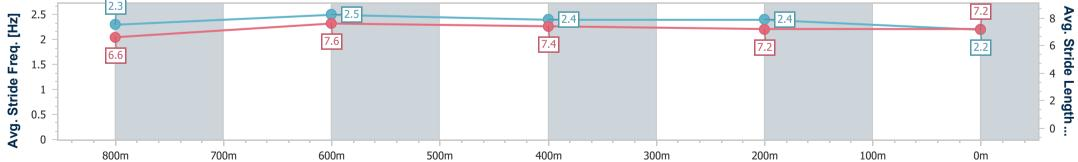
Track Rating: Synthetic, Weather: Overcast, Rail Position: True

data processed by

(71)

Section	Overall	800m	600m	400m	200m				
Section Times	0:59.05 [3] (0:13.06)	0:45.99 [1] (0:10.66)	0:35.33 [1] (0:11.20)	0:24.13 [1] (0:11.60)	0:12.53 [2] (0:12.53)				
Average Speed [km/h]	55.2	68.1	64.1	62.1	57.2				
Top Speed [km/h]	70.5	70.6	66.2	63.8	60.5				
Avg. Dist. to Rail [m]	4.6	1.2	0.4	1.1	2.4				
Avg. Stride Freq. [Hz]	2.3	2.5	2.4	2.4	2.2				
Avg. Stride Length [m]	6.6	7.6	7.4	7.2	7.2				





Report Created: Sun 7 April 2024 15:12 GMT+10

[] Ranking at each section and finish

No data available at this section -0----

Т

Bee Two
4
0:11.09 (800m)
69.7 (Overall)
Finished



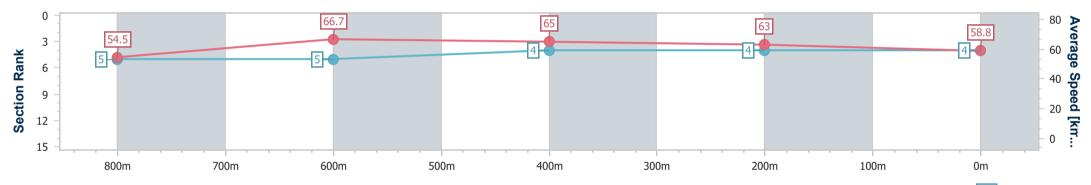
Sunshine Coast Poly Track QLD Professional

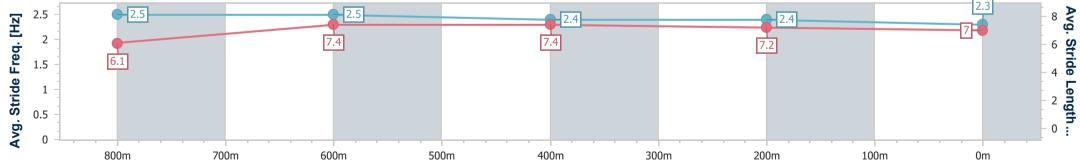
Race 3: BRJ ACCOUNTANTS & BUSINESS ADVISORS Two-Years-Old Maiden Handicap - 1000m 07 April 2024 - 14:16



Track Rating: Synthetic, Weather: Overcast, Rail Position: True

Section	Overall	800m	600m	400m	200m				
Section Times	0:59.13 [4] (0:13.30)	0:45.83 [5] (0:11.09)	0:34.74 [5] (0:11.11)	0:23.63 [4] (0:11.41)	0:12.22 [4] (0:12.22)				
Average Speed [km/h]	54.5	66.7	65.0	63.0	58.8				
Top Speed [km/h]	69.7	69.4	67.4	64.9	61.2				
Avg. Dist. to Rail [m]	6.5	4.0	0.9	2.0	3.8				
Avg. Stride Freq. [Hz]	2.5	2.5	2.4	2.4	2.3				
Avg. Stride Length [m]	6.1	7.4	7.4	7.2	7.0				





Report Created: Sun 7 April 2024 15:12 GMT+10

[] Ranking at each section and finish

-:--- No data available at this section

NA No data available



Page 5/11

1	

Horse/Jockey Name	Captain Good Vibes
Final Rank	5
Fastest Section Time (Section)	0:11.19 (800m)
Top Speed [km/h] (Section)	69.0 (Overall)
Race State	Finished



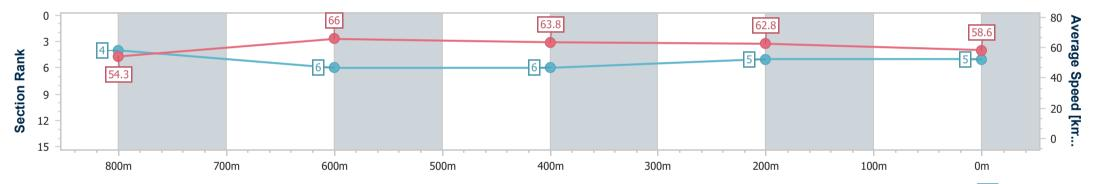
Sunshine Coast Poly Track QLD Professional Race 3: BRJ ACCOUNTANTS & BUSINESS ADVISORS Two-

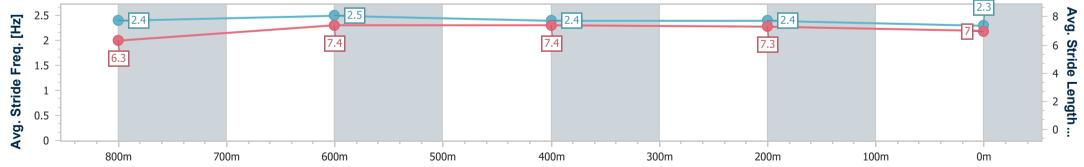
Years-Old Maiden Handicap - 1000m 07 April 2024 - 14:16



Track Rating: Synthetic, Weather: Overcast, Rail Position: True

Section	Overall	800m	600m	400m	200m	
Section Times	0:59.59 [5] (0:13.25)	0:46.34 [4] (0:11.19)	0:35.15 [6] (0:11.37)	0:23.78 [6] (0:11.47)	0:12.31 [5] (0:12.31)	
Average Speed [km/h]	54.3	66.0	63.8	62.8	58.6	
Top Speed [km/h]	69.0	68.9	65.5	64.3	61.0	
Avg. Dist. to Rail [m]	7.4	3.5	0.9	2.5	4.9	
Avg. Stride Freq. [Hz]	2.4	2.5	2.4	2.4	2.3	
Avg. Stride Length [m]	6.3	7.4	7.4	7.3	7.0	





Report Created: Sun 7 April 2024 15:12 GMT+10

[] Ranking at each section and finish

No data available at this section -0----

NA No data available



Page 6/11

1	

Horse/Jockey Name	Mishani Hunter
Final Rank	6
Fastest Section Time (Section)	0:10.90 (800m)
Top Speed [km/h] (Section)	67.8 (800m)
Race State	Finished



Sunshine Coast Poly Track QLD Professional Race 3: BRJ ACCOUNTANTS & BUSINESS ADVISORS Two-

Years-Old Maiden Handicap - 1000m 07 April 2024 - 14:16



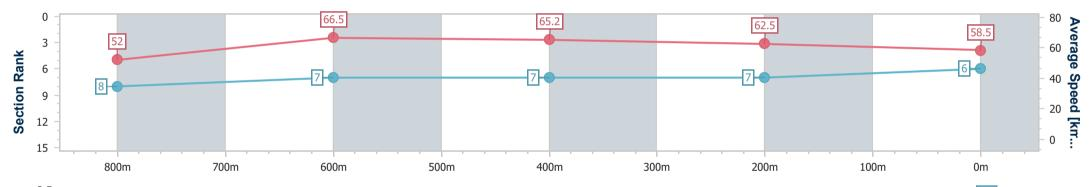
Page 7/11

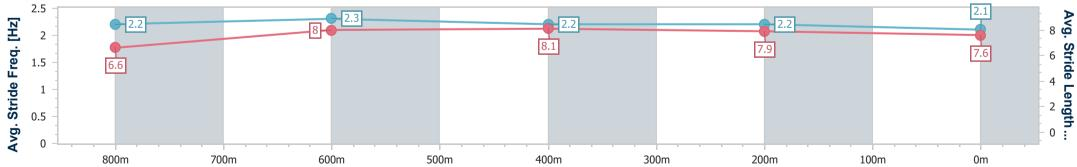
TRIPLESDATA

Track Rating: Synthetic, Weather: Overcast, Rail Position: True

data processed by

Section	Overall	800m	600m	400m	200m				
Section Times	0:59.76 [6] (0:13.90)	0:45.86 [8] (0:10.90)	0:34.96 [7] (0:11.17)	0:23.79 [7] (0:11.52)	0:12.27 [7] (0:12.27)				
Average Speed [km/h]	52.0	66.5	65.2	62.5	58.5				
Top Speed [km/h]	65.6	67.8	66.5	63.8	60.9				
Avg. Dist. to Rail [m]	3.4	1.4	1.5	6.1	6.8				
Avg. Stride Freq. [Hz]	2.2	2.3	2.2	2.2	2.1				
Avg. Stride Length [m]	6.6	8.0	8.1	7.9	7.6				





Report Created: Sun 7 April 2024 15:12 GMT+10

[] Ranking at each section and finish

No data available at this section -0----

Т

Horse/Jockey Name	Nana Power
Final Rank	7
Fastest Section Time (Section)	0:10.81 (800m)
Top Speed [km/h] (Section)	68.6 (Overall)
Race State	Finished



Sunshine Coast Poly Track QLD Professional

Race 3: BRJ ACCOUNTANTS & BUSINESS ADVISORS Two-Years-Old Maiden Handicap - 1000m 07 April 2024 - 14:16



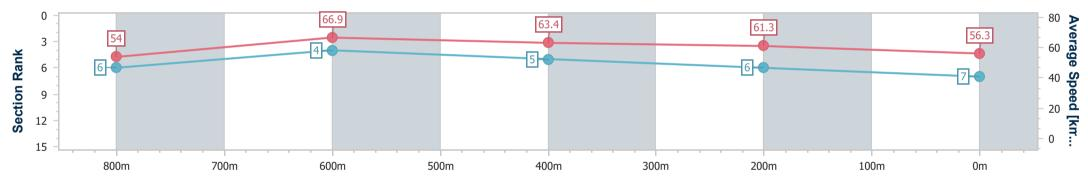
Page 8/11

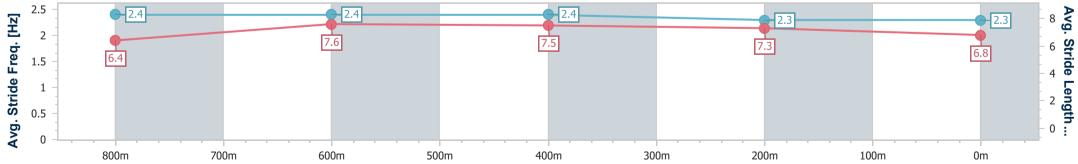
TRIPLESDATA

Track Rating: Synthetic, Weather: Overcast, Rail Position: True

data processed by

Section	Overall	800m	600m	400m	200m
Section Times	1:00.06 [7] (0:13.37)	0:46.69 [6] (0:10.81)	0:35.88 [4] (0:11.37)	0:24.51 [5] (0:11.78)	0:12.73 [6] (0:12.73)
Average Speed [km/h]	54.0	66.9	63.4	61.3	56.3
Top Speed [km/h]	68.6	68.5	65.3	62.4	59.5
Avg. Dist. to Rail [m]	4.1	0.9	0.5	2.5	3.5
Avg. Stride Freq. [Hz]	2.4	2.4	2.4	2.3	2.3
Avg. Stride Length [m]	6.4	7.6	7.5	7.3	6.8





Report Created: Sun 7 April 2024 15:12 GMT+10

[] Ranking at each section and finish

-:--- No data available at this section

Horse/Jockey Name	Valley Of Owls
Final Rank	8
Fastest Section Time (Section)	0:11.27 (400m)
Top Speed [km/h] (Section)	67.0 (800m)
Race State	Finished



Sunshine Coast Poly Track QLD Professional

Race 3: BRJ ACCOUNTANTS & BUSINESS ADVISORS Two-Years-Old Maiden Handicap - 1000m 07 April 2024 - 14:16



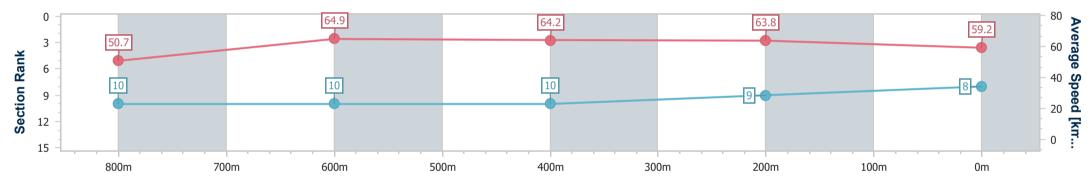
Page 9/11

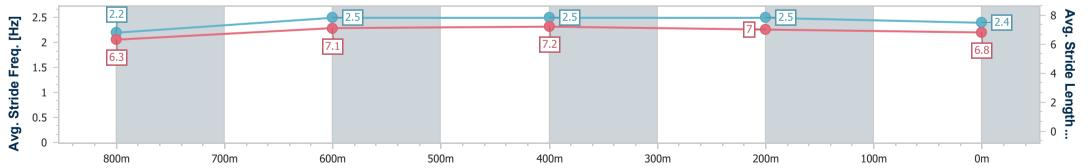
TRIPLESDATA

data processed by

Track Rating: Synthetic, Weather: Overcast, Rail Position: True

	Section	Overall	800m	600m	400m	200m
	Section Times	1:00.66 [8] (0:14.28)	0:46.38 [10] (0:11.47)	0:34.91 [10] (0:11.50)	0:23.41 [10] (0:11.27)	0:12.14 [9] (0:12.14)
-	Average Speed [km/h]	50.7	64.9	64.2	63.8	59.2
	Top Speed [km/h]	66.6	67.0	64.8	64.7	62.6
	Avg. Dist. to Rail [m]	7.8	5.2	3.1	4.1	5.1
	Avg. Stride Freq. [Hz]	2.2	2.5	2.5	2.5	2.4
4	vg. Stride Length [m]	6.3	7.1	7.2	7.0	6.8





Report Created: Sun 7 April 2024 15:12 GMT+10

[] Ranking at each section and finish

No data available at this section -0----

Horse/Jockey Name	The Publican				
Final Rank	9				
Fastest Section Time (Section)	0:11.41 (800m)				
Top Speed [km/h] (Section)	65.9 (800m)				
Race State	Finished				



Sunshine Coast Poly Track QLD Professional

Race 3: BRJ ACCOUNTANTS & BUSINESS ADVISORS Two-Years-Old Maiden Handicap - 1000m 07 April 2024 - 14:16



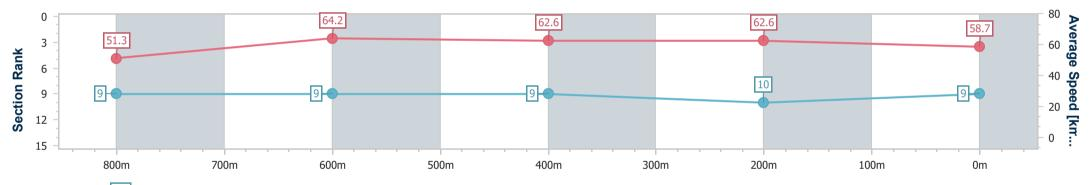
Page 10/11

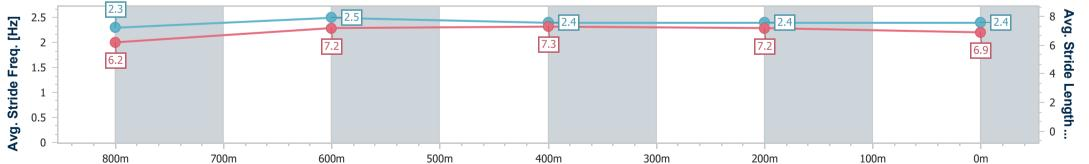
TRIPLESDATA

Track Rating: Synthetic, Weather: Overcast, Rail Position: True

data processed by

Section	Overall	800m	600m	400m	200m
Section Times	1:00.91 [9] (0:14.12)	0:46.79 [9] (0:11.41)	0:35.38 [9] (0:11.60)	0:23.78 [9] (0:11.53)	0:12.25 [10] (0:12.25)
Average Speed [km/h]	51.3	64.2	62.6	62.6	58.7
Top Speed [km/h]	64.4	65.9	65.8	63.3	61.3
Avg. Dist. to Rail [m]	7.4	2.7	1.3	2.3	3.2
Avg. Stride Freq. [Hz]	2.3	2.5	2.4	2.4	2.4
Avg. Stride Length [m]	6.2	7.2	7.3	7.2	6.9





Report Created: Sun 7 April 2024 15:12 GMT+10

[] Ranking at each section and finish

No data available at this section -0----

Kick And Win
10
0:11.21 (800m)
66.2 (800m)
Finished



Sunshine Coast Poly Track QLD Professional Race 3: BRJ ACCOUNTANTS & BUSINESS ADVISORS Two-

Race 3: BRJ ACCOUNTANTS & BUSINESS ADVISORS Two Years-Old Maiden Handicap - 1000m 07 April 2024 - 14:16



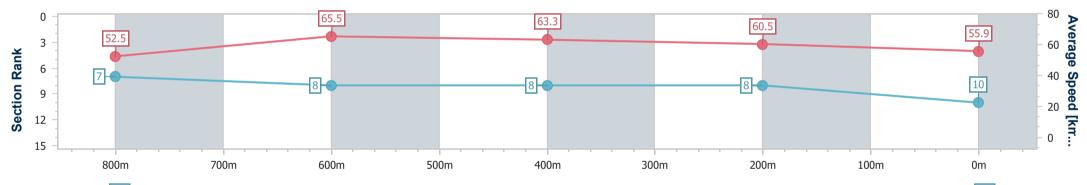
Page 11/11

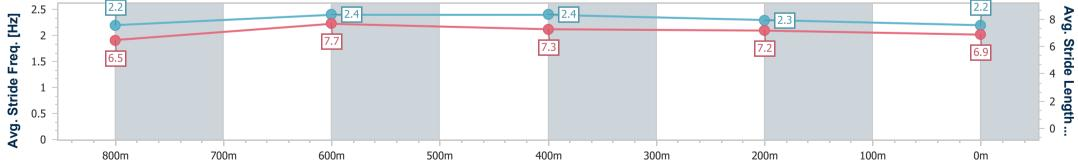
TRIPLESDATA

Track Rating: Synthetic, Weather: Overcast, Rail Position: True

data processed by

Section	Overall	800m	600m	400m	200m
Section Times	1:01.31 [10] (0:13.77)	0:47.54 [7] (0:11.21)	0:36.33 [8] (0:11.55)	0:24.78 [8] (0:11.93)	0:12.85 [8] (0:12.85)
Average Speed [km/h]	52.5	65.5	63.3	60.5	55.9
Top Speed [km/h]	66.0	66.2	65.5	61.9	58.5
Avg. Dist. to Rail [m]	5.9	3.0	2.3	3.6	4.0
Avg. Stride Freq. [Hz]	2.2	2.4	2.4	2.3	2.2
Avg. Stride Length [m]	6.5	7.7	7.3	7.2	6.9





Report Created: Sun 7 April 2024 15:12 GMT+10

[] Ranking at each section and finish

-:--- No data available at this section



Sunshine Coast Poly Track QLD Professional Race 4: KOOK DIGITAL MARKETING CLASS QTIS Three-Years-Old Maiden Plate - 1100m 07 April 2024 - 15:11



Track Rating: Synthetic, Weather: Overcast, Rail Position: True

Secti Field	on Times	;				Overall 1:04.97 (0:07.99)	1000m 0:56.98 (0:10.77)	800m 0:46.21 (0:11.26)	600m 0:34.95 (0:11.42)	400m 0:23.53 (0:11.50)	200m 0:12.03 (0:12.03)		Last 600m 0:34.95	
Rank	TAE	Horse/Jockey	Barrier	Top Speed [km/h]	Fastest Section							Margin		Distance Travelled [m]
1	11	SUNSHINE HIGHWAY	11	67.2	0:08.29	1:04.97 [1]	0:56.68 [6]	0:45.65 [7]	0:34.30 [6]	0:23.03 [4]	0:11.79 [3]	1:04.97	0:34.30	
		Nikita Beriman		1000m	Overall	(0:08.29)	(0:11.03)	(0:11.35)	(0:11.27)	(0:11.24)	(0:11.79)			
2	1	CAPITAL CHASE	1	68.7	0:07.99	1:05.36 [2]	0:57.37 [1]	0:46.57 [2]	0:35.30 [2]	0:23.85 [2]	0:12.42 [1]	2.3L	0:35.30	+3
		Bailey Wheeler		1000m	Overall	(0:07.99)	(0:10.80)	(0:11.27)	(0:11.45)	(0:11.43)	(0:12.42)			
3	8	MODISTE	8	66.4	0:08.40	1:05.61 [3]	0:57.21 [8]	0:45.90 [10]	0:34.60 [9]	0:23.17 [8]	0:11.90 [5]	3.6L	0:34.60	+8
		Emily Lang		600m	Overall	(0:08.40)	(0:11.31)	(0:11.30)	(0:11.43)	(0:11.27)	(0:11.90)			
4	7	MISSILE ONE	7	68.9	0:08.02	1:05.62 [4]	0:57.60 [2]	0:46.86 [1]	0:35.60 [1]	0:24.18 [1]	0:12.62 [2]	3.7L	0:35.60	+0
		Robbie Dolan		1000m	Overall	(0:08.02)	(0:10.74)	(0:11.26)	(0:11.42)	(0:11.56)	(0:12.62)			
5	3	LORD DANILO	3	66.2	0:08.53	1:06.25 [5]	0:57.72 [10]	0:46.64 [9]	0:35.05 [10]	0:23.64 [10]	0:12.25 [8]	7.2L	0:35.05	+3
		Mark Du Plessis		1000m	Overall	(0:08.53)	(0:11.08)	(0:11.59)	(0:11.41)	(0:11.39)	(0:12.25)			
6	10	SEXY LEXY	10	68.1	0:08.44	1:06.54 [6]	0:58.10 [9]	0:47.09 [8]	0:35.67 [8]	0:24.29 [6]	0:12.54 [7]	8.7L	0:35.67	+3
		Melea Castle		800m	Overall	(0:08.44)	(0:11.01)	(0:11.42)	(0:11.38)	(0:11.75)	(0:12.54)			
7	9	OUR BLING	9	68.5	0:08.26	1:06.54 [7]	0:58.28 [5]	0:47.43 [5]	0:36.14 [4]	0:24.60 [3]	0:12.84 [4]	8.8L	0:36.14	+4
		Damien Thornton		1000m	Overall	(0:08.26)	(0:10.85)	(0:11.29)	(0:11.54)	(0:11.76)	(0:12.84)			
8	6	MISHANI TEMPTATION	6	67.8	0:08.04	1:06.85 [8]	0:58.81 [3]	0:47.84 [3]	0:36.51 [3]	0:24.84 [5]	0:12.90 [6]	10.6L	0:36.51	+1
		Tahlia Fenlon		1000m	Overall	(0:08.04)	(0:10.97)	(0:11.33)	(0:11.67)	(0:11.94)	(0:12.90)			
9	5	ENTERPRISE PINK	5	65.8	0:08.31	1:07.13 [9]	0:58.82 [7]	0:47.85 [6]	0:36.26 [7]	0:24.61 [9]	0:12.76 [9]	12.1L	0:36.26	-1
		Angela Jones		1000m	Overall	(0:08.31)	(0:10.97)	(0:11.59)	(0:11.65)	(0:11.85)	(0:12.76)			
10	4	SEEYOU LATER	4	67.8	0:08.21	1:08.76 [10]	1:00.55 [4]	0:49.69 [4]	0:38.31 [5]	0:26.34 [7]	0:13.99 [10]	21.6L	0:38.31	+7
		Samantha Collett		1000m	Overall	(0:08.21)	(0:10.86)	(0:11.38)	(0:11.97)	(0:12.35)	(0:13.99)			

Scratched: Tornado Torque (#12), Hank The Hustler (#2)

Report Created: Sun 7 April 2024 15:36 GMT+10 (Note: Timing is based on position data)

- [] Ranking at each section and finish
- -:--- No data available at this section

NA No data available

SCN Saddle cloth number

DNF Did not finish

DNT Did not track



Page 1/11

Sunshine Highway
1
0:08.29 (Overall)
67.2 (1000m)
Finished

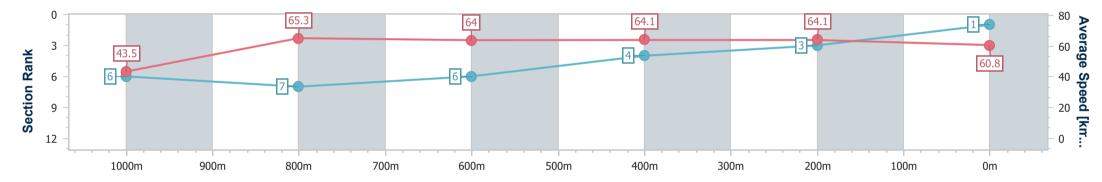


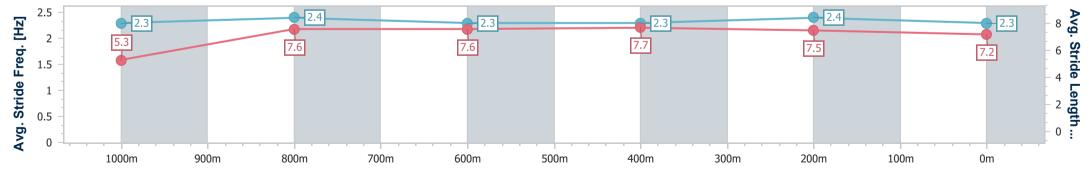
Race 4: KOOK DIGITAL MARKETING CLASS QTIS Three-Years-Old Maiden Plate - 1100m 07 April 2024 - 15:11



Track Rating: Synthetic, Weather: Overcast, Rail Position: True

Section	Overall	1000m	800m	600m	400m	200m				
Section Times	1:04.97 [1] (0:08.29)	0:56.68 [6] (0:11.03)	0:45.65 [7] (0:11.35)	0:34.30 [6] (0:11.27)	0:23.03 [4] (0:11.24)	0:11.79 [3] (0:11.79)				
Average Speed [km/h]	43.5	65.3	64.0	64.1	64.1	60.8				
Top Speed [km/h]	61.6	67.2	66.4	65.1	65.1	63.1				
Avg. Dist. to Rail [m]	9.8	4.0	1.4	0.4	2.9	3.4				
Avg. Stride Freq. [Hz]	2.3	2.4	2.3	2.3	2.4	2.3				
Avg. Stride Length [m]	5.3	7.6	7.6	7.7	7.5	7.2				





Report Created: Sun 7 April 2024 15:36 GMT+10

[] Ranking at each section and finish

-:--- No data available at this section

NA No data available



Page 2/11

E

Т

Horse/Jockey Name	Capital Chase
Final Rank	2
Fastest Section Time (Section)	0:07.99 (Overall)
Fop Speed [km/h] (Section)	68.7 (1000m)
Race State	Finished

Sunshine Coast Poly Track QLD Professional

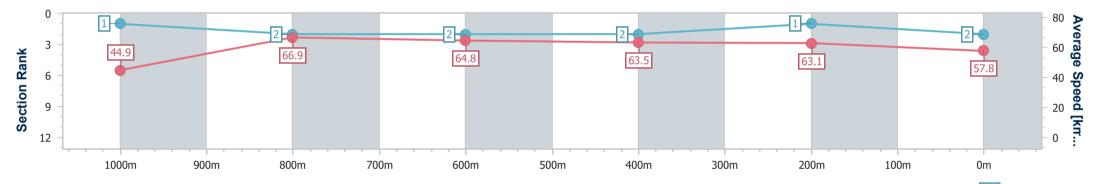
Race 4: KOOK DIGITAL MARKETING CLASS QTIS Three-Years-Old Maiden Plate - 1100m 07 April 2024 - 15:11

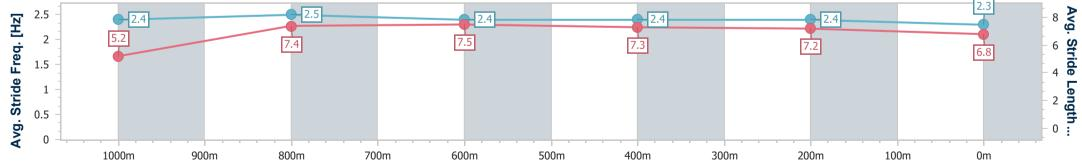


Track Rating: Synthetic, Weather: Overcast, Rail Position: True

Section	Overall	1000m	800m	600m	400m	200m				
Section Times	1:05.36 [2] (0:07.99)	0:57.37 [1] (0:10.80)	0:46.57 [2] (0:11.27)	0:35.30 [2] (0:11.45)	0:23.85 [2] (0:11.43)	0:12.42 [1] (0:12.42)				
Average Speed [km/h]	44.9	66.9	64.8	63.5	63.1	57.8				
Top Speed [km/h]	65.5	68.7	66.2	64.4	63.7	60.7				
Avg. Dist. to Rail [m]	6.7	4.3	2.4	1.5	1.7	1.6				
Avg. Stride Freq. [Hz]	2.4	2.5	2.4	2.4	2.4	2.3				
Avg. Stride Length [m]	5.2	7.4	7.5	7.3	7.2	6.8				

RACING





Report Created: Sun 7 April 2024 15:36 GMT+10

[] Ranking at each section and finish

-:--- No data available at this section

NA No data available



Page 3/11

Horse/Jockey Name	Modiste
Final Rank	3
Fastest Section Time (Section)	0:08.40 (Overall)
Top Speed [km/h] (Section)	66.4 (600m)
Race State	Finished

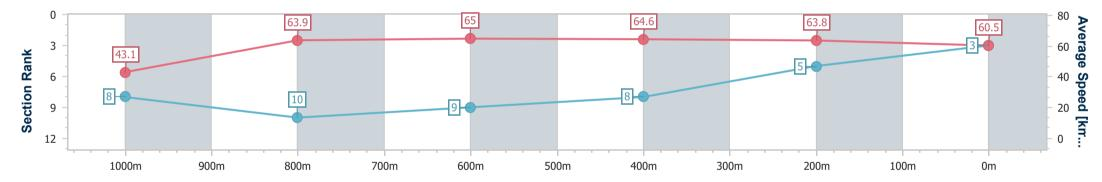
Sunshine Coast Poly Track QLD Professional

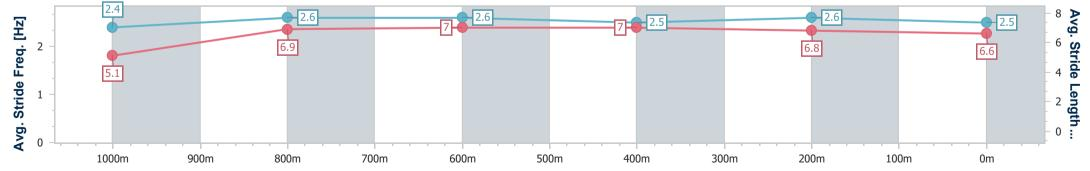
Race 4: KOOK DIGITAL MARKETING CLASS QTIS Three-Years-Old Maiden Plate - 1100m 07 April 2024 - 15:11



Track Rating: Synthetic, Weather: Overcast, Rail Position: True

Section	Overall	1000m	800m	600m	400m	200m			
Section Times	1:05.61 [3] (0:08.40)	0:57.21 [8] (0:11.31)	0:45.90 [10] (0:11.30)	0:34.60 [9] (0:11.43)	0:23.17 [8] (0:11.27)	0:11.90 [5] (0:11.90)			
Average Speed [km/h]	43.1	63.9	65.0	64.6	63.8	60.5			
Top Speed [km/h]	61.8	64.9	66.3	66.4	64.9	63.5			
Avg. Dist. to Rail [m]	11.3	5.1	3.2	3.5	6.5	7.4			
Avg. Stride Freq. [Hz]	2.4	2.6	2.6	2.5	2.6	2.5			
Avg. Stride Length [m]	5.1	6.9	7.0	7.0	6.8	6.6			





Report Created: Sun 7 April 2024 15:36 GMT+10

[] Ranking at each section and finish

No data available at this section -0----

NA No data available



Page 4/11

Missile One
4
0:08.02 (Overall)
68.9 (1000m)
Finished

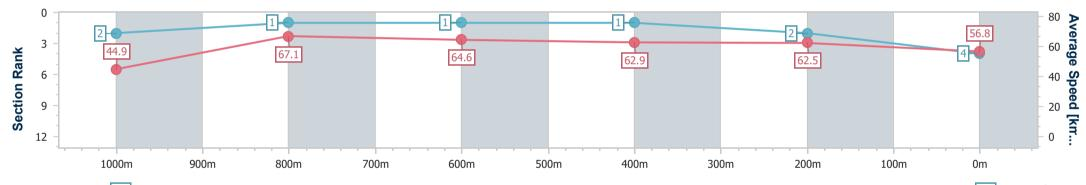
Race 4: KOOK DIGITAL MARKETING CLASS QTIS Three-Years-Old Maiden Plate - 1100m 07 April 2024 - 15:11

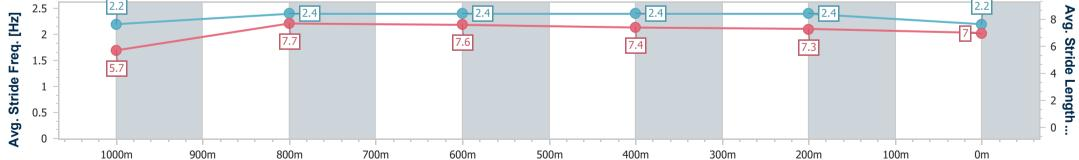


Track Rating: Synthetic, Weather: Overcast, Rail Position: True

Section	Overall	1000m	800m	600m	400m	200m				
Section Times	1:05.62 [4] (0:08.02)	0:57.60 [2] (0:10.74)	0:46.86 [1] (0:11.26)	0:35.60 [1] (0:11.42)	0:24.18 [1] (0:11.56)	0:12.62 [2] (0:12.62)				
Average Speed [km/h]	44.9	67.1	64.6	62.9	62.5	56.8				
Top Speed [km/h]	64.0	68.9	65.5	64.4	64.3	60.4				
Avg. Dist. to Rail [m]	4.7	1.4	1.1	0.5	1.4	1.3				
Avg. Stride Freq. [Hz]	2.2	2.4	2.4	2.4	2.4	2.2				
Avg. Stride Length [m]	5.7	7.7	7.6	7.4	7.3	7.0				

RACING





Report Created: Sun 7 April 2024 15:36 GMT+10

[] Ranking at each section and finish

-:--- No data available at this section

NA No data available



Page 5/11

Horse/Jockey Name	Lord Danilo
Final Rank	5
Fastest Section Time (Section)	0:08.53 (Overall)
Top Speed [km/h] (Section)	66.2 (1000m)
Race State	Finished

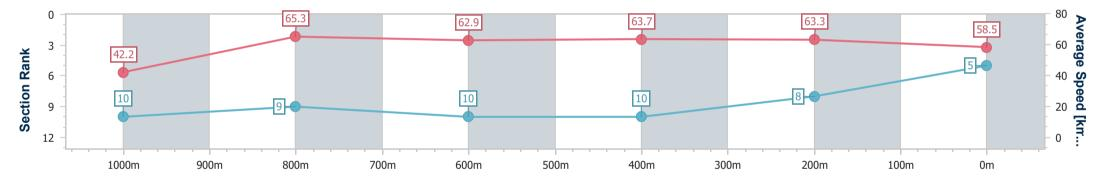
Sunshine Coast Poly Track QLD Professional

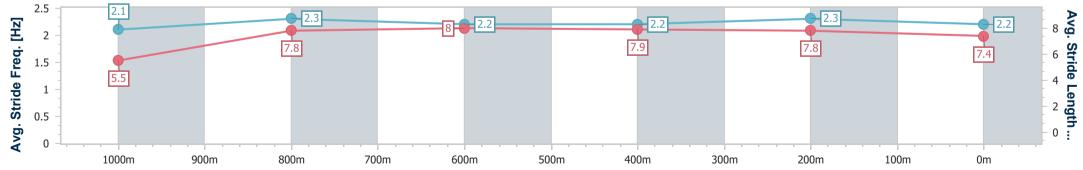
Race 4: KOOK DIGITAL MARKETING CLASS QTIS Three-Years-Old Maiden Plate - 1100m 07 April 2024 - 15:11



Track Rating: Synthetic, Weather: Overcast, Rail Position: True

Section	Overall	1000m	800m	600m	400m	200m
Section Times	1:06.25 [5] (0:08.53)	0:57.72 [10] (0:11.08)	0:46.64 [9] (0:11.59)	0:35.05 [10] (0:11.41)	0:23.64 [10] (0:11.39)	0:12.25 [8] (0:12.25)
Average Speed [km/h]	42.2	65.3	62.9	63.7	63.3	58.5
Top Speed [km/h]	63.0	66.2	64.3	64.6	64.0	60.4
Avg. Dist. to Rail [m]	4.7	2.5	2.1	1.4	1.1	0.6
Avg. Stride Freq. [Hz]	2.1	2.3	2.2	2.2	2.3	2.2
Avg. Stride Length [m]	5.5	7.8	8.0	7.9	7.8	7.4





Report Created: Sun 7 April 2024 15:36 GMT+10

[] Ranking at each section and finish

No data available at this section -0----

NA No data available



Page 6/11

Horse/Jockey Name	Sexy Lexy
Final Rank	6
Fastest Section Time (Section)	0:08.44 (Overall)
Top Speed [km/h] (Section)	68.1 (800m)
Race State	Finished

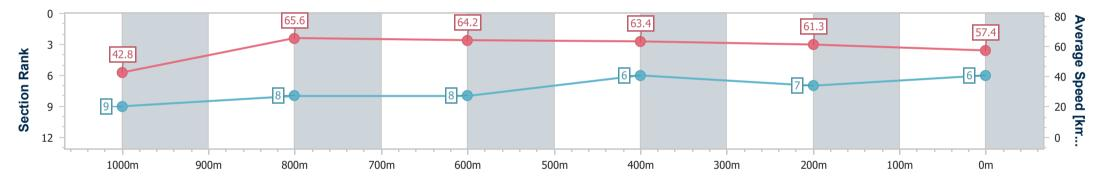
Sunshine Coast Poly Track QLD Professional

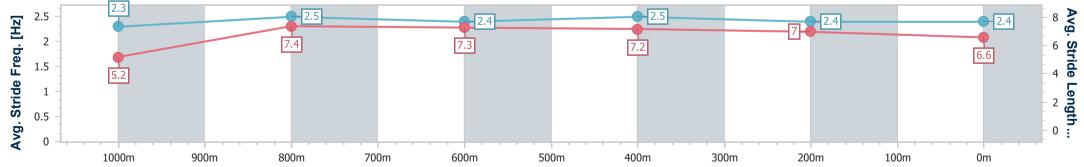
Race 4: KOOK DIGITAL MARKETING CLASS QTIS Three-Years-Old Maiden Plate - 1100m 07 April 2024 - 15:11



Track Rating: Synthetic, Weather: Overcast, Rail Position: True

Section	Overall	1000m	800m	600m	400m	200m				
Section Times	1:06.54 [6] (0:08.44)	0:58.10 [9] (0:11.01)	0:47.09 [8] (0:11.42)	0:35.67 [8] (0:11.38)	0:24.29 [6] (0:11.75)	0:12.54 [7] (0:12.54)				
Average Speed [km/h]	42.8	65.6	64.2	63.4	61.3	57.4				
Top Speed [km/h]	61.2	68.1	68.1	64.4	62.4	60.0				
Avg. Dist. to Rail [m]	8.6	4.3	3.2	0.7	2.8	3.2				
Avg. Stride Freq. [Hz]	2.3	2.5	2.4	2.5	2.4	2.4				
Avg. Stride Length [m]	5.2	7.4	7.3	7.2	7.0	6.6				





Report Created: Sun 7 April 2024 15:36 GMT+10

[] Ranking at each section and finish

No data available at this section -0----

NA No data available



Page 7/11

E

Т

Horse/Jockey Name	Our Bling
Final Rank	7
Fastest Section Time (Section)	0:08.26 (Overall)
Fop Speed [km/h] (Section)	68.5 (1000m)
Race State	Finished

Sunshine Coast Poly Track QLD Professional

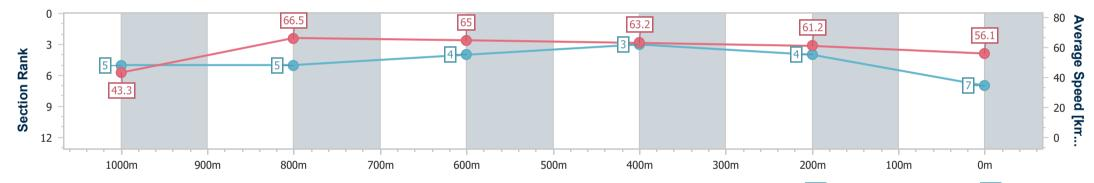
Race 4: KOOK DIGITAL MARKETING CLASS QTIS Three-Years-Old Maiden Plate - 1100m 07 April 2024 - 15:11

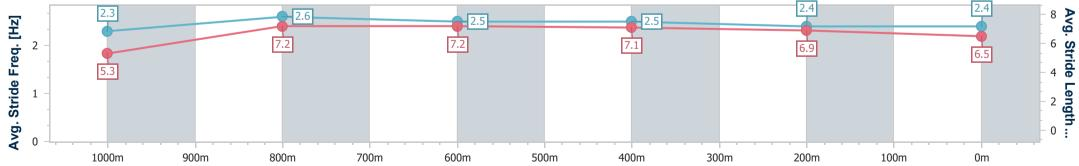


Track Rating: Synthetic, Weather: Overcast, Rail Position: True

Section	Overall	1000m	800m	600m	400m	200m				
Section Times	1:06.54 [7] (0:08.26)	0:58.28 [5] (0:10.85)	0:47.43 [5] (0:11.29)	0:36.14 [4] (0:11.54)	0:24.60 [3] (0:11.76)	0:12.84 [4] (0:12.84)				
Average Speed [km/h]	43.3	66.5	65.0	63.2	61.2	56.1				
Top Speed [km/h]	61.6	68.5	66.7	64.6	63.3	59.3				
Avg. Dist. to Rail [m]	2.9	2.1	2.6	2.0	2.6	3.0				
Avg. Stride Freq. [Hz]	2.3	2.6	2.5	2.5	2.4	2.4				
Avg. Stride Length [m]	5.3	7.2	7.2	7.1	6.9	6.5				

RACING





Report Created: Sun 7 April 2024 15:36 GMT+10

[] Ranking at each section and finish

-:--- No data available at this section

NA No data available



Page 8/11

E

Т

lorse/Jockey Name	Mishani Temptation
Final Rank	8
Fastest Section Time (Section)	0:08.04 (Overall)
[op Speed [km/h] (Section)	67.8 (1000m)
Race State	Finished

Sunshine Coast Poly Track QLD Professional

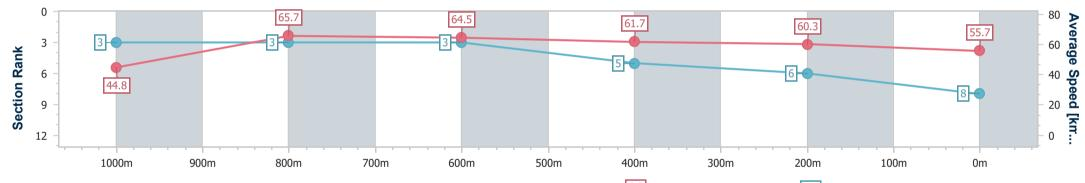
Race 4: KOOK DIGITAL MARKETING CLASS QTIS Three-Years-Old Maiden Plate - 1100m 07 April 2024 - 15:11

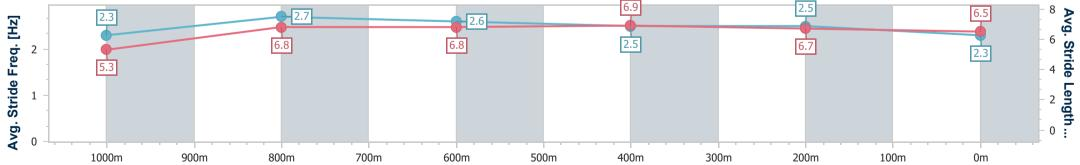


Track Rating: Synthetic, Weather: Overcast, Rail Position: True

Section	Overall	1000m	800m	600m	400m	200m			
Section Times	1:06.85 [8] (0:08.04)	0:58.81 [3] (0:10.97)	0:47.84 [3] (0:11.33)	0:36.51 [3] (0:11.67)	0:24.84 [5] (0:11.94)	0:12.90 [6] (0:12.90)			
Average Speed [km/h]	44.8	65.7	64.5	61.7	60.3	55.7			
Top Speed [km/h]	61.5	67.8	67.7	63.4	61.3	59.9			
Avg. Dist. to Rail [m]	8.7	4.3	2.1	0.5	0.3	1.1			
Avg. Stride Freq. [Hz]	2.3	2.7	2.6	2.5	2.5	2.3			
Avg. Stride Length [m]	5.3	6.8	6.8	6.9	6.7	6.5			

RACING





Report Created: Sun 7 April 2024 15:36 GMT+10

[] Ranking at each section and finish

-:--- No data available at this section

NA No data available



Page 9/11

Horse/Jockey Name	Enterprise Pink
Final Rank	9
Fastest Section Time (Section)	0:08.31 (Overall)
Top Speed [km/h] (Section)	65.8 (1000m)
Race State	Finished

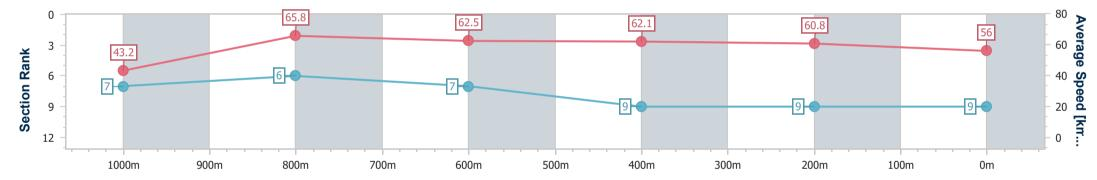
Sunshine Coast Poly Track QLD Professional

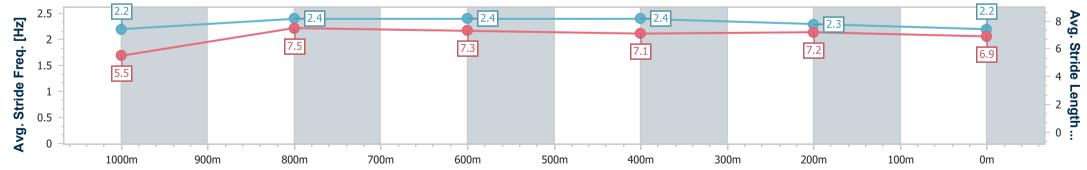
Race 4: KOOK DIGITAL MARKETING CLASS QTIS Three-Years-Old Maiden Plate - 1100m 07 April 2024 - 15:11



Track Rating: Synthetic, Weather: Overcast, Rail Position: True

Section	Overall	1000m	800m	600m	400m	200m			
Section Times	1:07.13 [9] (0:08.31)	0:58.82 [7] (0:10.97)	0:47.85 [6] (0:11.59)	0:36.26 [7] (0:11.65)	0:24.61 [9] (0:11.85)	0:12.76 [9] (0:12.76)			
Average Speed [km/h]	43.2	65.8	62.5	62.1	60.8	56.0			
Top Speed [km/h]	63.2	65.8	65.3	62.8	62.6	59.0			
Avg. Dist. to Rail [m]	6.9	3.4	0.9	0.4	0.4	0.3			
Avg. Stride Freq. [Hz]	2.2	2.4	2.4	2.4	2.3	2.2			
Avg. Stride Length [m]	5.5	7.5	7.3	7.1	7.2	6.9			





Report Created: Sun 7 April 2024 15:36 GMT+10

[] Ranking at each section and finish

No data available at this section -0----

NA No data available



Page 10/11

Horse/Jockey Name	Seeyou Later
Final Rank	10
Fastest Section Time (Section)	0:08.21 (Overall)
Top Speed [km/h] (Section)	67.8 (1000m)
Race State	Finished

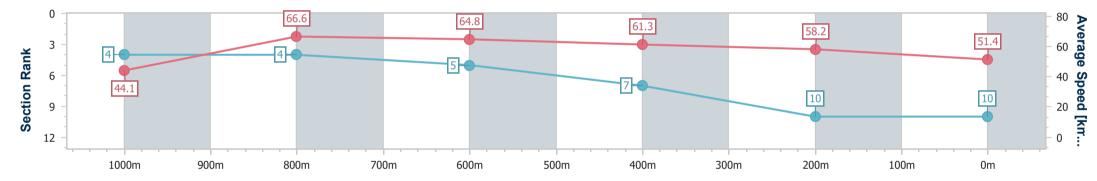
Sunshine Coast Poly Track QLD Professional

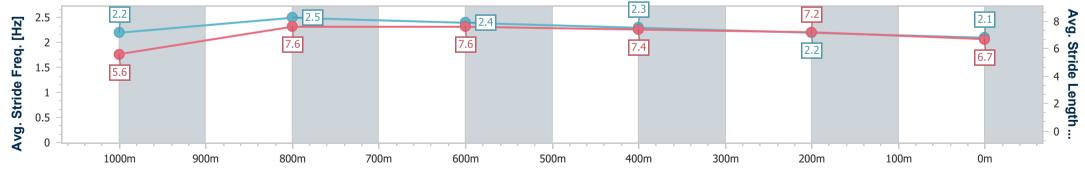
Race 4: KOOK DIGITAL MARKETING CLASS QTIS Three-Years-Old Maiden Plate - 1100m 07 April 2024 - 15:11



Track Rating: Synthetic, Weather: Overcast, Rail Position: True

	Section	Overall	1000m	800m	600m	400m	200m			
	Section Times	1:08.76 [10] (0:08.21)	1:00.55 [4] (0:10.86)	0:49.69 [4] (0:11.38)	0:38.31 [5] (0:11.97)	0:26.34 [7] (0:12.35)	0:13.99 [10] (0:13.99)			
4	Average Speed [km/h]	44.1	66.6	64.8	61.3	58.2	51.4			
	Top Speed [km/h]	64.3	67.8	67.0	63.5	60.8	55.7			
	Avg. Dist. to Rail [m]	12.8	6.6	3.8	2.6	7.2	7.7			
	Avg. Stride Freq. [Hz]	2.2	2.5	2.4	2.3	2.2	2.1			
	vg. Stride Length [m]	5.6	7.6	7.6	7.4	7.2	6.7			





Report Created: Sun 7 April 2024 15:36 GMT+10

[] Ranking at each section and finish

No data available at this section -0----

NA No data available



Page 11/11



Sunshine Coast Poly Track QLD Professional Race 5: MCGARRY EQUINE VETERINARY SERVICES Class 1 Handicap -1100m 07 April 2024 - 15:34



Track Rating: Synthetic, Weather: Overcast, Rail Position: True

Section Field		s				Overall 1:04.75 (0:08.00)	1000m 0:56.75 (0:10.87)	800m 0:45.88 (0:11.13)	600m 0:34.75 (0:11.41)	400m 0:23.34 (0:11.36)	200m 0:11.98 (0:11.98)		Last 600m 0:34.75	
Rank	TAI	B Horse/Jockey	Barrier	Top Speed [km/h]	Fastest Section							Margin		Distance Travelled [m]
1	1	CARDONE	1	67.3	0:08.00	1:04.75 [1]	0:56.75 [1]	0:45.88 [1]	0:34.75 [1]	0:23.34 [1]	0:11.98 [1]	1:04.75	0:34.75	
		Jim Byrne		1000m	Overall	(0:08.00)	(0:10.87)	(0:11.13)	(0:11.41)	(0:11.36)	(0:11.98)			
2	9	DEAL AN ACE	9	66.0	0:08.30	1:05.08 [2]	0:56.78 [4]	0:45.68 [6]	0:34.31 [6]	0:23.10 [5]	0:11.87 [3]	1.8L	0:34.31	-7
		Robbie Dolan		1000m	Overall	(0:08.30)	(0:11.10)	(0:11.37)	(0:11.21)	(0:11.23)	(0:11.87)			
3	2	GALACTIC LEGEND	2	66.2	0:08.03	1:05.14 [3]	0:57.11 [2]	0:45.90 [5]	0:34.70 [4]	0:23.37 [3]	0:12.00 [2]	2L	0:34.70	-3
		Bailey Wheeler		1000m	Overall	(0:08.03)	(0:11.21)	(0:11.20)	(0:11.33)	(0:11.37)	(0:12.00)			
4	11	CLAUDIUS	11	68.0	0:08.34	1:05.97 [4]	0:57.63 [6]	0:46.76 [4]	0:35.53 [3]	0:24.01 [4]	0:12.38 [5]	6.8L	0:35.53	+1
		Nathan Thomas		1000m	Overall	(0:08.34)	(0:10.87)	(0:11.23)	(0:11.52)	(0:11.63)	(0:12.38)			
5	5	ALLOCATE	5	67.5	0:08.09	1:05.99 [5]	0:57.90 [3]	0:47.03 [2]	0:35.84 [2]	0:24.31 [2]	0:12.60 [4]	6.9L	0:35.84	+3
		Dale Smith		1000m	Overall	(0:08.09)	(0:10.87)	(0:11.19)	(0:11.53)	(0:11.71)	(0:12.60)			
6	6	CICCONE	6	68.4	0:08.33	1:07.45 [6]	0:59.12 [5]	0:48.25 [3]	0:36.94 [5]	0:25.15 [6]	0:13.18 [6]	15.4L	0:36.94	+3
		Samantha Collett		1000m	Overall	(0:08.33)	(0:10.87)	(0:11.31)	(0:11.79)	(0:11.97)	(0:13.18)			

Scratched: Dayu (#3), Torque About Magic (#8), Torre Egger (#10), Storm Force Ten (#4), Zoraydah (#7)

Report Created: Sun 7 April 2024 16:26 GMT+10 (Note: Timing is based on position data)

[] Ranking at each section and finish

-:--- No data available at this section

NA No data available

SCN Saddle cloth number DNF Did not finish

DNT Did not track

Page 1/7

Cardone
1
0:08.00 (Overall)
67.3 (1000m)
Finished

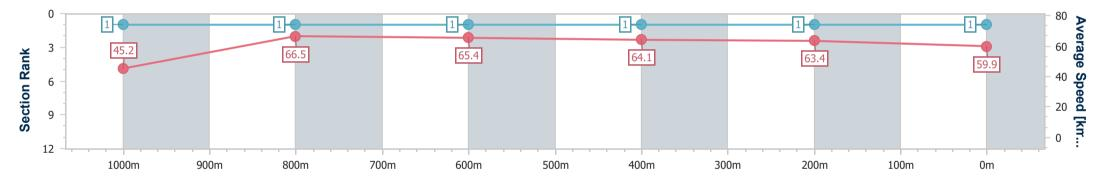


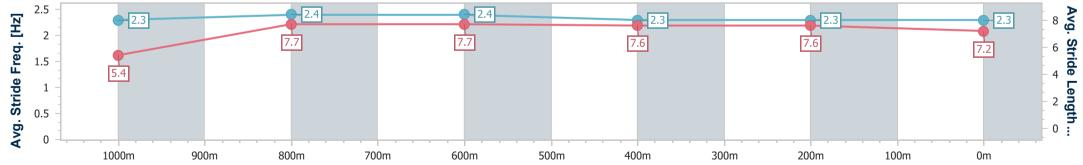
Race 5: MCGARRY EQUINE VETERINARY SERVICES Class 1 Handicap - 1100m 07 April 2024 - 15:34



Track Rating: Synthetic, Weather: Overcast, Rail Position: True

Section	Overall	1000m	800m	600m	400m	200m			
Section Times	1:04.75 [1] (0:08.00)	0:56.75 [1] (0:10.87)	0:45.88 [1] (0:11.13)	0:34.75 [1] (0:11.41)	0:23.34 [1] (0:11.36)	0:11.98 [1] (0:11.98)			
Average Speed [km/h]	45.2	66.5	65.4	64.1	63.4	59.9			
Top Speed [km/h]	63.7	67.3	66.5	64.6	65.0	62.4			
Avg. Dist. to Rail [m]	5.6	2.6	2.1	2.4	0.4	0.4			
Avg. Stride Freq. [Hz]	2.3	2.4	2.4	2.3	2.3	2.3			
Avg. Stride Length [m]	5.4	7.7	7.7	7.6	7.6	7.2			





Report Created: Sun 7 April 2024 16:26 GMT+10

[] Ranking at each section and finish

-:--- No data available at this section

NA No data available



Page 2/7

Horse/Jockey Name	Deal An Ace
Final Rank	2
Fastest Section Time (Section)	0:08.30 (Overall)
Top Speed [km/h] (Section)	66.0 (1000m)
Race State	Finished



Race 5: MCGARRY EQUINE VETERINARY SERVICES Class 1 Handicap - 1100m



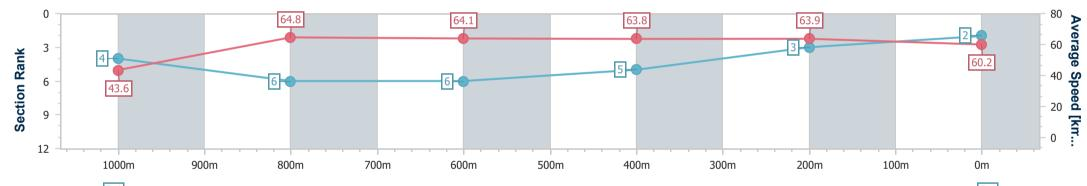
Page 3/7

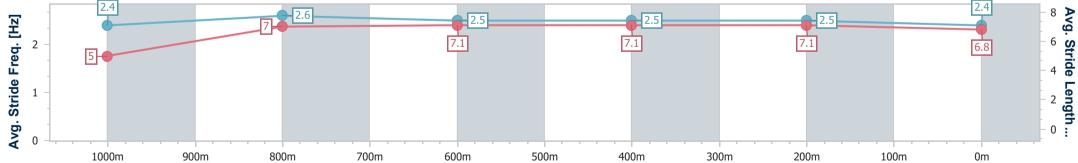
TRIPLESDATA

07 April 2024 - 15:34 Track Rating: Synthetic, Weather: Overcast, Rail Position: True

data processed by

Section	Overall	1000m	800m	600m	400m	200m				
Section Times	1:05.08 [2] (0:08.30)	0:56.78 [4] (0:11.10)	0:45.68 [6] (0:11.37)	0:34.31 [6] (0:11.21)	0:23.10 [5] (0:11.23)	0:11.87 [3] (0:11.87)				
Average Speed [km/h]	43.6	64.8	64.1	63.8	63.9	60.2				
Top Speed [km/h]	61.8	66.0	65.1	64.7	65.7	62.3				
Avg. Dist. to Rail [m]	3.6	2.5	1.7	1.4	1.5	0.2				
Avg. Stride Freq. [Hz]	2.4	2.6	2.5	2.5	2.5	2.4				
Avg. Stride Length [m]	5.0	7.0	7.1	7.1	7.1	6.8				





Report Created: Sun 7 April 2024 16:26 GMT+10

[] Ranking at each section and finish

No data available at this section -0----

No data available NA

E

Т

Galactic Legend
3
0:08.03 (Overall)
66.2 (1000m)
Finished

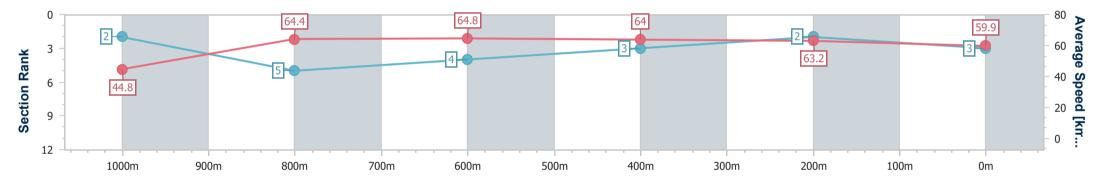


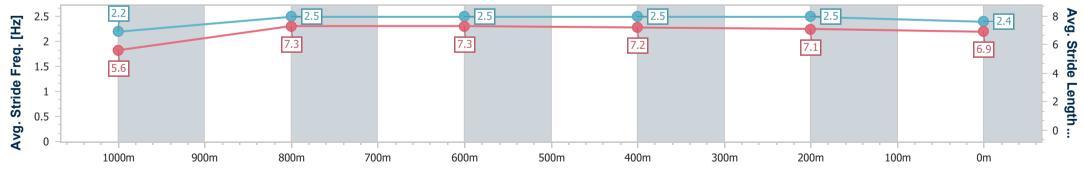
Race 5: MCGARRY EQUINE VETERINARY SERVICES Class 1 Handicap - 1100m 07 April 2024 - 15:34



Track Rating: Synthetic, Weather: Overcast, Rail Position: True

Section	Overall	1000m	800m	600m	400m	200m				
Section Times	1:05.14 [3] (0:08.03)	0:57.11 [2] (0:11.21)	0:45.90 [5] (0:11.20)	0:34.70 [4] (0:11.33)	0:23.37 [3] (0:11.37)	0:12.00 [2] (0:12.00)				
Average Speed [km/h]	44.8	64.4	64.8	64.0	63.2	59.9				
Top Speed [km/h]	63.0	66.2	66.2	65.0	65.3	62.3				
Avg. Dist. to Rail [m]	4.3	1.6	1.2	0.7	1.0	1.8				
Avg. Stride Freq. [Hz]	2.2	2.5	2.5	2.5	2.5	2.4				
Avg. Stride Length [m]	5.6	7.3	7.3	7.2	7.1	6.9				





Report Created: Sun 7 April 2024 16:26 GMT+10

[] Ranking at each section and finish

-:--- No data available at this section

NA No data available



Page 4/7

E

Т

Claudius
4
0:08.34 (Overall)
68.0 (1000m)
Finished



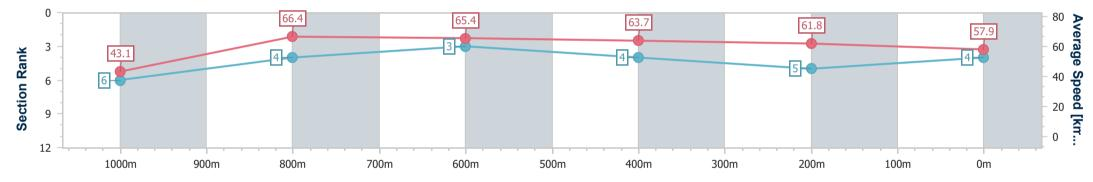
Race 5: MCGARRY EQUINE VETERINARY SERVICES Class 1 Handicap - 1100m 07 April 2024 - 15:34

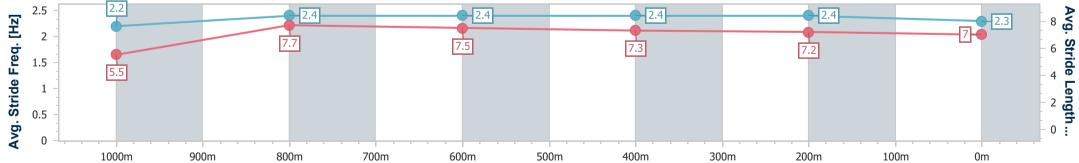


Track Rating: Synthetic, Weather: Overcast, Rail Position: True

Section	Overall	1000m	800m	600m	400m	200m				
Section Times	1:05.97 [4] (0:08.34)	0:57.63 [6] (0:10.87)	0:46.76 [4] (0:11.23)	0:35.53 [3] (0:11.52)	0:24.01 [4] (0:11.63)	0:12.38 [5] (0:12.38)				
Average Speed [km/h]	43.1	66.4	65.4	63.7	61.8	57.9				
Top Speed [km/h]	62.0	68.0	66.5	64.5	64.2	60.0				
Avg. Dist. to Rail [m]	6.0	3.8	2.9	2.5	3.0	3.4				
Avg. Stride Freq. [Hz]	2.2	2.4	2.4	2.4	2.4	2.3				
Avg. Stride Length [m]	5.5	7.7	7.5	7.3	7.2	7.0				

RACING





Report Created: Sun 7 April 2024 16:26 GMT+10

[] Ranking at each section and finish

-:--- No data available at this section

NA No data available



Page 5/7

Allocate
5
0:08.09 (Overall)
67.5 (1000m)
Finished

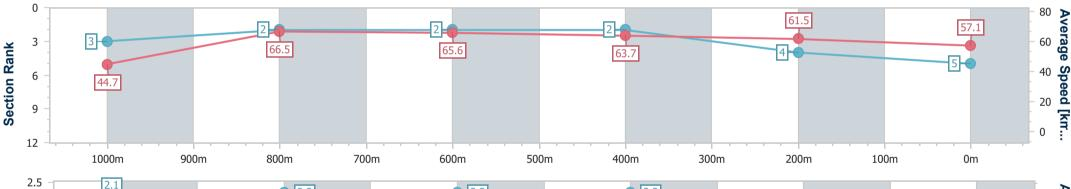


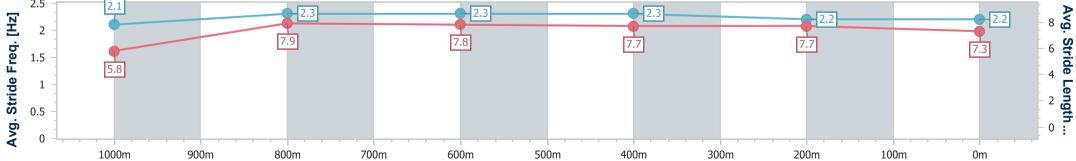
Race 5: MCGARRY EQUINE VETERINARY SERVICES Class 1 Handicap - 1100m 07 April 2024 - 15:34



Track Rating: Synthetic, Weather: Overcast, Rail Position: True

Section	Overall	1000m	800m	600m	400m	200m				
Section Times	1:05.99 [5] (0:08.09)	0:57.90 [3] (0:10.87)	0:47.03 [2] (0:11.19)	0:35.84 [2] (0:11.53)	0:24.31 [2] (0:11.71)	0:12.60 [4] (0:12.60)				
Average Speed [km/h]	44.7	66.5	65.6	63.7	61.5	57.1				
Top Speed [km/h]	63.1	67.5	66.4	65.4	63.1	58.7				
Avg. Dist. to Rail [m]	7.3	4.2	3.1	2.9	1.6	2.1				
Avg. Stride Freq. [Hz]	2.1	2.3	2.3	2.3	2.2	2.2				
Avg. Stride Length [m]	5.8	7.9	7.8	7.7	7.7	7.3				





Report Created: Sun 7 April 2024 16:26 GMT+10

[] Ranking at each section and finish

-:--- No data available at this section

NA No data available



Page 6/7

Ciccone
6
0:08.33 (Overall)
68.4 (1000m)
Finished

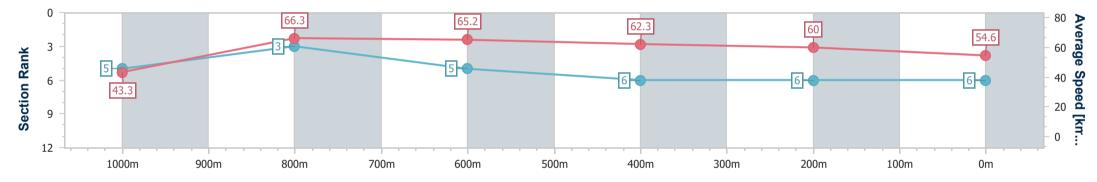


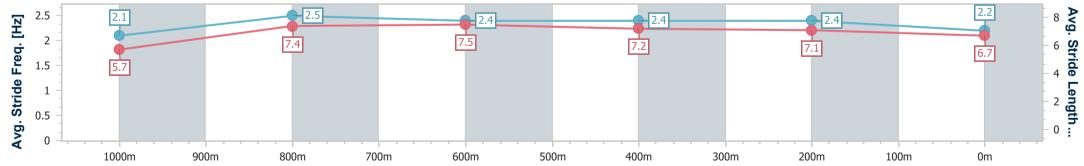
Race 5: MCGARRY EQUINE VETERINARY SERVICES Class 1 Handicap - 1100m 07 April 2024 - 15:34



Track Rating: Synthetic, Weather: Overcast, Rail Position: True

Section	Overall	1000m	800m	600m	400m	200m				
Section Times	1:07.45 [6] (0:08.33)	0:59.12 [5] (0:10.87)	0:48.25 [3] (0:11.31)	0:36.94 [5] (0:11.79)	0:25.15 [6] (0:11.97)	0:13.18 [6] (0:13.18)				
Average Speed [km/h]	43.3	66.3	65.2	62.3	60.0	54.6				
Top Speed [km/h]	61.9	68.4	67.7	64.4	62.9	57.8				
Avg. Dist. to Rail [m]	8.1	4.5	3.3	3.0	5.4	5.2				
Avg. Stride Freq. [Hz]	2.1	2.5	2.4	2.4	2.4	2.2				
Avg. Stride Length [m]	5.7	7.4	7.5	7.2	7.1	6.7				





Report Created: Sun 7 April 2024 16:26 GMT+10

[] Ranking at each section and finish

-:--- No data available at this section

NA No data available



Page 7/7



Race 6: PITCHERS HOSPITALITY SUPPLIES BM60 Handicap - 1600m

07 April 2024 - 16:08



Track Rating: Synthetic, Weather: Overcast, Rail Position: True

Sectio Field		S				Overall 1:38.34 (0:14.03)	1400m 1:24.31 (0:12.26)	1200m 1:12.05 (0:12.36)	1000m 0:59.69 (0:12.44)	800m 0:47.25 (0:12.39)	600m 0:34.86 (0:11.73)	400m 0:23.13 (0:11.35)	Last 600m 0:34.86	
Rank	TAE	3 Horse/Jockey	Barrier	Top Speed [km/h]	Fastest Section									Distance Travelled [m]
1	4	JOE MAMA	4	64.2	0:11.35	1:38.34 [1]	1:24.31 [1]	1:12.05 [1]	0:59.69 [1]	0:47.25 [1]	0:34.86 [1]	0:23.13 [1]	0:34.86	
		Georgina Cartwright		400m	400m	(0:14.03)	(0:12.26)	(0:12.36)	(0:12.44)	(0:12.39)	(0:11.73)	(0:11.35)		
2	2	PRINCETON AWARD	2	65.2	0:11.29	1:38.61 [2]	1:23.80 [6]	1:11.71 [4]	0:59.41 [5]	0:47.09 [4]	0:34.79 [3]	0:22.99 [3]	0:34.79	-3
		Boris Thornton		400m	400m	(0:14.81)	(0:12.09)	(0:12.30)	(0:12.32)	(0:12.30)	(0:11.80)	(0:11.29)		
3	10	TAVISTOCK GROVE	10	62.7	0:11.64	1:39.32 [3]	1:25.10 [2]	1:12.79 [2]	1:00.43 [2]	0:48.06 [2]	0:35.65 [2]	0:23.74 [2]	0:35.65	+3
		Mark Du Plessis		400m	400m	(0:14.22)	(0:12.31)	(0:12.36)	(0:12.37)	(0:12.41)	(0:11.91)	(0:11.64)		
4	1	BREAKING GROUND	1	63.5	0:11.55	1:39.38 [4]	1:24.84 [3]	1:12.54 [3]	1:00.24 [3]	0:47.76 [5]	0:35.39 [5]	0:23.49 [5]	0:35.39	+4
		Emily Lang		400m	400m	(0:14.54)	(0:12.30)	(0:12.30)	(0:12.48)	(0:12.37)	(0:11.90)	(0:11.55)		
5	7	PAULI	7	62.7	0:11.67	1:39.62 [5]	1:24.96 [4]	1:12.68 [5]	1:00.45 [4]	0:48.19 [3]	0:35.80 [4]	0:23.93 [4]	0:35.80	+9
		Tahlia Fenlon		600m	400m	(0:14.66)	(0:12.28)	(0:12.23)	(0:12.26)	(0:12.39)	(0:11.87)	(0:11.67)		
6	13	WINSTON BLUE	13	64.9	0:11.47	1:39.68 [6]	1:24.67 [7]	1:12.39 [8]	1:00.15 [9]	0:47.64 [9]	0:35.35 [8]	0:23.50 [8]	0:35.35	+6
		Karl Zechner		400m	400m	(0:15.01)	(0:12.28)	(0:12.24)	(0:12.51)	(0:12.29)	(0:11.85)	(0:11.47)		
7	3	CHANGE THE DEEL	3	63.9	0:11.56	1:39.76 [7]	1:24.65 [8]	1:12.56 [7]	1:00.35 [6]	0:47.91 [7]	0:35.60 [7]	0:23.71 [7]	0:35.60	+7
		James Orman		400m	400m	(0:15.11)	(0:12.09)	(0:12.21)	(0:12.44)	(0:12.31)	(0:11.89)	(0:11.56)		
8	9	EVERLAST	9	62.2	0:11.71	1:39.97 [8]	1:24.77 [9]	1:12.67 [9]	1:00.49 [8]	0:48.15 [6]	0:35.92 [6]	0:23.99 [6]	0:35.92	-1
		Melea Castle		400m	400m	(0:15.20)	(0:12.10)	(0:12.18)	(0:12.34)	(0:12.23)	(0:11.93)	(0:11.71)		
9	11	TORQUE ESPAGNA	11	63.6	0:11.52	1:39.99 [9]	1:25.21 [5]	1:12.89 [6]	1:00.54 [7]	0:48.08 [8]	0:35.60 [9]	0:23.76 [9]	0:35.60	+6
		Samantha Collett		400m	400m	(0:14.78)	(0:12.32)	(0:12.35)	(0:12.46)	(0:12.48)	(0:11.84)	(0:11.52)		

Scratched: Temper The Storm (#8), Au Revoir (#12), Enterprise Lassie (#5), Fearless Thinking (#6)

Report Created: Sun 7 April 2024 16:43 GMT+10 (Note: Timing is based on position data)

[] Ranking at each section and finish

-:--- No data available at this section

NA No data available

SCN Saddle cloth number DNF Did not finish

DNT Did not track

Page 1/11



Race 6: PITCHERS HOSPITALITY SUPPLIES BM60 Handicap - 1600m

07 April 2024 - 16:08



Track Rating: Synthetic, Weather: Overcast, Rail Position: True

Sectio Field		5				200m 0:11.78 (0:11.78)			Last 600m 0:34.86	
Rank	TAE	3 Horse/Jockey	Barrier	Top Speed [km/h]	Fastest Section		Margin			Distance Travelled [m]
1	4	JOE MAMA	4	64.2	0:11.35	0:11.78 [1]	1:38.34		0:34.86	
		Georgina Cartwright		400m	400m	(0:11.78)				
2	2	PRINCETON AWARD	2	65.2	0:11.29	0:11.70 [2]	1.5L		0:34.79	-3
		Boris Thornton		400m	400m	(0:11.70)				
3	10	TAVISTOCK GROVE	10	62.7	0:11.64	0:12.10 [3]	5.5L		0:35.65	+3
		Mark Du Plessis		400m	400m	(0:12.10)				
4	1	BREAKING GROUND	1	63.5	0:11.55	0:11.94 [5]	5.7L		0:35.39	+4
		Emily Lang		400m	400m	(0:11.94)				
5	7	PAULI	7	62.7	0:11.67	0:12.26 [4]	7L		0:35.80	+9
		Tahlia Fenlon		600m	400m	(0:12.26)				
6	13	WINSTON BLUE	13	64.9	0:11.47	0:12.03 [7]	7.3L		0:35.35	+6
		Karl Zechner		400m	400m	(0:12.03)				
7	3	CHANGE THE DEEL	3	63.9	0:11.56	0:12.15 [6]	7.6L		0:35.60	+7
		James Orman		400m	400m	(0:12.15)				
8	9	EVERLAST	9	62.2	0:11.71	0:12.28 [8]	8.6L		0:35.92	-1
		Melea Castle		400m	400m	(0:12.28)				
9	11	TORQUE ESPAGNA	11	63.6	0:11.52	0:12.24 [9]	8.7L		0:35.60	+6
		Samantha Collett		400m	400m	(0:12.24)				

Scratched: Temper The Storm (#8), Au Revoir (#12), Enterprise Lassie (#5), Fearless Thinking (#6)

Report Created: Sun 7 April 2024 16:43 GMT+10 (Note: Timing is based on position data)

[] Ranking at each section and finish

-:--- No data available at this section

NA No data available

SCNSaddle cloth numberDNFDid not finish

DNT Did not track



Page 2/11

Horse/Jockey Name	Joe Mama
Final Rank	1
Fastest Section Time (Section)	0:11.35 (400m)
Top Speed [km/h] (Section)	64.2 (400m)
Race State	Finished

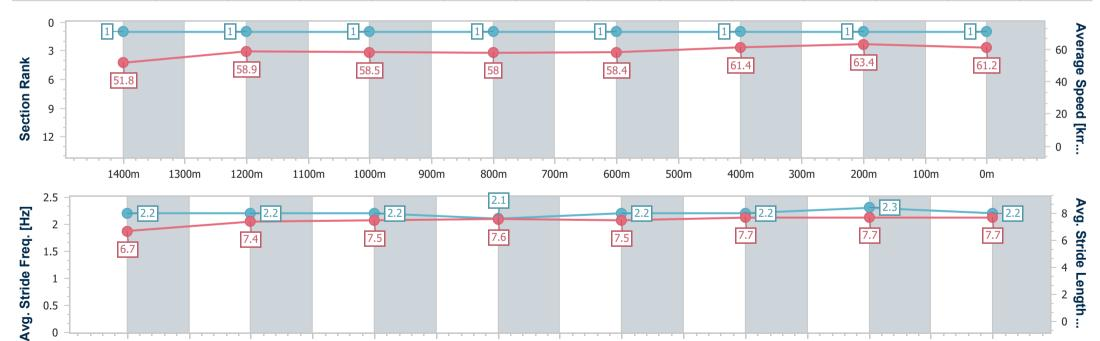
Race 6: PITCHERS HOSPITALITY SUPPLIES BM60 Handicap - (
1600m



07 April 2024 - 16:08 Track Rating: Synthetic, Weather: Overcast, Rail Position: True

Section	Overall	1400m	1200m	1000m	800m	600m	400m	200m			
Section Times	1:38.34 [1] (0:14.03)	1:24.31 [1] (0:12.26)	1:12.05 [1] (0:12.36)	0:59.69 [1] (0:12.44)	0:47.25 [1] (0:12.39)	0:34.86 [1] (0:11.73)	0:23.13 [1] (0:11.35)	0:11.78 [1] (0:11.78)			
Average Speed [km/h]	51.8	58.9	58.5	58.0	58.4	61.4	63.4	61.2			
Top Speed [km/h]	62.5	60.0	58.9	58.3	59.7	63.2	64.2	62.6			
Avg. Dist. to Rail [m]	2.7	1.8	2.1	2.1	1.2	0.3	0.4	0.2			
Avg. Stride Freq. [Hz]	2.2	2.2	2.2	2.1	2.2	2.2	2.3	2.2			
Avg. Stride Length [m]	6.7	7.4	7.5	7.6	7.5	7.7	7.7	7.7			

RACING



700m

600m

500m

400m

300m

Report Created: Sun 7 April 2024 16:43 GMT+10

1300m

1200m

1100m

1000m

900m

800m

1400m

[] Ranking at each section and finish

-:--- No data available at this section

NA No data available



100m

0m

Page 3/11

200m

Horse/Jockey Name	Princeton Award
Final Rank	2
Fastest Section Time (Section)	0:11.29 (400m)
Top Speed [km/h] (Section)	65.2 (400m)
Race State	Finished



Race 6: PITCHERS HOSPITALITY SUPPLIES BM60 Handicap - 1600m

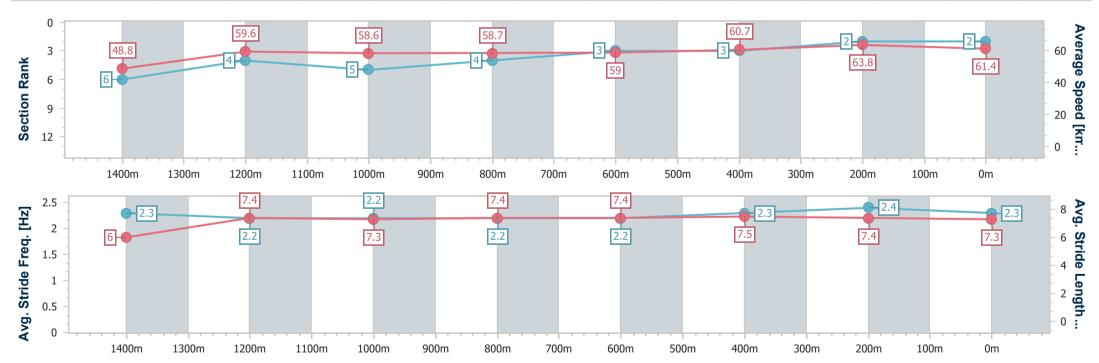


Page 4/11

data processed by

07 April 2024 - 16:08 Track Rating: Synthetic, Weather: Overcast, Rail Position: True

Section	Overall	1400m	1200m	1000m	800m	600m	400m	200m	
Section Times	1:38.61 [2] (0:14.81)	1:23.80 [6] (0:12.09)	1:11.71 [4] (0:12.30)	0:59.41 [5] (0:12.32)	0:47.09 [4] (0:12.30)	0:34.79 [3] (0:11.80)	0:22.99 [3] (0:11.29)	0:11.70 [2] (0:11.70)	
Average Speed [km/h]	48.8	59.6	58.6	58.7	59.0	60.7	63.8	61.4	
Top Speed [km/h]	59.8	60.5	59.8	59.3	60.5	62.3	65.2	63.1	
Avg. Dist. to Rail [m]	2.5	0.7	1.7	1.7	0.8	0.4	1.1	1.6	
Avg. Stride Freq. [Hz]	2.3	2.2	2.2	2.2	2.2	2.3	2.4	2.3	
Avg. Stride Length [m]	6.0	7.4	7.3	7.4	7.4	7.5	7.4	7.3	



Report Created: Sun 7 April 2024 16:43 GMT+10

[] Ranking at each section and finish

-:--- No data available at this section

Horse/Jockey Name	Tavistock Grove
Final Rank	3
Fastest Section Time (Section)	0:11.64 (400m)
Top Speed [km/h] (Section)	62.7 (400m)
Race State	Finished

Race 6: PITCHERS HOSPITALITY SUPPLIES BM60 Handicap -1600m



07 April 2024 - 16:08 Track Rating: Synthetic, Weather: Overcast, Rail Position: True

200m

100m

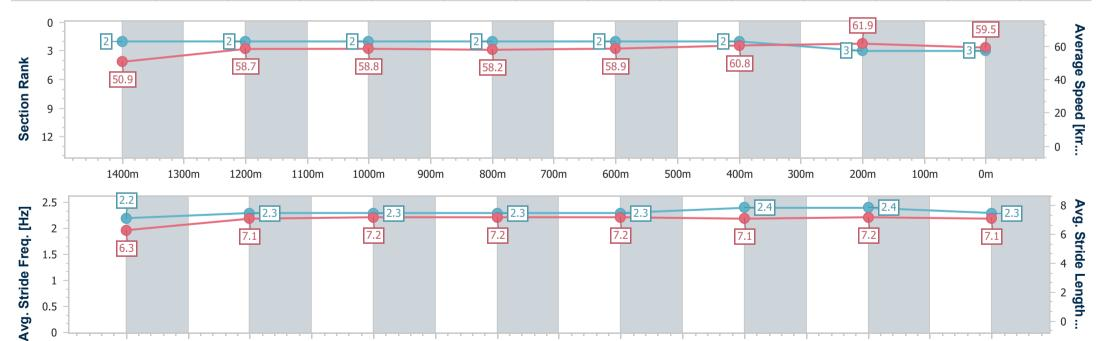
data processed by

0m

Page 5/11

Section	Overall	1400m	1200m	1000m	800m	600m	400m	200m	
Section Times	1:39.32 [3] (0:14.22)	1:25.10 [2] (0:12.31)	1:12.79 [2] (0:12.36)	1:00.43 [2] (0:12.37)	0:48.06 [2] (0:12.41)	0:35.65 [2] (0:11.91)	0:23.74 [2] (0:11.64)	0:12.10 [3] (0:12.10)	
Average Speed [km/h]	50.9	58.7	58.8	58.2	58.9	60.8	61.9	59.5	
Top Speed [km/h]	60.8	59.5	59.3	58.9	60.3	61.4	62.7	60.7	
Avg. Dist. to Rail [m]	4.2	1.4	2.8	2.9	2.1	1.1	2.6	2.6	
Avg. Stride Freq. [Hz]	2.2	2.3	2.3	2.3	2.3	2.4	2.4	2.3	
Avg. Stride Length [m]	6.3	7.1	7.2	7.2	7.2	7.1	7.2	7.1	

RACING



700m

600m

500m

400m

300m

Report Created: Sun 7 April 2024 16:43 GMT+10

1300m

1200m

1100m

1000m

900m

800m

1400m

[] Ranking at each section and finish

No data available at this section $\{a_i^*\}_{i=1,\dots,n-1}$

NA No data available

0

Horse/Jockey Name	Breaking Ground
Final Rank	4
Fastest Section Time (Section)	0:11.55 (400m)
Top Speed [km/h] (Section)	63.5 (400m)
Race State	Finished

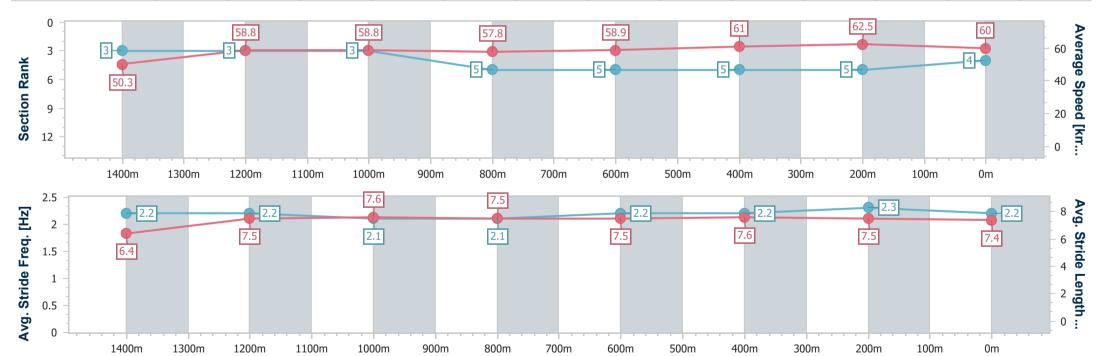
Race 6: PITCHERS HOSPITALITY SUPPLIES BM60 Handicap - (
1600m



07 April 2024 - 16:08 Track Rating: Synthetic, Weather: Overcast, Rail Position: True

Section	Overall	1400m	1200m	1000m	800m	600m	400m	200m			
Section Times	1:39.38 [4] (0:14.54)	1:24.84 [3] (0:12.30)	1:12.54 [3] (0:12.30)	1:00.24 [3] (0:12.48)	0:47.76 [5] (0:12.37)	0:35.39 [5] (0:11.90)	0:23.49 [5] (0:11.55)	0:11.94 [5] (0:11.94)			
Average Speed [km/h]	50.3	58.8	58.8	57.8	58.9	61.0	62.5	60.0			
Top Speed [km/h]	59.3	59.5	59.8	58.7	60.7	62.3	63.5	62.0			
Avg. Dist. to Rail [m]	5.8	1.9	2.3	2.9	1.6	1.4	4.6	6.7			
Avg. Stride Freq. [Hz]	2.2	2.2	2.1	2.1	2.2	2.2	2.3	2.2			
Avg. Stride Length [m]	6.4	7.5	7.6	7.5	7.5	7.6	7.5	7.4			

RACING



Report Created: Sun 7 April 2024 16:43 GMT+10

[] Ranking at each section and finish

-:--- No data available at this section

NA No data available



Page 6/11

Horse/Jockey Name	Pauli
Final Rank	5
Fastest Section Time (Section)	0:11.67 (400m)
Top Speed [km/h] (Section)	62.7 (600m)
Race State	Finished

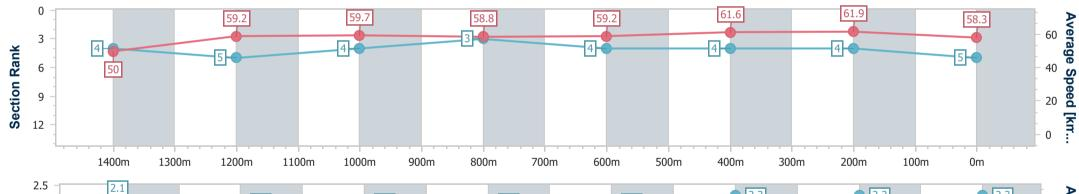
Race 6: PITCHERS HOSPITALITY SUPPLIES BM60 Handicap - 1600m

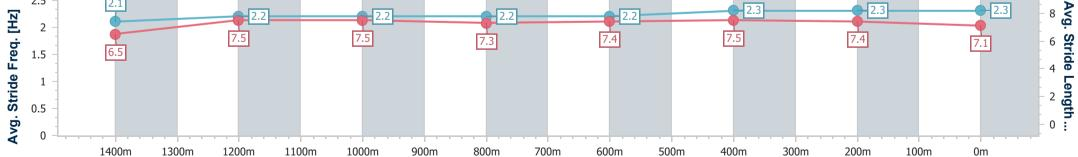


07 April 2024 - 16:08 Track Rating: Synthetic, Weather: Overcast, Rail Position: True

Section	Overall	1400m	1200m	1000m	800m	600m	400m	200m	
Section Times	1:39.62 [5] (0:14.66)	1:24.96 [4] (0:12.28)	1:12.68 [5] (0:12.23)	1:00.45 [4] (0:12.26)	0:48.19 [3] (0:12.39)	0:35.80 [4] (0:11.87)	0:23.93 [4] (0:11.67)	0:12.26 [4] (0:12.26)	
Average Speed [km/h]	50.0	59.2	59.7	58.8	59.2	61.6	61.9	58.3	
Top Speed [km/h]	62.6	60.7	60.7	59.5	60.9	62.7	62.4	61.1	
Avg. Dist. to Rail [m]	7.1	4.1	4.4	4.3	2.9	2.3	4.8	4.9	
Avg. Stride Freq. [Hz]	2.1	2.2	2.2	2.2	2.2	2.3	2.3	2.3	
Avg. Stride Length [m]	6.5	7.5	7.5	7.3	7.4	7.5	7.4	7.1	

RACING





Report Created: Sun 7 April 2024 16:43 GMT+10

[] Ranking at each section and finish

-:--- No data available at this section

NA No data available



Page 7/11

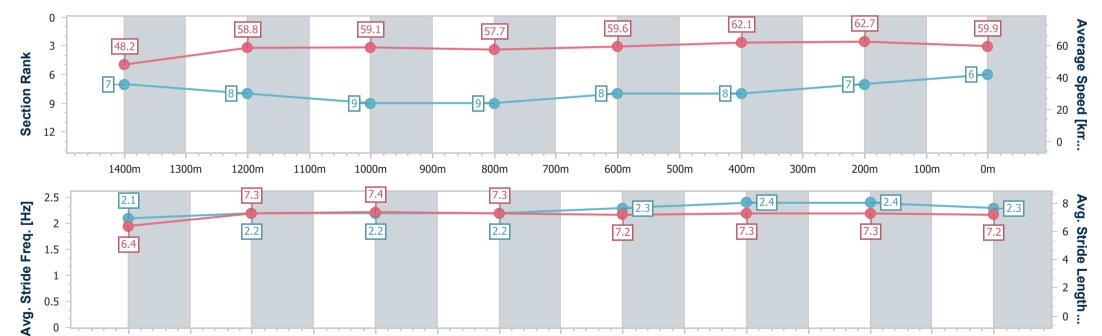
Horse/Jockey Name	Winston Blue
Final Rank	6
Fastest Section Time (Section)	0:11.47 (400m)
Top Speed [km/h] (Section)	64.9 (400m)
Race State	Finished

Race 6: PITCHERS HOSPITALITY SUPPLIES BM60 Handicap -1600m



07 April 2024 - 16:08 Track Rating: Synthetic, Weather: Overcast, Rail Position: True

	Section	Overall	1400m	1200m	1000m	800m	600m	400m	200m	
	Section Times	1:39.68 [6] (0:15.01)	1:24.67 [7] (0:12.28)	1:12.39 [8] (0:12.24)	1:00.15 [9] (0:12.51)	0:47.64 [9] (0:12.29)	0:35.35 [8] (0:11.85)	0:23.50 [8] (0:11.47)	0:12.03 [7] (0:12.03)	
4	Average Speed [km/h]	48.2	58.8	59.1	57.7	59.6	62.1	62.7	59.9	
	Top Speed [km/h]	61.6	60.4	60.6	58.7	62.0	63.1	64.9	61.8	
	Avg. Dist. to Rail [m]	4.4	1.3	1.8	2.6	2.7	3.1	6.5	9.0	
	Avg. Stride Freq. [Hz]	2.1	2.2	2.2	2.2	2.3	2.4	2.4	2.3	
A	vg. Stride Length [m]	6.4	7.3	7.4	7.3	7.2	7.3	7.3	7.2	



700m

600m

500m

400m

300m

Report Created: Sun 7 April 2024 16:43 GMT+10

1300m

1200m

1100m

1000m

900m

800m

1400m

[] Ranking at each section and finish

No data available at this section $\{a_i^*\}_{i=1,\dots,n-1}$

NA No data available

0.5

0



100m

0m

Page 8/11

200m

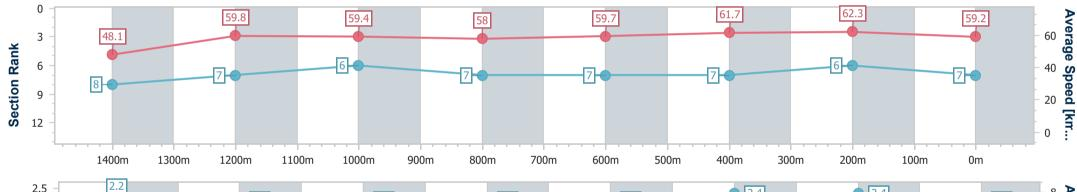
Horse/Jockey Name	Change The Deel
Final Rank	7
Fastest Section Time (Section)	0:11.56 (400m)
Top Speed [km/h] (Section)	63.9 (400m)
Race State	Finished

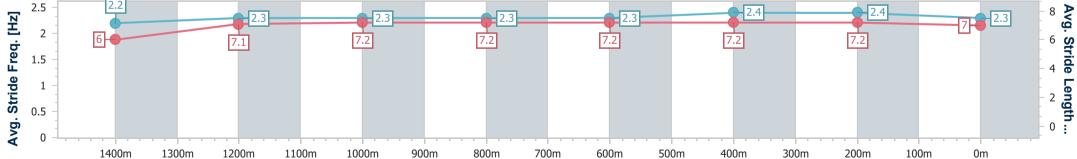
Race 6: PITCHERS HOSPITALITY SUPPLIES BM60 Handicap - (
1600m



07 April 2024 - 16:08 Track Rating: Synthetic, Weather: Overcast, Rail Position: True

Section	Overall	1400m	1200m	1000m	800m	600m	400m	200m			
Section Times	1:39.76 [7] (0:15.11)	1:24.65 [8] (0:12.09)	1:12.56 [7] (0:12.21)	1:00.35 [6] (0:12.44)	0:47.91 [7] (0:12.31)	0:35.60 [7] (0:11.89)	0:23.71 [7] (0:11.56)	0:12.15 [6] (0:12.15)			
Average Speed [km/h]	48.1	59.8	59.4	58.0	59.7	61.7	62.3	59.2			
Top Speed [km/h]	61.8	62.2	60.1	59.7	61.5	62.7	63.9	60.7			
Avg. Dist. to Rail [m]	6.0	1.6	3.4	3.8	3.1	2.5	5.9	7.6			
Avg. Stride Freq. [Hz]	2.2	2.3	2.3	2.3	2.3	2.4	2.4	2.3			
Avg. Stride Length [m]	6.0	7.1	7.2	7.2	7.2	7.2	7.2	7.0			





Report Created: Sun 7 April 2024 16:43 GMT+10

[] Ranking at each section and finish

-:--- No data available at this section

NA No data available



Page 9/11

Horse/Jockey Name	Everlast
Final Rank	8
Fastest Section Time (Section)	0:11.71 (400m)
Top Speed [km/h] (Section)	62.2 (400m)
Race State	Finished

Race 6: PITCHERS HOSPITALITY SUPPLIES BM60 Handicap - 1600m

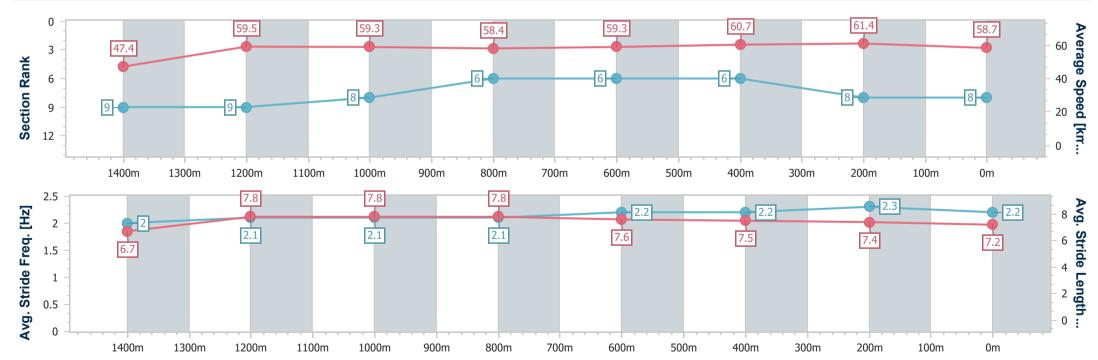


Page 10/11

data processed by

07 April 2024 - 16:08 Track Rating: Synthetic, Weather: Overcast, Rail Position: True

Section	Overall	1400m	1200m	1000m	800m	600m	400m	200m			
Section Times	1:39.97 [8] (0:15.20)	1:24.77 [9] (0:12.10)	1:12.67 [9] (0:12.18)	1:00.49 [8] (0:12.34)	0:48.15 [6] (0:12.23)	0:35.92 [6] (0:11.93)	0:23.99 [6] (0:11.71)	0:12.28 [8] (0:12.28)			
Average Speed [km/h]	47.4	59.5	59.3	58.4	59.3	60.7	61.4	58.7			
Top Speed [km/h]	60.4	60.6	61.0	59.5	60.5	61.5	62.2	60.4			
Avg. Dist. to Rail [m]	2.4	0.3	1.1	1.8	1.5	0.6	0.8	1.7			
Avg. Stride Freq. [Hz]	2.0	2.1	2.1	2.1	2.2	2.2	2.3	2.2			
Avg. Stride Length [m]	6.7	7.8	7.8	7.8	7.6	7.5	7.4	7.2			



Report Created: Sun 7 April 2024 16:43 GMT+10

[] Ranking at each section and finish

-:--- No data available at this section

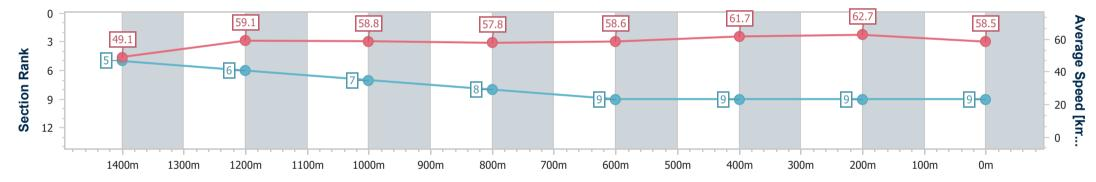
Horse/Jockey Name	Torque Espagna
Final Rank	9
Fastest Section Time (Section)	0:11.52 (400m)
Top Speed [km/h] (Section)	63.6 (400m)
Race State	Finished

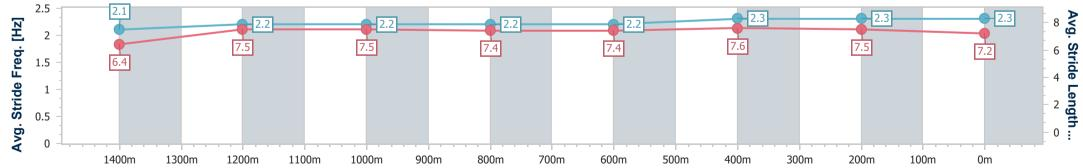
Race 6: PITCHERS HOSPITALITY SUPPLIES BM60 Handicap - (
1600m



07 April 2024 - 16:08 Track Rating: Synthetic, Weather: Overcast, Rail Position: True

Section	Overall	1400m	1200m	1000m	800m	600m	400m	200m			
Section Times	1:39.99 [9] (0:14.78)	1:25.21 [5] (0:12.32)	1:12.89 [6] (0:12.35)	1:00.54 [7] (0:12.46)	0:48.08 [8] (0:12.48)	0:35.60 [9] (0:11.84)	0:23.76 [9] (0:11.52)	0:12.24 [9] (0:12.24)			
Average Speed [km/h]	49.1	59.1	58.8	57.8	58.6	61.7	62.7	58.5			
Top Speed [km/h]	61.4	60.1	60.4	58.8	60.2	62.6	63.6	59.0			
Avg. Dist. to Rail [m]	4.2	3.2	3.7	3.4	2.6	1.9	5.7	8.6			
Avg. Stride Freq. [Hz]	2.1	2.2	2.2	2.2	2.2	2.3	2.3	2.3			
Avg. Stride Length [m]	6.4	7.5	7.5	7.4	7.4	7.6	7.5	7.2			





Report Created: Sun 7 April 2024 16:43 GMT+10

[] Ranking at each section and finish

-:--- No data available at this section

NA No data available



Page 11/11



Race 7: SUNSHINE COAST DAILY Handicap - 1000m

07 April 2024 - 16:52



Track Rating: Synthetic, Weather: Rain, Rail Position: True

Section Field		i				Overall 0:43.52 (0:00.00)	800m 0:43.52 (0:09.29)	600m 0:34.23 (0:10.99)	400m 0:23.24 (0:11.19)	200m 0:12.05 (0:12.05)		Last 600m 0:34.23	
Rank	TAB	Horse/Jockey	Barrier	Top Speed [km/h]	Fastest Section						Margin		Distance Travelled [m]
1	1	YOU'LL BE MIST	1	69.5	0:09.36	0:43.52 [1]	0:43.52 [1]	0:34.16 [2]	0:23.11 [2]	0:12.02 [2]	0:43.52	0:34.16	
		James Orman		Overall	800m	(0:00.00)	(0:09.36)	(0:11.05)	(0:11.09)	(0:12.02)			
2	10	DARE TO SHARE	10	68.6	0:09.79	0:43.61 [2]	0:43.61 [5]	0:33.83 [6]	0:22.81 [5]	0:11.73 [5]	0.4L	0:33.83	+0
		Nikita Beriman		Overall	800m	(0:00.00)	(0:09.79)	(0:11.02)	(0:11.08)	(0:11.73)			
3	8	HODGSON	8	70.2	0:09.30	0:43.66 [3]	0:43.66 [2]	0:34.37 [1]	0:23.38 [1]	0:12.19 [1]	0.6L	0:34.37	+2
		Emily Lang		800m	800m	(0:00.00)	(0:09.30)	(0:10.99)	(0:11.19)	(0:12.19)			
4	5	ROLLINWITHTHEFLOW	5	70.0	0:09.76	0:43.74 [4]	0:43.74 [6]	0:33.99 [5]	0:22.94 [6]	0:11.80 [6]	0.9L	0:33.99	+8
		Dale Smith		Overall	800m	(0:00.00)	(0:09.76)	(0:11.05)	(0:11.14)	(0:11.80)			
5	4	GEMELON BOLT	4	67.6	0:09.60	0:43.81 [5]	0:43.81 [2]	0:34.21 [4]	0:23.24 [3]	0:12.02 [4]	1.2L	0:34.21	-1
		Damien Thornton		Overall	800m	(0:00.00)	(0:09.60)	(0:10.97)	(0:11.22)	(0:12.02)			
6	2	KAVAK	2	68.3	0:10.16	0:44.06 [6]	0:44.06 [8]	0:33.94 [8]	0:23.06 [8]	0:11.91 [7]	2.5L	0:33.94	+5
		Jake Bayliss		800m	800m	(0:00.00)	(0:10.16)	(0:10.88)	(0:11.15)	(0:11.91)			
7	6	AVOLONTE	6	68.1	0:09.59	0:44.16 [7]	0:44.16 [1]	0:34.57 [3]	0:23.56 [4]	0:12.39 [3]	3L	0:34.57	+2
		Robbie Dolan		800m	800m	(0:00.00)	(0:09.59)	(0:11.01)	(0:11.17)	(0:12.39)			
8	11	HARD LANDING	11	67.7	0:09.96	0:44.62 [8]	0:44.62 [7]	0:34.69 [7]	0:23.64 [7]	0:12.32 [8]	5.5L	0:34.69	+0
		Tahlia Fenlon		800m	800m	(0:00.00)	(0:09.96)	(0:11.05)	(0:11.32)	(0:12.32)			

Scratched: Maximum Output (#3), The Lioness (#7), Silver On Red (#9)

Report Created: Sun 7 April 2024 17:33 GMT+10 (Note: Timing is based on position data)

- [] Ranking at each section and finish
- -:--- No data available at this section

NA No data available

SCN Saddle cloth number DNF Did not finish

DNT Did not track



Page 1/9

You'll Be Mist
1
0:09.36 (800m)
69.5 (Overall)
Finished

Race 7: SUNSHINE COAST DAILY Handicap - 1000m



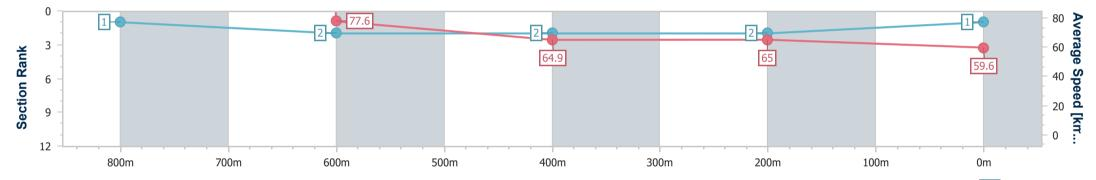
Page 2/9

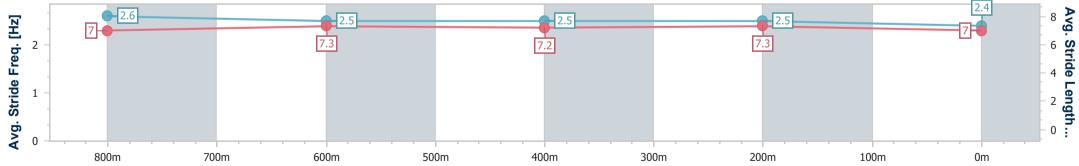
data processed by

07 April 2024 - 16:52 Track Rating: Synthetic, Weather: Rain, Rail Position: True

Section		Overall	800m	600m	400m	200m
Section Time	es	0:43.52 [1] (0:00.00)	0:43.52 [1] (0:09.36)	0:34.16 [2] (0:11.05)	0:23.11 [2] (0:11.09)	0:12.02 [2] (0:12.02)
Average Speed [km/h]	ø	77.6	64.9	65.0	59.6
Top Speed [km	n/h]	69.5	68.3	65.4	65.9	63.4
Avg. Dist. to Rai	il [m]	7.3	1.1	0.7	1.5	1.1
Avg. Stride Freq	. [Hz]	2.6	2.5	2.5	2.5	2.4
Avg. Stride Lengt	th [m]	7.0	7.3	7.2	7.3	7.0

RACING QUEENSLAND





Report Created: Sun 7 April 2024 17:33 GMT+10

[] Ranking at each section and finish

-:--- No data available at this section

Dare To Share
2
0:09.79 (800m)
68.6 (Overall)
Finished

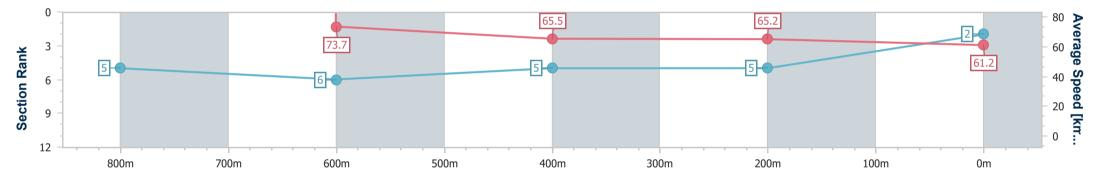
Race 7: SUNSHINE COAST DAILY Handicap - 1000m

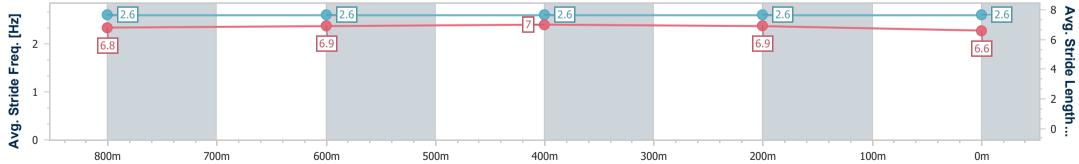


07 April 2024 - 16:52 Track Rating: Synthetic, Weather: Rain, Rail Position: True

Section	Overall	800m	600m	400m	200m
Section Times	0:43.61 [2] (0:00.00)	0:43.61 [5] (0:09.79)	0:33.83 [6] (0:11.02)	0:22.81 [5] (0:11.08)	0:11.73 [5] (0:11.73)
Average Speed [km/h]	Ø	73.7	65.5	65.2	61.2
Top Speed [km/h]	68.6	67.7	65.9	65.7	63.7
Avg. Dist. to Rail [m]	3.1	0.6	0.3	3.5	4.6
Avg. Stride Freq. [Hz]	2.6	2.6	2.6	2.6	2.6
Avg. Stride Length [m]	6.8	6.9	7.0	6.9	6.6

RACING QUEENSLAND





Report Created: Sun 7 April 2024 17:33 GMT+10

[] Ranking at each section and finish

-:--- No data available at this section

NA No data available



Page 3/9

'	

Hodgson
3
0:09.30 (800m)
70.2 (800m)
Finished

Race 7: SUNSHINE COAST DAILY Handicap - 1000m



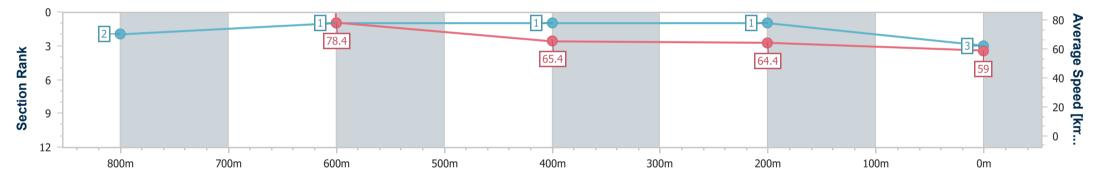
Page 4/9

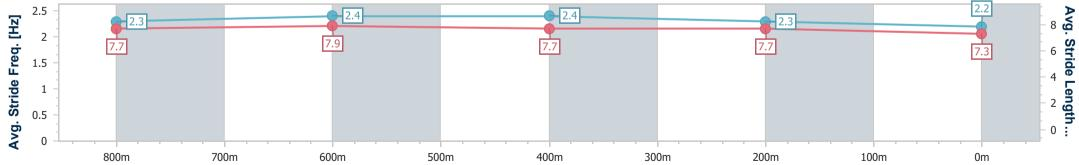
TRIPLESDATA

data processed by

07 April 2024 - 16:52 Track Rating: Synthetic, Weather: Rain, Rail Position: True

	Section	Overall	800m	600m	400m	200m
	Section Times	0:43.66 [3] (0:00.00)	0:43.66 [2] (0:09.30)	0:34.37 [1] (0:10.99)	0:23.38 [1] (0:11.19)	0:12.19 [1] (0:12.19)
4	verage Speed [km/h]	Ø	78.4	65.4	64.4	59.0
	Top Speed [km/h]	70.0	70.2	66.7	65.9	62.2
	Avg. Dist. to Rail [m]	6.1	1.5	0.3	1.3	2.3
	Avg. Stride Freq. [Hz]	2.3	2.4	2.4	2.3	2.2
A	vg. Stride Length [m]	7.7	7.9	7.7	7.7	7.3





Report Created: Sun 7 April 2024 17:33 GMT+10

[] Ranking at each section and finish

-:--- No data available at this section

Rollinwiththeflow
4
0:09.76 (800m)
70.0 (Overall)
Finished

Race 7: SUNSHINE COAST DAILY Handicap - 1000m 07 April 2024 - 16:52



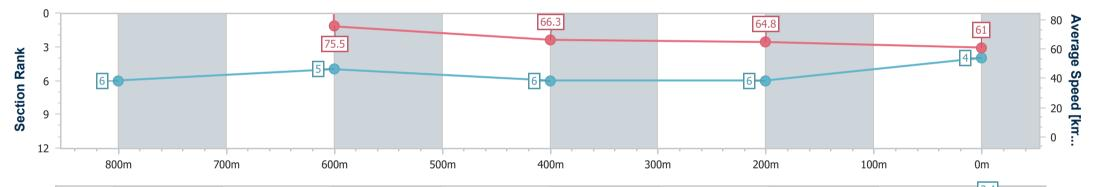
Page 5/9

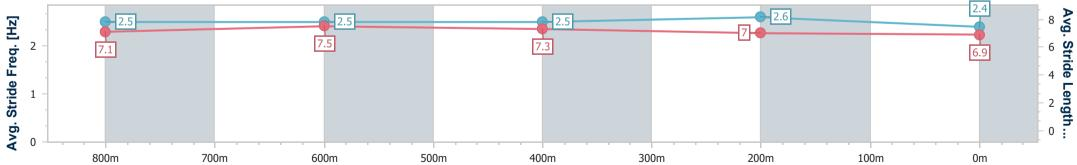
data processed by

Track Rating: Synthetic, Weather: Rain, Rail Position: True

Section	Overall	800m	600m	400m	200m
Section Times	0:43.74 [4] (0:00.00)	0:43.74 [6] (0:09.76)	0:33.99 [5] (0:11.05)	0:22.94 [6] (0:11.14)	0:11.80 [6] (0:11.80)
Average Speed [kn	ı/h] ∞	75.5	66.3	64.8	61.0
Top Speed [km/h] 70.0	69.9	67.4	66.1	63.4
Avg. Dist. to Rail [m] 7.2	3.6	2.7	6.0	7.2
Avg. Stride Freq. [Hz] 2.5	2.5	2.5	2.6	2.4
Avg. Stride Length	[m] 7.1	7.5	7.3	7.0	6.9

RACING QUEENSLAND





Report Created: Sun 7 April 2024 17:33 GMT+10

[] Ranking at each section and finish

-:--- No data available at this section

Horse/Jockey Name	Gemelon Bolt
Final Rank	5
Fastest Section Time (Section)	0:09.60 (800m)
Top Speed [km/h] (Section)	67.6 (Overall)
Race State	Finished

Race 7: SUNSHINE COAST DAILY Handicap - 1000m 07 April 2024 - 16:52



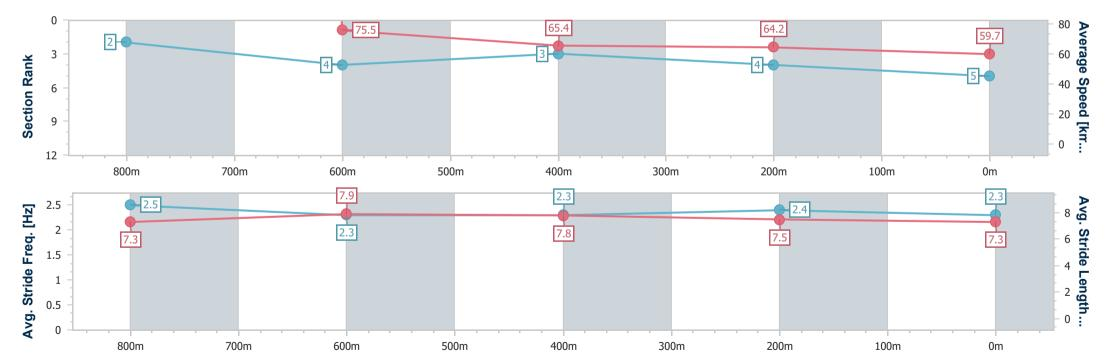
Page 6/9

data processed by

Track Rating: Synthetic, Weather: Rain, Rail Position: True

Section	Overall	800m	600m	400m	200m
Section Times	0:43.81 [5] (0:00.00)	0:43.81 [2] (0:09.60)	0:34.21 [4] (0:10.97)	0:23.24 [3] (0:11.22)	0:12.02 [4] (0:12.02)
Average Speed [km/h]	Ø	75.5	65.4	64.2	59.7
Top Speed [km/h]	67.6	67.5	66.1	65.8	63.1
Avg. Dist. to Rail [m]	5.1	1.2	0.9	2.1	3.6
Avg. Stride Freq. [Hz]	2.5	2.3	2.3	2.4	2.3
Avg. Stride Length [m]	7.3	7.9	7.8	7.5	7.3

RACING QUEENSLAND



Report Created: Sun 7 April 2024 17:33 GMT+10

[] Ranking at each section and finish

-:--- No data available at this section

Horse/Jockey Name	Kavak
Final Rank	6
Fastest Section Time (Section)	0:10.16 (800m)
Top Speed [km/h] (Section)	68.3 (800m)
Race State	Finished

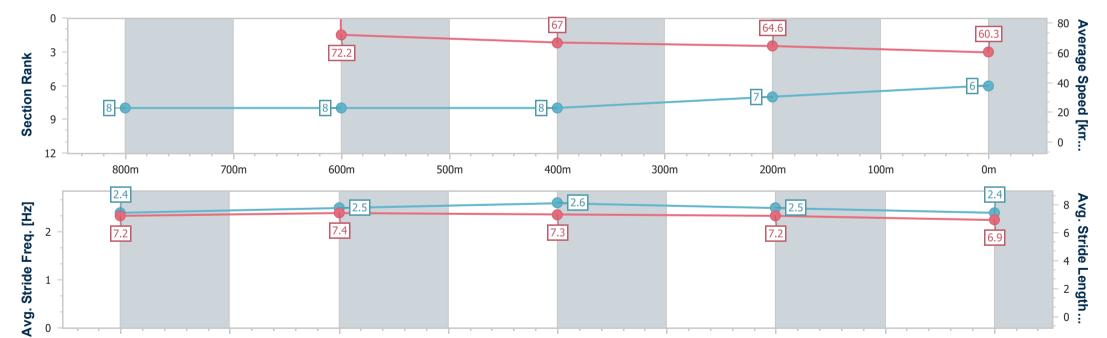
Race 7: SUNSHINE COAST DAILY Handicap - 1000m



07 April 2024 - 16:52 Track Rating: Synthetic, Weather: Rain, Rail Position: True

Section	Overall	800m	600m	400m	200m
Section Times	0:44.06 [6] (0:00.00)	0:44.06 [8] (0:10.16)	0:33.94 [8] (0:10.88)	0:23.06 [8] (0:11.15)	0:11.91 [7] (0:11.91)
Average Speed [km/h]	ø	72.2	67.0	64.6	60.3
Top Speed [km/h]	67.2	68.3	67.9	65.9	62.9
Avg. Dist. to Rail [m]	5.2	2.5	2.0	4.3	5.3
Avg. Stride Freq. [Hz]	2.4	2.5	2.6	2.5	2.4
Avg. Stride Length [m]	7.2	7.4	7.3	7.2	6.9

RACING QUEENSLAND



400m

300m

200m

Report Created: Sun 7 April 2024 17:33 GMT+10

800m

700m

600m

500m

Ranking at each section and finish []

No data available at this section -0----

No data available NA

0



0m

Page 7/9

100m

Avolonte
7
0:09.59 (800m)
68.1 (800m)
Finished

Race 7: SUNSHINE COAST DAILY Handicap - 1000m



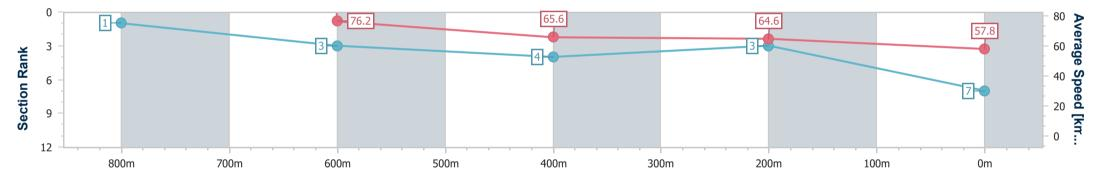
Page 8/9

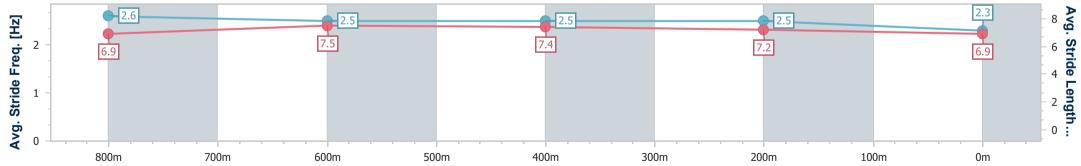
data processed by

07 April 2024 - 16:52 Track Rating: Synthetic, Weather: Rain, Rail Position: True

Section	Overall	800m	600m	400m	200m
Section Times	0:44.16 [7] (0:00.00)	0:44.16 [1] (0:09.59)	0:34.57 [3] (0:11.01)	0:23.56 [4] (0:11.17)	0:12.39 [3] (0:12.39)
Average Speed [km/h]	ø	76.2	65.6	64.6	57.8
Top Speed [km/h]	67.8	68.1	67.0	65.5	62.7
Avg. Dist. to Rail [m]	4.9	1.9	0.6	3.3	5.1
Avg. Stride Freq. [Hz]	2.6	2.5	2.5	2.5	2.3
Avg. Stride Length [m]	6.9	7.5	7.4	7.2	6.9

RACING QUEENSLAND





Report Created: Sun 7 April 2024 17:33 GMT+10

[] Ranking at each section and finish

-:--- No data available at this section

Horse/Jockey Name	Hard Landing
Final Rank	8
Fastest Section Time (Section)	0:09.96 (800m)
Top Speed [km/h] (Section)	67.7 (800m)
Race State	Finished

Race 7: SUNSHINE COAST DAILY Handicap - 1000m



Page 9/9

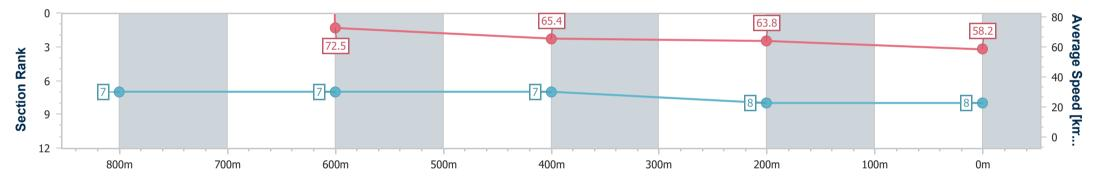
TRIPLESDATA

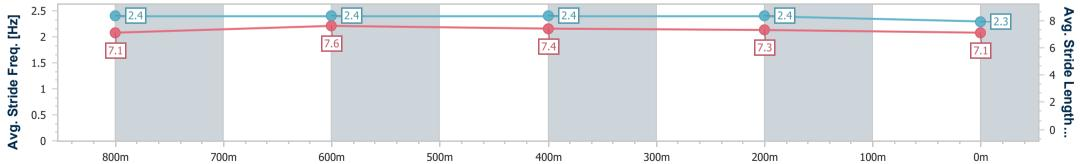
data processed by

07 April 2024 - 16:52 Track Rating: Synthetic, Weather: Rain, Rail Position: True

Section	Overall	800m	600m	400m	200m
Section Times	0:44.62 [8] (0:00.00)	0:44.62 [7] (0:09.96)	0:34.69 [7] (0:11.05)	0:23.64 [7] (0:11.32)	0:12.32 [8] (0:12.32)
Average Speed [km/h]	ø	72.5	65.4	63.8	58.2
Top Speed [km/h]	67.7	67.7	66.3	64.9	61.6
Avg. Dist. to Rail [m]	3.6	0.8	0.8	1.5	0.8
Avg. Stride Freq. [Hz]	2.4	2.4	2.4	2.4	2.3
Avg. Stride Length [m]	7.1	7.6	7.4	7.3	7.1

Ĵ





Report Created: Sun 7 April 2024 17:33 GMT+10

[] Ranking at each section and finish

-:--- No data available at this section