



Track Rating: Heavy 8, Weather: Showery, Rail Position: True

Sectio Field		5				Overall 1:19.74 (0:07.78)	1200m 1:11.96 (0:11.14)	1000m 1:00.82 (0:11.33)	800m 0:49.49 (0:12.51)	600m 0:36.98 (0:12.07)	400m 0:24.91 (0:11.79)	Last 600m 0:36.98	
Rank	TAE	3 Horse/Jockey	Barrier	Top Speed [km/h]	Fastest Section								Distance Travelled [m]
1	6	ҮЕАН СОРҮ	6	64.6	0:08.10	1:19.74 [1]	1:11.64 [8]	1:00.09 [9]	0:48.37 [9]	0:36.32 [7]	0:24.91 [1]	0:36.32	
		Madeleine Wishart		600m	Overall	(0:08.10)	(0:11.55)	(0:11.72)	(0:12.05)	(0:11.41)	(0:11.79)		
2	3	JERIDAH	3	65.7	0:08.31	1:20.29 [2]	1:11.98 [9]	1:00.67 [8]	0:49.15 [8]	0:36.91 [6]	0:25.36 [5]	0:36.91	-1
		Georgina Cartwright		1200m	Overall	(0:08.31)	(0:11.31)	(0:11.52)	(0:12.24)	(0:11.55)	(0:11.82)		
3	9	TIME TO TURN	9	65.8	0:07.89	1:20.76 [3]	1:12.87 [4]	1:01.84 [1]	0:50.22 [2]	0:37.82 [2]	0:25.89 [2]	0:37.82	-3
		Damien Boutet		1200m	Overall	(0:07.89)	(0:11.03)	(0:11.62)	(0:12.40)	(0:11.93)	(0:12.32)		
4	7	RIVERVIEW RED	7	64.8	0:07.78	1:20.78 [4]	1:13.00 [1]	1:01.59 [4]	0:50.05 [3]	0:37.73 [3]	0:25.86 [4]	0:37.73	+0
		Warwick Satherley		1000m	Overall	(0:07.78)	(0:11.41)	(0:11.54)	(0:12.32)	(0:11.87)	(0:12.33)		
5	4	METIME	4	64.4	0:07.79	1:21.11 [5]	1:13.32 [2]	1:01.80 [6]	0:50.21 [6]	0:37.66 [8]	0:25.97 [6]	0:37.66	+4
		Adrian Layt		1000m	Overall	(0:07.79)	(0:11.52)	(0:11.59)	(0:12.55)	(0:11.69)	(0:12.23)		
6	8	SOMBOR SHUFFLE	8	65.0	0:07.92	1:21.28 [6]	1:13.36 [6]	1:02.19 [3]	0:50.49 [4]	0:38.02 [5]	0:26.05 [8]	0:38.02	-6
		Olivia Kendal		1200m	Overall	(0:07.92)	(0:11.17)	(0:11.70)	(0:12.47)	(0:11.97)	(0:12.46)		
7	2	BIKER	2	66.2	0:08.07	1:21.54 [7]	1:13.47 [7]	1:02.32 [5]	0:50.70 [5]	0:38.33 [4]	0:26.37 [7]	0:38.33	+3
		Melea Castle		1200m	Overall	(0:08.07)	(0:11.15)	(0:11.62)	(0:12.37)	(0:11.96)	(0:12.69)		
8	1	ANDYORSE	1	63.7	0:07.90	1:21.97 [8]	1:14.07 [5]	1:02.55 [7]	0:50.84 [7]	0:38.49 [9]	0:26.39 [9]	0:38.49	-1
		Alisha Donald		1200m	Overall	(0:07.90)	(0:11.52)	(0:11.71)	(0:12.35)	(0:12.10)	(0:12.54)		
9	5	MIDTHUNDER	5	66.7	0:07.84	1:23.10 [9]	1:15.26 [3]	1:04.17 [2]	0:52.85 [1]	0:40.34 [1]	0:28.21 [3]	0:40.34	-3
		Ryan Wiggins		1000m	Overall	(0:07.84)	(0:11.09)	(0:11.32)	(0:12.51)	(0:12.13)	(0:13.06)		

Scratched: Flying Maple (#10)

Report Created: Fri 5 April 2024 15:59 GMT+10 (Note: Timing is based on position data)

[] Ranking at each section and finish

-:--- No data available at this section

NA No data available

SCN Saddle cloth number DNF Did not finish

DNT Did not track



Page 1/11





Track Rating: Heavy 8, Weather: Showery, Rail Position: True

Sectio Field		5				200m 0:13.12 (0:13.12)			Last 600m 0:36.98	
Rank	TAE	B Horse/Jockey	Barrier	Top Speed [km/h]	Fastest Section		Margin			Distance Travelled [m]
1	6	YEAH COPY	6	64.6	0:08.10	0:13.12 [1]	1:19.74		0:36.32	
		Madeleine Wishart		600m	Overall	(0:13.12)				
2	3	JERIDAH	3	65.7	0:08.31	0:13.54 [2]	3.25L		0:36.91	-1
		Georgina Cartwright		1200m	Overall	(0:13.54)				
3	9	TIME TO TURN	9	65.8	0:07.89	0:13.57 [3]	5.99L		0:37.82	-3
		Damien Boutet		1200m	Overall	(0:13.57)				
4	7	RIVERVIEW RED	7	64.8	0:07.78	0:13.53 [4]	6.1L		0:37.73	+0
		Warwick Satherley		1000m	Overall	(0:13.53)				
5	4	METIME	4	64.4	0:07.79	0:13.74 [5]	8.02L		0:37.66	+4
		Adrian Layt		1000m	Overall	(0:13.74)				
6	8	SOMBOR SHUFFLE	8	65.0	0:07.92	0:13.59 [6]	9.03L		0:38.02	-6
		Olivia Kendal		1200m	Overall	(0:13.59)				
7	2	BIKER	2	66.2	0:08.07	0:13.68 [7]	10.59L		0:38.33	+3
		Melea Castle		1200m	Overall	(0:13.68)				
8	1	ANDYORSE	1	63.7	0:07.90	0:13.85 [9]	13.1L		0:38.49	-1
		Alisha Donald		1200m	Overall	(0:13.85)				
9	5	MIDTHUNDER	5	66.7	0:07.84	0:15.15 [8]	19.74L		0:40.34	-3
		Ryan Wiggins		1000m	Overall	(0:15.15)				

Scratched: Flying Maple (#10)

Report Created: Fri 5 April 2024 15:59 GMT+10 (Note: Timing is based on position data)

- [] Ranking at each section and finish
- -:--- No data available at this section

NA No data available

SCN Saddle cloth number DNF Did not finish

DNT Did not track



Page 2/11

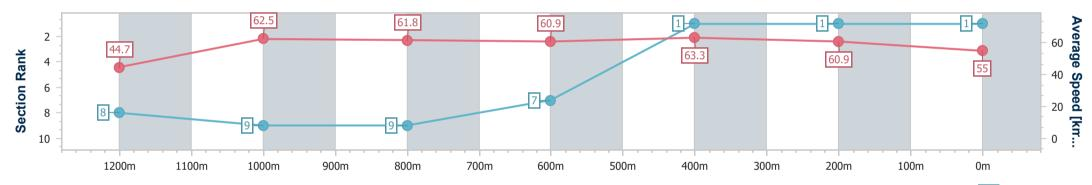
Horse/Jockey NameYeah CopyFinal Rank1Fastest Section Time (Section)0:08.10 (Overall)Top Speed [km/h] (Section)64.6 (600m)Race StateFinished

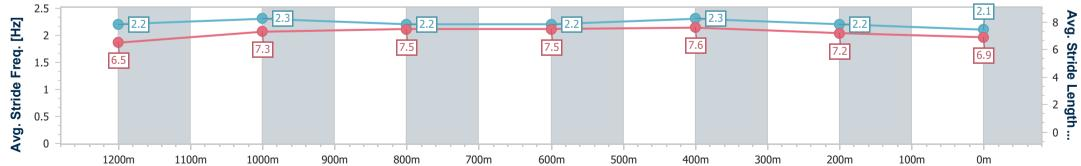
Rockhampton QLD Professional Race 4: ALLENSTOWN SQUARE MEATS QTIS Three-Year-Old Maiden Handicap - 1300m 05 April 2024 - 15:27



Track Rating: Heavy 8, Weather: Showery, Rail Position: True

Section	Overall	1200m	1000m	800m	600m	400m	200m	
Section Times	1:19.74 [1] (0:08.10)	1:11.64 [8] (0:11.55)	1:00.09 [9] (0:11.72)	0:48.37 [9] (0:12.05)	0:36.32 [7] (0:11.41)	0:24.91 [1] (0:11.79)	0:13.12 [1] (0:13.12)	
Average Speed [km/h]	44.7	62.5	61.8	60.9	63.3	60.9	55.0	
Top Speed [km/h]	59.9	63.3	64.1	61.7	64.6	63.9	57.7	
Avg. Dist. to Rail [m]	10.1	2.5	1.0	2.4	6.8	10.3	10.8	
Avg. Stride Freq. [Hz]	2.2	2.3	2.2	2.2	2.3	2.2	2.1	
Avg. Stride Length [m]	6.5	7.3	7.5	7.5	7.6	7.2	6.9	





Report Created: Fri 5 April 2024 15:59 GMT+10

[] Ranking at each section and finish

-:--- No data available at this section

NA No data available



Page 3/11

Horse/Jockey Name	Jeridah	
Final Rank	2	
Fastest Section Time (Section)	0:08.31 (Overall)	Ũ
Top Speed [km/h] (Section)	65.7 (1200m)	RACING
Race State	Finished	QUEENSLAND

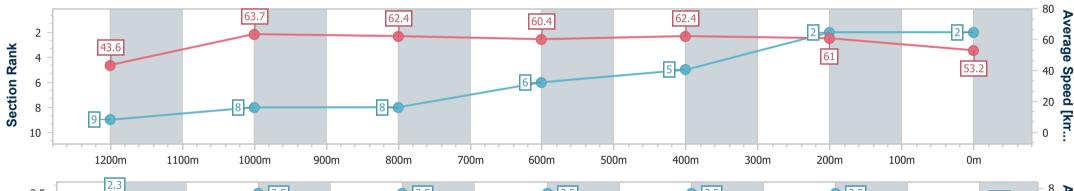


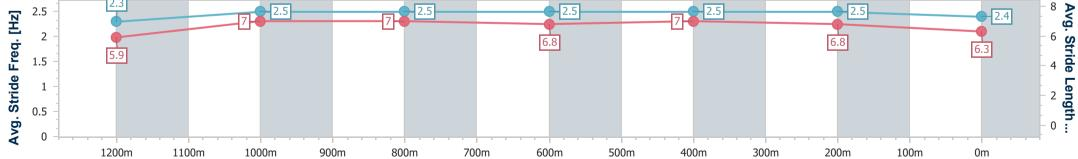
Page 4/11

Track Rating: Heavy 8, Weather: Showery, Rail Position: True

data processed by

Section	Overall	1200m	1000m	800m	600m	400m	200m
Section Times	1:20.29 [2] (0:08.31)	1:11.98 [9] (0:11.31)	1:00.67 [8] (0:11.52)	0:49.15 [8] (0:12.24)	0:36.91 [6] (0:11.55)	0:25.36 [5] (0:11.82)	0:13.54 [2] (0:13.54)
Average Speed [km/h]	43.6	63.7	62.4	60.4	62.4	61.0	53.2
Top Speed [km/h]	59.7	65.7	65.4	62.4	63.6	63.5	57.5
Avg. Dist. to Rail [m]	8.8	1.2	0.9	3.2	4.0	5.8	7.8
Avg. Stride Freq. [Hz]	2.3	2.5	2.5	2.5	2.5	2.5	2.4
Avg. Stride Length [m]	5.9	7.0	7.0	6.8	7.0	6.8	6.3





Report Created: Fri 5 April 2024 15:59 GMT+10

[] Ranking at each section and finish

-:--- No data available at this section

Horse/Jockey NameTime To TurnFinal Rank3Fastest Section Time (Section)0:07.89 (Overall)Top Speed [km/h] (Section)65.8 (1200m)Race StateFinished

Rockhampton QLD Professional Race 4: ALLENSTOWN SQUARE MEATS QTIS Three-Year-Old Maiden Handicap - 1300m 05 April 2024 - 15:27



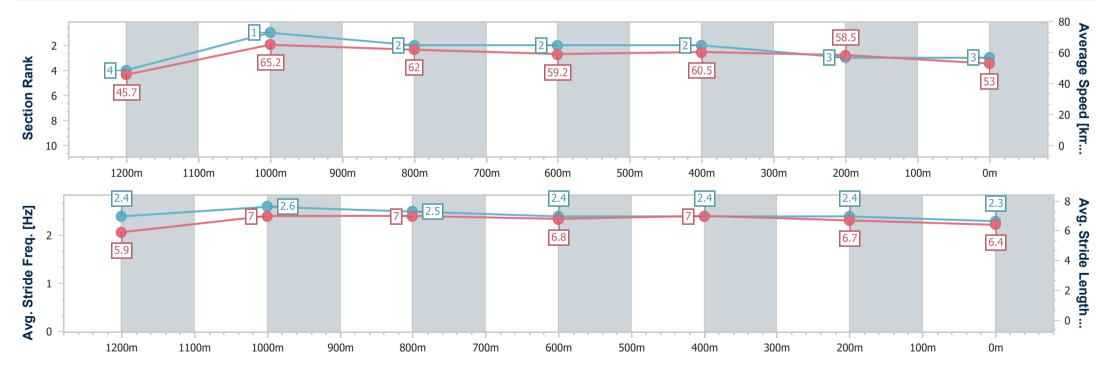
Page 5/11

TRIPLESDATA

Track Rating: Heavy 8, Weather: Showery, Rail Position: True

data processed by

Section	Overall	1200m	1000m	800m	600m	400m	200m
Section Times	1:20.76 [3] (0:07.89)	1:12.87 [4] (0:11.03)	1:01.84 [1] (0:11.62)	0:50.22 [2] (0:12.40)	0:37.82 [2] (0:11.93)	0:25.89 [2] (0:12.32)	0:13.57 [3] (0:13.57)
Average Speed [km/h]	45.7	65.2	62.0	59.2	60.5	58.5	53.0
Top Speed [km/h]	63.8	65.8	64.1	61.7	61.3	60.4	56.1
Avg. Dist. to Rail [m]	4.6	0.6	0.3	2.2	4.5	4.9	5.4
Avg. Stride Freq. [Hz]	2.4	2.6	2.5	2.4	2.4	2.4	2.3
Avg. Stride Length [m]	5.9	7.0	7.0	6.8	7.0	6.7	6.4



Report Created: Fri 5 April 2024 15:59 GMT+10

[] Ranking at each section and finish

-:--- No data available at this section

1	

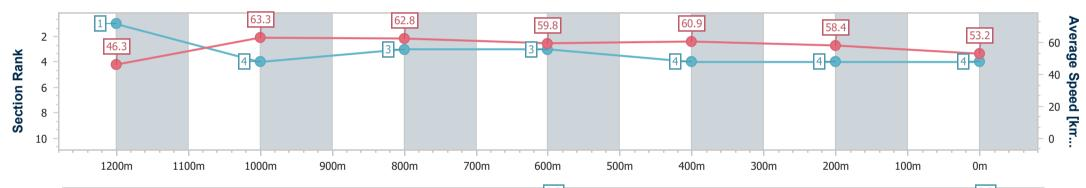
Horse/Jockey NameRiverview RedFinal Rank4Fastest Section Time (Section)0:07.78 (Overall)Top Speed [km/h] (Section)64.8 (1000m)Race StateFinished

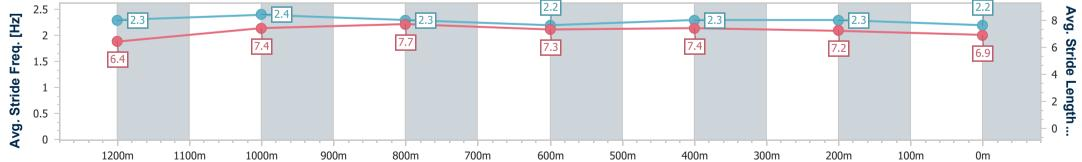
Rockhampton QLD Professional Race 4: ALLENSTOWN SQUARE MEATS QTIS Three-Year-Old Maiden Handicap - 1300m 05 April 2024 - 15:27



Track Rating: Heavy 8, Weather: Showery, Rail Position: True

Section	Overall	1200m	1000m	800m	600m	400m	200m
Section Times	1:20.78 [4] (0:07.78)	1:13.00 [1] (0:11.41)	1:01.59 [4] (0:11.54)	0:50.05 [3] (0:12.32)	0:37.73 [3] (0:11.87)	0:25.86 [4] (0:12.33)	0:13.53 [4] (0:13.53)
Average Speed [km/h]	46.3	63.3	62.8	59.8	60.9	58.4	53.2
Top Speed [km/h]	61.1	64.4	64.8	60.6	61.7	60.5	56.1
Avg. Dist. to Rail [m]	6.9	2.1	1.4	2.8	4.8	6.1	8.2
Avg. Stride Freq. [Hz]	2.3	2.4	2.3	2.2	2.3	2.3	2.2
Avg. Stride Length [m]	6.4	7.4	7.7	7.3	7.4	7.2	6.9





Report Created: Fri 5 April 2024 15:59 GMT+10

[] Ranking at each section and finish

-:--- No data available at this section

NA No data available



Page 6/11

1	

Horse/Jockey Name	Me Time	
Final Rank	5	
Fastest Section Time (Section)	0:07.79 (Overall)	Ũ
Top Speed [km/h] (Section)	64.4 (1000m)	RACING
Race State	Finished	QUEENSLAND

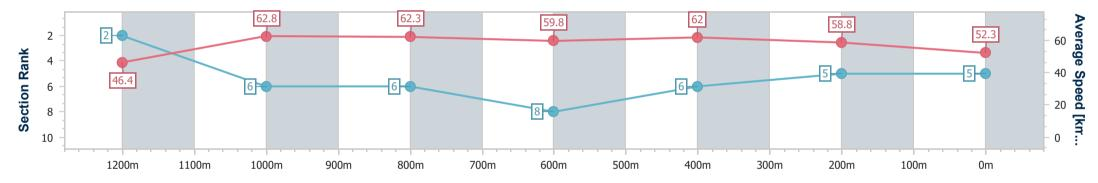


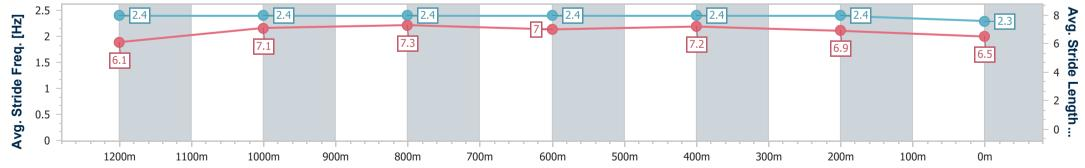
Page 7/11

Track Rating: Heavy 8, Weather: Showery, Rail Position: True

data processed by

Section	Overall	1200m	1000m	800m	600m	400m	200m
Section Times	1:21.11 [5] (0:07.79)	1:13.32 [2] (0:11.52)	1:01.80 [6] (0:11.59)	0:50.21 [6] (0:12.55)	0:37.66 [8] (0:11.69)	0:25.97 [6] (0:12.23)	0:13.74 [5] (0:13.74)
Average Speed [km/h]	46.4	62.8	62.3	59.8	62.0	58.8	52.3
Top Speed [km/h]	61.6	64.2	64.4	62.1	62.7	61.7	55.4
Avg. Dist. to Rail [m]	9.0	2.8	1.0	5.0	8.1	9.2	9.0
Avg. Stride Freq. [Hz]	2.4	2.4	2.4	2.4	2.4	2.4	2.3
Avg. Stride Length [m]	6.1	7.1	7.3	7.0	7.2	6.9	6.5





Report Created: Fri 5 April 2024 15:59 GMT+10

[] Ranking at each section and finish

-:--- No data available at this section

Horse/Jockey Name	Sombor Shuffle	
Final Rank	6	
Fastest Section Time (Section)	0:07.92 (Overall)	Ũ
Top Speed [km/h] (Section)	65.0 (1200m)	RACING
Race State	Finished	QUEENSLAND

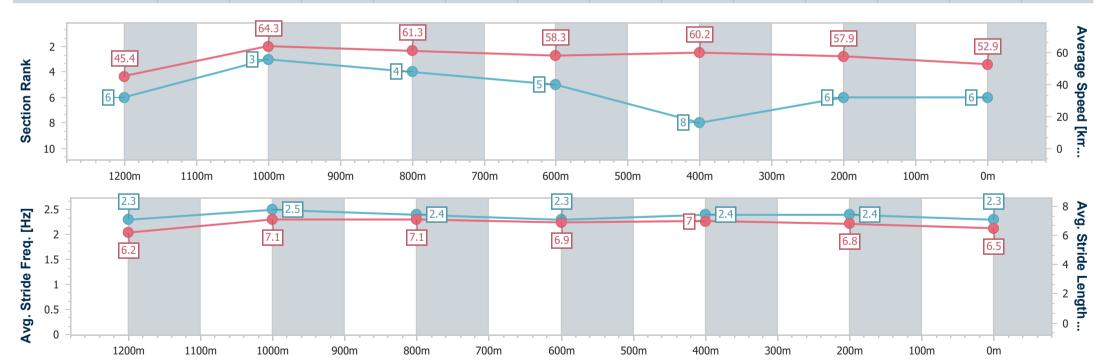


Page 8/11

data processed by

Track Rating: Heavy 8, Weather: Showery, Rail Position: True

Section	Overall	1200m	1000m	800m	600m	400m	200m			
Section Times	1:21.28 [6] (0:07.92)	1:13.36 [6] (0:11.17)	1:02.19 [3] (0:11.70)	0:50.49 [4] (0:12.47)	0:38.02 [5] (0:11.97)	0:26.05 [8] (0:12.46)	0:13.59 [6] (0:13.59)			
Average Speed [km/h]	45.4	64.3	61.3	58.3	60.2	57.9	52.9			
Top Speed [km/h]	62.8	65.0	63.8	60.8	61.3	59.9	56.1			
Avg. Dist. to Rail [m]	1.9	2.1	1.2	1.2	1.5	2.2	4.1			
Avg. Stride Freq. [Hz]	2.3	2.5	2.4	2.3	2.4	2.4	2.3			
Avg. Stride Length [m]	6.2	7.1	7.1	6.9	7.0	6.8	6.5			



Report Created: Fri 5 April 2024 15:59 GMT+10

[] Ranking at each section and finish

-:--- No data available at this section

Horse/Jockey Name	Biker	
Final Rank	7	
Fastest Section Time (Section)	0:08.07 (Overall)	Ũ
Top Speed [km/h] (Section)	66.2 (1200m)	RACING
Race State	Finished	QUEENSLAND

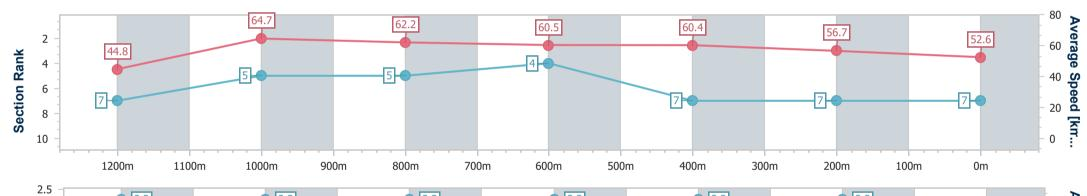


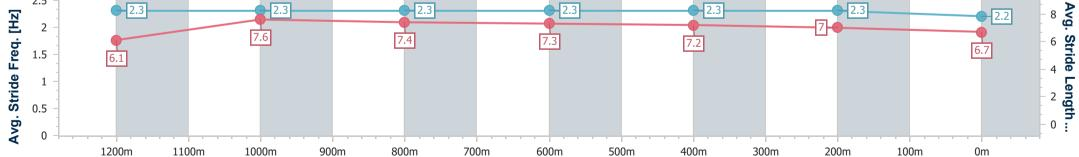
Page 9/11

Track Rating: Heavy 8, Weather: Showery, Rail Position: True

data processed by

Section	Overall	1200m	1000m	800m	600m	400m	200m
Section Times	1:21.54 [7] (0:08.07)	1:13.47 [7] (0:11.15)	1:02.32 [5] (0:11.62)	0:50.70 [5] (0:12.37)	0:38.33 [4] (0:11.96)	0:26.37 [7] (0:12.69)	0:13.68 [7] (0:13.68)
Average Speed [km/h]	44.8	64.7	62.2	60.5	60.4	56.7	52.6
Top Speed [km/h]	61.0	66.2	65.5	61.0	61.0	60.0	53.9
Avg. Dist. to Rail [m]	7.1	0.9	0.8	4.6	9.2	10.5	9.5
Avg. Stride Freq. [Hz]	2.3	2.3	2.3	2.3	2.3	2.3	2.2
Avg. Stride Length [m]	6.1	7.6	7.4	7.3	7.2	7.0	6.7





Report Created: Fri 5 April 2024 15:59 GMT+10

[] Ranking at each section and finish

-:--- No data available at this section

Horse/Jockey Name	Andyorse	
Final Rank	8	
Fastest Section Time (Section)	0:07.90 (Overall)	Ũ
Top Speed [km/h] (Section)	63.7 (1200m)	RACING
Race State	Finished	QUEENSLAND

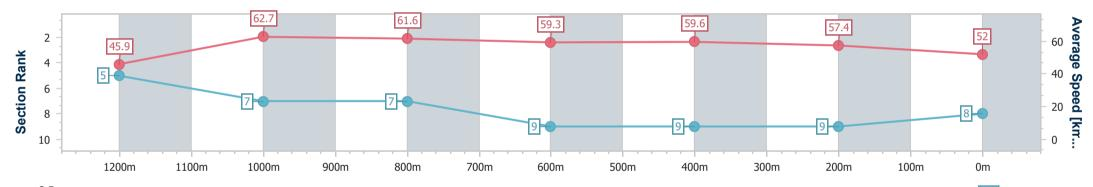


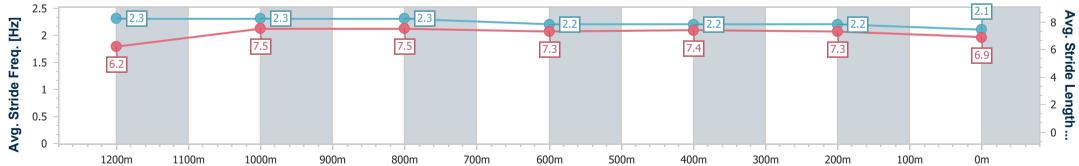
Page 10/11

Track Rating: Heavy 8, Weather: Showery, Rail Position: True

data processed by

Section	Overall	1200m	1000m	800m	600m	400m	200m
Section Times	1:21.97 [8] (0:07.90)	1:14.07 [5] (0:11.52)	1:02.55 [7] (0:11.71)	0:50.84 [7] (0:12.35)	0:38.49 [9] (0:12.10)	0:26.39 [9] (0:12.54)	0:13.85 [9] (0:13.85)
Average Speed [km/h]	45.9	62.7	61.6	59.3	59.6	57.4	52.0
Top Speed [km/h]	61.4	63.7	63.3	60.6	61.4	59.7	55.0
Avg. Dist. to Rail [m]	11.9	4.1	0.6	2.1	5.5	8.2	7.7
Avg. Stride Freq. [Hz]	2.3	2.3	2.3	2.2	2.2	2.2	2.1
Avg. Stride Length [m]	6.2	7.5	7.5	7.3	7.4	7.3	6.9





Report Created: Fri 5 April 2024 15:59 GMT+10

[] Ranking at each section and finish

-:--- No data available at this section

T

Horse/Jockey Name	Midthunder	
Final Rank	9	
Fastest Section Time (Section)	0:07.84 (Overall)	Ũ
Top Speed [km/h] (Section)	66.7 (1000m)	RACING
Race State	Finished	QUEENSLAND

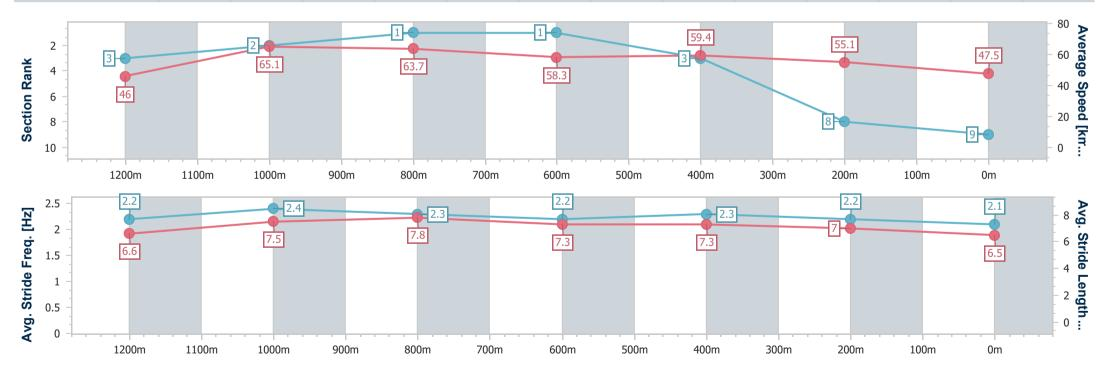


Page 11/11

data processed by

Track Rating: Heavy 8, Weather: Showery, Rail Position: True

Section	Overall	1200m	1000m	800m	600m	400m	200m			
Section Times	1:23.10 [9] (0:07.84)	1:15.26 [3] (0:11.09)	1:04.17 [2] (0:11.32)	0:52.85 [1] (0:12.51)	0:40.34 [1] (0:12.13)	0:28.21 [3] (0:13.06)	0:15.15 [8] (0:15.15)			
Average Speed [km/h]	46.0	65.1	63.7	58.3	59.4	55.1	47.5			
Top Speed [km/h]	63.4	66.0	66.7	60.4	60.1	58.3	52.2			
Avg. Dist. to Rail [m]	5.8	1.3	0.9	1.5	2.9	5.3	6.1			
Avg. Stride Freq. [Hz]	2.2	2.4	2.3	2.2	2.3	2.2	2.1			
Avg. Stride Length [m]	6.6	7.5	7.8	7.3	7.3	7.0	6.5			



Report Created: Fri 5 April 2024 15:59 GMT+10

[] Ranking at each section and finish

-:--- No data available at this section