

Rockhampton QLD Professional

Race 1: LEN MILNER MEMORIAL TROPHY Maiden Handicap - 1050m

05 April 2024 - 13:37



Track Rating: Soft 6, Weather: Showery, Rail Position: True

Section Field		5				Overall 1:01.39 (0:04.36)	1000m 0:57.03 (0:11.22)	800m 0:45.81 (0:11.54)	600m 0:34.27 (0:10.96)	400m 0:23.31 (0:11.04)	200m 0:12.27 (0:12.27)		Last 600m 0:34.27	
Rank	TAE	B Horse/Jockey	Barrier	Top Speed [km/h]	Fastest Section							Margin		Distance Travelled [m]
1	2	HELL	2	68.2	0:04.47	1:01.39 [1]	0:56.92 [4]	0:45.79 [2]	0:34.27 [1]	0:23.31 [1]	0:12.27 [1]	1:01.39	0:34.27	
		Warwick Satherley		600m	Overall	(0:04.47)	(0:11.13)	(0:11.52)	(0:10.96)	(0:11.04)	(0:12.27)			
2	11	DIVINE KAMEHALANI	11	67.4	0:04.73	1:02.04 [2]	0:57.31 [9]	0:45.99 [6]	0:34.38 [7]	0:23.50 [5]	0:12.37 [2]	3.81L	0:34.38	-3
		Melea Castle		1000m	Overall	(0:04.73)	(0:11.32)	(0:11.61)	(0:10.88)	(0:11.13)	(0:12.37)			
3	8	CUMIN SPINNER	8	67.0	0:04.51	1:02.14 [3]	0:57.63 [5]	0:46.02 [8]	0:34.37 [9]	0:23.48 [6]	0:12.28 [3]	4.44L	0:34.37	+3
		Justin Stanley		600m	Overall	(0:04.51)	(0:11.61)	(0:11.65)	(0:10.89)	(0:11.20)	(0:12.28)			
4	3	FLAWLESS AMBITION	3	67.1	0:04.56	1:02.52 [4]	0:57.96 [6]	0:46.76 [3]	0:35.18 [4]	0:24.16 [2]	0:12.63 [4]	6.68L	0:35.18	-2
		Damien Boutet		1000m	Overall	(0:04.56)	(0:11.20)	(0:11.58)	(0:11.02)	(0:11.53)	(0:12.63)			
5	10	STREET NEEDS	10	66.8	0:04.90	1:02.59 [5]	0:57.69 [10]	0:46.06 [11]	0:34.51 [11]	0:23.45 [11]	0:12.13 [9]	7.07L	0:34.51	+0
		Tasha Chambers		600m	Overall	(0:04.90)	(0:11.63)	(0:11.55)	(0:11.06)	(0:11.32)	(0:12.13)			
6	1	DIAMOND SKY	1	66.0	0:05.00	1:02.66 [6]	0:57.66 [11]	0:46.28 [10]	0:34.91 [8]	0:23.78 [9]	0:12.38 [7]	7.5L	0:34.91	+0
		Ashley Butler		600m	Overall	(0:05.00)	(0:11.38)	(0:11.37)	(0:11.13)	(0:11.40)	(0:12.38)			
7	12	HEDON'TWANTME	12	65.6	0:04.36	1:02.88 [7]	0:58.52 [1]	0:47.02 [5]	0:35.60 [3]	0:24.43 [4]	0:12.67 [5]	8.76L	0:35.60	-3
		Alisha Donald		1000m	Overall	(0:04.36)	(0:11.50)	(0:11.42)	(0:11.17)	(0:11.76)	(0:12.67)			
8	5	RUMBLING BOY	5	66.3	0:04.65	1:03.03 [8]	0:58.38 [8]	0:46.94 [7]	0:35.45 [6]	0:24.36 [7]	0:12.75 [6]	9.64L	0:35.45	-3
		Olivia Kendal		600m	Overall	(0:04.65)	(0:11.44)	(0:11.49)	(0:11.09)	(0:11.61)	(0:12.75)			
9	7	SALEM	7	66.9	0:04.60	1:03.32 [9]	0:58.72 [7]	0:47.11 [9]	0:35.45 [10]	0:24.46 [8]	0:12.96 [8]	11.37L	0:35.45	-2
		Les Tilley		600m	Overall	(0:04.60)	(0:11.61)	(0:11.66)	(0:10.99)	(0:11.50)	(0:12.96)			
10	6	LITTLE MISS BELLE	6	66.6	0:04.41	1:04.03 [10]	0:59.62 [2]	0:48.45 [1]	0:36.89 [2]	0:25.60 [3]	0:13.51 [10]	15.56L	0:36.89	-5
		Colin Lennon		1000m	Overall	(0:04.41)	(0:11.17)	(0:11.56)	(0:11.29)	(0:12.09)	(0:13.51)			

Scratched: Hi Jules (#4)

Report Created: Fri 5 April 2024 14:38 GMT+10 (Note: Timing is based on position data)

- [] Ranking at each section and finish
- -:--- No data available at this section

NA No data available

SCN Saddle cloth number DNF Did not finish

Did Hot IIIIa

DNT Did not track



Page 1/13



Rockhampton QLD Professional

Race 1: LEN MILNER MEMORIAL TROPHY Maiden Handicap - 1050m

05 April 2024 - 13:37



Track Rating: Soft 6, Weather: Showery, Rail Position: True

Sectio Field						Overall 1:01.39 (0:04.36)	1000m 0:57.03 (0:11.22)	800m 0:45.81 (0:11.54)	600m 0:34.27 (0:10.96)	400m 0:23.31 (0:11.04)	200m 0:12.27 (0:12.27)		Last 600m 0:34.27	
Rank	TAB	Horse/Jockey	Barrier	Top Speed [km/h]	Fastest Section							Margin		Distance Travelled [m]
11	9	RAPID INSTINCT	9	65.4	0:04.46	1:04.25 [11]	0:59.79 [3]	0:48.43 [4]	0:36.68 [5]	0:25.36 [10]	0:13.40 [11]	16.84L	0:36.68	+2
		Madeleine Wishart		800m	Overall	(0:04.46)	(0:11.36)	(0:11.75)	(0:11.32)	(0:11.96)	(0:13.40)			

Scratched: Hi Jules (#4)

Report Created: Fri 5 April 2024 14:38 GMT+10 (Note: Timing is based on position data)

- [] Ranking at each section and finish
- No data available at this section -0----

No data available NA

SCN Saddle cloth number DNF Did not finish DNT

Did not track



Page 2/13

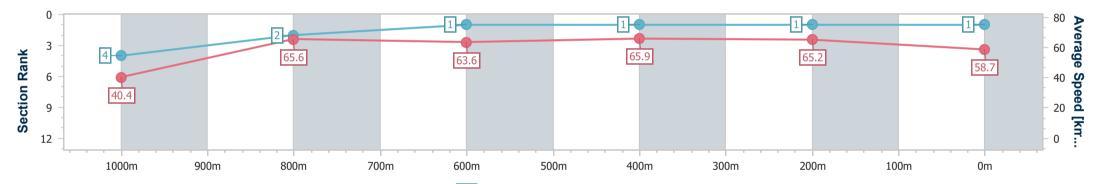
Horse/Jockey Name	Hell	
Final Rank	1	
Fastest Section Time (Section)	0:04.47 (Overall)	Ũ
Top Speed [km/h] (Section)	68.2 (600m)	RACING
Race State	Finished	QUEENSLAND

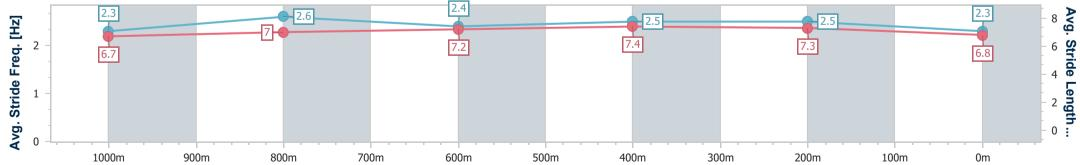
Rockhampton QLD Professional Race 1: LEN MILNER MEMORIAL TROPHY Maiden Handicap 1050m 05 April 2024 - 13:37



Track Rating: Soft 6, Weather: Showery, Rail Position: True

Section	Overall	1000m	800m	600m	400m	200m				
Section Times	1:01.39 [1] (0:04.47)	0:56.92 [4] (0:11.13)	0:45.79 [2] (0:11.52)	0:34.27 [1] (0:10.96)	0:23.31 [1] (0:11.04)	0:12.27 [1] (0:12.27)				
Average Speed [km/h]	40.4	65.6	63.6	65.9	65.2	58.7				
Top Speed [km/h]	59.3	67.7	65.2	68.2	67.1	63.9				
Avg. Dist. to Rail [m]	12.9	4.3	2.2	4.0	3.7	3.6				
Avg. Stride Freq. [Hz]	2.3	2.6	2.4	2.5	2.5	2.3				
Avg. Stride Length [m]	6.7	7.0	7.2	7.4	7.3	6.8				





Report Created: Fri 5 April 2024 14:38 GMT+10

Ranking at each section and finish []

No data available at this section -0----

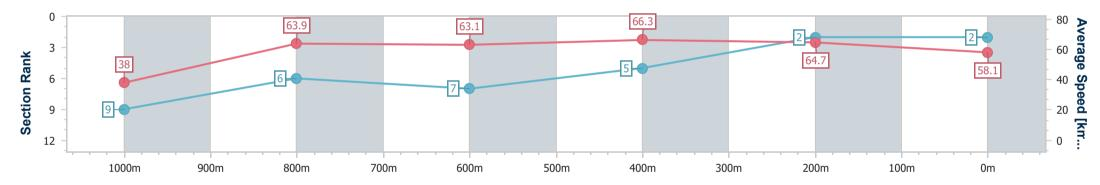
No data available NA

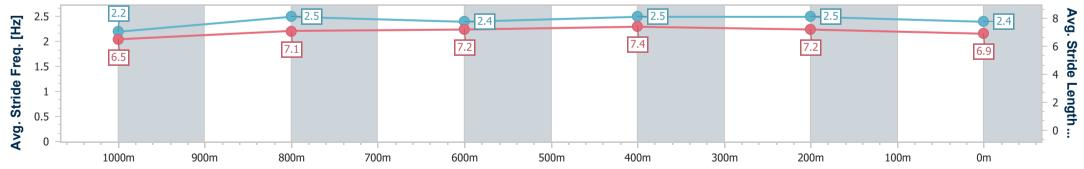


Page 3/13

Horse/Jockey Name	Divine Kamehalani			
Final Rank	2	\sim	Rockhampton QLD Professional	
Fastest Section Time (Section)	0:04.73 (Overall)	Ŭ	Race 1: LEN MILNER MEMORIAL TROPHY Maiden Handicap - 1050m	
Top Speed [km/h] (Section)	67.4 (1000m)		05 April 2024 - 13:37	Callaghan Park
Race State	Finished	QUEENSLAND	Track Rating: Soft 6, Weather: Showery, Rail Position: True	ROCKHAMPTON JOCKEY CLUB 🚟

Section	Overall	1000m	800m	600m	400m	200m				
Section Times	1:02.04 [2] (0:04.73)	0:57.31 [9] (0:11.32)	0:45.99 [6] (0:11.61)	0:34.38 [7] (0:10.88)	0:23.50 [5] (0:11.13)	0:12.37 [2] (0:12.37)				
Average Speed [km/h]	38.0	63.9	63.1	66.3	64.7	58.1				
Top Speed [km/h]	56.0	67.4	64.4	67.3	65.9	62.1				
Avg. Dist. to Rail [m]	6.3	1.2	2.0	3.9	6.3	5.4				
Avg. Stride Freq. [Hz]	2.2	2.5	2.4	2.5	2.5	2.4				
Avg. Stride Length [m]	6.5	7.1	7.2	7.4	7.2	6.9				





Page 4/13

data processed by

Report Created: Fri 5 April 2024 14:38 GMT+10

[] Ranking at each section and finish

-:--.- No data available at this section

Horse/Jockey Name	Cumin Spinner		
Final Rank	3	\sim	Ro
Fastest Section Time (Section)	0:04.51 (Overall)	i i i i i i i i i i i i i i i i i i i	Race 1: LEN M
Top Speed [km/h] (Section)	67.0 (600m)	RACING	
Race State	Finished	QUEENSLAND	Track Rating

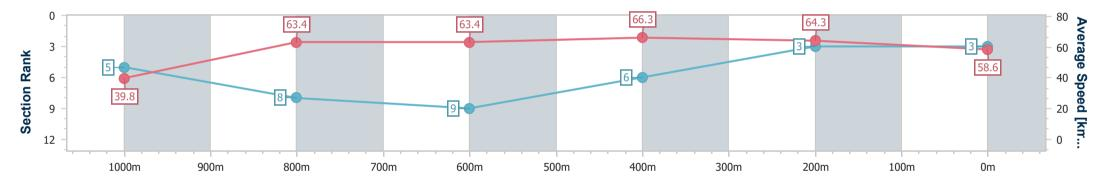


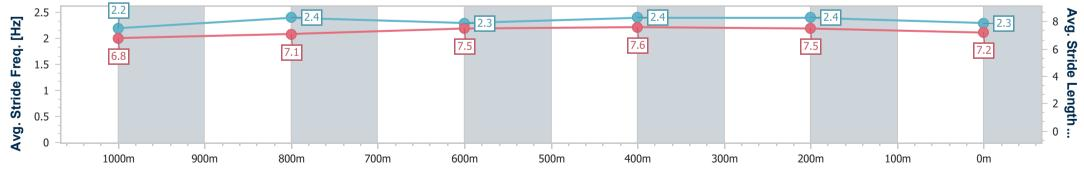
Page 5/13

Track Rating: Soft 6, Weather: Showery, Rail Position: True

data processed by

Section	Overall	1000m	800m	600m	400m	200m				
Section Times	1:02.14 [3] (0:04.51)	0:57.63 [5] (0:11.61)	0:46.02 [8] (0:11.65)	0:34.37 [9] (0:10.89)	0:23.48 [6] (0:11.20)	0:12.28 [3] (0:12.28)				
Average Speed [km/h]	39.8	63.4	63.4	66.3	64.3	58.6				
Top Speed [km/h]	55.8	66.6	65.0	67.0	66.4	62.3				
Avg. Dist. to Rail [m]	14.2	5.7	3.0	7.0	8.4	7.5				
Avg. Stride Freq. [Hz]	2.2	2.4	2.3	2.4	2.4	2.3				
Avg. Stride Length [m]	6.8	7.1	7.5	7.6	7.5	7.2				



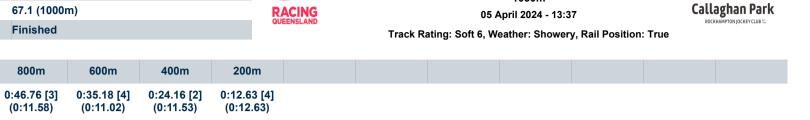


Report Created: Fri 5 April 2024 14:38 GMT+10

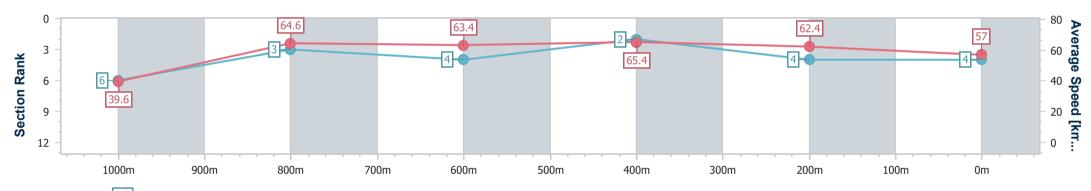
[] Ranking at each section and finish

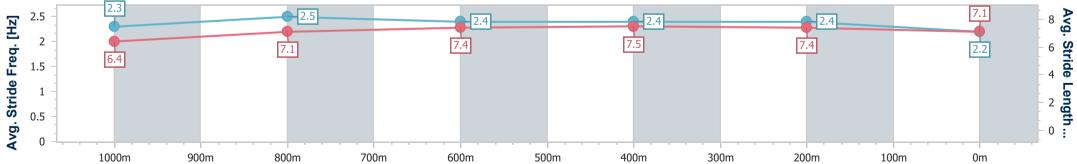
-:--- No data available at this section

Horse/Jockey Name	Flawless Ambition		
Final Rank	4		Rockhampton QLD Professional
Fastest Section Time (Section)	0:04.56 (Overall)	U U	Race 1: LEN MILNER MEMORIAL TROPHY Maiden Handicap - 1050m
Top Speed [km/h] (Section)	67.1 (1000m)	RACING	05 April 2024 - 13:37
Race State	Finished	QUEENSLAND	Track Rating: Soft 6, Weather: Showery, Rail Position: True



Average Speed [km/h]	39.6	64.6	63.4	65.4	62.4	57.0			
Top Speed [km/h]	55.5	67.1	66.6	66.2	65.1	60.0			
Avg. Dist. to Rail [m]	7.6	2.1	2.5	4.1	4.0	4.2			
Avg. Stride Freq. [Hz]	2.3	2.5	2.4	2.4	2.4	2.2			
Avg. Stride Length [m]	6.4	7.1	7.4	7.5	7.4	7.1			





Report Created: Fri 5 April 2024 14:38 GMT+10

[] Ranking at each section and finish

-:--- No data available at this section

NA No data available

Section

Section Times

Overall

1:02.52 [4] (0:04.56) 1000m

0:57.96 [6] (0:11.20)



Page 6/13

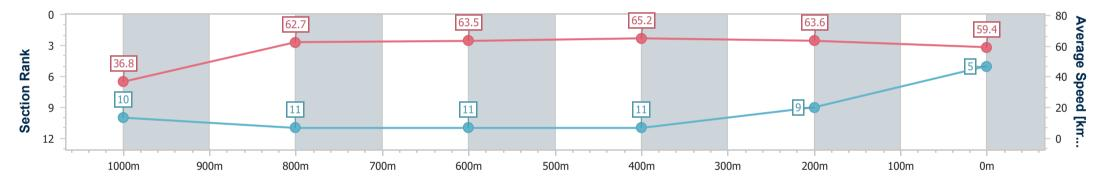
1	

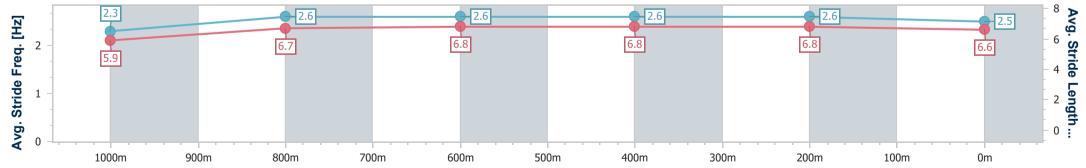
Horse/Jockey Name	Street Needs	
Final Rank	5	
Fastest Section Time (Section)	0:04.90 (Overall)	Ũ
Top Speed [km/h] (Section)	66.8 (600m)	RACING
Race State	Finished	QUEENSLAND



Track Rating: Soft 6, Weather: Showery, Rail Position: True

Section	Overall	1000m	800m	600m	400m	200m				
Section Times	1:02.59 [5] (0:04.90)	0:57.69 [10] (0:11.63)	0:46.06 [11] (0:11.55)	0:34.51 [11] (0:11.06)	0:23.45 [11] (0:11.32)	0:12.13 [9] (0:12.13)				
Average Speed [km/h]	36.8	62.7	63.5	65.2	63.6	59.4				
Top Speed [km/h]	55.4	65.0	65.0	66.8	65.9	62.2				
Avg. Dist. to Rail [m]	9.2	3.3	2.1	7.1	8.5	8.2				
Avg. Stride Freq. [Hz]	2.3	2.6	2.6	2.6	2.6	2.5				
Avg. Stride Length [m]	5.9	6.7	6.8	6.8	6.8	6.6				





Report Created: Fri 5 April 2024 14:38 GMT+10

[] Ranking at each section and finish

-:--- No data available at this section

NA No data available



Page 7/13

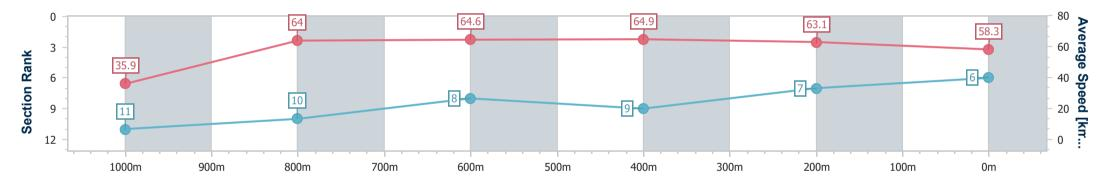
Horse/Jockey Name	Diamond Sky
Final Rank	6
Fastest Section Time (Section)	0:05.00 (Overall)
Top Speed [km/h] (Section)	66.0 (600m)
Race State	Finished

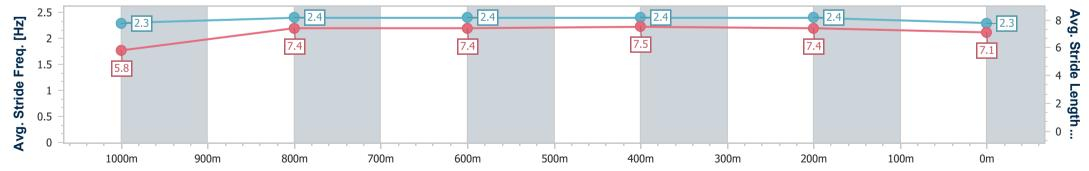


Track Rating: Soft 6, Weather: Showery, Rail Position: True

Section	Overall	1000m	800m	600m	400m	200m				
Section Times	1:02.66 [6] (0:05.00)	0:57.66 [11] (0:11.38)	0:46.28 [10] (0:11.37)	0:34.91 [8] (0:11.13)	0:23.78 [9] (0:11.40)	0:12.38 [7] (0:12.38)				
Average Speed [km/h]	35.9	64.0	64.6	64.9	63.1	58.3				
Top Speed [km/h]	57.4	65.5	65.7	66.0	65.2	60.7				
Avg. Dist. to Rail [m]	10.8	3.7	2.3	7.3	9.4	9.5				
Avg. Stride Freq. [Hz]	2.3	2.4	2.4	2.4	2.4	2.3				
Avg. Stride Length [m]	5.8	7.4	7.4	7.5	7.4	7.1				

RACING





Report Created: Fri 5 April 2024 14:38 GMT+10

[] Ranking at each section and finish

-:--- No data available at this section

NA No data available



Page 8/13

Horse/Jockey Name	Hedon'twantme		
Final Rank	7	\sim	Rockhampt
Fastest Section Time (Section)	0:04.36 (Overall)	Ú	Race 1: LEN MILNER MEN
Top Speed [km/h] (Section)	65.6 (1000m)	RACING	05 A
Race State	Finished	QUEENSLAND	Track Rating: Soft 6, We



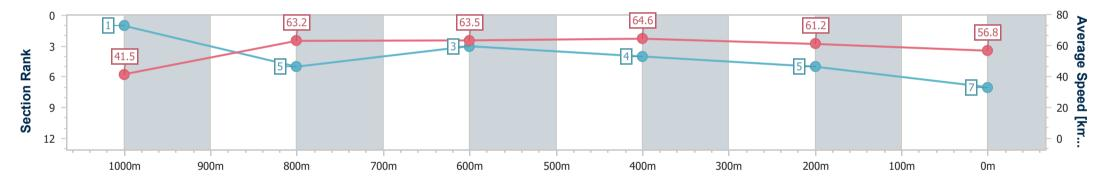


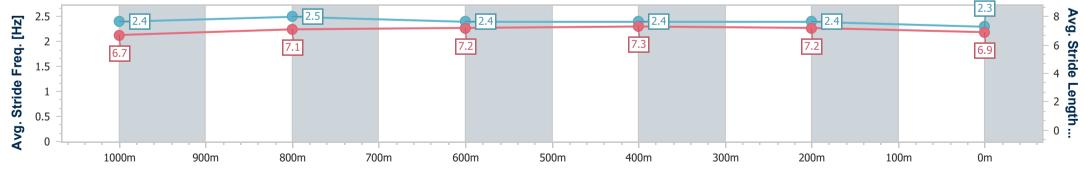
Page 9/13

Track Rating: Soft 6, Weather: Showery, Rail Position: True

data processed by

Section	Overall	1000m	800m	600m	400m	200m				
Section Times	1:02.88 [7] (0:04.36)	0:58.52 [1] (0:11.50)	0:47.02 [5] (0:11.42)	0:35.60 [3] (0:11.17)	0:24.43 [4] (0:11.76)	0:12.67 [5] (0:12.67)				
Average Speed [km/h]	41.5	63.2	63.5	64.6	61.2	56.8				
Top Speed [km/h]	56.6	65.6	64.6	65.2	64.0	60.2				
Avg. Dist. to Rail [m]	6.1	1.7	1.2	2.2	3.5	3.5				
Avg. Stride Freq. [Hz]	2.4	2.5	2.4	2.4	2.4	2.3				
Avg. Stride Length [m]	6.7	7.1	7.2	7.3	7.2	6.9				





Report Created: Fri 5 April 2024 14:38 GMT+10

[] Ranking at each section and finish

-:--- No data available at this section

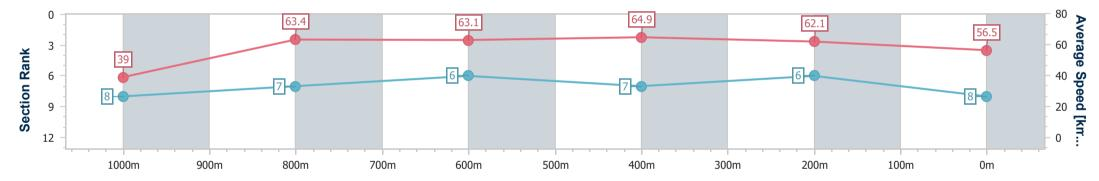
Horse
Final
Faste
Top S
Race

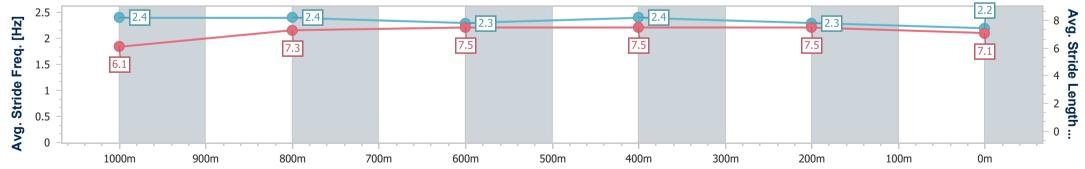
orse/Jockey Name	Rumbling Boy	
nal Rank	8	
astest Section Time (Section)	0:04.65 (Overall)	Ũ
op Speed [km/h] (Section)	66.3 (600m)	RACING
ace State	Finished	QUEENSLAND



Track Rating: Soft 6, Weather: Showery, Rail Position: True

Section	Overall	1000m	800m	600m	400m	200m			
Section Times	1:03.03 [8] (0:04.65)	0:58.38 [8] (0:11.44)	0:46.94 [7] (0:11.49)	0:35.45 [6] (0:11.09)	0:24.36 [7] (0:11.61)	0:12.75 [6] (0:12.75)			
Average Speed [km/h]	39.0	63.4	63.1	64.9	62.1	56.5			
Top Speed [km/h]	57.0	65.3	64.1	66.3	64.7	59.9			
Avg. Dist. to Rail [m]	10.5	3.0	1.0	4.5	7.2	7.3			
Avg. Stride Freq. [Hz]	2.4	2.4	2.3	2.4	2.3	2.2			
Avg. Stride Length [m]	6.1	7.3	7.5	7.5	7.5	7.1			





Report Created: Fri 5 April 2024 14:38 GMT+10

[] Ranking at each section and finish

-:--- No data available at this section

NA No data available



Page 10/13

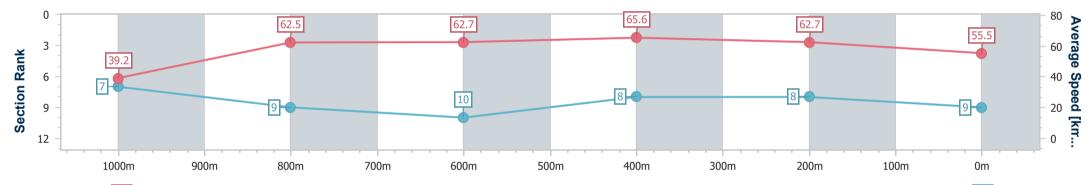
'	

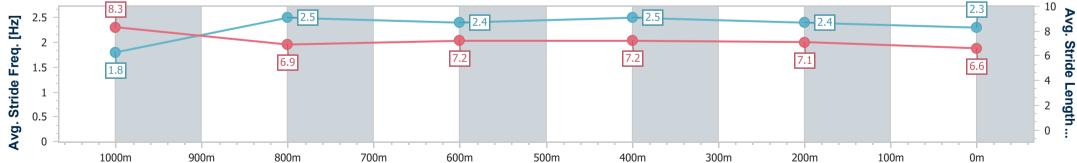
Horse/Jockey Name	Salem	
Final Rank	9	
Fastest Section Time (Section)	0:04.60 (Overall)	Ũ
Top Speed [km/h] (Section)	66.9 (600m)	RACING
Race State	Finished	QUEENSLAND



Track Rating: Soft 6, Weather: Showery, Rail Position: True

Section	Overall	1000m	800m	600m	400m	200m				
Section Times	1:03.32 [9] (0:04.60)	0:58.72 [7] (0:11.61)	0:47.11 [9] (0:11.66)	0:35.45 [10] (0:10.99)	0:24.46 [8] (0:11.50)	0:12.96 [8] (0:12.96)				
Average Speed [km/h]	39.2	62.5	62.7	65.6	62.7	55.5				
Top Speed [km/h]	55.9	65.4	65.3	66.9	65.8	60.3				
Avg. Dist. to Rail [m]	8.9	2.7	1.8	3.0	5.1	5.6				
Avg. Stride Freq. [Hz]	1.8	2.5	2.4	2.5	2.4	2.3				
Avg. Stride Length [m]	8.3	6.9	7.2	7.2	7.1	6.6				





Report Created: Fri 5 April 2024 14:38 GMT+10

[] Ranking at each section and finish

-:--- No data available at this section

NA No data available



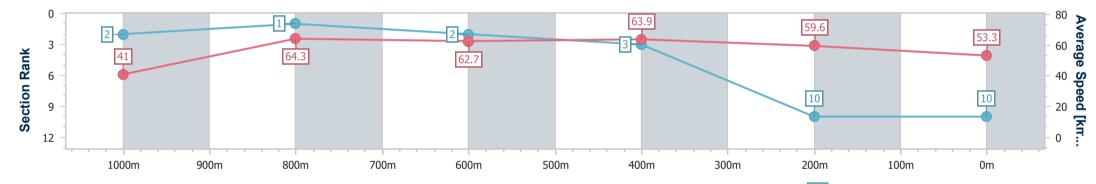
Page 11/13

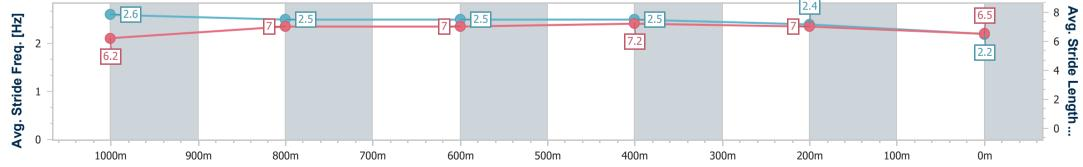
	Horse/Jockey Name	Little Miss Belle		
	Final Rank	10	\sim	Rock
	Fastest Section Time (Section)	0:04.41 (Overall)	U U	Race 1: LEN MILNE
	Top Speed [km/h] (Section)	66.6 (1000m)	RACING	
	Race State	Finished	QUEENSLAND	Track Rating: So



Track Rating: Soft 6, Weather: Showery, Rail Position: True

Section	Overall	1000m	800m	600m	400m	200m			
Section Times	1:04.03 [10] (0:04.41)	0:59.62 [2] (0:11.17)	0:48.45 [1] (0:11.56)	0:36.89 [2] (0:11.29)	0:25.60 [3] (0:12.09)	0:13.51 [10] (0:13.51)			
Average Speed [km/h]	41.0	64.3	62.7	63.9	59.6	53.3			
Top Speed [km/h]	57.6	66.6	64.8	65.7	62.6	59.3			
Avg. Dist. to Rail [m]	6.3	1.2	1.2	2.3	2.3	2.2			
Avg. Stride Freq. [Hz]	2.6	2.5	2.5	2.5	2.4	2.2			
Avg. Stride Length [m]	6.2	7.0	7.0	7.2	7.0	6.5			





Report Created: Fri 5 April 2024 14:38 GMT+10

[] Ranking at each section and finish

-:--- No data available at this section

NA No data available



Page 12/13

Но
Fin
Fas
Το
Ra

orse/Jockey Name Rapid Instinct	
inal Rank 11	$\boldsymbol{\boldsymbol{\cap}}$
astest Section Time (Section) 0:04.46 (Overall)	Ū.
	RACING
ace State Finished	QUEENSLAND

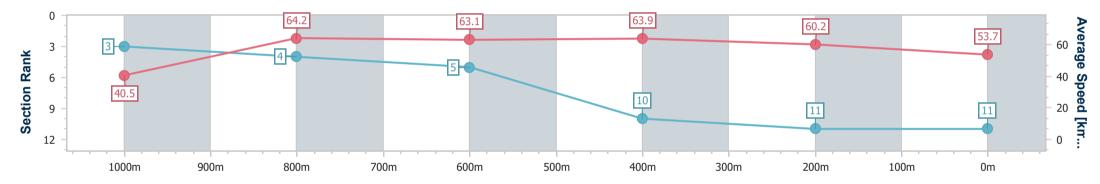


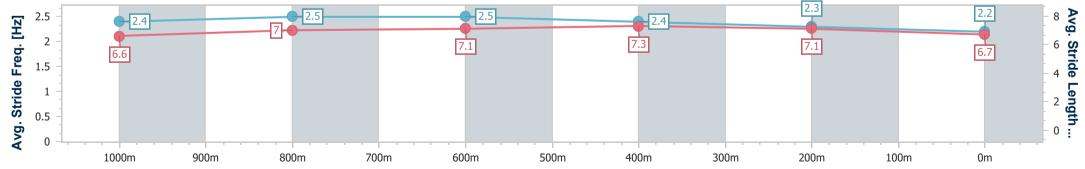
Page 13/13

data processed by

Track Rating: Soft 6, Weather: Showery, Rail Position: True

Section	Overall	1000m	800m	600m	400m	200m				
Section Times	1:04.25 [11] (0:04.46)	0:59.79 [3] (0:11.36)	0:48.43 [4] (0:11.75)	0:36.68 [5] (0:11.32)	0:25.36 [10] (0:11.96)	0:13.40 [11] (0:13.40)				
Average Speed [km/h]	40.5	64.2	63.1	63.9	60.2	53.7				
Top Speed [km/h]	56.3	65.4	65.4	65.0	63.0	57.1				
Avg. Dist. to Rail [m]	11.2	3.9	3.5	5.6	6.4	6.8				
Avg. Stride Freq. [Hz]	2.4	2.5	2.5	2.4	2.3	2.2				
Avg. Stride Length [m]	6.6	7.0	7.1	7.3	7.1	6.7				





Report Created: Fri 5 April 2024 14:38 GMT+10

[] Ranking at each section and finish

-:--- No data available at this section