

Race 1: JEWEL RACEDAY MARCH 9 Maiden Plate - 1150m

24 February 2024 - 13:06



Track Rating: Synthetic, Weather: Fine, Rail Position: True

Sectio Field		S				Overall 1:07.94 (0:10.53)	1000m 0:57.41 (0:10.86)	800m 0:46.55 (0:11.36)	600m 0:35.19 (0:11.54)	400m 0:23.65 (0:11.65)	200m 0:12.00 (0:12.00)		Last 600m 0:35.19	
Rank	TAE	3 Horse/Jockey	Barrier	Top Speed [km/h]	Fastest Section							Margin		Distance Travelled [m]
1	11	WASABI KICK	5	68.9	0:10.53	1:07.94 [1]	0:57.41 [1]	0:46.55 [1]	0:35.19 [1]	0:23.65 [1]	0:12.00 [1]	1:07.94	0:35.19	
		Emily Lang		1000m	Overall	(0:10.53)	(0:10.86)	(0:11.36)	(0:11.54)	(0:11.65)	(0:12.00)			
2	3	MOFEED	6	68.6	0:10.78	1:08.19 [2]	0:57.41 [4]	0:46.49 [4]	0:35.11 [5]	0:23.65 [3]	0:12.09 [2]	1.3L	0:35.11	+0
		Jai Williams		1000m	Overall	(0:10.78)	(0:10.92)	(0:11.38)	(0:11.46)	(0:11.56)	(0:12.09)			
3	9	ELLE MAGIC	7	68.1	0:10.89	1:08.43 [3]	0:57.54 [7]	0:46.57 [6]	0:35.24 [6]	0:23.58 [6]	0:11.87 [6]	2.6L	0:35.24	+6
		Michael Cahill		1000m	Overall	(0:10.89)	(0:10.97)	(0:11.33)	(0:11.66)	(0:11.71)	(0:11.87)			
4	4	PARCHEMIN	3	68.1	0:10.84	1:08.44 [4]	0:57.57 [6]	0:46.73 [5]	0:35.39 [4]	0:23.77 [5]	0:11.93 [5]	2.7L	0:35.39	-7
		Chris Taylor		1000m	1000m	(0:10.87)	(0:10.84)	(0:11.34)	(0:11.62)	(0:11.84)	(0:11.93)			
5	1	SIERRA DE GREDOS	11	67.7	0:10.90	1:08.47 [5]	0:57.50 [8]	0:46.60 [7]	0:35.22 [7]	0:23.59 [7]	0:11.77 [7]	2.9L	0:35.22	+3
		Paul Hammersley		1000m	1000m	(0:10.97)	(0:10.90)	(0:11.38)	(0:11.63)	(0:11.82)	(0:11.77)			
6	8	HONOUR MISSION	9	67.1	0:10.59	1:08.92 [6]	0:58.33 [2]	0:47.29 [3]	0:35.89 [3]	0:24.31 [4]	0:12.45 [4]	5.4L	0:35.89	+2
		Alexandra Bryan		1000m	Overall	(0:10.59)	(0:11.04)	(0:11.40)	(0:11.58)	(0:11.86)	(0:12.45)			
7	2	BETTER BE BRIEF	1	68.4	0:10.59	1:09.07 [7]	0:58.48 [3]	0:47.61 [2]	0:36.21 [2]	0:24.64 [2]	0:12.63 [3]	6.2L	0:36.21	-5
		Elione Chaves		1000m	Overall	(0:10.59)	(0:10.87)	(0:11.40)	(0:11.57)	(0:12.01)	(0:12.63)			
8	10	GOLD 'N' GLAMOROUS	4	67.6	0:10.96	1:09.56 [8]	0:58.59 [8]	0:47.63 [8]	0:36.20 [8]	0:24.61 [8]	0:12.65 [8]	9L	0:36.20	-1
		Corey Bayliss		1000m	1000m	(0:10.97)	(0:10.96)	(0:11.43)	(0:11.59)	(0:11.96)	(0:12.65)			
9	6	COCO JEWEL	8	67.3	0:10.84	1:10.37 [9]	0:59.53 [5]	0:48.40 [9]	0:36.86 [9]	0:25.15 [9]	0:12.91 [9]	13.5L	0:36.86	+8
		Nozi Tomizawa		1000m	Overall	(0:10.84)	(0:11.13)	(0:11.54)	(0:11.71)	(0:12.24)	(0:12.91)			

Scratched: Rothsphene (#5), Enuff Stop It (#7)

Report Created: Sat 24 February 2024 13:30 GMT+ (Note: Timing is based on position data)

[] Ranking at each section and finish

-:--- No data available at this section

NA No data available

SCN Saddle cloth number DNF Did not finish

DNT Did not track



Page 1/10

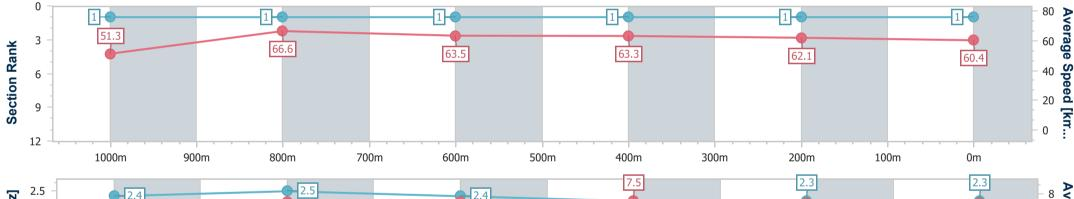
Horse/Jockey Name	Wasabi Kick
Final Rank	1
Fastest Section Time (Section)	0:10.53 (Overall)
Top Speed [km/h] (Section)	68.9 (1000m)
Race State	Finished

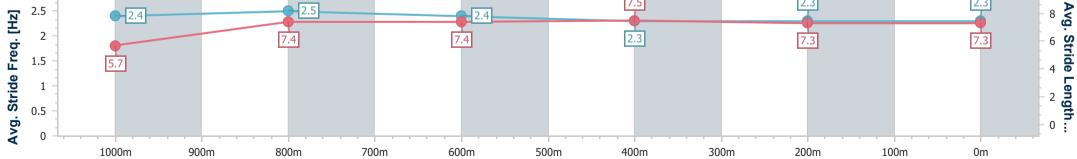
Race 1: JEWEL RACEDAY MARCH 9 Maiden Plate - 1150m



24 February 2024 - 13:06 Track Rating: Synthetic, Weather: Fine, Rail Position: True

Section	Overall	1000m	800m	600m	400m	200m
Section Times	1:07.94 [1] (0:10.53)	0:57.41 [1] (0:10.86)	0:46.55 [1] (0:11.36)	0:35.19 [1] (0:11.54)	0:23.65 [1] (0:11.65)	0:12.00 [1] (0:12.00)
Average Speed [km/	n] 51.3	66.6	63.5	63.3	62.1	60.4
Top Speed [km/h]	65.5	68.9	65.1	64.4	62.7	62.6
Avg. Dist. to Rail [m] 3.6	1.9	0.9	2.5	1.6	3.9
Avg. Stride Freq. [Hz	2.4	2.5	2.4	2.3	2.3	2.3
Avg. Stride Length [r	n] 5.7	7.4	7.4	7.5	7.3	7.3





Report Created: Sat 24 February 2024 13:30 GMT+10

[] Ranking at each section and finish

-:--- No data available at this section

NA No data available



Page 2/10

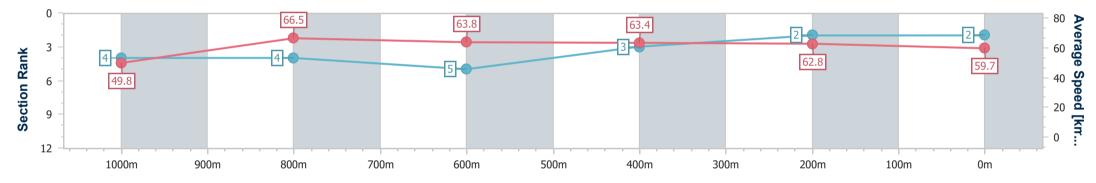
Horse/Jockey Name	Mofeed
Final Rank	2
Fastest Section Time (Section)	0:10.78 (Overall)
Top Speed [km/h] (Section)	68.6 (1000m)
Race State	Finished

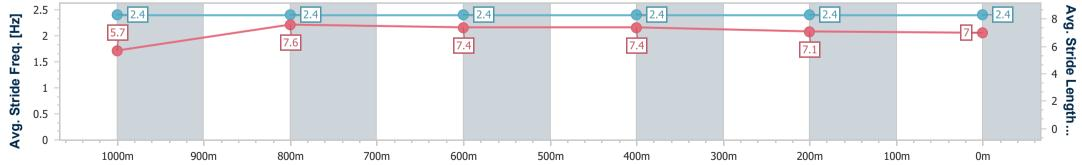
Race 1: JEWEL RACEDAY MARCH 9 Maiden Plate - 1150m



24 February 2024 - 13:06 Track Rating: Synthetic, Weather: Fine, Rail Position: True

Section	Overall	1000m	800m	600m	400m	200m				
Section Times	1:08.19 [2] (0:10.78)	0:57.41 [4] (0:10.92)	0:46.49 [4] (0:11.38)	0:35.11 [5] (0:11.46)	0:23.65 [3] (0:11.56)	0:12.09 [2] (0:12.09)				
Average Speed [km/h]	49.8	66.5	63.8	63.4	62.8	59.7				
Top Speed [km/h]	66.4	68.6	65.5	65.4	63.9	61.7				
Avg. Dist. to Rail [m]	3.9	2.7	1.4	2.1	2.8	3.9				
Avg. Stride Freq. [Hz]	2.4	2.4	2.4	2.4	2.4	2.4				
Avg. Stride Length [m]	5.7	7.6	7.4	7.4	7.1	7.0				





Report Created: Sat 24 February 2024 13:30 GMT+10

[] Ranking at each section and finish

-:--- No data available at this section

NA No data available



Page 3/10

Horse/Jockey Name	Elle Magic
Final Rank	3
Fastest Section Time (Section)	0:10.89 (Overall)
Top Speed [km/h] (Section)	68.1 (1000m)
Race State	Finished

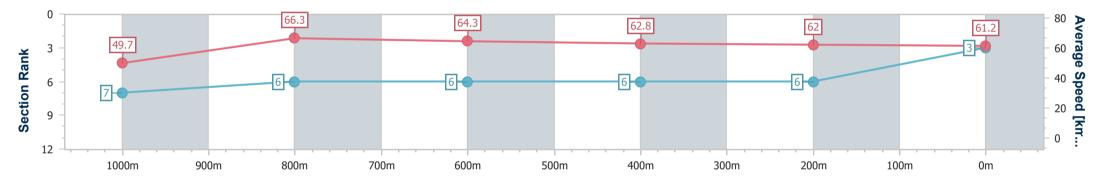
Aquis Park Gold Coast Poly QLD Professional

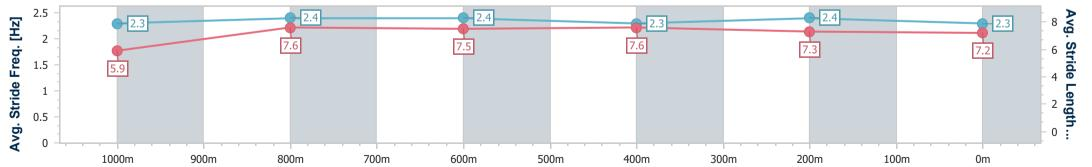
Race 1: JEWEL RACEDAY MARCH 9 Maiden Plate - 1150m



24 February 2024 - 13:06 Track Rating: Synthetic, Weather: Fine, Rail Position: True

Section	Overall	1000m	800m	600m	400m	200m				
Section Times	1:08.43 [3] (0:10.89)	0:57.54 [7] (0:10.97)	0:46.57 [6] (0:11.33)	0:35.24 [6] (0:11.66)	0:23.58 [6] (0:11.71)	0:11.87 [6] (0:11.87)				
Average Speed [km/h]	49.7	66.3	64.3	62.8	62.0	61.2				
Top Speed [km/h]	64.5	68.1	66.2	64.5	63.7	62.2				
Avg. Dist. to Rail [m]	5.5	4.4	2.2	3.4	5.7	8.5				
Avg. Stride Freq. [Hz]	2.3	2.4	2.4	2.3	2.4	2.3				
Avg. Stride Length [m]	5.9	7.6	7.5	7.6	7.3	7.2				





Report Created: Sat 24 February 2024 13:30 GMT+10

Ranking at each section and finish 11

No data available at this section -0----

No data available NA



Page 4/10

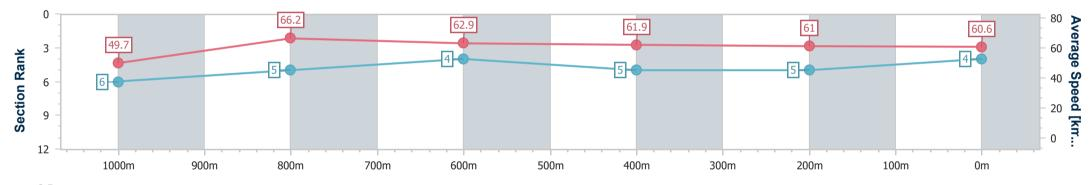
Horse/Jockey Name	Parchemin
Final Rank	4
Fastest Section Time (Section)	0:10.84 (1000m)
Top Speed [km/h] (Section)	68.1 (1000m)
Race State	Finished

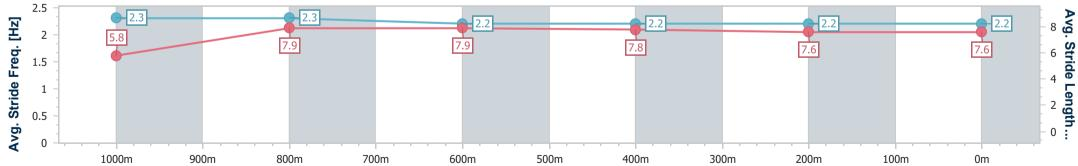
Race 1: JEWEL RACEDAY MARCH 9 Maiden Plate - 1150m



24 February 2024 - 13:06 Track Rating: Synthetic, Weather: Fine, Rail Position: True

Section	Overall	1000m	800m	600m	400m	200m				
Section Times	1:08.44 [4] (0:10.87)	0:57.57 [6] (0:10.84)	0:46.73 [5] (0:11.34)	0:35.39 [4] (0:11.62)	0:23.77 [5] (0:11.84)	0:11.93 [5] (0:11.93)				
Average Speed [km/h]	49.7	66.2	62.9	61.9	61.0	60.6				
Top Speed [km/h]	66.3	68.1	65.6	64.0	61.6	61.8				
Avg. Dist. to Rail [m]	0.7	0.8	1.5	0.3	1.2	2.7				
Avg. Stride Freq. [Hz]	2.3	2.3	2.2	2.2	2.2	2.2				
Avg. Stride Length [m]	5.8	7.9	7.9	7.8	7.6	7.6				





Report Created: Sat 24 February 2024 13:30 GMT+10

[] Ranking at each section and finish

-:--- No data available at this section

NA No data available



Page 5/10

Horse/Jockey Name	Sierra De Gredos
Final Rank	5
Fastest Section Time (Section)	0:10.90 (1000m)
Top Speed [km/h] (Section)	67.7 (1000m)
Race State	Finished

Race 1: JEWEL RACEDAY MARCH 9 Maiden Plate - 1150m

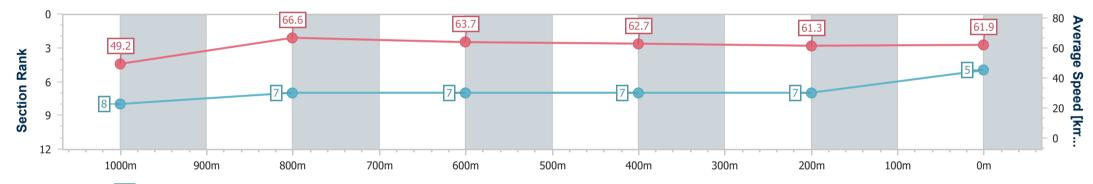


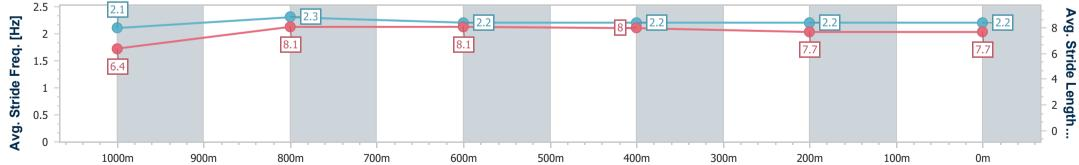
Page 6/10

data processed by

24 February 2024 - 13:06 Track Rating: Synthetic, Weather: Fine, Rail Position: True

Section	Overall	1000m	800m	600m	400m	200m				
Section Times	1:08.47 [5] (0:10.97)	0:57.50 [8] (0:10.90)	0:46.60 [7] (0:11.38)	0:35.22 [7] (0:11.63)	0:23.59 [7] (0:11.82)	0:11.77 [7] (0:11.77)				
Average Speed [km/h]	49.2	66.6	63.7	62.7	61.3	61.9				
Top Speed [km/h]	66.8	67.7	64.6	63.9	62.9	62.4				
Avg. Dist. to Rail [m]	6.5	1.9	1.7	2.6	5.4	10.2				
Avg. Stride Freq. [Hz]	2.1	2.3	2.2	2.2	2.2	2.2				
Avg. Stride Length [m]	6.4	8.1	8.1	8.0	7.7	7.7				





Report Created: Sat 24 February 2024 13:30 GMT+10

[] Ranking at each section and finish

-:--- No data available at this section

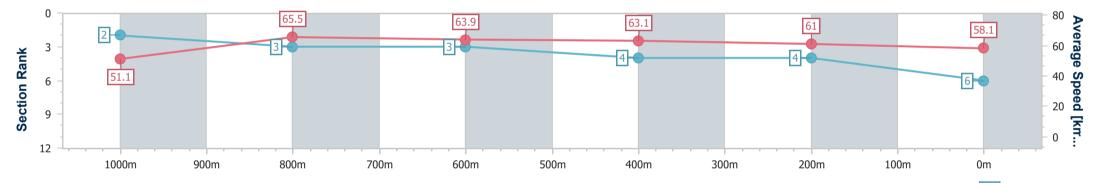
Horse/Jockey Name	Honour Mission
Final Rank	6
Fastest Section Time (Section)	0:10.59 (Overall)
Top Speed [km/h] (Section)	67.1 (1000m)
Race State	Finished

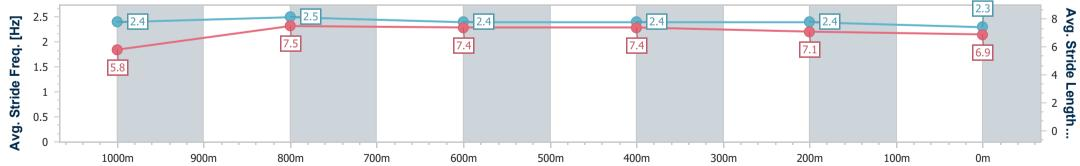
Race 1: JEWEL RACEDAY MARCH 9 Maiden Plate - 1150m



24 February 2024 - 13:06 Track Rating: Synthetic, Weather: Fine, Rail Position: True

Section	Overall	1000m	800m	600m	400m	200m				
Section Times	1:08.92 [6] (0:10.59)	0:58.33 [2] (0:11.04)	0:47.29 [3] (0:11.40)	0:35.89 [3] (0:11.58)	0:24.31 [4] (0:11.86)	0:12.45 [4] (0:12.45)				
Average Speed [km/h]	51.1	65.5	63.9	63.1	61.0	58.1				
Top Speed [km/h]	66.4	67.1	65.6	64.9	62.3	60.4				
Avg. Dist. to Rail [m]	7.1	2.8	1.8	2.5	4.2	6.2				
Avg. Stride Freq. [Hz]	2.4	2.5	2.4	2.4	2.4	2.3				
Avg. Stride Length [m]	5.8	7.5	7.4	7.4	7.1	6.9				





Report Created: Sat 24 February 2024 13:30 GMT+10

[] Ranking at each section and finish

-:--- No data available at this section

NA No data available



Page 7/10

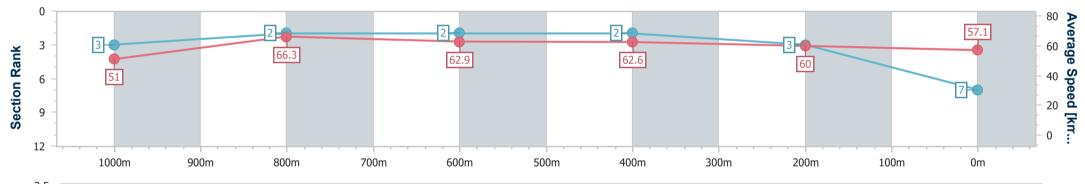
Horse/Jockey Name	Better Be Brief
Final Rank	7
Fastest Section Time (Section)	0:10.59 (Overall)
Top Speed [km/h] (Section)	68.4 (1000m)
Race State	Finished

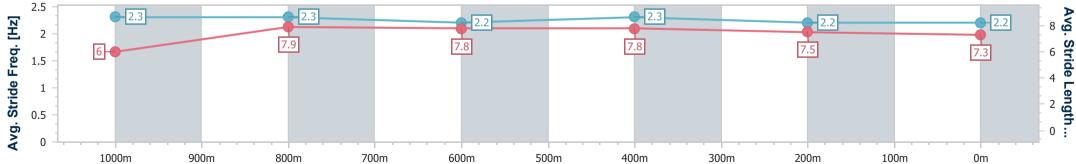
Race 1: JEWEL RACEDAY MARCH 9 Maiden Plate - 1150m



24 February 2024 - 13:06 Track Rating: Synthetic, Weather: Fine, Rail Position: True

Section	Overall	1000m	800m	600m	400m	200m				
Section Times	1:09.07 [7] (0:10.59)	0:58.48 [3] (0:10.87)	0:47.61 [2] (0:11.40)	0:36.21 [2] (0:11.57)	0:24.64 [2] (0:12.01)	0:12.63 [3] (0:12.63)				
Average Speed [km/h]	51.0	66.3	62.9	62.6	60.0	57.1				
Top Speed [km/h]	65.6	68.4	64.0	64.0	61.4	58.9				
Avg. Dist. to Rail [m]	0.7	0.5	0.7	1.3	1.1	2.3				
Avg. Stride Freq. [Hz]	2.3	2.3	2.2	2.3	2.2	2.2				_
Avg. Stride Length [m]	6.0	7.9	7.8	7.8	7.5	7.3				





Report Created: Sat 24 February 2024 13:30 GMT+10

[] Ranking at each section and finish

-:--- No data available at this section

NA No data available



Page 8/10

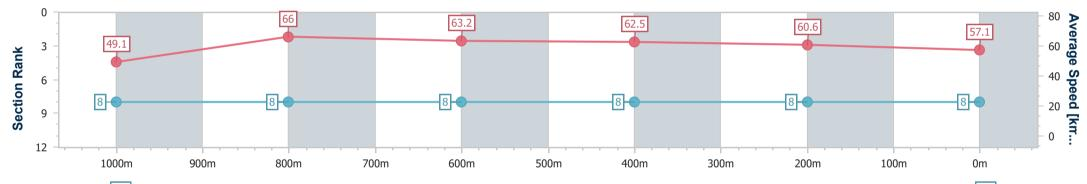
Horse/Jockey Name	Gold 'N' Glamorous
Final Rank	8
Fastest Section Time (Section)	0:10.96 (1000m)
Top Speed [km/h] (Section)	67.6 (1000m)
Race State	Finished

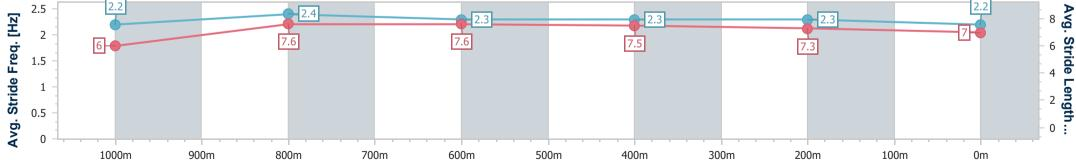
Race 1: JEWEL RACEDAY MARCH 9 Maiden Plate - 1150m



24 February 2024 - 13:06 Track Rating: Synthetic, Weather: Fine, Rail Position: True

Section	Overall	1000m	800m	600m	400m	200m				
Section Times	1:09.56 [8] (0:10.97)	0:58.59 [8] (0:10.96)	0:47.63 [8] (0:11.43)	0:36.20 [8] (0:11.59)	0:24.61 [8] (0:11.96)	0:12.65 [8] (0:12.65)				
Average Speed [km/h]	49.1	66.0	63.2	62.5	60.6	57.1				
Top Speed [km/h]	66.2	67.6	64.5	63.8	61.5	59.9				
Avg. Dist. to Rail [m]	2.6	2.0	0.7	1.1	3.5	5.9				
Avg. Stride Freq. [Hz]	2.2	2.4	2.3	2.3	2.3	2.2				
Avg. Stride Length [m]	6.0	7.6	7.6	7.5	7.3	7.0				





Report Created: Sat 24 February 2024 13:30 GMT+10

[] Ranking at each section and finish

-:--- No data available at this section

NA No data available



Page 9/10

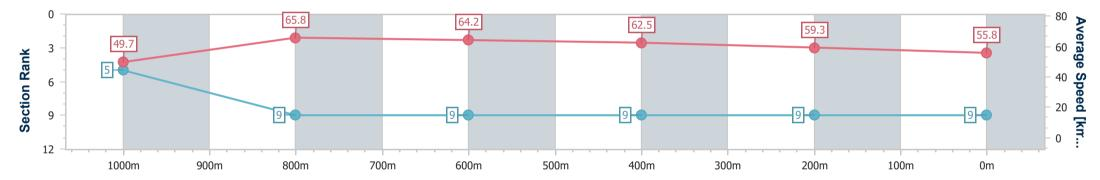
Horse/Jockey Name	Coco Jewel
Final Rank	9
Fastest Section Time (Section)	0:10.84 (Overall)
Top Speed [km/h] (Section)	67.3 (1000m)
Race State	Finished

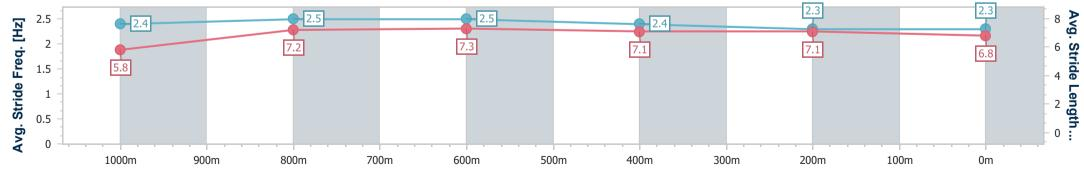
Race 1: JEWEL RACEDAY MARCH 9 Maiden Plate - 1150m



24 February 2024 - 13:06 Track Rating: Synthetic, Weather: Fine, Rail Position: True

Section	Overall	1000m	800m	600m	400m	200m				
Section Times	1:10.37 [9] (0:10.84)	0:59.53 [5] (0:11.13)	0:48.40 [9] (0:11.54)	0:36.86 [9] (0:11.71)	0:25.15 [9] (0:12.24)	0:12.91 [9] (0:12.91)				
Average Speed [km/h]	49.7	65.8	64.2	62.5	59.3	55.8				
Top Speed [km/h]	65.2	67.3	65.3	65.7	61.0	58.1				
Avg. Dist. to Rail [m]	6.8	5.6	4.6	4.3	4.7	6.9				
Avg. Stride Freq. [Hz]	2.4	2.5	2.5	2.4	2.3	2.3				
Avg. Stride Length [m]	5.8	7.2	7.3	7.1	7.1	6.8				





Report Created: Sat 24 February 2024 13:30 GMT+10

[] Ranking at each section and finish

-:--- No data available at this section

NA No data available



Page 10/10



Race 2: TAB WE'RE ON Maiden Plate - 1540m

24 February 2024 - 13:39



Track Rating: Synthetic, Weather: Fine, Rail Position: True

Sectio Field						Overall 1:34.47 (0:10.37)	1400m 1:24.10 (0:11.83)	1200m 1:12.27 (0:11.38)	1000m 1:00.89 (0:11.86)	800m 0:49.03 (0:11.99)	600m 0:37.04 (0:12.17)	400m 0:24.87 (0:12.27)	Last 600m 0:37.04	
Rank	TAB	Horse/Jockey	Barrier	Top Speed [km/h]	Fastest Section									Distance Travelled [m]
1	1	ITALIAN AWARD	2	63.8	0:10.66	1:34.47 [1]	1:23.81 [5]	1:11.98 [5]	1:00.45 [5]	0:48.62 [5]	0:36.82 [4]	0:24.73 [2]	0:36.82	
		Michael Cahill		1200m	Overall	(0:10.66)	(0:11.83)	(0:11.53)	(0:11.83)	(0:11.80)	(0:12.09)	(0:12.13)		
2	2	ITALIAN VIRTUOSO	1	63.3	0:10.40	1:34.61 [2]	1:24.21 [2]	1:12.34 [3]	1:00.83 [3]	0:49.15 [2]	0:37.18 [1]	0:25.01 [1]	0:37.18	+2
		Jai Williams		1200m	Overall	(0:10.40)	(0:11.87)	(0:11.51)	(0:11.68)	(0:11.97)	(0:12.17)	(0:12.35)		
3	7	MICK'S PASSION	6	64.1	0:11.03	1:35.46 [3]	1:24.43 [6]	1:12.56 [6]	1:01.11 [7]	0:49.39 [7]	0:37.57 [6]	0:25.30 [3]	0:37.57	+3
		Girish Goomany		1200m	Overall	(0:11.03)	(0:11.87)	(0:11.45)	(0:11.72)	(0:11.82)	(0:12.27)	(0:12.43)		
4	6	НИКА	5	65.0	0:11.22	1:36.46 [4]	1:25.15 [7]	1:13.41 [7]	1:02.19 [6]	0:50.54 [6]	0:38.54 [7]	0:26.05 [7]	0:38.54	+7
		Damien Boutet		1200m	1200m	(0:11.31)	(0:11.74)	(0:11.22)	(0:11.65)	(0:12.00)	(0:12.49)	(0:12.81)		
5	4	MARLEE'S ZANDER	8	64.9	0:10.62	1:36.91 [5]	1:26.29 [4]	1:14.71 [1]	1:03.33 [1]	0:51.47 [1]	0:39.33 [3]	0:26.73 [4]	0:39.33	+10
		Jason Taylor		1200m	Overall	(0:10.62)	(0:11.58)	(0:11.38)	(0:11.86)	(0:12.14)	(0:12.60)	(0:13.02)		
6	8	READY BY MIDNIGHT	9	64.5	0:10.37	1:37.60 [6]	1:27.23 [1]	1:15.35 [2]	1:03.97 [2]	0:52.14 [3]	0:40.08 [2]	0:27.36 [5]	0:40.08	+14
		Alexandra Bryan		1200m	Overall	(0:10.37)	(0:11.88)	(0:11.38)	(0:11.83)	(0:12.06)	(0:12.72)	(0:13.21)		
7	3	LUNARIAN	7	63.7	0:10.61	1:38.02 [7]	1:27.41 [3]	1:15.73 [4]	1:04.19 [4]	0:52.37 [4]	0:40.32 [5]	0:27.73 [6]	0:40.32	+6
		Micheal Hellyer		1400m	Overall	(0:10.61)	(0:11.68)	(0:11.54)	(0:11.82)	(0:12.05)	(0:12.59)	(0:13.21)		

Scratched: Whyteepee (#5), Last Line Dance (#9)

Report Created: Sat 24 February 2024 13:55 GMT+ (Note: Timing is based on position data)

[] Ranking at each section and finish

-:--- No data available at this section

NA No data available

SCN Saddle cloth number

DNF Did not finish

DNT Did not track



Page 1/9



Race 2: TAB WE'RE ON Maiden Plate - 1540m

24 February 2024 - 13:39



Track Rating: Synthetic, Weather: Fine, Rail Position: True

Section Field		5				200m 0:12.60 (0:12.60)			Last 600m 0:37.04	
Rank	TAE	3 Horse/Jockey	Barrier	Top Speed [km/h]	Fastest Section		Margin			Distance Travelled [m]
1	1	ITALIAN AWARD	2	63.8	0:10.66	0:12.60 [1]	1:34.47		0:36.82	
		Michael Cahill		1200m	Overall	(0:12.60)				
2	2	ITALIAN VIRTUOSO	1	63.3	0:10.40	0:12.66 [2]	0.8L		0:37.18	+2
		Jai Williams		1200m	Overall	(0:12.66)				
3	7	MICK'S PASSION	6	64.1	0:11.03	0:12.87 [3]	5.6L		0:37.57	+3
		Girish Goomany		1200m	Overall	(0:12.87)				
4	6	НИКА	5	65.0	0:11.22	0:13.24 [5]	11.4L		0:38.54	+7
		Damien Boutet		1200m	1200m	(0:13.24)				
5	4	MARLEE'S ZANDER	8	64.9	0:10.62	0:13.71 [4]	13.9L		0:39.33	+10
		Jason Taylor		1200m	Overall	(0:13.71)				
6	8	READY BY MIDNIGHT	9	64.5	0:10.37	0:14.15 [6]	17.9L		0:40.08	+14
		Alexandra Bryan		1200m	Overall	(0:14.15)				
7	3	LUNARIAN	7	63.7	0:10.61	0:14.52 [7]	20.2L		0:40.32	+6
		Micheal Hellyer		1400m	Overall	(0:14.52)				

Scratched: Whyteepee (#5), Last Line Dance (#9)

Report Created: Sat 24 February 2024 13:55 GMT+ (Note: Timing is based on position data)

[] Ranking at each section and finish

-:--- No data available at this section

NA No data available

SCN Saddle cloth number

DNF Did not finish

DNT Did not track



Page 2/9

Horse/Jockey Name	Italian Award
Final Rank	1
Fastest Section Time (Section)	0:10.66 (Overall)
Top Speed [km/h] (Section)	63.8 (1200m)
Race State	Finished

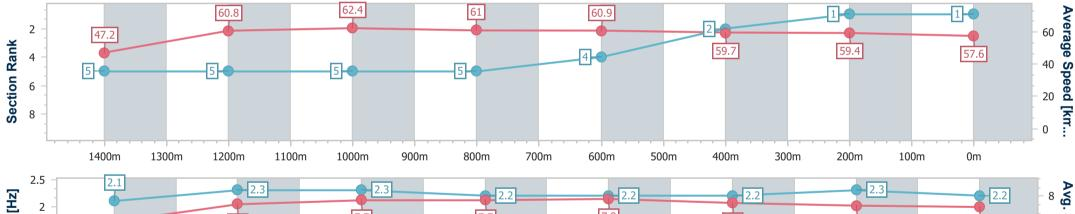
Aquis Park Gold Coast Poly QLD Professional

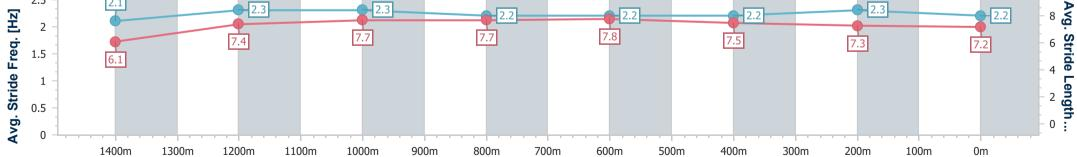
Race 2: TAB WE'RE ON Maiden Plate - 1540m



24 February 2024 - 13:39 Track Rating: Synthetic, Weather: Fine, Rail Position: True

Section	Overall	1400m	1200m	1000m	800m	600m	400m	200m			
Section Times	1:34.47 [1] (0:10.66)	1:23.81 [5] (0:11.83)	1:11.98 [5] (0:11.53)	1:00.45 [5] (0:11.83)	0:48.62 [5] (0:11.80)	0:36.82 [4] (0:12.09)	0:24.73 [2] (0:12.13)	0:12.60 [1] (0:12.60)			
Average Speed [km/h]	47.2	60.8	62.4	61.0	60.9	59.7	59.4	57.6			
Top Speed [km/h]	61.9	62.1	63.8	62.2	62.1	60.5	61.2	59.4			
Avg. Dist. to Rail [m]	2.9	0.3	0.8	1.1	0.5	0.5	1.6	2.1			
Avg. Stride Freq. [Hz]	2.1	2.3	2.3	2.2	2.2	2.2	2.3	2.2			
Avg. Stride Length [m]	6.1	7.4	7.7	7.7	7.8	7.5	7.3	7.2			





Report Created: Sat 24 February 2024 13:55 GMT+10

Ranking at each section and finish []

No data available at this section $\{a_i^*\}_{i=1,\dots,n-1}$

No data available NA



Page 3/9

Horse/Jockey Name	Italian Virtuoso
Final Rank	2
Fastest Section Time (Section)	0:10.40 (Overall)
Top Speed [km/h] (Section)	63.3 (1200m)
Race State	Finished

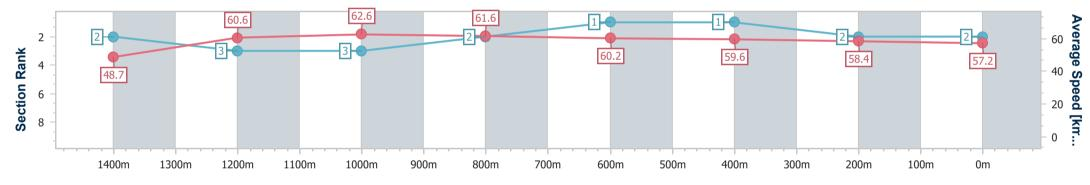
Aquis Park Gold Coast Poly QLD Professional

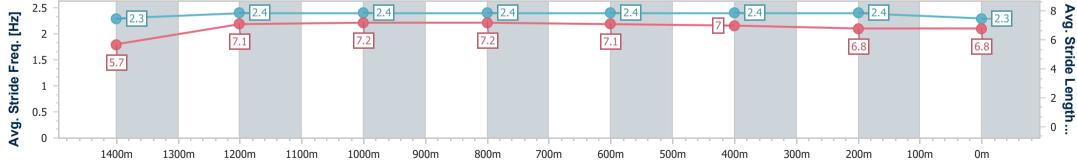
Race 2: TAB WE'RE ON Maiden Plate - 1540m



24 February 2024 - 13:39 Track Rating: Synthetic, Weather: Fine, Rail Position: True

Section	Overall	1400m	1200m	1000m	800m	600m	400m	200m	
Section Times	1:34.61 [2] (0:10.40)	1:24.21 [2] (0:11.87)	1:12.34 [3] (0:11.51)	1:00.83 [3] (0:11.68)	0:49.15 [2] (0:11.97)	0:37.18 [1] (0:12.17)	0:25.01 [1] (0:12.35)	0:12.66 [2] (0:12.66)	
Average Speed [km	n/h] 48.7	60.6	62.6	61.6	60.2	59.6	58.4	57.2	
Top Speed [km/h] 61.4	61.8	63.3	63.1	63.1	61.2	59.5	58.9	
Avg. Dist. to Rail [r	m] 2.4	0.2	0.3	0.2	0.4	0.6	1.6	1.4	
Avg. Stride Freq. [H	Hz] 2.3	2.4	2.4	2.4	2.4	2.4	2.4	2.3	
Avg. Stride Length	[m] 5.7	7.1	7.2	7.2	7.1	7.0	6.8	6.8	





Report Created: Sat 24 February 2024 13:55 GMT+10

Ranking at each section and finish []

No data available at this section $\{a_i^*\}_{i=1,\dots,n-1}$

No data available NA



Page 4/9

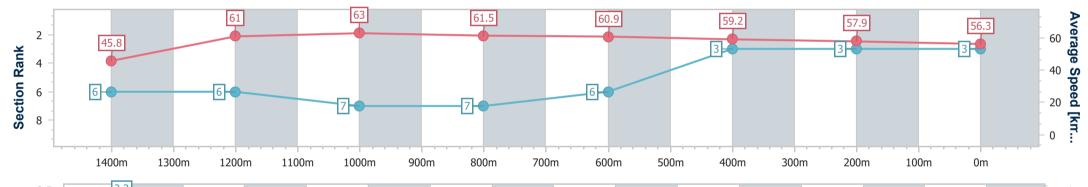
	Horse/Jockey Name	Mick's Passion					
	Final Rank	3					
	Fastest Section Time (Section)	0:11.03 (Overall)					
	Top Speed [km/h] (Section)	64.1 (1200m)					
	Race State	Finished					

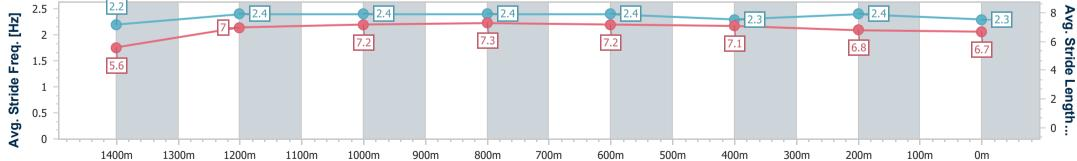
Race 2: TAB WE'RE ON Maiden Plate - 1540m



24 February 2024 - 13:39 Track Rating: Synthetic, Weather: Fine, Rail Position: True

Section	Overall	1400m	1200m	1000m	800m	600m	400m	200m			
Section Times	1:35.46 [3] (0:11.03)	1:24.43 [6] (0:11.87)	1:12.56 [6] (0:11.45)	1:01.11 [7] (0:11.72)	0:49.39 [7] (0:11.82)	0:37.57 [6] (0:12.27)	0:25.30 [3] (0:12.43)	0:12.87 [3] (0:12.87)			
Average Speed [km/h]	45.8	61.0	63.0	61.5	60.9	59.2	57.9	56.3			
Top Speed [km/h]	60.8	62.3	64.1	63.1	62.4	59.8	59.3	57.9			
Avg. Dist. to Rail [m]	4.0	0.8	1.2	0.8	0.7	1.3	3.5	5.7			
Avg. Stride Freq. [Hz]	2.2	2.4	2.4	2.4	2.4	2.3	2.4	2.3			
Avg. Stride Length [m]	5.6	7.0	7.2	7.3	7.2	7.1	6.8	6.7			





Report Created: Sat 24 February 2024 13:55 GMT+10

[] Ranking at each section and finish

-:--- No data available at this section

NA No data available



Page 5/9

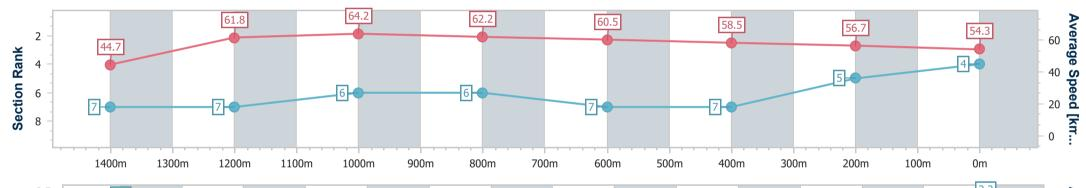
Horse/Jockey Name	Huka
Final Rank	4
Fastest Section Time (Section)	0:11.22 (1200m)
Top Speed [km/h] (Section)	65.0 (1200m)
Race State	Finished

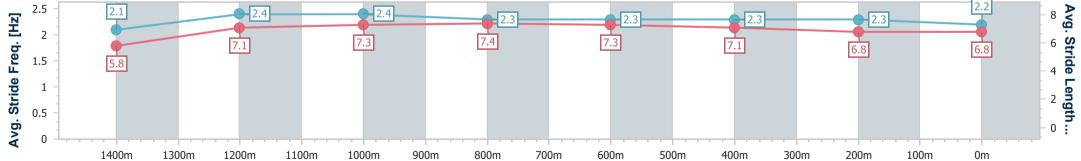
Race 2: TAB WE'RE ON Maiden Plate - 1540m



24 February 2024 - 13:39 Track Rating: Synthetic, Weather: Fine, Rail Position: True

Section	Overall	1400m	1200m	1000m	800m	600m	400m	200m
Section Times	1:36.46 [4] (0:11.31)	1:25.15 [7] (0:11.74)	1:13.41 [7] (0:11.22)	1:02.19 [6] (0:11.65)	0:50.54 [6] (0:12.00)	0:38.54 [7] (0:12.49)	0:26.05 [7] (0:12.81)	0:13.24 [5] (0:13.24)
Average Speed [km/h]	44.7	61.8	64.2	62.2	60.5	58.5	56.7	54.3
Top Speed [km/h]	58.4	63.9	65.0	64.0	61.0	60.7	57.5	56.2
Avg. Dist. to Rail [m]	3.2	1.4	2.1	1.7	1.7	3.2	4.7	5.7
Avg. Stride Freq. [Hz]	2.1	2.4	2.4	2.3	2.3	2.3	2.3	2.2
Avg. Stride Length [m]	5.8	7.1	7.3	7.4	7.3	7.1	6.8	6.8





Report Created: Sat 24 February 2024 13:55 GMT+10

[] Ranking at each section and finish

-:--- No data available at this section

NA No data available



Page 6/9

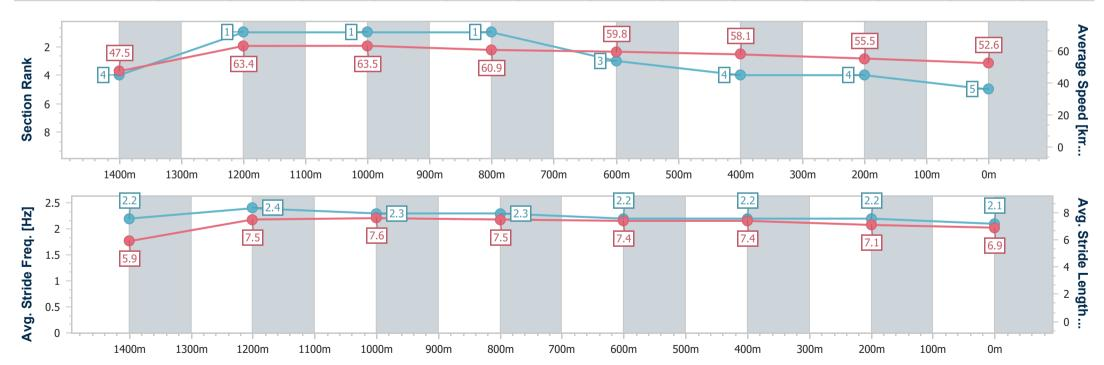
Horse/Jockey Name	Marlee's Zander
Final Rank	5
Fastest Section Time (Section)	0:10.62 (Overall)
Top Speed [km/h] (Section)	64.9 (1200m)
Race State	Finished

Race 2: TAB WE'RE ON Maiden Plate - 1540m



24 February 2024 - 13:39 Track Rating: Synthetic, Weather: Fine, Rail Position: True

Section	Overall	1400m	1200m	1000m	800m	600m	400m	200m		
Section Times	1:36.91 [5] (0:10.62)	1:26.29 [4] (0:11.58)	1:14.71 [1] (0:11.38)	1:03.33 [1] (0:11.86)	0:51.47 [1] (0:12.14)	0:39.33 [3] (0:12.60)	0:26.73 [4] (0:13.02)	0:13.71 [4] (0:13.71)		
Average Speed [km/h]	47.5	63.4	63.5	60.9	59.8	58.1	55.5	52.6		
Top Speed [km/h]	63.4	64.6	64.9	61.8	60.6	59.7	56.8	54.9		
Avg. Dist. to Rail [m]	6.1	2.7	2.0	1.5	2.0	2.8	3.4	3.9		
Avg. Stride Freq. [Hz]	2.2	2.4	2.3	2.3	2.2	2.2	2.2	2.1		
Avg. Stride Length [m]	5.9	7.5	7.6	7.5	7.4	7.4	7.1	6.9		



Report Created: Sat 24 February 2024 13:55 GMT+10

[] Ranking at each section and finish

-:--- No data available at this section

NA No data available



Page 7/9

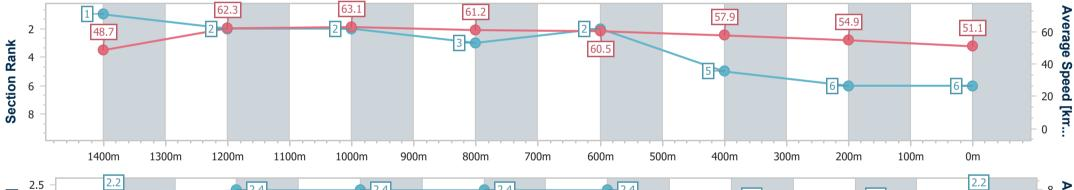
Horse/Jockey Name	Ready By Midnight
Final Rank	6
Fastest Section Time (Section)	0:10.37 (Overall)
Top Speed [km/h] (Section)	64.5 (1200m)
Race State	Finished

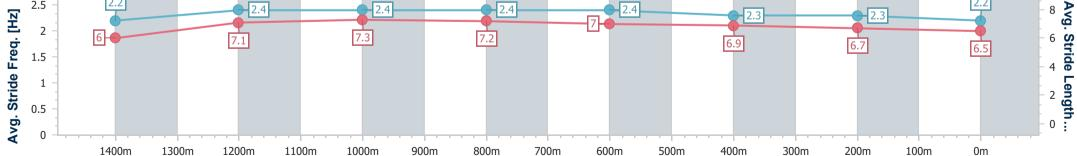
Race 2: TAB WE'RE ON Maiden Plate - 1540m



24 February 2024 - 13:39 Track Rating: Synthetic, Weather: Fine, Rail Position: True

Section	Overall	1400m	1200m	1000m	800m	600m	400m	200m			
Section Times	1:37.60 [6] (0:10.37)	1:27.23 [1] (0:11.88)	1:15.35 [2] (0:11.38)	1:03.97 [2] (0:11.83)	0:52.14 [3] (0:12.06)	0:40.08 [2] (0:12.72)	0:27.36 [5] (0:13.21)	0:14.15 [6] (0:14.15)			
Average Speed [km/h]	48.7	62.3	63.1	61.2	60.5	57.9	54.9	51.1			
Top Speed [km/h]	64.3	64.3	64.5	62.6	61.2	59.1	56.9	55.0			
Avg. Dist. to Rail [m]	7.5	3.4	2.4	1.2	2.8	4.0	3.4	3.1			
Avg. Stride Freq. [Hz]	2.2	2.4	2.4	2.4	2.4	2.3	2.3	2.2			
Avg. Stride Length [m]	6.0	7.1	7.3	7.2	7.0	6.9	6.7	6.5			





Report Created: Sat 24 February 2024 13:55 GMT+10

[] Ranking at each section and finish

-:--- No data available at this section

NA No data available



Page 8/9

Lunarian
7
0:10.61 (Overall)
63.7 (1400m)
Finished

Race 2: TAB WE'RE ON Maiden Plate - 1540m

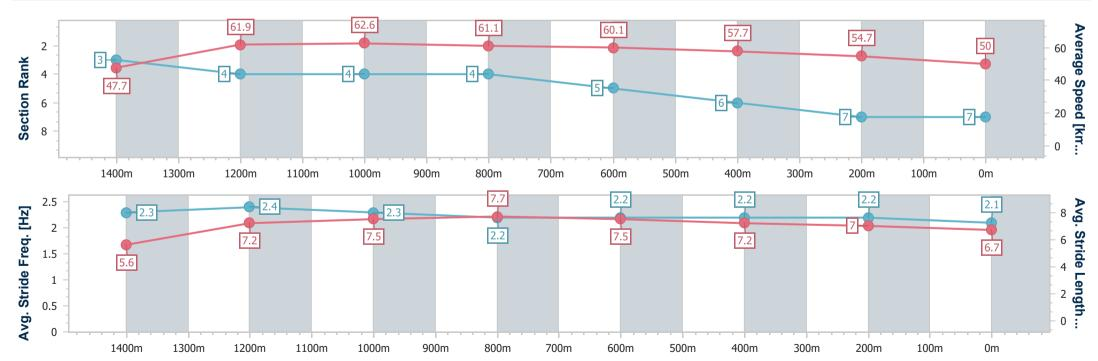


Page 9/9

data processed by

24 February 2024 - 13:39 Track Rating: Synthetic, Weather: Fine, Rail Position: True

Section	Overall	1400m	1200m	1000m	800m	600m	400m	200m	
Section Times	1:38.02 [7] (0:10.61)	1:27.41 [3] (0:11.68)	1:15.73 [4] (0:11.54)	1:04.19 [4] (0:11.82)	0:52.37 [4] (0:12.05)	0:40.32 [5] (0:12.59)	0:27.73 [6] (0:13.21)	0:14.52 [7] (0:14.52)	
Average Speed [km/h]	47.7	61.9	62.6	61.1	60.1	57.7	54.7	50.0	
Top Speed [km/h]	63.2	63.7	63.4	62.2	61.3	59.7	55.8	54.2	
Avg. Dist. to Rail [m]	5.0	0.8	1.4	1.1	1.3	2.2	2.3	1.9	
Avg. Stride Freq. [Hz]	2.3	2.4	2.3	2.2	2.2	2.2	2.2	2.1	
Avg. Stride Length [m]	5.6	7.2	7.5	7.7	7.5	7.2	7.0	6.7	



Report Created: Sat 24 February 2024 13:55 GMT+10

[] Ranking at each section and finish

-:--- No data available at this section



Race 3: HAPPY BIRTHDAY DAVE SALMON BENCHMARK 68 Handicap -

1540m

24 February 2024 - 14:15



Track Rating: Synthetic, Weather: Fine, Rail Position: True

Section Field		S				Overall 1:33.13 (0:10.21)	1400m 1:22.92 (0:11.85)	1200m 1:11.07 (0:12.02)	1000m 0:59.05 (0:12.25)	800m 0:46.80 (0:11.69)	600m 0:35.11 (0:11.50)	400m 0:23.61 (0:11.60)	Last 600m 0:35.11	
Rank	TAE	3 Horse/Jockey	Barrier	Top Speed [km/h]	Fastest Section									Distance Travelled [m]
1	1	AVENUE OF STARS	2	64.7	0:10.36	1:33.13 [1]	1:22.77 [2]	1:10.99 [2]	0:58.91 [2]	0:46.77 [2]	0:35.07 [2]	0:23.61 [1]	0:35.07	
		Emily Lang		600m	Overall	(0:10.36)	(0:11.78)	(0:12.08)	(0:12.14)	(0:11.70)	(0:11.46)	(0:11.60)		
2	3	TOO MUCH CLASS	6	63.6	0:11.00	1:33.48 [2]	1:22.48 [7]	1:10.55 [8]	0:58.55 [8]	0:46.30 [8]	0:34.69 [7]	0:23.17 [7]	0:34.69	+0
		Jasper Franklin		600m	Overall	(0:11.00)	(0:11.93)	(0:12.00)	(0:12.25)	(0:11.61)	(0:11.52)	(0:11.50)		
3	2	BEEF WEEK PRINCESS	7	64.7	0:10.47	1:33.50 [3]	1:23.03 [4]	1:11.04 [4]	0:59.01 [4]	0:46.84 [4]	0:35.11 [4]	0:23.62 [3]	0:35.11	-1
		Danny Peisley		600m	Overall	(0:10.47)	(0:11.99)	(0:12.03)	(0:12.17)	(0:11.73)	(0:11.49)	(0:11.68)		
4	7	SHIGERU	9	64.0	0:10.21	1:33.50 [4]	1:23.29 [1]	1:11.44 [1]	0:59.42 [1]	0:47.17 [1]	0:35.48 [1]	0:23.96 [2]	0:35.48	-4
		Michael Cahill		600m	Overall	(0:10.21)	(0:11.85)	(0:12.02)	(0:12.25)	(0:11.69)	(0:11.52)	(0:11.64)		
5	5	PERNELL	4	64.6	0:11.10	1:33.71 [5]	1:22.61 [8]	1:10.88 [7]	0:59.05 [5]	0:46.82 [5]	0:35.16 [5]	0:23.66 [4]	0:35.16	+1
		Jai Williams		600m	Overall	(0:11.10)	(0:11.73)	(0:11.83)	(0:12.23)	(0:11.66)	(0:11.50)	(0:11.58)		
6	8	TAKUNAI	3	65.2	0:10.75	1:33.97 [6]	1:23.22 [6]	1:11.29 [6]	0:59.24 [6]	0:47.05 [6]	0:35.36 [6]	0:23.81 [5]	0:35.36	+5
		Rikki Jamieson		600m	Overall	(0:10.75)	(0:11.93)	(0:12.05)	(0:12.19)	(0:11.69)	(0:11.55)	(0:11.73)		
7	6	CUE TO CONQUER	8	63.9	0:10.70	1:35.19 [7]	1:24.49 [5]	1:12.56 [5]	1:00.37 [7]	0:48.05 [7]	0:36.33 [8]	0:24.57 [8]	0:36.33	+1
		Yvette Lewis		600m	Overall	(0:10.70)	(0:11.93)	(0:12.19)	(0:12.32)	(0:11.72)	(0:11.76)	(0:11.95)		
8	9	TYROL	1	64.2	0:10.45	1:35.95 [8]	1:25.50 [3]	1:13.57 [3]	1:01.57 [3]	0:49.34 [3]	0:37.64 [3]	0:25.68 [6]	0:37.64	-4
		Andrew Spinks		1400m	Overall	(0:10.45)	(0:11.93)	(0:12.00)	(0:12.23)	(0:11.70)	(0:11.96)	(0:12.44)		

Scratched: Cave Diver (#4)

Report Created: Sat 24 February 2024 14:35 GMT+ (Note: Timing is based on position data)

- [] Ranking at each section and finish
- -:--- No data available at this section

NA No data available

SCN Saddle cloth number

DNF Did not finish

DNT Did not track



Page 1/10



Race 3: HAPPY BIRTHDAY DAVE SALMON BENCHMARK 68 Handicap -

1540m

24 February 2024 - 14:15



Track Rating: Synthetic, Weather: Fine, Rail Position: True

Sectio Field		5				200m 0:12.01 (0:12.01)			Last 600m 0:35.11	
Rank	TAE	B Horse/Jockey	Barrier	Top Speed [km/h]	Fastest Section		Margin			Distance Travelled [m]
1	1	AVENUE OF STARS	2	64.7	0:10.36	0:12.01 [1]	1:33.13		0:35.07	
		Emily Lang		600m	Overall	(0:12.01)				
2	3	TOO MUCH CLASS	6	63.6	0:11.00	0:11.67 [5]	2L		0:34.69	+0
		Jasper Franklin		600m	Overall	(0:11.67)				
3	2	BEEF WEEK PRINCESS	7	64.7	0:10.47	0:11.94 [3]	2.1L		0:35.11	-1
		Danny Peisley		600m	Overall	(0:11.94)				
4	7	SHIGERU	9	64.0	0:10.21	0:12.32 [2]	2.2L		0:35.48	-4
		Michael Cahill		600m	Overall	(0:12.32)				
5	5	PERNELL	4	64.6	0:11.10	0:12.08 [4]	3.2L		0:35.16	+1
		Jai Williams		600m	Overall	(0:12.08)				
6	8	TAKUNAI	3	65.2	0:10.75	0:12.08 [6]	4.5L		0:35.36	+5
		Rikki Jamieson		600m	Overall	(0:12.08)				
7	6	CUE TO CONQUER	8	63.9	0:10.70	0:12.62 [7]	11.5L		0:36.33	+1
		Yvette Lewis		600m	Overall	(0:12.62)				
8	9	TYROL	1	64.2	0:10.45	0:13.24 [8]	15.8L		0:37.64	-4
		Andrew Spinks		1400m	Overall	(0:13.24)				

Scratched: Cave Diver (#4)

Report Created: Sat 24 February 2024 14:35 GMT+ (Note: Timing is based on position data)

- [] Ranking at each section and finish
- No data available at this section -0-----

NA No data available SCN Saddle cloth number DNF Did not finish

DNT

Did not track



Page 2/10

Horse/Jockey Name	Avenue Of Stars
Final Rank	1
Fastest Section Time (Section)	0:10.36 (Overall)
Top Speed [km/h] (Section)	64.7 (600m)
Race State	Finished

Race 3: HAPPY BIRTHDAY DAVE SALMON BENCHMARK 68

Handicap - 1540m

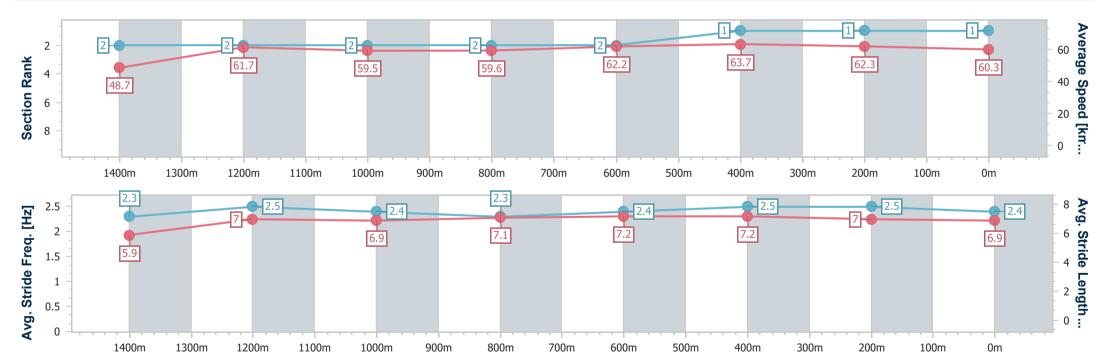


Page 3/10

data processed by

24 February 2024 - 14:15 Track Rating: Synthetic, Weather: Fine, Rail Position: True

Section	Overall	1400m	1200m	1000m	800m	600m	400m	200m			
Section Times	1:33.13 [1] (0:10.36)	1:22.77 [2] (0:11.78)	1:10.99 [2] (0:12.08)	0:58.91 [2] (0:12.14)	0:46.77 [2] (0:11.70)	0:35.07 [2] (0:11.46)	0:23.61 [1] (0:11.60)	0:12.01 [1] (0:12.01)			
Average Speed [km/h]	48.7	61.7	59.5	59.6	62.2	63.7	62.3	60.3			
Top Speed [km/h]	62.4	62.6	60.3	60.7	64.3	64.7	62.8	61.8			
Avg. Dist. to Rail [m]	2.7	1.0	1.7	1.9	2.0	2.2	1.4	3.0			
Avg. Stride Freq. [Hz]	2.3	2.5	2.4	2.3	2.4	2.5	2.5	2.4			
Avg. Stride Length [m]	5.9	7.0	6.9	7.1	7.2	7.2	7.0	6.9			



Report Created: Sat 24 February 2024 14:35 GMT+10

[] Ranking at each section and finish

-:--- No data available at this section

Horse/Jockey Name	Too Much Class
Final Rank	2
Fastest Section Time (Section)	0:11.00 (Overall)
Top Speed [km/h] (Section)	63.6 (600m)
Race State	Finished



Race 3: HAPPY BIRTHDAY DAVE SALMON BENCHMARK 68

Handicap - 1540m

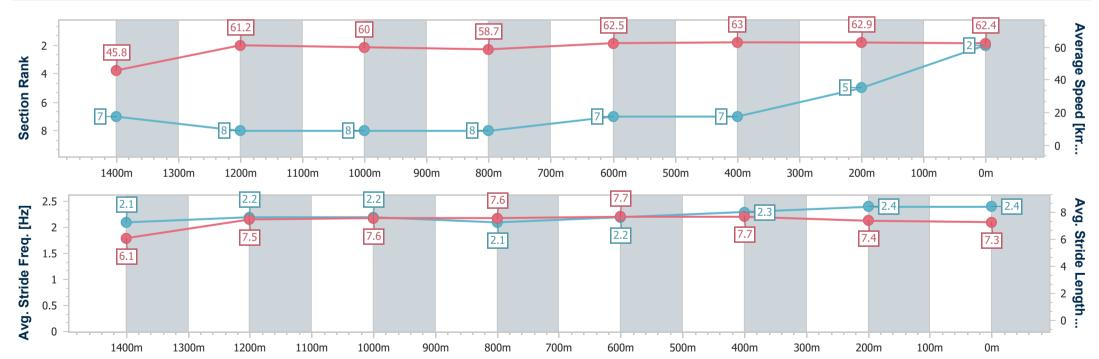


Page 4/10

data processed by

24 February 2024 - 14:15 Track Rating: Synthetic, Weather: Fine, Rail Position: True

Section	Overall	1400m	1200m	1000m	800m	600m	400m	200m	
Section Times	1:33.48 [2] (0:11.00)	1:22.48 [7] (0:11.93)	1:10.55 [8] (0:12.00)	0:58.55 [8] (0:12.25)	0:46.30 [8] (0:11.61)	0:34.69 [7] (0:11.52)	0:23.17 [7] (0:11.50)	0:11.67 [5] (0:11.67)	
Average Speed [km/h]	45.8	61.2	60.0	58.7	62.5	63.0	62.9	62.4	
Top Speed [km/h]	61.1	62.7	60.8	59.7	63.5	63.6	63.5	63.0	
Avg. Dist. to Rail [m]	4.6	2.0	1.9	1.0	1.2	1.5	2.9	3.2	
Avg. Stride Freq. [Hz]	2.1	2.2	2.2	2.1	2.2	2.3	2.4	2.4	
Avg. Stride Length [m]	6.1	7.5	7.6	7.6	7.7	7.7	7.4	7.3	



Report Created: Sat 24 February 2024 14:35 GMT+10

[] Ranking at each section and finish

-:--- No data available at this section

7	

Horse/Jockey Name	Beef Week Princess
Final Rank	3
Fastest Section Time (Section)	0:10.47 (Overall)
Top Speed [km/h] (Section)	64.7 (600m)
Race State	Finished



Race 3: HAPPY BIRTHDAY DAVE SALMON BENCHMARK 68 / Handicap - 1540m

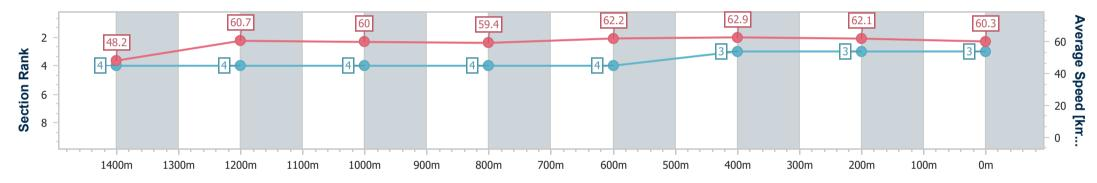
HOME OF THE COLD COAST

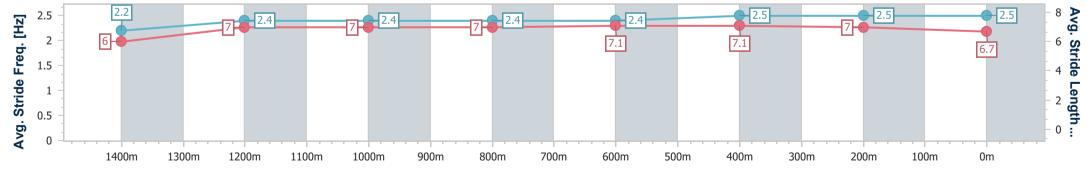
Page 5/10

data processed by

24 February 2024 - 14:15 Track Rating: Synthetic, Weather: Fine, Rail Position: True

Section	Overall	1400m	1200m	1000m	800m	600m	400m	200m			
Section Times	1:33.50 [3] (0:10.47)	1:23.03 [4] (0:11.99)	1:11.04 [4] (0:12.03)	0:59.01 [4] (0:12.17)	0:46.84 [4] (0:11.73)	0:35.11 [4] (0:11.49)	0:23.62 [3] (0:11.68)	0:11.94 [3] (0:11.94)			
Average Speed [km/h]	48.2	60.7	60.0	59.4	62.2	62.9	62.1	60.3			
Top Speed [km/h]	62.1	61.7	61.4	60.9	63.5	64.7	62.6	61.8			
Avg. Dist. to Rail [m]	5.6	1.7	1.9	2.2	1.9	1.3	3.3	4.1			
Avg. Stride Freq. [Hz]	2.2	2.4	2.4	2.4	2.4	2.5	2.5	2.5			
Avg. Stride Length [m]	6.0	7.0	7.0	7.0	7.1	7.1	7.0	6.7			





Report Created: Sat 24 February 2024 14:35 GMT+10

[] Ranking at each section and finish

-:--- No data available at this section

Horse/Jockey Name	Shigeru
Final Rank	4
Fastest Section Time (Section)	0:10.21 (Overall)
Top Speed [km/h] (Section)	64.0 (600m)
Race State	Finished

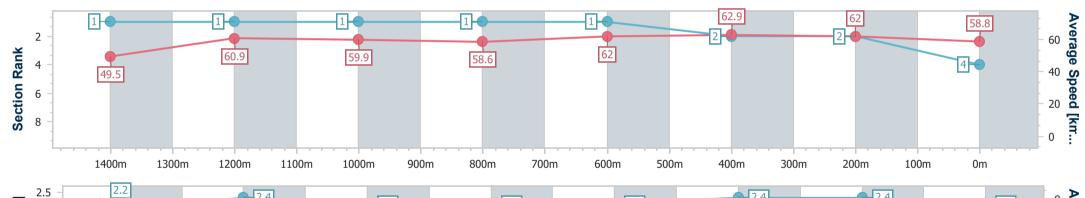
Race 3: HAPPY BIRTHDAY DAVE SALMON BENCHMARK 68

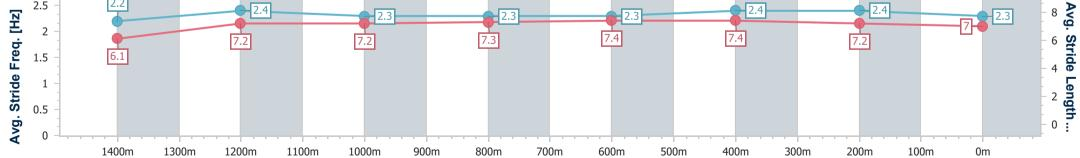
Handicap - 1540m



24 February 2024 - 14:15 Track Rating: Synthetic, Weather: Fine, Rail Position: True

Section	Overall	1400m	1200m	1000m	800m	600m	400m	200m			
Section Times	1:33.50 [4] (0:10.21)	1:23.29 [1] (0:11.85)	1:11.44 [1] (0:12.02)	0:59.42 [1] (0:12.25)	0:47.17 [1] (0:11.69)	0:35.48 [1] (0:11.52)	0:23.96 [2] (0:11.64)	0:12.32 [2] (0:12.32)			
Average Speed [km/h]	49.5	60.9	59.9	58.6	62.0	62.9	62.0	58.8			
Top Speed [km/h]	63.7	63.5	60.9	61.7	63.4	64.0	62.7	61.5			
Avg. Dist. to Rail [m]	7.2	0.5	0.1	0.2	0.9	1.4	1.0	1.4			
Avg. Stride Freq. [Hz]	2.2	2.4	2.3	2.3	2.3	2.4	2.4	2.3			
Avg. Stride Length [m]	6.1	7.2	7.2	7.3	7.4	7.4	7.2	7.0			





Report Created: Sat 24 February 2024 14:35 GMT+10

[] Ranking at each section and finish

-:--- No data available at this section

NA No data available



Page 6/10

Horse/Jockey Name	Pernell
Final Rank	5
Fastest Section Time (Section)	0:11.10 (Overall)
Top Speed [km/h] (Section)	64.6 (600m)
Race State	Finished

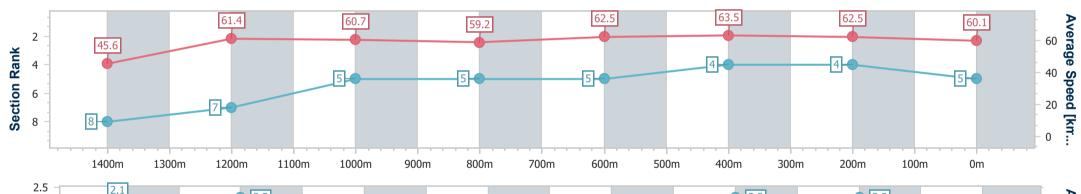
Race 3: HAPPY BIRTHDAY DAVE SALMON BENCHMARK 68

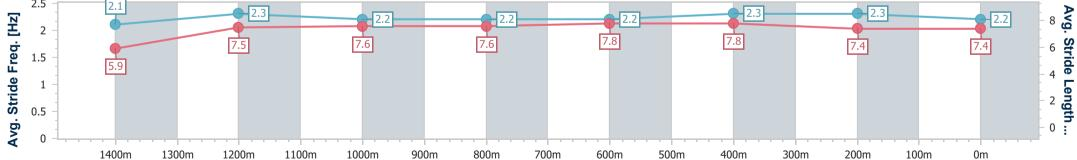
Handicap - 1540m



24 February 2024 - 14:15 Track Rating: Synthetic, Weather: Fine, Rail Position: True

Section	Overall	1400m	1200m	1000m	800m	600m	400m	200m			
Section Times	1:33.71 [5] (0:11.10)	1:22.61 [8] (0:11.73)	1:10.88 [7] (0:11.83)	0:59.05 [5] (0:12.23)	0:46.82 [5] (0:11.66)	0:35.16 [5] (0:11.50)	0:23.66 [4] (0:11.58)	0:12.08 [4] (0:12.08)			
Average Speed [km/h]	45.6	61.4	60.7	59.2	62.5	63.5	62.5	60.1			
Top Speed [km/h]	60.8	62.6	61.5	60.7	63.5	64.6	63.9	62.0			
Avg. Dist. to Rail [m]	3.3	0.7	1.3	1.5	2.3	2.7	5.4	5.9			
Avg. Stride Freq. [Hz]	2.1	2.3	2.2	2.2	2.2	2.3	2.3	2.2			
Avg. Stride Length [m]	5.9	7.5	7.6	7.6	7.8	7.8	7.4	7.4			





Report Created: Sat 24 February 2024 14:35 GMT+10

[] Ranking at each section and finish

-:--- No data available at this section

NA No data available



Page 7/10

|--|

Horse/Jockey Name	Takunai
Final Rank	6
Fastest Section Time (Section)	0:10.75 (Overall)
Top Speed [km/h] (Section)	65.2 (600m)
Race State	Finished

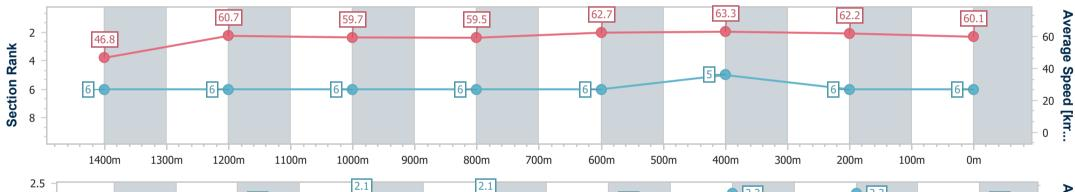
Race 3: HAPPY BIRTHDAY DAVE SALMON BENCHMARK 68

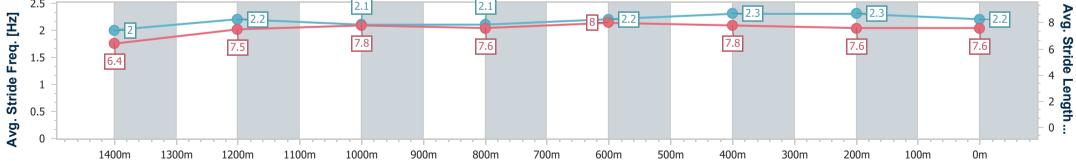
Handicap - 1540m



24 February 2024 - 14:15 Track Rating: Synthetic, Weather: Fine, Rail Position: True

Section	Overall	1400m	1200m	1000m	800m	600m	400m	200m	
Section Times	1:33.97 [6] (0:10.75)	1:23.22 [6] (0:11.93)	1:11.29 [6] (0:12.05)	0:59.24 [6] (0:12.19)	0:47.05 [6] (0:11.69)	0:35.36 [6] (0:11.55)	0:23.81 [5] (0:11.73)	0:12.08 [6] (0:12.08)	
Average Speed [km/h]	46.8	60.7	59.7	59.5	62.7	63.3	62.2	60.1	
Top Speed [km/h]	60.5	62.2	60.5	60.7	64.5	65.2	62.9	61.0	
Avg. Dist. to Rail [m]	3.7	1.0	1.9	2.3	3.0	4.0	6.5	7.1	
Avg. Stride Freq. [Hz]	2.0	2.2	2.1	2.1	2.2	2.3	2.3	2.2	
Avg. Stride Length [m]	6.4	7.5	7.8	7.6	8.0	7.8	7.6	7.6	





Report Created: Sat 24 February 2024 14:35 GMT+10

[] Ranking at each section and finish

-:--- No data available at this section

NA No data available



Page 8/10

Horse/Jockey Name	Cue To Conquer
Final Rank	7
Fastest Section Time (Section)	0:10.70 (Overall)
Top Speed [km/h] (Section)	63.9 (600m)
Race State	Finished

Race 3: HAPPY BIRTHDAY DAVE SALMON BENCHMARK 68

Handicap - 1540m

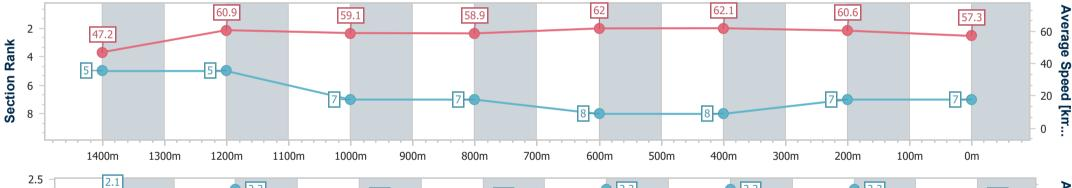


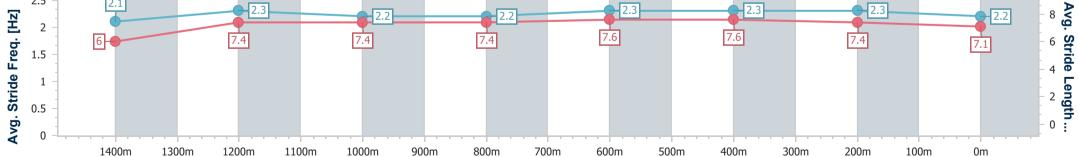
Page 9/10

data processed by

24 February 2024 - 14:15 Track Rating: Synthetic, Weather: Fine, Rail Position: True

Section	Overall	1400m	1200m	1000m	800m	600m	400m	200m		
Section Times	1:35.19 [7] (0:10.70)	1:24.49 [5] (0:11.93)	1:12.56 [5] (0:12.19)	1:00.37 [7] (0:12.32)	0:48.05 [7] (0:11.72)	0:36.33 [8] (0:11.76)	0:24.57 [8] (0:11.95)	0:12.62 [7] (0:12.62)		
Average Speed [km/h]	47.2	60.9	59.1	58.9	62.0	62.1	60.6	57.3		
Top Speed [km/h]	59.7	61.9	59.9	61.1	63.7	63.9	61.6	60.4		
Avg. Dist. to Rail [m]	6.2	1.3	2.2	2.1	2.1	2.3	3.1	3.8		
Avg. Stride Freq. [Hz]	2.1	2.3	2.2	2.2	2.3	2.3	2.3	2.2		
Avg. Stride Length [m]	6.0	7.4	7.4	7.4	7.6	7.6	7.4	7.1		





Report Created: Sat 24 February 2024 14:35 GMT+10

[] Ranking at each section and finish

-:--- No data available at this section

Horse/Jockey Name	Tyrol
Final Rank	8
Fastest Section Time (Section)	0:10.45 (Overall)
Top Speed [km/h] (Section)	64.2 (1400m)
Race State	Finished

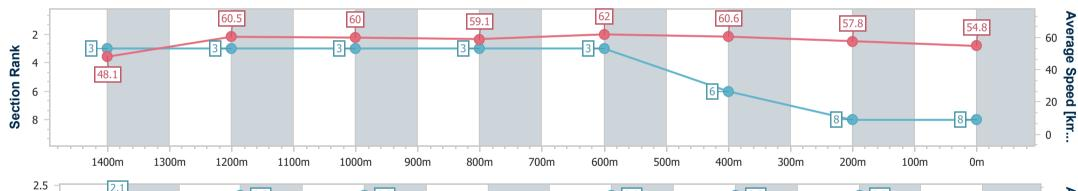
Race 3: HAPPY BIRTHDAY DAVE SALMON BENCHMARK 68

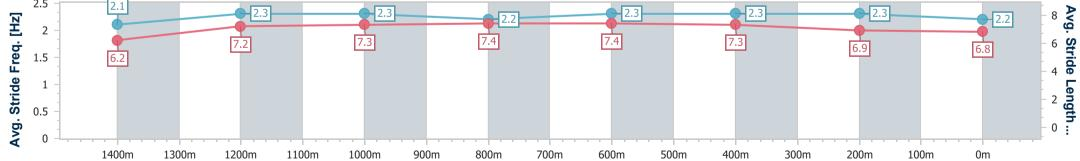
Handicap - 1540m



24 February 2024 - 14:15 Track Rating: Synthetic, Weather: Fine, Rail Position: True

Section	Overall	1400m	1200m	1000m	800m	600m	400m	200m	
Section Times	1:35.95 [8] (0:10.45)	1:25.50 [3] (0:11.93)	1:13.57 [3] (0:12.00)	1:01.57 [3] (0:12.23)	0:49.34 [3] (0:11.70)	0:37.64 [3] (0:11.96)	0:25.68 [6] (0:12.44)	0:13.24 [8] (0:13.24)	
Average Speed [km/h]	48.1	60.5	60.0	59.1	62.0	60.6	57.8	54.8	
Top Speed [km/h]	63.5	64.2	60.8	60.4	62.8	62.5	59.3	56.8	
Avg. Dist. to Rail [m]	1.8	0.7	0.6	0.6	1.0	1.4	1.6	3.2	
Avg. Stride Freq. [Hz]	2.1	2.3	2.3	2.2	2.3	2.3	2.3	2.2	
Avg. Stride Length [m]	6.2	7.2	7.3	7.4	7.4	7.3	6.9	6.8	





Report Created: Sat 24 February 2024 14:35 GMT+10

[] Ranking at each section and finish

-:--- No data available at this section

NA No data available



Page 10/10



Aquis Park Gold Coast Poly QLD Professional **Race 4: HAPPY BIRTHDAY MICHELLE THOMPSON BENCHMARK 58** Handicap - 2000m 24 February 2024 - 14:49



Track Rating: Synthetic, Weather: Fine, Rail Position: True

Section Field		i				Overall 2:04.68 (0:13.93)	1800m 1:50.75 (0:11.16)	1600m 1:39.59 (0:11.89)	1400m 1:27.70 (0:12.63)	1200m 1:15.07 (0:12.94)	1000m 1:02.13 (0:12.89)	800m 0:49.24 (0:12.55)	Last 600m 0:36.69	
Rank	TAB	Horse/Jockey	Barrier	Top Speed [km/h]	Fastest Section									Distance Travelled [m]
1	5	PAGATO	1	65.6	0:11.16	2:04.68 [1]	1:50.75 [1]	1:39.59 [1]	1:27.70 [1]	1:15.07 [1]	1:02.13 [1]	0:49.24 [1]	0:36.69	
		Jai Williams		1800m	1800m	(0:13.93)	(0:11.16)	(0:11.89)	(0:12.63)	(0:12.94)	(0:12.89)	(0:12.55)		
2	3	BOSTON OF TUFFY	9	66.4	0:11.21	2:05.88 [2]	1:51.28 [7]	1:40.07 [7]	1:28.12 [7]	1:15.36 [7]	1:02.48 [7]	0:49.75 [7]	0:37.24	+1
		Jasper Franklin		1800m	1800m	(0:14.60)	(0:11.21)	(0:11.95)	(0:12.76)	(0:12.88)	(0:12.73)	(0:12.51)		
3	4	FASTNET ANGEL	2	67.5	0:11.37	2:06.44 [3]	1:52.40 [2]	1:41.03 [3]	1:29.17 [4]	1:16.42 [5]	1:03.49 [5]	0:50.58 [5]	0:38.08	+3
		Matthew Palmer		Overall	1800m	(0:14.04)	(0:11.37)	(0:11.86)	(0:12.75)	(0:12.93)	(0:12.91)	(0:12.50)		
4	7	GODRA	7	65.3	0:11.24	2:06.45 [4]	1:51.97 [6]	1:40.73 [6]	1:29.03 [5]	1:16.50 [4]	1:03.59 [4]	0:50.72 [4]	0:38.14	-3
		Girish Goomany		1800m	1800m	(0:14.48)	(0:11.24)	(0:11.70)	(0:12.53)	(0:12.91)	(0:12.87)	(0:12.58)		
5	8	FIVE STAR DECANTER	5	67.3	0:11.16	2:06.50 [5]	1:52.44 [3]	1:41.28 [2]	1:29.48 [2]	1:16.85 [2]	1:03.83 [2]	0:51.01 [2]	0:38.50	-17
		Rikki Jamieson		1800m	1800m	(0:14.06)	(0:11.16)	(0:11.80)	(0:12.63)	(0:13.02)	(0:12.82)	(0:12.51)		
6	2	JUST A JEDI	4	64.8	0:11.43	2:06.90 [6]	1:52.77 [4]	1:41.34 [5]	1:29.40 [6]	1:16.68 [6]	1:03.71 [6]	0:50.81 [6]	0:38.28	+3
		Emily Lang		1800m	1800m	(0:14.13)	(0:11.43)	(0:11.94)	(0:12.72)	(0:12.97)	(0:12.90)	(0:12.53)		
7	9	AQUARIUS	6	66.1	0:11.25	2:10.86 [7]	1:56.58 [5]	1:45.33 [4]	1:33.64 [3]	1:20.99 [3]	1:08.09 [3]	0:55.18 [3]	0:42.48	+8
		Andrew Spinks		1800m	1800m	(0:14.28)	(0:11.25)	(0:11.69)	(0:12.65)	(0:12.90)	(0:12.91)	(0:12.70)		

Scratched: Sir Lamorak (#1), Livingstones (#6)

Report Created: Sat 24 February 2024 15:27 GMT+ (Note: Timing is based on position data)

- [] Ranking at each section and finish
- No data available at this section -0-----

NA No data available SCN Saddle cloth number DNF

Did not finish

DNT Did not track



Page 1/9



Aquis Park Gold Coast Poly QLD Professional Race 4: HAPPY BIRTHDAY MICHELLE THOMPSON BENCHMARK 58 Handicap - 2000m 24 February 2024 - 14:49



Track Rating: Synthetic, Weather: Fine, Rail Position: True

	Section Field Times						400m 0:24.72 (0:11.99)	200m 0:12.73 (0:12.73)		Last 600m 0:36.69	
Rank	TAB	Horse/Jockey	Barrier	Top Speed [km/h]	Fastest Section				Margin		Distance Travelled [m]
1	5	PAGATO	1	65.6	0:11.16	0:36.69 [1]	0:24.72 [1]	0:12.73 [1]	2:04.68	0:36.69	
		Jai Williams		1800m	1800m	(0:11.97)	(0:11.99)	(0:12.73)			
2	3	BOSTON OF TUFFY	9	66.4	0:11.21	0:37.24 [7]	0:24.84 [5]	0:12.47 [3]	7L	0:37.24	+1
		Jasper Franklin		1800m	1800m	(0:12.40)	(0:12.37)	(0:12.47)			
3	4	FASTNET ANGEL	2	67.5	0:11.37	0:38.08 [4]	0:25.63 [3]	0:12.99 [5]	10.3L	0:38.08	+3
		Matthew Palmer		Overall	1800m	(0:12.45)	(0:12.64)	(0:12.99)			
4	7	GODRA	7	65.3	0:11.24	0:38.14 [3]	0:25.63 [4]	0:13.01 [4]	10.4L	0:38.14	-3
		Girish Goomany		1800m	1800m	(0:12.51)	(0:12.62)	(0:13.01)			
5	8	FIVE STAR DECANTER	5	67.3	0:11.16	0:38.50 [2]	0:26.06 [2]	0:13.20 [2]	10.6L	0:38.50	-17
		Rikki Jamieson		1800m	1800m	(0:12.44)	(0:12.86)	(0:13.20)			
6	2	JUST A JEDI	4	64.8	0:11.43	0:38.28 [6]	0:25.75 [6]	0:13.06 [6]	12.9L	0:38.28	+3
		Emily Lang		1800m	1800m	(0:12.53)	(0:12.69)	(0:13.06)			
7	9	AQUARIUS	6	66.1	0:11.25	0:42.48 [5]	0:29.18 [7]	0:15.23 [7]	36.2L	0:42.48	+8
		Andrew Spinks		1800m	1800m	(0:13.30)	(0:13.95)	(0:15.23)			

Scratched: Sir Lamorak (#1), Livingstones (#6)

Report Created: Sat 24 February 2024 15:27 GMT+ (Note: Timing is based on position data)

[] Ranking at each section and finish

-:--- No data available at this section

NA No data available

SCN Saddle cloth number

DNF Did not finish

DNT Did not track



Page 2/9



Horse/Jockey Name	Pagato
Final Rank	1
Fastest Section Time (Section)	0:11.16 (1800m)
Top Speed [km/h] (Section)	65.6 (1800m)
Race State	Finished

Race 4: HAPPY BIRTHDAY MICHELLE THOMPSON BENCHMARK 58 Handicap - 2000m



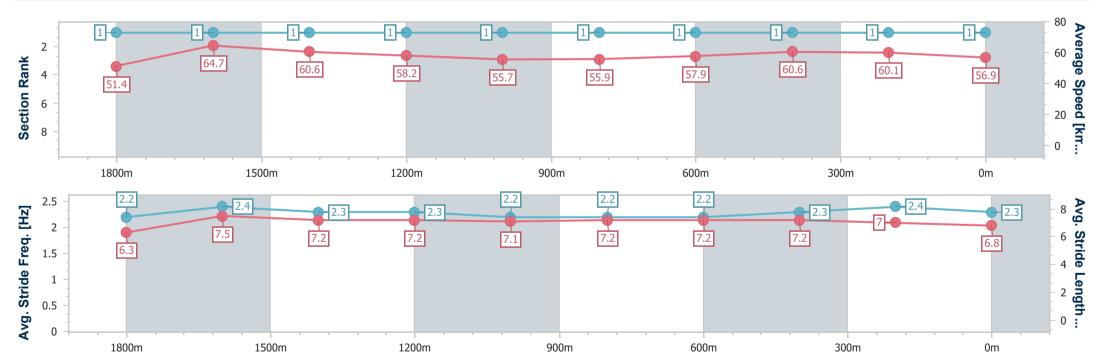
Page 3/9

TRIPLESDATA

24 February 2024 - 14:49 Track Rating: Synthetic, Weather: Fine, Rail Position: True

data processed by

Section	Overall	1800m	1600m	1400m	1200m	1000m	800m	600m	400m	200m		
Section Times	2:04.68 [1] (0:13.93)	1:50.75 [1] (0:11.16)	1:39.59 [1] (0:11.89)	1:27.70 [1] (0:12.63)	1:15.07 [1] (0:12.94)	1:02.13 [1] (0:12.89)	0:49.24 [1] (0:12.55)	0:36.69 [1] (0:11.97)	0:24.72 [1] (0:11.99)	0:12.73 [1] (0:12.73)		
Average Speed [km/h]	51.4	64.7	60.6	58.2	55.7	55.9	57.9	60.6	60.1	56.9		
Top Speed [km/h]	64.2	65.6	63.8	60.9	56.6	57.0	58.8	62.2	61.6	60.0		
Avg. Dist. to Rail [m]	0.6	0.6	1.6	2.4	1.8	1.4	1.8	1.5	0.5	1.8		
Avg. Stride Freq. [Hz]	2.2	2.4	2.3	2.3	2.2	2.2	2.2	2.3	2.4	2.3		
Avg. Stride Length [m]	6.3	7.5	7.2	7.2	7.1	7.2	7.2	7.2	7.0	6.8		



Report Created: Sat 24 February 2024 15:27 GMT+10

[] Ranking at each section and finish

-:--- No data available at this section

|--|

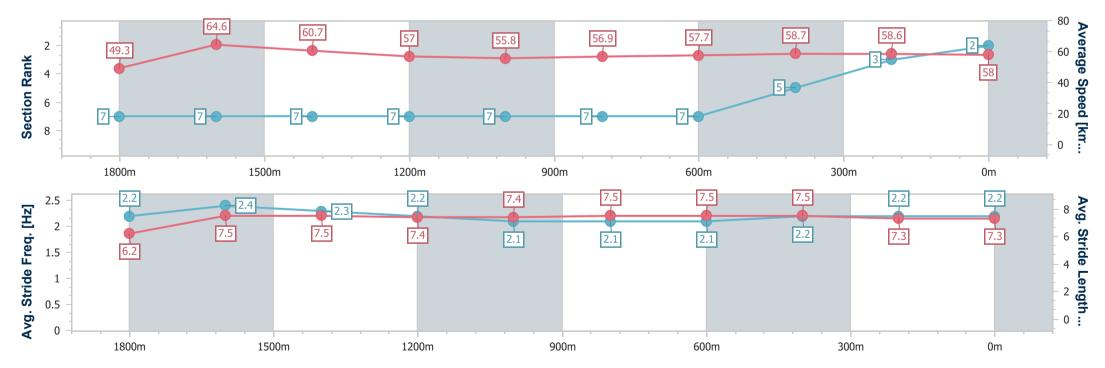
Horse/Jockey Name	Boston Of Tuffy
Final Rank	2
Fastest Section Time (Section)	0:11.21 (1800m)
Top Speed [km/h] (Section)	66.4 (1800m)
Race State	Finished

Race 4: HAPPY BIRTHDAY MICHELLE THOMPSON BENCHMARK 58 Handicap - 2000m



24 February 2024 - 14:49 Track Rating: Synthetic, Weather: Fine, Rail Position: True

Section	Overall	1800m	1600m	1400m	1200m	1000m	800m	600m	400m	200m	
Section Times	2:05.88 [2] (0:14.60)	1:51.28 [7] (0:11.21)	1:40.07 [7] (0:11.95)	1:28.12 [7] (0:12.76)	1:15.36 [7] (0:12.88)	1:02.48 [7] (0:12.73)	0:49.75 [7] (0:12.51)	0:37.24 [7] (0:12.40)	0:24.84 [5] (0:12.37)	0:12.47 [3] (0:12.47)	
Average Speed [km/h]	49.3	64.6	60.7	57.0	55.8	56.9	57.7	58.7	58.6	58.0	
Top Speed [km/h]	63.9	66.4	62.1	58.8	56.8	57.3	58.6	60.1	60.0	59.0	
Avg. Dist. to Rail [m]	5.6	1.9	1.8	1.3	1.1	0.8	0.5	1.6	4.8	4.8	
Avg. Stride Freq. [Hz]	2.2	2.4	2.3	2.2	2.1	2.1	2.1	2.2	2.2	2.2	
Avg. Stride Length [m]	6.2	7.5	7.5	7.4	7.4	7.5	7.5	7.5	7.3	7.3	



Report Created: Sat 24 February 2024 15:27 GMT+10

[] Ranking at each section and finish

-:--- No data available at this section

NA No data available



Page 4/9

Horse/Jockey Name	Fastnet Angel
Final Rank	3
Fastest Section Time (Section)	0:11.37 (1800m)
Top Speed [km/h] (Section)	67.5 (Overall)
Race State	Finished

Race 4: HAPPY BIRTHDAY MICHELLE THOMPSON BENCHMARK 58 Handicap - 2000m



24 February 2024 - 14:49 Track Rating: Synthetic, Weather: Fine, Rail Position: True

300m

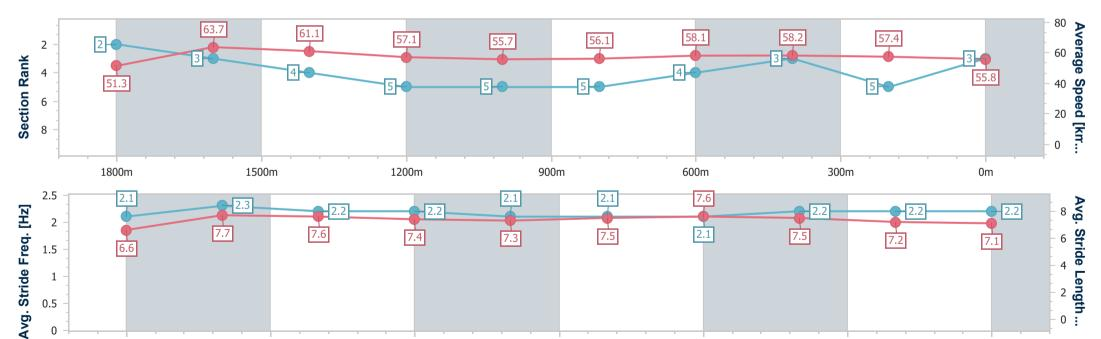
data processed by

0m

TRIPLESDATA

Page 5/9

Section	Overall	1800m	1600m	1400m	1200m	1000m	800m	600m	400m	200m		
Section Times	2:06.44 [3] (0:14.04)	1:52.40 [2] (0:11.37)	1:41.03 [3] (0:11.86)	1:29.17 [4] (0:12.75)	1:16.42 [5] (0:12.93)	1:03.49 [5] (0:12.91)	0:50.58 [5] (0:12.50)	0:38.08 [4] (0:12.45)	0:25.63 [3] (0:12.64)	0:12.99 [5] (0:12.99)		
Average Speed [km/h]	51.3	63.7	61.1	57.1	55.7	56.1	58.1	58.2	57.4	55.8		
Top Speed [km/h]	67.5	65.1	62.0	59.4	58.0	57.3	58.9	59.4	57.6	57.6		
Avg. Dist. to Rail [m]	1.4	1.9	1.8	1.9	1.7	1.7	1.5	1.7	3.4	3.7		
Avg. Stride Freq. [Hz]	2.1	2.3	2.2	2.2	2.1	2.1	2.1	2.2	2.2	2.2		
Avg. Stride Length [m]	6.6	7.7	7.6	7.4	7.3	7.5	7.6	7.5	7.2	7.1		



900m

600m

Report Created: Sat 24 February 2024 15:27 GMT+10

1500m

1200m

[] Ranking at each section and finish

1800m

-:--- No data available at this section



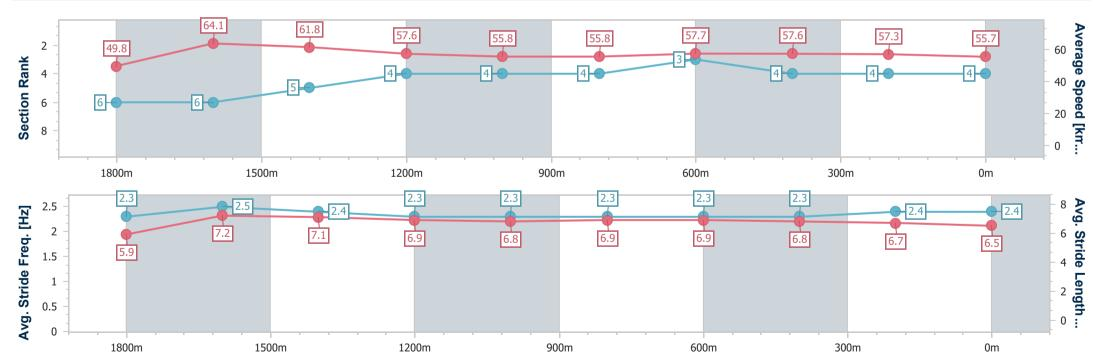
Horse/Jockey Name	Godra
Final Rank	4
Fastest Section Time (Section)	0:11.24 (1800m)
Top Speed [km/h] (Section)	65.3 (1800m)
Race State	Finished

Race 4: HAPPY BIRTHDAY MICHELLE THOMPSON BENCHMARK 58 Handicap - 2000m



24 February 2024 - 14:49 Track Rating: Synthetic, Weather: Fine, Rail Position: True

Section	Overall	1800m	1600m	1400m	1200m	1000m	800m	600m	400m	200m		
Section Times	2:06.45 [4] (0:14.48)	1:51.97 [6] (0:11.24)	1:40.73 [6] (0:11.70)	1:29.03 [5] (0:12.53)	1:16.50 [4] (0:12.91)	1:03.59 [4] (0:12.87)	0:50.72 [4] (0:12.58)	0:38.14 [3] (0:12.51)	0:25.63 [4] (0:12.62)	0:13.01 [4] (0:13.01)		
Average Speed [km/h]	49.8	64.1	61.8	57.6	55.8	55.8	57.7	57.6	57.3	55.7		
Top Speed [km/h]	63.2	65.3	62.9	59.8	56.6	56.8	58.4	58.7	57.5	56.7		
Avg. Dist. to Rail [m]	4.9	0.7	1.0	0.5	0.8	0.7	0.7	0.8	2.4	2.7		
Avg. Stride Freq. [Hz]	2.3	2.5	2.4	2.3	2.3	2.3	2.3	2.3	2.4	2.4		
Avg. Stride Length [m]	5.9	7.2	7.1	6.9	6.8	6.9	6.9	6.8	6.7	6.5		



Report Created: Sat 24 February 2024 15:27 GMT+10

[] Ranking at each section and finish

-:--- No data available at this section

NA No data available



Page 6/9

7	

Horse/Jockey Name	Five Star Decanter
Final Rank	5
Fastest Section Time (Section)	0:11.16 (1800m)
Top Speed [km/h] (Section)	67.3 (1800m)
Race State	Finished

Race 4: HAPPY BIRTHDAY MICHELLE THOMPSON BENCHMARK 58 Handicap - 2000m



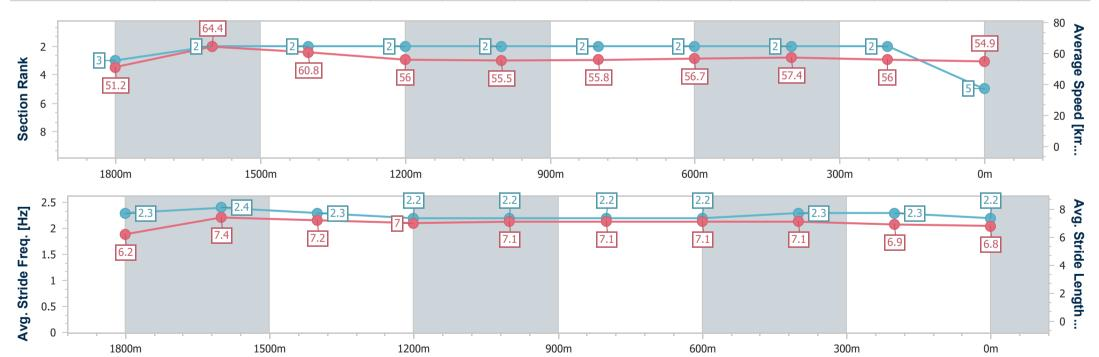
Page 7/9

TRIPLESDATA

24 February 2024 - 14:49 Track Rating: Synthetic, Weather: Fine, Rail Position: True

data processed by

Section	Overall	1800m	1600m	1400m	1200m	1000m	800m	600m	400m	200m		
Section Times	2:06.50 [5] (0:14.06)	1:52.44 [3] (0:11.16)	1:41.28 [2] (0:11.80)	1:29.48 [2] (0:12.63)	1:16.85 [2] (0:13.02)	1:03.83 [2] (0:12.82)	0:51.01 [2] (0:12.51)	0:38.50 [2] (0:12.44)	0:26.06 [2] (0:12.86)	0:13.20 [2] (0:13.20)		
Average Speed [km/h]	51.2	64.4	60.8	56.0	55.5	55.8	56.7	57.4	56.0	54.9		
Top Speed [km/h]	64.9	67.3	62.6	59.2	56.0	57.1	57.7	59.3	57.6	56.5		
Avg. Dist. to Rail [m]	3.5	1.7	0.8	1.9	1.5	1.5	2.4	1.8	0.5	0.4		
Avg. Stride Freq. [Hz]	2.3	2.4	2.3	2.2	2.2	2.2	2.2	2.3	2.3	2.2		
Avg. Stride Length [m]	6.2	7.4	7.2	7.0	7.1	7.1	7.1	7.1	6.9	6.8		



Report Created: Sat 24 February 2024 15:27 GMT+10

[] Ranking at each section and finish

-:--- No data available at this section

|--|

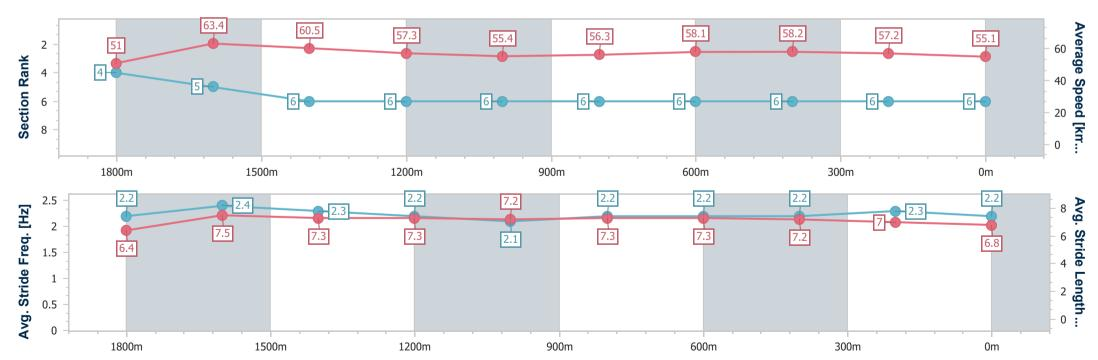
Horse/Jockey Name	Just A Jedi
Final Rank	6
Fastest Section Time (Section)	0:11.43 (1800m)
Top Speed [km/h] (Section)	64.8 (1800m)
Race State	Finished

Race 4: HAPPY BIRTHDAY MICHELLE THOMPSON BENCHMARK 58 Handicap - 2000m



24 February 2024 - 14:49 Track Rating: Synthetic, Weather: Fine, Rail Position: True

Section	Overall	1800m	1600m	1400m	1200m	1000m	800m	600m	400m	200m		
Section Times	2:06.90 [6] (0:14.13)	1:52.77 [4] (0:11.43)	1:41.34 [5] (0:11.94)	1:29.40 [6] (0:12.72)	1:16.68 [6] (0:12.97)	1:03.71 [6] (0:12.90)	0:50.81 [6] (0:12.53)	0:38.28 [6] (0:12.53)	0:25.75 [6] (0:12.69)	0:13.06 [6] (0:13.06)		
Average Speed [km/h]	51.0	63.4	60.5	57.3	55.4	56.3	58.1	58.2	57.2	55.1		
Top Speed [km/h]	63.3	64.8	62.1	58.7	56.9	57.9	59.4	59.2	58.0	56.6		
Avg. Dist. to Rail [m]	2.9	2.5	1.6	1.6	2.5	2.3	2.0	2.6	5.4	7.9		
Avg. Stride Freq. [Hz]	2.2	2.4	2.3	2.2	2.1	2.2	2.2	2.2	2.3	2.2		
Avg. Stride Length [m]	6.4	7.5	7.3	7.3	7.2	7.3	7.3	7.2	7.0	6.8		



Report Created: Sat 24 February 2024 15:27 GMT+10

[] Ranking at each section and finish

-:--- No data available at this section

NA No data available



Page 8/9



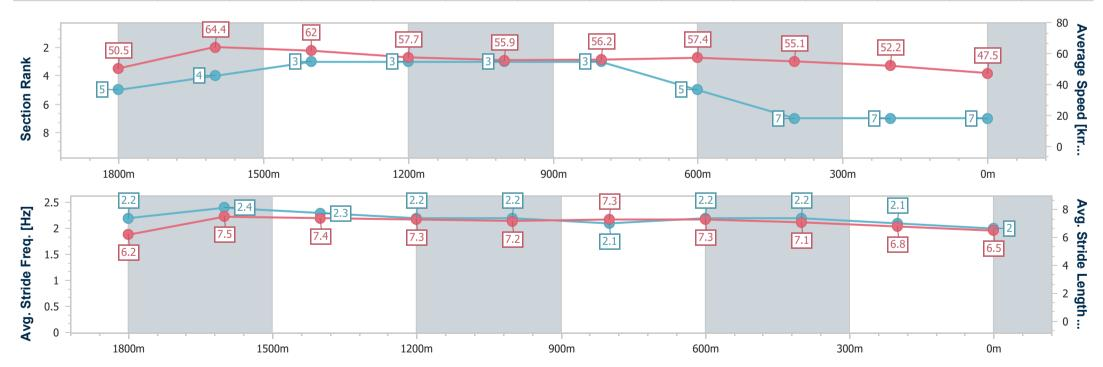
Horse/Jockey Name	Aquarius
Final Rank	7
Fastest Section Time (Section)	0:11.25 (1800m)
Top Speed [km/h] (Section)	66.1 (1800m)
Race State	Finished

Race 4: HAPPY BIRTHDAY MICHELLE THOMPSON BENCHMARK 58 Handicap - 2000m



24 February 2024 - 14:49 Track Rating: Synthetic, Weather: Fine, Rail Position: True

Section	Overall	1800m	1600m	1400m	1200m	1000m	800m	600m	400m	200m	
Section Times	2:10.86 [7] (0:14.28)	1:56.58 [5] (0:11.25)	1:45.33 [4] (0:11.69)	1:33.64 [3] (0:12.65)	1:20.99 [3] (0:12.90)	1:08.09 [3] (0:12.91)	0:55.18 [3] (0:12.70)	0:42.48 [5] (0:13.30)	0:29.18 [7] (0:13.95)	0:15.23 [7] (0:15.23)	
Average Speed [km/h]	50.5	64.4	62.0	57.7	55.9	56.2	57.4	55.1	52.2	47.5	
Top Speed [km/h]	63.5	66.1	63.6	59.7	58.0	57.4	57.9	56.9	53.7	52.9	
Avg. Dist. to Rail [m]	4.5	3.4	1.3	2.1	2.6	2.4	2.4	3.8	4.4	3.4	
Avg. Stride Freq. [Hz]	2.2	2.4	2.3	2.2	2.2	2.1	2.2	2.2	2.1	2.0	
Avg. Stride Length [m]	6.2	7.5	7.4	7.3	7.2	7.3	7.3	7.1	6.8	6.5	



Report Created: Sat 24 February 2024 15:27 GMT+10

[] Ranking at each section and finish

-:--- No data available at this section

NA No data available



Page 9/9



Race 5: THE SPRING WATERMAN Maiden Plate - 2000m

24 February 2024 - 15:24



Track Rating: Synthetic, Weather: Fine, Rail Position: True

Secti Field		S				Overall 2:05.61 (0:13.65)	1800m 1:51.96 (0:11.19)	1600m 1:40.77 (0:11.91)	1400m 1:28.86 (0:12.80)	1200m 1:16.06 (0:12.71)	1000m 1:03.35 (0:12.61)	800m 0:50.74 (0:12.75)	Last 600m 0:37.99	
Rank	TAI	3 Horse/Jockey	Barrier	Top Speed [km/h]	Fastest Section									Distance Travelled [m]
1	7	SUPER FENKEL	8	65.6	0:11.57	2:05.61 [1]	1:51.41 [5]	1:39.84 [6]	1:27.92 [6]	1:15.28 [7]	1:02.81 [6]	0:50.05 [6]	0:37.65	
		Elione Chaves		Overall	1800m	(0:14.20)	(0:11.57)	(0:11.92)	(0:12.64)	(0:12.47)	(0:12.76)	(0:12.40)		
2	9	GIDDY GAN'S JOY	10	63.2	0:11.75	2:05.63 [2]	1:51.20 [8]	1:39.45 [9]	1:27.57 [9]	1:15.13 [8]	1:02.60 [8]	0:49.86 [8]	0:37.51	+1
		Jason Taylor		Overall	1800m	(0:14.43)	(0:11.75)	(0:11.88)	(0:12.44)	(0:12.53)	(0:12.74)	(0:12.35)		
3	11	SISTINE CHAPEL	3	66.9	0:11.16	2:06.39 [3]	1:52.62 [3]	1:41.46 [3]	1:29.40 [2]	1:16.59 [2]	1:03.95 [2]	0:51.27 [2]	0:38.71	-4
		Jai Williams		1800m	1800m	(0:13.77)	(0:11.16)	(0:12.06)	(0:12.81)	(0:12.64)	(0:12.68)	(0:12.56)		
4	2	KLANG BOY	4	64.9	0:11.36	2:06.59 [4]	1:52.29 [6]	1:40.93 [4]	1:29.12 [4]	1:16.64 [4]	1:04.11 [3]	0:51.30 [3]	0:38.86	-5
		Yvette Lewis		1800m	1800m	(0:14.30)	(0:11.36)	(0:11.81)	(0:12.48)	(0:12.53)	(0:12.81)	(0:12.44)		
5	6	SEEYA LATER GATER	9	65.1	0:11.53	2:06.70 [5]	1:52.25 [9]	1:40.72 [7]	1:28.84 [7]	1:16.46 [6]	1:03.86 [7]	0:51.13 [7]	0:38.56	-3
		Jasper Franklin		Overall	1800m	(0:14.45)	(0:11.53)	(0:11.88)	(0:12.38)	(0:12.60)	(0:12.73)	(0:12.57)		
6	10	KAHRABA	6	64.4	0:11.49	2:07.11 [6]	1:52.93 [4]	1:41.44 [5]	1:29.58 [5]	1:17.01 [5]	1:04.43 [5]	0:51.62 [5]	0:39.14	+2
		Michael Cahill		1800m	1800m	(0:14.18)	(0:11.49)	(0:11.86)	(0:12.57)	(0:12.58)	(0:12.81)	(0:12.48)		
7	8	WEWON	11	63.3	0:11.69	2:07.65 [7]	1:53.27 [7]	1:41.58 [8]	1:29.67 [8]	1:17.14 [9]	1:04.60 [9]	0:51.81 [9]	0:39.16	+2
		Alexandra Bryan		1800m	1800m	(0:14.38)	(0:11.69)	(0:11.91)	(0:12.53)	(0:12.54)	(0:12.79)	(0:12.65)		
8	4	NIGHT RULER	2	62.1	0:11.91	2:08.77 [8]	1:54.23 [10]	1:42.32 [10]	1:30.19 [10]	1:17.81 [10]	1:05.41 [10]	0:52.68 [10]	0:40.03	-2
		Micheal Hellyer		Overall	1800m	(0:14.54)	(0:11.91)	(0:12.13)	(0:12.38)	(0:12.40)	(0:12.73)	(0:12.65)		
9	5	SEA OF CORTEZ	1	66.6	0:11.18	2:08.90 [9]	1:55.21 [2]	1:44.03 [2]	1:31.88 [3]	1:19.02 [3]	1:06.35 [4]	0:53.58 [4]	0:40.98	-11
		Rikki Jamieson		1800m	1800m	(0:13.69)	(0:11.18)	(0:12.15)	(0:12.86)	(0:12.67)	(0:12.77)	(0:12.60)		
10	1	FLAWLESS AMBITION	5	67.3	0:11.19	2:09.03 [10]	1:55.38 [1]	1:44.19 [1]	1:32.28 [1]	1:19.48 [1]	1:06.77 [1]	0:54.16 [1]	0:41.41	-8
		Craig Robertson		1800m	1800m	(0:13.65)	(0:11.19)	(0:11.91)	(0:12.80)	(0:12.71)	(0:12.61)	(0:12.75)		

Scratched: Lunarian (#3)

Report Created: Sat 24 February 2024 15:44 GMT+ (Note: Timing is based on position data)

- [] Ranking at each section and finish
- -:--- No data available at this section

NA No data available

SCN Saddle cloth number DNF Did not finish

DNT Did not track



Page 1/12



Race 5: THE SPRING WATERMAN Maiden Plate - 2000m

24 February 2024 - 15:24



Track Rating: Synthetic, Weather: Fine, Rail Position: True

Secti Field		s				600m 0:37.99 (0:12.57)	400m 0:25.42 (0:12.91)	200m 0:12.51 (0:12.51)		Last 600m 0:37.99	
Rank	TA	B Horse/Jockey	Barrier	Top Speed [km/h]	Fastest Section				Margin		Distance Travelled [m]
1	7	SUPER FENKEL	8	65.6	0:11.57	0:37.65 [5]	0:25.18 [4]	0:12.35 [4]	2:05.61	0:37.65	
		Elione Chaves		Overall	1800m	(0:12.47)	(0:12.83)	(0:12.35)			
2	9	GIDDY GAN'S JOY	10	63.2	0:11.75	0:37.51 [7]	0:24.99 [6]	0:12.53 [1]	0.1L	0:37.51	+1
		Jason Taylor		Overall	1800m	(0:12.52)	(0:12.46)	(0:12.53)			
3	11	SISTINE CHAPEL	3	66.9	0:11.16	0:38.71 [2]	0:26.20 [1]	0:13.25 [3]	4.4L	0:38.71	-4
		Jai Williams		1800m	1800m	(0:12.51)	(0:12.95)	(0:13.25)			
4	2	KLANG BOY	4	64.9	0:11.36	0:38.86 [3]	0:26.29 [2]	0:13.48 [2]	5.4L	0:38.86	-5
		Yvette Lewis		1800m	1800m	(0:12.57)	(0:12.81)	(0:13.48)			
5	6	SEEYA LATER GATER	9	65.1	0:11.53	0:38.56 [8]	0:25.95 [7]	0:13.07 [5]	5.9L	0:38.56	-3
		Jasper Franklin		Overall	1800m	(0:12.61)	(0:12.88)	(0:13.07)			
6	10	KAHRABA	6	64.4	0:11.49	0:39.14 [6]	0:26.56 [5]	0:13.40 [6]	8.2L	0:39.14	+2
		Michael Cahill		1800m	1800m	(0:12.58)	(0:13.16)	(0:13.40)			
7	8	WEWON	11	63.3	0:11.69	0:39.16 [9]	0:26.54 [9]	0:13.50 [7]	11.2L	0:39.16	+2
		Alexandra Bryan		1800m	1800m	(0:12.62)	(0:13.04)	(0:13.50)			
8	4	NIGHT RULER	2	62.1	0:11.91	0:40.03 [10]	0:27.27 [10]	0:13.90 [10]	17.7L	0:40.03	-2
		Micheal Hellyer		Overall	1800m	(0:12.76)	(0:13.37)	(0:13.90)			
9	5	SEA OF CORTEZ	1	66.6	0:11.18	0:40.98 [4]	0:28.14 [8]	0:14.41 [9]	18.5L	0:40.98	-11
		Rikki Jamieson		1800m	1800m	(0:12.84)	(0:13.73)	(0:14.41)			
10	1	FLAWLESS AMBITION	5	67.3	0:11.19	0:41.41 [1]	0:28.71 [3]	0:14.85 [8]	19.3L	0:41.41	-8
		Craig Robertson		1800m	1800m	(0:12.70)	(0:13.86)	(0:14.85)			

Scratched: Lunarian (#3)

Report Created: Sat 24 February 2024 15:44 GMT+ (Note: Timing is based on position data)

[] Ranking at each section and finish

-:--.-- No data available at this section

NA No data available

SCN Saddle cloth number DNF Did not finish

NT Did not find

DNT Did not track



Page 2/12

Horse/Jockey Name	Super Fenkel
Final Rank	1
Fastest Section Time (Section)	0:11.57 (1800m)
Top Speed [km/h] (Section)	65.6 (Overall)
Race State	Finished

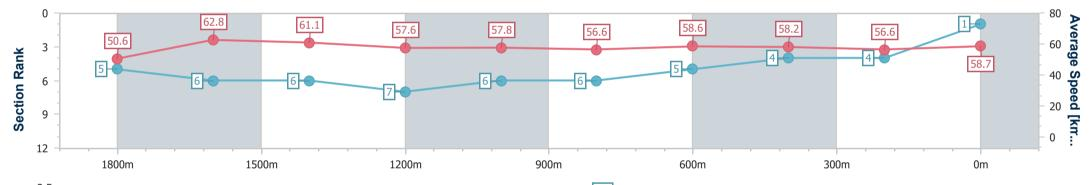
Aquis Park Gold Coast Poly QLD Professional

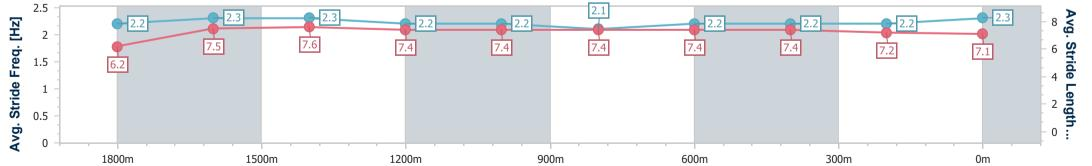
Race 5: THE SPRING WATERMAN Maiden Plate - 2000m

24 February 2024 - 15:24

Track Rating: Synthetic, Weather: Fine, Rail Position: True

Section	Overall	1800m	1600m	1400m	1200m	1000m	800m	600m	400m	200m		
Section Times	2:05.61 [1] (0:14.20)	1:51.41 [5] (0:11.57)	1:39.84 [6] (0:11.92)	1:27.92 [6] (0:12.64)	1:15.28 [7] (0:12.47)	1:02.81 [6] (0:12.76)	0:50.05 [6] (0:12.40)	0:37.65 [5] (0:12.47)	0:25.18 [4] (0:12.83)	0:12.35 [4] (0:12.35)		
Average Speed [km/h]	50.6	62.8	61.1	57.6	57.8	56.6	58.6	58.2	56.6	58.7		
Top Speed [km/h]	65.6	65.1	62.5	60.4	58.3	57.8	59.1	59.0	58.3	58.9		
Avg. Dist. to Rail [m]	5.1	2.6	2.3	1.7	1.9	1.7	1.7	2.1	2.5	1.5		
Avg. Stride Freq. [Hz]	2.2	2.3	2.3	2.2	2.2	2.1	2.2	2.2	2.2	2.3		
Avg. Stride Length [m]	6.2	7.5	7.6	7.4	7.4	7.4	7.4	7.4	7.2	7.1		





Report Created: Sat 24 February 2024 15:44 GMT+10

Ranking at each section and finish 11

No data available at this section -0----

No data available NA



Page 3/12

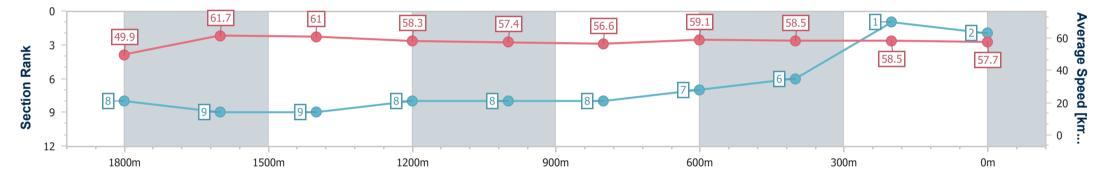
Horse/Jockey Name	Giddy Gan's Joy
Final Rank	2
Fastest Section Time (Section)	0:11.75 (1800m)
Top Speed [km/h] (Section)	63.2 (Overall)
Race State	Finished

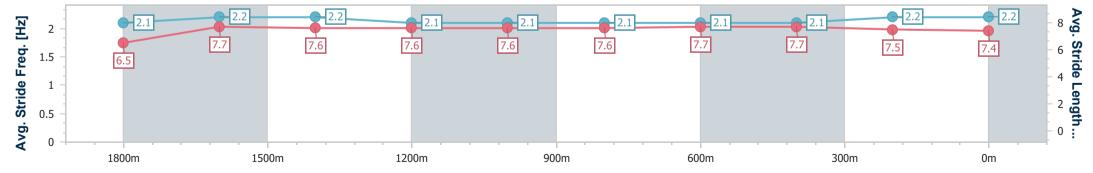
Race 5: THE SPRING WATERMAN Maiden Plate - 2000m

24 February 2024 - 15:24

Track Rating: Synthetic, Weather: Fine, Rail Position: True

Section	Overall	1800m	1600m	1400m	1200m	1000m	800m	600m	400m	200m		
Section Times	2:05.63 [2] (0:14.43)	1:51.20 [8] (0:11.75)	1:39.45 [9] (0:11.88)	1:27.57 [9] (0:12.44)	1:15.13 [8] (0:12.53)	1:02.60 [8] (0:12.74)	0:49.86 [8] (0:12.35)	0:37.51 [7] (0:12.52)	0:24.99 [6] (0:12.46)	0:12.53 [1] (0:12.53)		
Average Speed [km/h]	49.9	61.7	61.0	58.3	57.4	56.6	59.1	58.5	58.5	57.7		
Top Speed [km/h]	63.2	62.2	62.2	59.7	58.2	57.9	59.5	59.3	58.9	58.5		
Avg. Dist. to Rail [m]	7.0	2.3	1.5	0.7	1.3	1.7	1.9	3.5	5.5	3.2		
Avg. Stride Freq. [Hz]	2.1	2.2	2.2	2.1	2.1	2.1	2.1	2.1	2.2	2.2		
Avg. Stride Length [m]	6.5	7.7	7.6	7.6	7.6	7.6	7.7	7.7	7.5	7.4		





Report Created: Sat 24 February 2024 15:44 GMT+10

[] Ranking at each section and finish

-:--- No data available at this section

NA No data available



Page 4/12

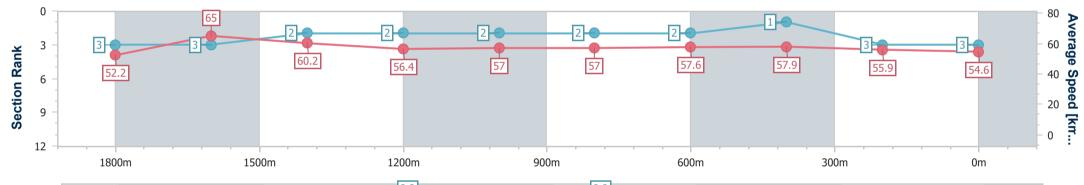
Horse/Jockey Name	Sistine Chapel
Final Rank	3
Fastest Section Time (Section)	0:11.16 (1800m)
Top Speed [km/h] (Section)	66.9 (1800m)
Race State	Finished

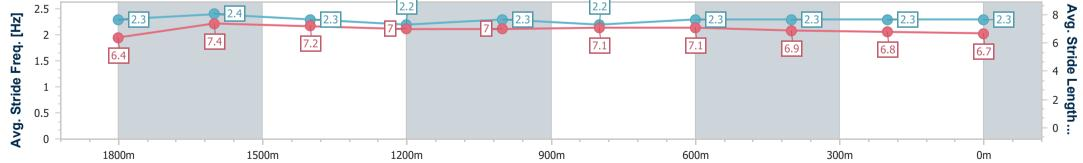
Race 5: THE SPRING WATERMAN Maiden Plate - 2000m

24 February 2024 - 15:24

Track Rating: Synthetic, Weather: Fine, Rail Position: True

Section	Overall	1800m	1600m	1400m	1200m	1000m	800m	600m	400m	200m
Section Times	2:06.39 [3] (0:13.77)	1:52.62 [3] (0:11.16)	1:41.46 [3] (0:12.06)	1:29.40 [2] (0:12.81)	1:16.59 [2] (0:12.64)	1:03.95 [2] (0:12.68)	0:51.27 [2] (0:12.56)	0:38.71 [2] (0:12.51)	0:26.20 [1] (0:12.95)	0:13.25 [3] (0:13.25)
Average Speed [km/h]	52.2	65.0	60.2	56.4	57.0	57.0	57.6	57.9	55.9	54.6
Top Speed [km/h]	66.2	66.9	61.1	59.7	57.7	57.5	58.1	59.5	56.5	55.7
Avg. Dist. to Rail [m]	1.8	1.8	1.9	0.7	1.3	1.2	1.2	1.6	2.7	2.9
Avg. Stride Freq. [Hz]	2.3	2.4	2.3	2.2	2.3	2.2	2.3	2.3	2.3	2.3
Avg. Stride Length [m]	6.4	7.4	7.2	7.0	7.0	7.1	7.1	6.9	6.8	6.7





Report Created: Sat 24 February 2024 15:44 GMT+10

[] Ranking at each section and finish

-:--- No data available at this section

NA No data available



Page 5/12

Horse/Jockey Name	Klang Boy
Final Rank	4
Fastest Section Time (Section)	0:11.36 (1800m)
Top Speed [km/h] (Section)	64.9 (1800m)
Race State	Finished

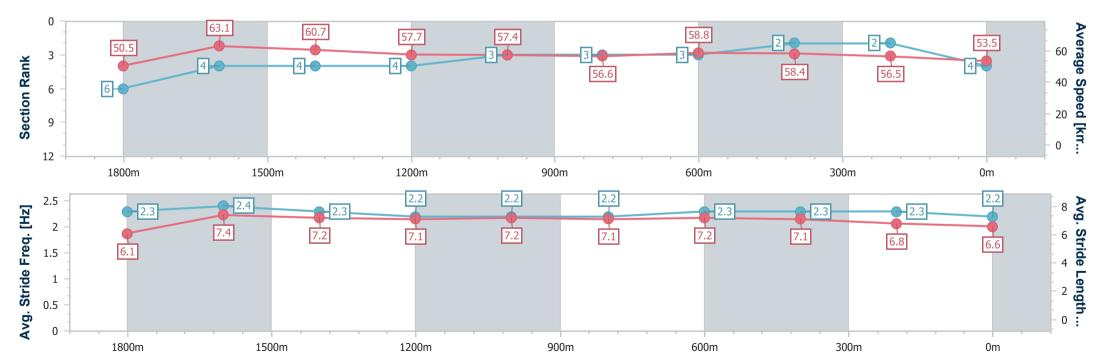
Race 5: THE SPRING WATERMAN Maiden Plate - 2000m

24 February 2024 - 15:24

HOME OF THE COLD COAST

Track Rating: Synthetic, Weather: Fine, Rail Position: True

Section	Overall	1800m	1600m	1400m	1200m	1000m	800m	600m	400m	200m		
Section Times	2:06.59 [4] (0:14.30)	1:52.29 [6] (0:11.36)	1:40.93 [4] (0:11.81)	1:29.12 [4] (0:12.48)	1:16.64 [4] (0:12.53)	1:04.11 [3] (0:12.81)	0:51.30 [3] (0:12.44)	0:38.86 [3] (0:12.57)	0:26.29 [2] (0:12.81)	0:13.48 [2] (0:13.48)		
Average Speed [km/h]	50.5	63.1	60.7	57.7	57.4	56.6	58.8	58.4	56.5	53.5		
Top Speed [km/h]	63.9	64.9	62.2	61.0	58.7	58.7	59.6	59.3	58.6	57.8		
Avg. Dist. to Rail [m]	1.8	0.4	0.6	0.8	2.5	2.9	2.8	3.0	3.7	5.0		
Avg. Stride Freq. [Hz]	2.3	2.4	2.3	2.2	2.2	2.2	2.3	2.3	2.3	2.2		
Avg. Stride Length [m]	6.1	7.4	7.2	7.1	7.2	7.1	7.2	7.1	6.8	6.6		



Report Created: Sat 24 February 2024 15:44 GMT+10

[] Ranking at each section and finish

-:--- No data available at this section

NA No data available



Page 6/12

Horse/Jockey Name	Seeya Later Gater
Final Rank	5
Fastest Section Time (Section)	0:11.53 (1800m)
Top Speed [km/h] (Section)	65.1 (Overall)
Race State	Finished

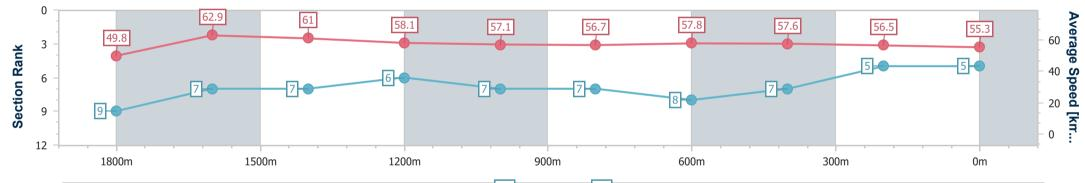
Aquis Park Gold Coast Poly QLD Professional

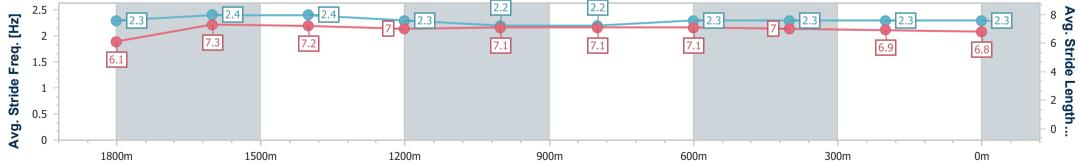
Race 5: THE SPRING WATERMAN Maiden Plate - 2000m

24 February 2024 - 15:24

Track Rating: Synthetic, Weather: Fine, Rail Position: True

Section	Overall	1800m	1600m	1400m	1200m	1000m	800m	600m	400m	200m		
Section Times	2:06.70 [5] (0:14.45)	1:52.25 [9] (0:11.53)	1:40.72 [7] (0:11.88)	1:28.84 [7] (0:12.38)	1:16.46 [6] (0:12.60)	1:03.86 [7] (0:12.73)	0:51.13 [7] (0:12.57)	0:38.56 [8] (0:12.61)	0:25.95 [7] (0:12.88)	0:13.07 [5] (0:13.07)		
Average Speed [km/h]	49.8	62.9	61.0	58.1	57.1	56.7	57.8	57.6	56.5	55.3		
Top Speed [km/h]	65.1	65.1	61.9	59.8	58.5	57.4	58.6	58.3	57.2	55.9		
Avg. Dist. to Rail [m]	5.1	1.8	1.3	0.6	1.2	0.9	1.2	1.8	4.8	4.1		
Avg. Stride Freq. [Hz]	2.3	2.4	2.4	2.3	2.2	2.2	2.3	2.3	2.3	2.3		
Avg. Stride Length [m]	6.1	7.3	7.2	7.0	7.1	7.1	7.1	7.0	6.9	6.8		





Report Created: Sat 24 February 2024 15:44 GMT+10

Ranking at each section and finish 11

No data available at this section -0----

No data available NA



Page 7/12

Horse/Jockey Name	Kahraba
Final Rank	6
Fastest Section Time (Section)	0:11.49 (1800m)
Top Speed [km/h] (Section)	64.4 (1800m)
Race State	Finished

Race 5: THE SPRING WATERMAN Maiden Plate - 2000m

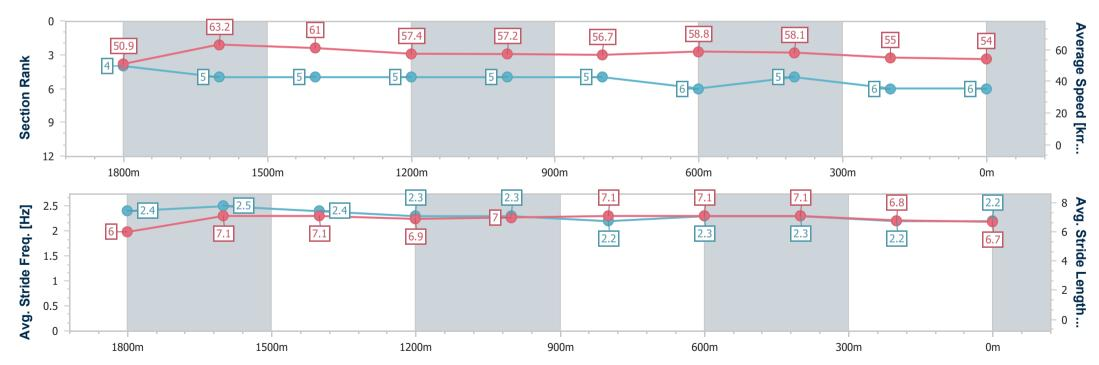
24 February 2024 - 15:24

HOME OF THE COLD COAST

Track Rating: Synthetic, Weather: Fine, Rail Position: True

Section	Overall	1800m	1600m	1400m	1200m	1000m	800m	600m	400m	200m
Section Times	2:07.11 [6] (0:14.18)	1:52.93 [4] (0:11.49)	1:41.44 [5] (0:11.86)	1:29.58 [5] (0:12.57)	1:17.01 [5] (0:12.58)	1:04.43 [5] (0:12.81)	0:51.62 [5] (0:12.48)	0:39.14 [6] (0:12.58)	0:26.56 [5] (0:13.16)	0:13.40 [6] (0:13.40)
Average Speed [km/h]	50.9	63.2	61.0	57.4	57.2	56.7	58.8	58.1	55.0	54.0
Top Speed [km/h]	63.5	64.4	62.5	62.1	58.4	58.2	59.3	59.5	56.4	54.9
Avg. Dist. to Rail [m]	4.7	2.4	1.9	0.5	2.4	2.5	3.5	3.2	3.7	5.4
Avg. Stride Freq. [Hz]	2.4	2.5	2.4	2.3	2.3	2.2	2.3	2.3	2.2	2.2
Avg. Stride Length [m]	6.0	7.1	7.1	6.9	7.0	7.1	7.1	7.1	6.8	6.7

Ĵ



Report Created: Sat 24 February 2024 15:44 GMT+10

[] Ranking at each section and finish

-:--- No data available at this section

NA No data available



Page 8/12

Horse/Jockey Name	Wewon						
Final Rank	7						
Fastest Section Time (Section)	0:11.69 (1800m)						
Top Speed [km/h] (Section)	63.3 (1800m)						
Race State	Finished						

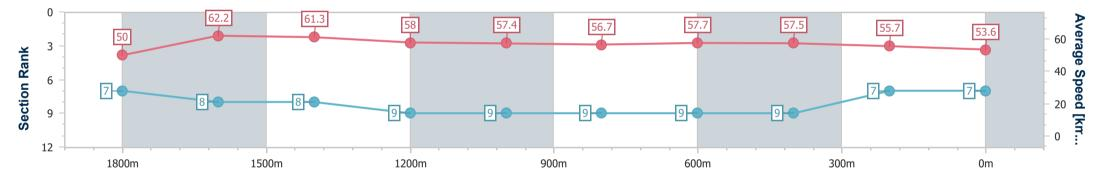
Aquis Park Gold Coast Poly QLD Professional

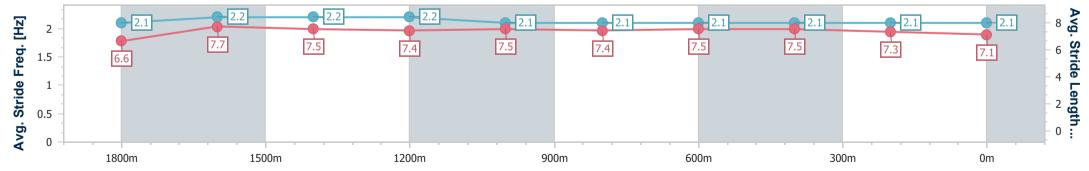
Race 5: THE SPRING WATERMAN Maiden Plate - 2000m

24 February 2024 - 15:24

Track Rating: Synthetic, Weather: Fine, Rail Position: True

Section	Overall	1800m	1600m	1400m	1200m	1000m	800m	600m	400m	200m		
Section Times	2:07.65 [7] (0:14.38)	1:53.27 [7] (0:11.69)	1:41.58 [8] (0:11.91)	1:29.67 [8] (0:12.53)	1:17.14 [9] (0:12.54)	1:04.60 [9] (0:12.79)	0:51.81 [9] (0:12.65)	0:39.16 [9] (0:12.62)	0:26.54 [9] (0:13.04)	0:13.50 [7] (0:13.50)		
Average Speed [km/h]	50.0	62.2	61.3	58.0	57.4	56.7	57.7	57.5	55.7	53.6		
Top Speed [km/h]	62.3	63.3	62.0	59.4	58.1	57.5	58.1	58.3	56.4	55.1		
Avg. Dist. to Rail [m]	8.2	3.4	2.6	1.7	2.4	2.5	2.2	1.8	4.1	4.3		
Avg. Stride Freq. [Hz]	2.1	2.2	2.2	2.2	2.1	2.1	2.1	2.1	2.1	2.1		
Avg. Stride Length [m]	6.6	7.7	7.5	7.4	7.5	7.4	7.5	7.5	7.3	7.1		





Report Created: Sat 24 February 2024 15:44 GMT+10

Ranking at each section and finish 11

No data available at this section -0----

No data available NA



Page 9/12

Horse/Jockey Name	Night Ruler
Final Rank	8
Fastest Section Time (Section)	0:11.91 (1800m)
Top Speed [km/h] (Section)	62.1 (Overall)
Race State	Finished

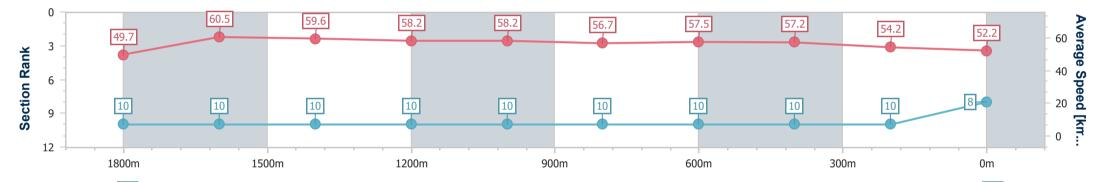
Aquis Park Gold Coast Poly QLD Professional

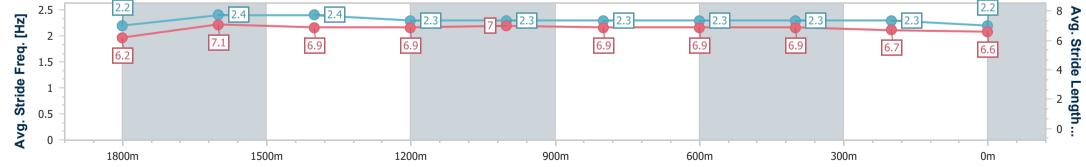
Race 5: THE SPRING WATERMAN Maiden Plate - 2000m

24 February 2024 - 15:24

Track Rating: Synthetic, Weather: Fine, Rail Position: True

Section	Overall	1800m	1600m	1400m	1200m	1000m	800m	600m	400m	200m		
Section Times	2:08.77 [8] (0:14.54)	1:54.23 [10] (0:11.91)	1:42.32 [10] (0:12.13)	1:30.19 [10] (0:12.38)	1:17.81 [10] (0:12.40)	1:05.41 [10] (0:12.73)	0:52.68 [10] (0:12.65)	0:40.03 [10] (0:12.76)	0:27.27 [10] (0:13.37)	0:13.90 [10] (0:13.90)		
Average Speed [km/h]	49.7	60.5	59.6	58.2	58.2	56.7	57.5	57.2	54.2	52.2		
Top Speed [km/h]	62.1	62.0	61.4	60.8	58.7	58.3	58.3	58.9	55.5	54.1		
Avg. Dist. to Rail [m]	1.8	0.9	1.0	0.6	1.7	2.0	1.9	2.8	5.4	6.8		
Avg. Stride Freq. [Hz]	2.2	2.4	2.4	2.3	2.3	2.3	2.3	2.3	2.3	2.2		
Avg. Stride Length [m]	6.2	7.1	6.9	6.9	7.0	6.9	6.9	6.9	6.7	6.6		





Report Created: Sat 24 February 2024 15:44 GMT+10

Ranking at each section and finish 11

No data available at this section $\{a_i^*\}_{i=1,\dots,n-1}$

No data available NA



Page 10/12

Horse/Jockey Name	Sea Of Cortez
Final Rank	9
Fastest Section Time (Section)	0:11.18 (1800m)
Top Speed [km/h] (Section)	66.6 (1800m)
Race State	Finished

Aquis Park Gold Coast Poly QLD Professional

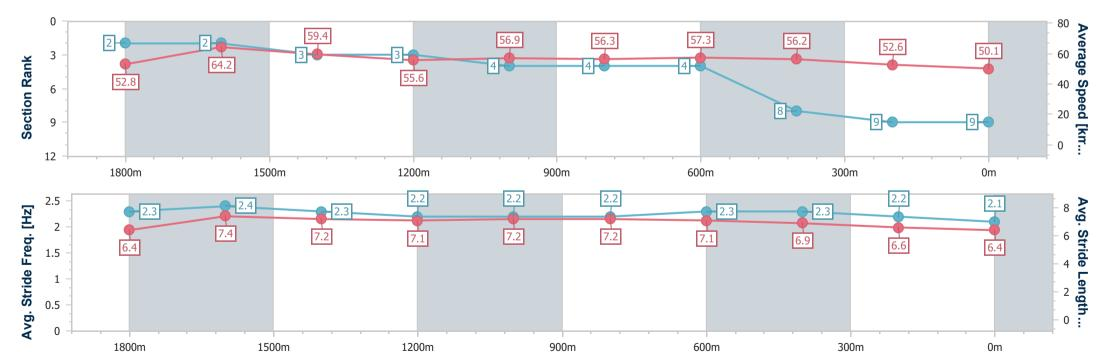
Race 5: THE SPRING WATERMAN Maiden Plate - 2000m

24 February 2024 - 15:24

HOME OF THE COLD COAST

Track Rating: Synthetic, Weather: Fine, Rail Position: True

Section	Overall	1800m	1600m	1400m	1200m	1000m	800m	600m	400m	200m
Section Times	2:08.90 [9] (0:13.69)	1:55.21 [2] (0:11.18)	1:44.03 [2] (0:12.15)	1:31.88 [3] (0:12.86)	1:19.02 [3] (0:12.67)	1:06.35 [4] (0:12.77)	0:53.58 [4] (0:12.60)	0:40.98 [4] (0:12.84)	0:28.14 [8] (0:13.73)	0:14.41 [9] (0:14.41)
Average Speed [km/h]	52.8	64.2	59.4	55.6	56.9	56.3	57.3	56.2	52.6	50.1
Top Speed [km/h]	65.9	66.6	60.5	60.2	57.5	57.6	57.8	58.1	54.2	50.8
Avg. Dist. to Rail [m]	0.6	0.3	0.6	0.7	0.6	0.5	0.6	0.4	1.7	4.5
Avg. Stride Freq. [Hz]	2.3	2.4	2.3	2.2	2.2	2.2	2.3	2.3	2.2	2.1
Avg. Stride Length [m]	6.4	7.4	7.2	7.1	7.2	7.2	7.1	6.9	6.6	6.4



Report Created: Sat 24 February 2024 15:44 GMT+10

Ranking at each section and finish 11

No data available at this section -0----

No data available NA



Page 11/12

Horse/Jockey Name	Flawless Ambition
Final Rank	10
Fastest Section Time (Section)	0:11.19 (1800m)
Top Speed [km/h] (Section)	67.3 (1800m)
Race State	Finished

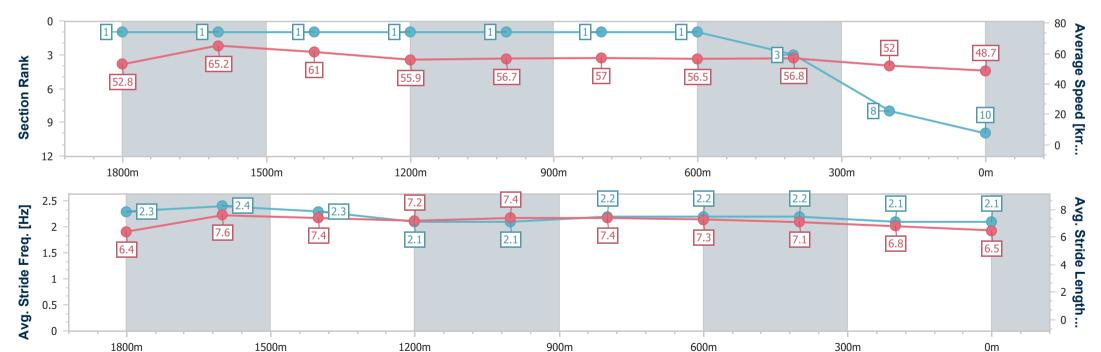
Race 5: THE SPRING WATERMAN Maiden Plate - 2000m

24 February 2024 - 15:24

HOME OF THE COLD COAST

Track Rating: Synthetic, Weather: Fine, Rail Position: True

Section	Overall	1800m	1600m	1400m	1200m	1000m	800m	600m	400m	200m		
Section Times	2:09.03 [10] (0:13.65)	1:55.38 [1] (0:11.19)	1:44.19 [1] (0:11.91)	1:32.28 [1] (0:12.80)	1:19.48 [1] (0:12.71)	1:06.77 [1] (0:12.61)	0:54.16 [1] (0:12.75)	0:41.41 [1] (0:12.70)	0:28.71 [3] (0:13.86)	0:14.85 [8] (0:14.85)		
Average Speed [km/h]	52.8	65.2	61.0	55.9	56.7	57.0	56.5	56.8	52.0	48.7		
Top Speed [km/h]	66.1	67.3	62.4	58.5	57.2	57.5	57.7	58.3	54.9	49.9		
Avg. Dist. to Rail [m]	3.9	3.4	2.3	1.0	0.6	0.3	0.3	0.7	1.0	1.5		
Avg. Stride Freq. [Hz]	2.3	2.4	2.3	2.1	2.1	2.2	2.2	2.2	2.1	2.1		
Avg. Stride Length [m]	6.4	7.6	7.4	7.2	7.4	7.4	7.3	7.1	6.8	6.5		



Report Created: Sat 24 February 2024 15:44 GMT+10

[] Ranking at each section and finish

-:--- No data available at this section

NA No data available



Page 12/12



Race 6: TAB FASTER VISION QTIS Three-Year-Old Maiden Handicap - 1050m

24 February 2024 - 16:06



Track Rating: Synthetic, Weather: Fine, Rail Position: True

Section Field		S				Overall 1:01.08 (0:05.12)	1000m 0:55.96 (0:10.88)	800m 0:45.08 (0:10.86)	600m 0:34.22 (0:11.14)	400m 0:23.08 (0:11.49)	200m 0:11.59 (0:11.59)		Last 600m 0:34.22	
Rank	TAE	3 Horse/Jockey	Barrier	Top Speed [km/h]	Fastest Section							Margin		Distance Travelled [m]
1	6	BEACHSIDE BABE	7	69.6	0:05.12	1:01.08 [1]	0:55.96 [1]	0:45.08 [1]	0:34.09 [2]	0:23.05 [2]	0:11.59 [1]	1:01.08	0:34.09	
		Andrew Spinks		1000m	Overall	(0:05.12)	(0:10.88)	(0:10.99)	(0:11.04)	(0:11.46)	(0:11.59)			
2	7	ANCIENT SCENT	4	68.9	0:05.16	1:01.60 [2]	0:56.44 [3]	0:45.55 [2]	0:34.74 [1]	0:23.60 [1]	0:12.02 [2]	3L	0:34.74	-4
		Elione Chaves		1000m	Overall	(0:05.16)	(0:10.89)	(0:10.81)	(0:11.14)	(0:11.58)	(0:12.02)			
3	3	IT'S RAINING AGAIN	2	68.4	0:05.49	1:01.72 [3]	0:56.23 [8]	0:45.12 [7]	0:34.37 [7]	0:23.27 [6]	0:11.86 [3]	3.5L	0:34.37	-2
		Paul Hammersley		800m	Overall	(0:05.49)	(0:11.11)	(0:10.75)	(0:11.10)	(0:11.41)	(0:11.86)			
4	11	ENERGIZED	9	69.1	0:05.64	1:02.10 [4]	0:56.46 [9]	0:45.20 [9]	0:34.50 [9]	0:23.48 [8]	0:12.07 [6]	5.5L	0:34.50	-7
		Jai Williams		1000m	Overall	(0:05.64)	(0:11.26)	(0:10.70)	(0:11.02)	(0:11.41)	(0:12.07)			
5	5	MAJOR FREESTONE	6	67.9	0:05.14	1:02.30 [5]	0:57.16 [2]	0:46.11 [3]	0:35.25 [3]	0:24.11 [3]	0:12.41 [4]	6.5L	0:35.25	+0
		Micheal Hellyer		1000m	Overall	(0:05.14)	(0:11.05)	(0:10.86)	(0:11.14)	(0:11.70)	(0:12.41)			
6	8	JET STREAM	1	68.8	0:05.31	1:02.50 [6]	0:57.19 [5]	0:46.06 [6]	0:35.28 [5]	0:24.22 [5]	0:12.56 [5]	7.5L	0:35.28	-8
		Emily Lang		800m	Overall	(0:05.31)	(0:11.13)	(0:10.78)	(0:11.06)	(0:11.66)	(0:12.56)			
7	1	EASTOWN	8	68.5	0:05.36	1:02.64 [7]	0:57.28 [7]	0:45.97 [8]	0:35.17 [8]	0:23.99 [9]	0:12.23 [8]	8.3L	0:35.17	-1
		Yvette Lewis		800m	Overall	(0:05.36)	(0:11.31)	(0:10.80)	(0:11.18)	(0:11.76)	(0:12.23)			
8	2	OFFICE POLITICS	5	69.0	0:05.28	1:03.73 [8]	0:58.45 [4]	0:47.42 [4]	0:36.59 [4]	0:25.50 [4]	0:13.40 [7]	14.6L	0:36.59	+0
		Micheal McDonald		1000m	Overall	(0:05.28)	(0:11.03)	(0:10.83)	(0:11.09)	(0:12.10)	(0:13.40)			
9	9	STELLAR TRIXIE	3	68.5	0:05.35	1:03.79 [9]	0:58.44 [6]	0:47.45 [5]	0:36.56 [6]	0:25.23 [7]	0:13.09 [9]	14.9L	0:36.56	+1
		Girish Goomany		1000m	Overall	(0:05.35)	(0:10.99)	(0:10.89)	(0:11.33)	(0:12.14)	(0:13.09)			

Scratched: Switch And Slide (#4), Wasabi Kick (#10)

Report Created: Sat 24 February 2024 16:24 GMT+ (Note: Timing is based on position data)

[] Ranking at each section and finish

-:--- No data available at this section

NA No data available

SCN Saddle cloth number DNF Did not finish

DNT Did not track



Page 1/10

Horse/Jockey Name	Beachside Babe
Final Rank	1
Fastest Section Time (Section)	0:05.12 (Overall)
Top Speed [km/h] (Section)	69.6 (1000m)
Race State	Finished



Race 6: TAB FASTER VISION QTIS Three-Year-Old Maiden Handicap - 1050m



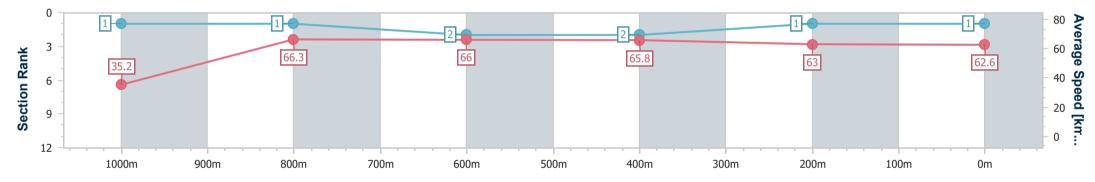
Page 2/10

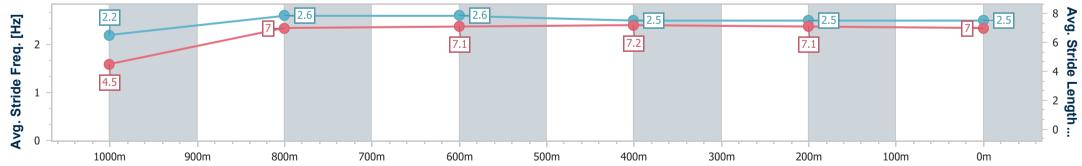
TRIPLESDATA

24 February 2024 - 16:06 Track Rating: Synthetic, Weather: Fine, Rail Position: True

data processed by

Section	Overall	1000m	800m	600m	400m	200m				
Section Times	1:01.08 [1] (0:05.12)	0:55.96 [1] (0:10.88)	0:45.08 [1] (0:10.99)	0:34.09 [2] (0:11.04)	0:23.05 [2] (0:11.46)	0:11.59 [1] (0:11.59)				
Average Speed [km/h]	35.2	66.3	66.0	65.8	63.0	62.6				
Top Speed [km/h]	56.5	69.6	68.2	67.6	64.1	64.0				
Avg. Dist. to Rail [m]	7.0	3.2	1.7	1.4	2.6	2.5				
Avg. Stride Freq. [Hz]	2.2	2.6	2.6	2.5	2.5	2.5				
Avg. Stride Length [m]	4.5	7.0	7.1	7.2	7.1	7.0				





Report Created: Sat 24 February 2024 16:24 GMT+10

Ranking at each section and finish []

No data available at this section -0----

No data available NA

Horse/Jockey Name	Ancient Scent
Final Rank	2
Fastest Section Time (Section)	0:05.16 (Overall)
Top Speed [km/h] (Section)	68.9 (1000m)
Race State	Finished



Race 6: TAB FASTER VISION QTIS Three-Year-Old Maiden Handicap - 1050m



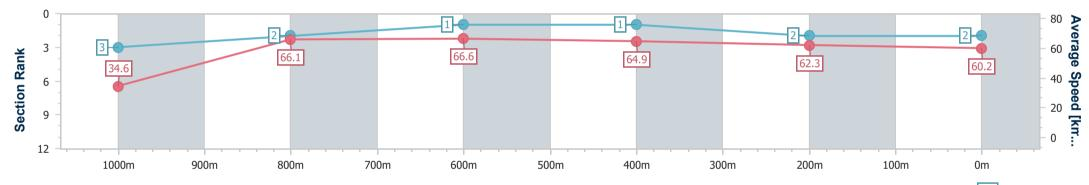
Page 3/10

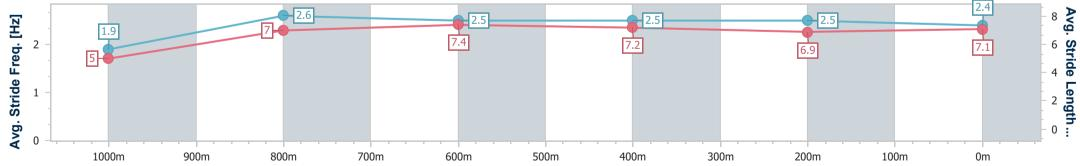
TRIPLESDATA

24 February 2024 - 16:06 Track Rating: Synthetic, Weather: Fine, Rail Position: True

data processed by

Section	Overall	1000m	800m	600m	400m	200m			
Section Times	1:01.60 [2] (0:05.16)	0:56.44 [3] (0:10.89)	0:45.55 [2] (0:10.81)	0:34.74 [1] (0:11.14)	0:23.60 [1] (0:11.58)	0:12.02 [2] (0:12.02)			
Average Speed [km/h]	34.6	66.1	66.6	64.9	62.3	60.2			
Top Speed [km/h]	57.7	68.9	67.7	67.7	63.4	62.4			,
Avg. Dist. to Rail [m]	3.6	1.3	0.3	0.4	0.8	1.6			
Avg. Stride Freq. [Hz]	1.9	2.6	2.5	2.5	2.5	2.4			
Avg. Stride Length [m]	5.0	7.0	7.4	7.2	6.9	7.1			





Report Created: Sat 24 February 2024 16:24 GMT+10

Ranking at each section and finish []

No data available at this section -0----

No data available NA

Horse/Jockey Name	It's Raining Again
Final Rank	3
Fastest Section Time (Section)	0:05.49 (Overall)
Top Speed [km/h] (Section)	68.4 (800m)
Race State	Finished

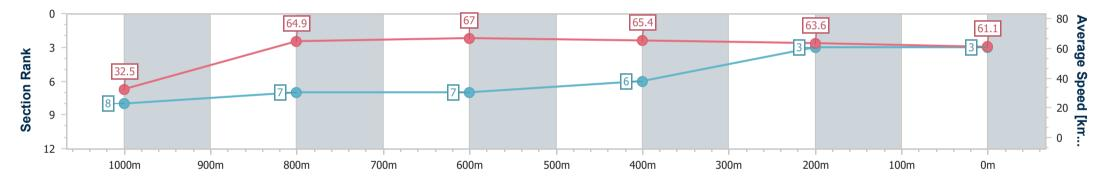


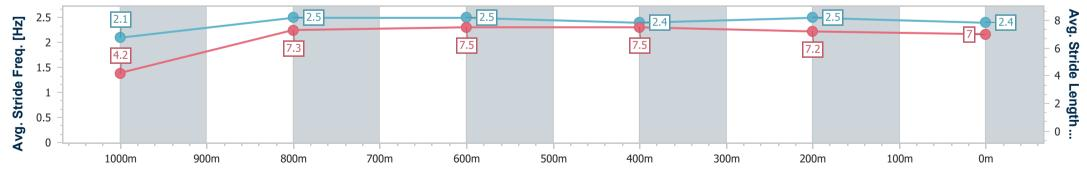
Race 6: TAB FASTER VISION QTIS Three-Year-Old Maiden Handicap - 1050m



24 February 2024 - 16:06 Track Rating: Synthetic, Weather: Fine, Rail Position: True

Section	Overall	1000m	800m	600m	400m	200m			
Section Times	1:01.72 [3] (0:05.49)	0:56.23 [8] (0:11.11)	0:45.12 [7] (0:10.75)	0:34.37 [7] (0:11.10)	0:23.27 [6] (0:11.41)	0:11.86 [3] (0:11.86)			
Average Speed [km/h]	32.5	64.9	67.0	65.4	63.6	61.1			
Top Speed [km/h]	55.0	68.2	68.4	67.2	65.0	63.3			
Avg. Dist. to Rail [m]	1.2	0.4	0.5	1.4	4.3	2.8			
Avg. Stride Freq. [Hz]	2.1	2.5	2.5	2.4	2.5	2.4			
Avg. Stride Length [m]	4.2	7.3	7.5	7.5	7.2	7.0			





Report Created: Sat 24 February 2024 16:24 GMT+10

Ranking at each section and finish []

No data available at this section -0----

No data available NA



Page 4/10

Horse/Jockey Name	Energized
Final Rank	4
Fastest Section Time (Section)	0:05.64 (Overall)
Top Speed [km/h] (Section)	69.1 (1000m)
Race State	Finished



Race 6: TAB FASTER VISION QTIS Three-Year-Old Maiden Handicap - 1050m



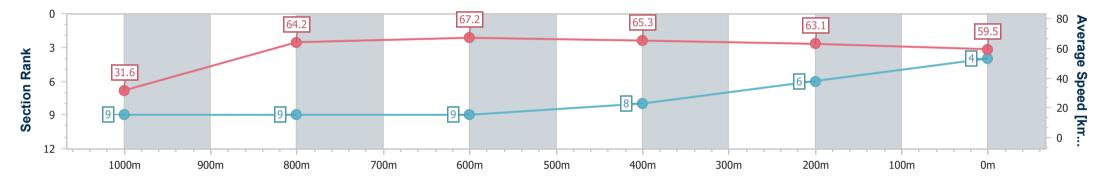
Page 5/10

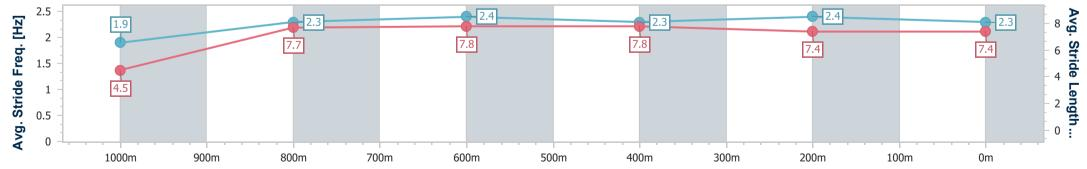
TRIPLESDATA

data processed by

24 February 2024 - 16:06 Track Rating: Synthetic, Weather: Fine, Rail Position: True

Section	Overall	1000m	800m	600m	400m	200m				
Section Times	1:02.10 [4] (0:05.64)	0:56.46 [9] (0:11.26)	0:45.20 [9] (0:10.70)	0:34.50 [9] (0:11.02)	0:23.48 [8] (0:11.41)	0:12.07 [6] (0:12.07)				
Average Speed [km/h]	31.6	64.2	67.2	65.3	63.1	59.5				
Top Speed [km/h]	52.2	69.1	69.0	67.0	64.7	62.3				
Avg. Dist. to Rail [m]	9.2	3.2	0.4	0.4	1.4	2.3				
Avg. Stride Freq. [Hz]	1.9	2.3	2.4	2.3	2.4	2.3				
Avg. Stride Length [m]	4.5	7.7	7.8	7.8	7.4	7.4				





Report Created: Sat 24 February 2024 16:24 GMT+10

[] Ranking at each section and finish

-:--- No data available at this section

NA No data available

Horse/Jockey Name	Major Freestone
Final Rank	5
Fastest Section Time (Section)	0:05.14 (Overall)
Top Speed [km/h] (Section)	67.9 (1000m)
Race State	Finished

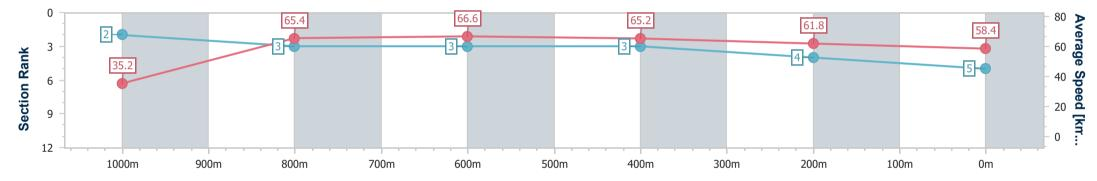


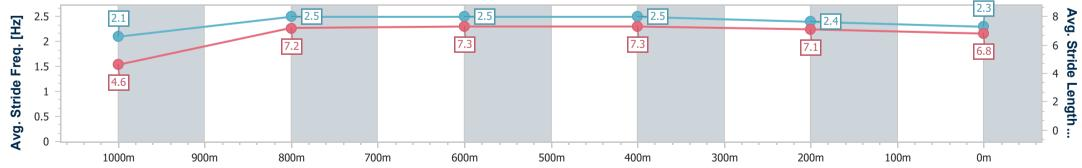
Race 6: TAB FASTER VISION QTIS Three-Year-Old Maiden Handicap - 1050m



24 February 2024 - 16:06 Track Rating: Synthetic, Weather: Fine, Rail Position: True

Section	Overall	1000m	800m	600m	400m	200m				
Section Times	1:02.30 [5] (0:05.14)	0:57.16 [2] (0:11.05)	0:46.11 [3] (0:10.86)	0:35.25 [3] (0:11.14)	0:24.11 [3] (0:11.70)	0:12.41 [4] (0:12.41)				
Average Speed [km/h]	35.2	65.4	66.6	65.2	61.8	58.4				
Top Speed [km/h]	55.7	67.9	67.7	67.9	63.0	60.6				
Avg. Dist. to Rail [m]	5.9	2.7	0.8	1.4	3.1	3.6				
Avg. Stride Freq. [Hz]	2.1	2.5	2.5	2.5	2.4	2.3				
Avg. Stride Length [m]	4.6	7.2	7.3	7.3	7.1	6.8				





Report Created: Sat 24 February 2024 16:24 GMT+10

Ranking at each section and finish []

No data available at this section -0----

No data available NA



Page 6/10

Horse/Jockey Name	Jet Stream
Final Rank	6
Fastest Section Time (Section)	0:05.31 (Overall)
Top Speed [km/h] (Section)	68.8 (800m)
Race State	Finished



Race 6: TAB FASTER VISION QTIS Three-Year-Old Maiden Handicap - 1050m

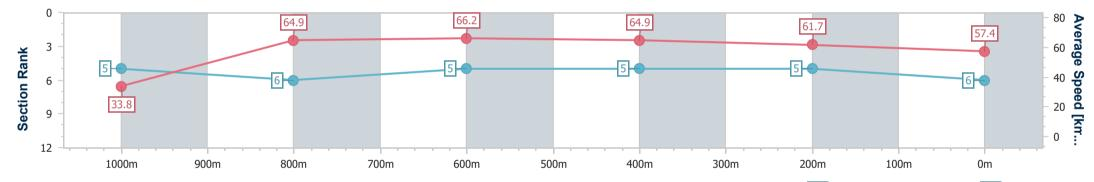


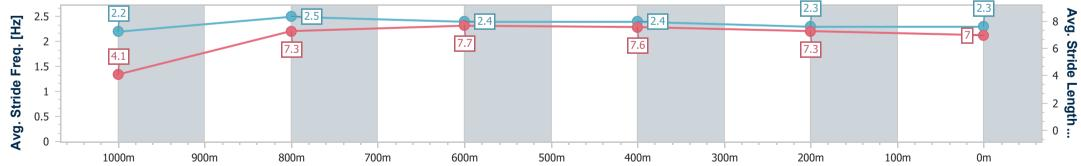
Page 7/10

data processed by

24 February 2024 - 16:06 Track Rating: Synthetic, Weather: Fine, Rail Position: True

Section	Overall	1000m	800m	600m	400m	200m				
Section Times	1:02.50 [6] (0:05.31)	0:57.19 [5] (0:11.13)	0:46.06 [6] (0:10.78)	0:35.28 [5] (0:11.06)	0:24.22 [5] (0:11.66)	0:12.56 [5] (0:12.56)				
Average Speed [km/h]	33.8	64.9	66.2	64.9	61.7	57.4				
Top Speed [km/h]	55.0	68.6	68.8	67.6	62.4	61.1				
Avg. Dist. to Rail [m]	1.0	0.6	1.3	0.7	0.7	1.0				
Avg. Stride Freq. [Hz]	2.2	2.5	2.4	2.4	2.3	2.3				
Avg. Stride Length [m]	4.1	7.3	7.7	7.6	7.3	7.0				





Report Created: Sat 24 February 2024 16:24 GMT+10

Ranking at each section and finish []

No data available at this section -0----

No data available NA

E

Т

Horse/Jockey Name	Eastown
Final Rank	7
Fastest Section Time (Section)	0:05.36 (Overall)
Fop Speed [km/h] (Section)	68.5 (800m)
Race State	Finished

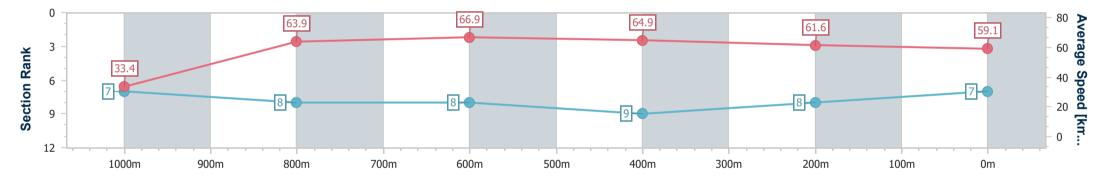


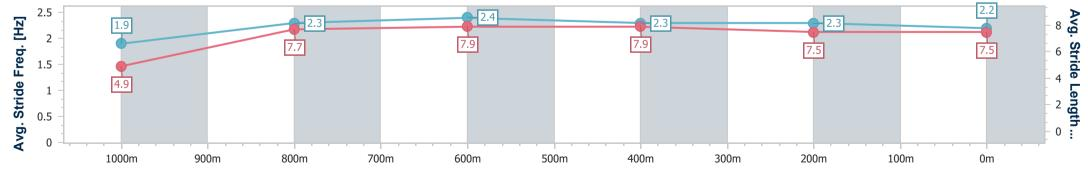
Race 6: TAB FASTER VISION QTIS Three-Year-Old Maiden Handicap - 1050m



24 February 2024 - 16:06 Track Rating: Synthetic, Weather: Fine, Rail Position: True

Section	Overall	1000m	800m	600m	400m	200m				
Section Times	1:02.64 [7] (0:05.36)	0:57.28 [7] (0:11.31)	0:45.97 [8] (0:10.80)	0:35.17 [8] (0:11.18)	0:23.99 [9] (0:11.76)	0:12.23 [8] (0:12.23)				
Average Speed [km/h]	33.4	63.9	66.9	64.9	61.6	59.1				
Top Speed [km/h]	53.6	68.2	68.5	66.5	62.3	61.0				
Avg. Dist. to Rail [m]	7.7	2.3	0.7	1.7	3.5	4.9				
Avg. Stride Freq. [Hz]	1.9	2.3	2.4	2.3	2.3	2.2				
Avg. Stride Length [m]	4.9	7.7	7.9	7.9	7.5	7.5				





Report Created: Sat 24 February 2024 16:24 GMT+10

[] Ranking at each section and finish

-:--- No data available at this section

NA No data available



Page 8/10

Horse/Jockey Name	Office Politics
Final Rank	8
Fastest Section Time (Section)	0:05.28 (Overall)
Top Speed [km/h] (Section)	69.0 (1000m)
Race State	Finished

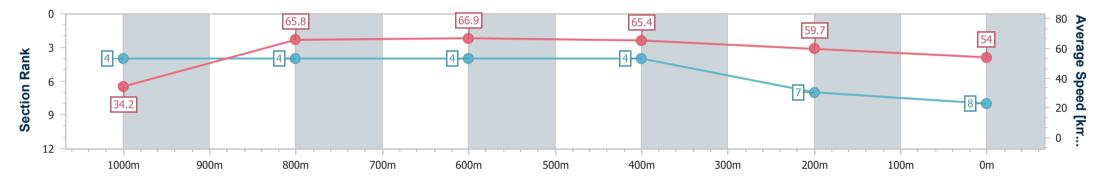


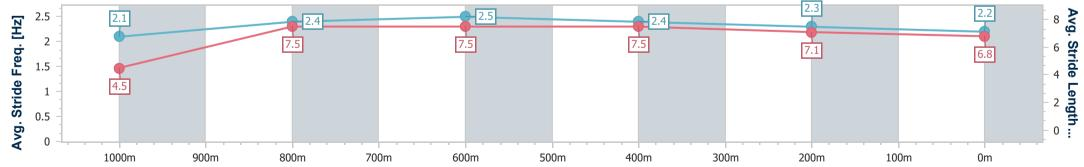
Race 6: TAB FASTER VISION QTIS Three-Year-Old Maiden Handicap - 1050m



24 February 2024 - 16:06 Track Rating: Synthetic, Weather: Fine, Rail Position: True

	Section	Overall	1000m	800m	600m	400m	200m			
	Section Times	1:03.73 [8] (0:05.28)	0:58.45 [4] (0:11.03)	0:47.42 [4] (0:10.83)	0:36.59 [4] (0:11.09)	0:25.50 [4] (0:12.10)	0:13.40 [7] (0:13.40)			
A	verage Speed [km/h]	34.2	65.8	66.9	65.4	59.7	54.0			
	Top Speed [km/h]	55.6	69.0	68.3	67.9	63.3	57.7			
	Avg. Dist. to Rail [m]	5.0	2.7	1.6	1.3	3.2	4.0			
	Avg. Stride Freq. [Hz]	2.1	2.4	2.5	2.4	2.3	2.2			
A	vg. Stride Length [m]	4.5	7.5	7.5	7.5	7.1	6.8			





Report Created: Sat 24 February 2024 16:24 GMT+10

Ranking at each section and finish []

No data available at this section -0----

No data available NA



Page 9/10

Horse/Jockey Name	Stellar Trixie
Final Rank	9
Fastest Section Time (Section)	0:05.35 (Overall)
Top Speed [km/h] (Section)	68.5 (1000m)
Race State	Finished

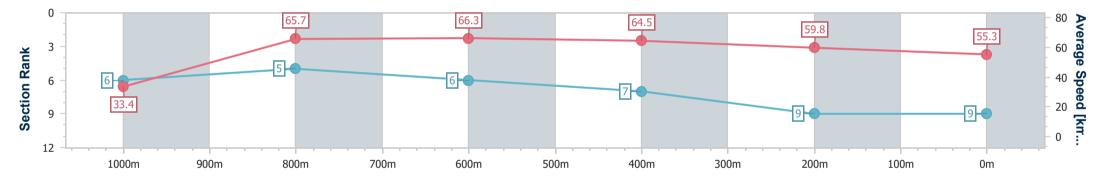


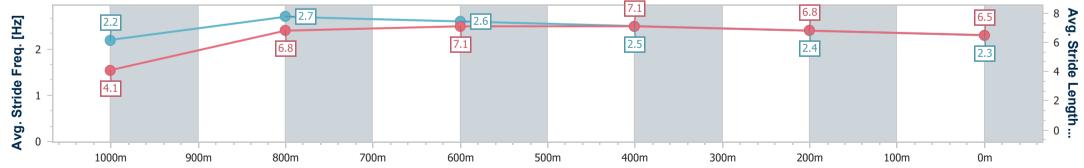
Race 6: TAB FASTER VISION QTIS Three-Year-Old Maiden Handicap - 1050m



24 February 2024 - 16:06 Track Rating: Synthetic, Weather: Fine, Rail Position: True

Section	Overall	1000m	800m	600m	400m	200m				
Section Times	1:03.79 [9] (0:05.35)	0:58.44 [6] (0:10.99)	0:47.45 [5] (0:10.89)	0:36.56 [6] (0:11.33)	0:25.23 [7] (0:12.14)	0:13.09 [9] (0:13.09)				
Average Speed [km/h]	33.4	65.7	66.3	64.5	59.8	55.3				
Top Speed [km/h]	56.0	68.5	68.3	66.5	62.2	59.0				
Avg. Dist. to Rail [m]	2.7	1.3	0.8	2.0	3.4	2.1				
Avg. Stride Freq. [Hz]	2.2	2.7	2.6	2.5	2.4	2.3				
Avg. Stride Length [m]	4.1	6.8	7.1	7.1	6.8	6.5				





Report Created: Sat 24 February 2024 16:24 GMT+10

Ranking at each section and finish []

No data available at this section -0----

No data available NA



Page 10/10



Race 7: LIFEFLIGHT LOTTERIES BENCHMARK 55 Handicap - 1540m

24 February 2024 - 16:44



Track Rating: Synthetic, Weather: Fine, Rail Position: True

Sectio Field		i				Overall 1:35.38 (0:10.17)	1400m 1:25.21 (0:11.79)	1200m 1:13.42 (0:12.70)	1000m 1:00.72 (0:13.10)	800m 0:47.62 (0:12.22)	600m 0:35.40 (0:11.88)	400m 0:23.52 (0:11.70)	Last 600m 0:35.40	
Rank	TAB	Horse/Jockey	Barrier	Top Speed [km/h]	Fastest Section									Distance Travelled [m]
1	8	SNAPOUTOFIT	3	63.7	0:10.51	1:35.38 [1]	1:24.87 [3]	1:13.07 [3]	1:00.45 [3]	0:47.34 [4]	0:35.12 [4]	0:23.27 [5]	0:35.12	
		Michael Cahill		400m	Overall	(0:10.51)	(0:11.80)	(0:12.62)	(0:13.11)	(0:12.22)	(0:11.85)	(0:11.53)		
2	10	TORQUE ESPAGNA	10	63.1	0:10.58	1:35.46 [2]	1:24.88 [4]	1:13.06 [4]	1:00.40 [4]	0:47.70 [1]	0:35.48 [1]	0:23.60 [1]	0:35.48	+1
		Corey Bayliss		1400m	Overall	(0:10.58)	(0:11.82)	(0:12.66)	(0:12.70)	(0:12.22)	(0:11.88)	(0:11.70)		
3	1	STORMTROOPER	9	63.8	0:10.17	1:35.61 [3]	1:25.44 [1]	1:13.44 [2]	1:00.77 [2]	0:47.67 [3]	0:35.41 [3]	0:23.66 [2]	0:35.41	-1
		Shania Willis		400m	Overall	(0:10.17)	(0:12.00)	(0:12.67)	(0:13.10)	(0:12.26)	(0:11.75)	(0:11.69)		
4	5	CRAZY ABOUT YOU	2	63.4	0:11.02	1:35.99 [4]	1:24.97 [7]	1:13.08 [7]	1:00.45 [7]	0:47.30 [7]	0:35.19 [7]	0:23.59 [7]	0:35.19	-2
		Yvette Lewis		600m	Overall	(0:11.02)	(0:11.89)	(0:12.63)	(0:13.15)	(0:12.11)	(0:11.60)	(0:11.65)		
5	4	CAPITEEL	6	63.4	0:10.64	1:36.30 [5]	1:25.66 [5]	1:13.66 [6]	1:00.97 [6]	0:48.06 [6]	0:36.01 [5]	0:24.27 [3]	0:36.01	+6
		Paul Hammersley		600m	Overall	(0:10.64)	(0:12.00)	(0:12.69)	(0:12.91)	(0:12.05)	(0:11.74)	(0:11.96)		
6	2	JIMMY NEUTRON	8	63.1	0:10.17	1:36.64 [6]	1:26.47 [2]	1:14.68 [1]	1:01.98 [1]	0:48.79 [2]	0:36.46 [2]	0:24.56 [4]	0:36.46	-2
		Rikki Jamieson		Overall	Overall	(0:10.17)	(0:11.79)	(0:12.70)	(0:13.19)	(0:12.33)	(0:11.90)	(0:11.95)		
7	7	HE'S A LEGEND	1	63.2	0:10.64	1:37.87 [7]	1:27.23 [6]	1:15.32 [5]	1:02.68 [5]	0:49.66 [5]	0:37.43 [6]	0:25.63 [6]	0:37.43	-5
		Danny Peisley		600m	Overall	(0:10.64)	(0:11.91)	(0:12.64)	(0:13.02)	(0:12.23)	(0:11.80)	(0:12.53)		

Scratched: Smile Upon A Star (#3), Koolatah (#6), Romantic Thoughts (#9)

Report Created: Sat 24 February 2024 17:04 GMT+ (Note: Timing is based on position data)

- [] Ranking at each section and finish
- No data available at this section -0-----

NA No data available SCN Saddle cloth number DNF Did not finish

DNT

Did not track



Page 1/9



Race 7: LIFEFLIGHT LOTTERIES BENCHMARK 55 Handicap - 1540m

24 February 2024 - 16:44



Track Rating: Synthetic, Weather: Fine, Rail Position: True

Sectio Field						200m 0:11.82 (0:11.82)		1	_ast 600m 0:35.40	
Rank	ТАВ	Horse/Jockey	Barrier	Top Speed [km/h]	Fastest Section		Margin			Distance Travelled [m]
1	8	SNAPOUTOFIT	3	63.7	0:10.51	0:11.74 [2]	1:35.38		0:35.12	
		Michael Cahill		400m	Overall	(0:11.74)				
2	10	TORQUE ESPAGNA	10	63.1	0:10.58	0:11.90 [1]	0.4L		0:35.48	+1
		Corey Bayliss		1400m	Overall	(0:11.90)				
3	1	STORMTROOPER	9	63.8	0:10.17	0:11.97 [3]	1.2L		0:35.41	-1
		Shania Willis		400m	Overall	(0:11.97)				
4	5	CRAZY ABOUT YOU	2	63.4	0:11.02	0:11.94 [6]	3.2L		0:35.19	-2
		Yvette Lewis		600m	Overall	(0:11.94)				
5	4	CAPITEEL	6	63.4	0:10.64	0:12.31 [4]	5L		0:36.01	+6
		Paul Hammersley		600m	Overall	(0:12.31)				
6	2	JIMMY NEUTRON	8	63.1	0:10.17	0:12.61 [5]	6.8L		0:36.46	-2
		Rikki Jamieson		Overall	Overall	(0:12.61)				
7	7	HE'S A LEGEND	1	63.2	0:10.64	0:13.10 [7]	14.1L		0:37.43	-5
		Danny Peisley		600m	Overall	(0:13.10)				

Scratched: Smile Upon A Star (#3), Koolatah (#6), Romantic Thoughts (#9)

Report Created: Sat 24 February 2024 17:04 GMT+ (Note: Timing is based on position data)

- [] Ranking at each section and finish
- -:--- No data available at this section

NA No data available

SCN Saddle cloth number DNF Did not finish

NF Did not linis

DNT Did not track



Page 2/9

Horse/Jockey Name	Snapoutofit
Final Rank	1
Fastest Section Time (Section)	0:10.51 (Overall)
Top Speed [km/h] (Section)	63.7 (400m)
Race State	Finished

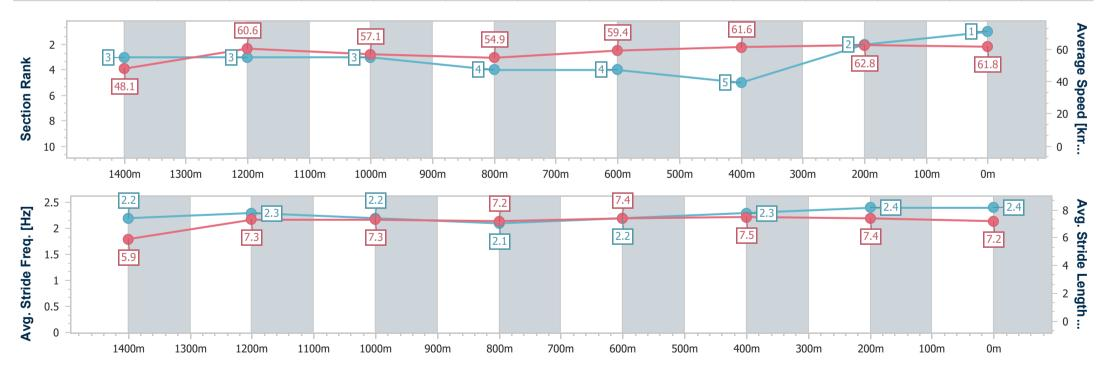
Race 7: LIFEFLIGHT LOTTERIES BENCHMARK 55 Handicap - AQUIS PARK 1540m



24 February 2024 - 16:44 Track Rating: Synthetic, Weather: Fine, Rail Position: True

Section	Overall	1400m	1200m	1000m	800m	600m	400m	200m			
Section Times	1:35.38 [1] (0:10.51)	1:24.87 [3] (0:11.80)	1:13.07 [3] (0:12.62)	1:00.45 [3] (0:13.11)	0:47.34 [4] (0:12.22)	0:35.12 [4] (0:11.85)	0:23.27 [5] (0:11.53)	0:11.74 [2] (0:11.74)			
Average Speed [km/h]	48.1	60.6	57.1	54.9	59.4	61.6	62.8	61.8			
Top Speed [km/h]	60.3	61.7	60.1	57.0	61.6	62.6	63.7	63.4			
Avg. Dist. to Rail [m]	3.3	1.0	0.8	0.2	1.8	2.9	2.9	5.2			
Avg. Stride Freq. [Hz]	2.2	2.3	2.2	2.1	2.2	2.3	2.4	2.4			
Avg. Stride Length [m]	5.9	7.3	7.3	7.2	7.4	7.5	7.4	7.2			

RACING



Report Created: Sat 24 February 2024 17:04 GMT+10

[] Ranking at each section and finish

No data available at this section $\{a_i^*\}_{i=1,\dots,n-1}$

NA No data available



Page 3/9

Horse/Jockey Name	Torque Espagna
Final Rank	2
Fastest Section Time (Section)	0:10.58 (Overall)
Top Speed [km/h] (Section)	63.1 (1400m)
Race State	Finished



Race 7: LIFEFLIGHT LOTTERIES BENCHMARK 55 Handicap - AQUIS PARK

1540m



24 February 2024 - 16:44 Track Rating: Synthetic, Weather: Fine, Rail Position: True

400m

200m

100m

data processed by

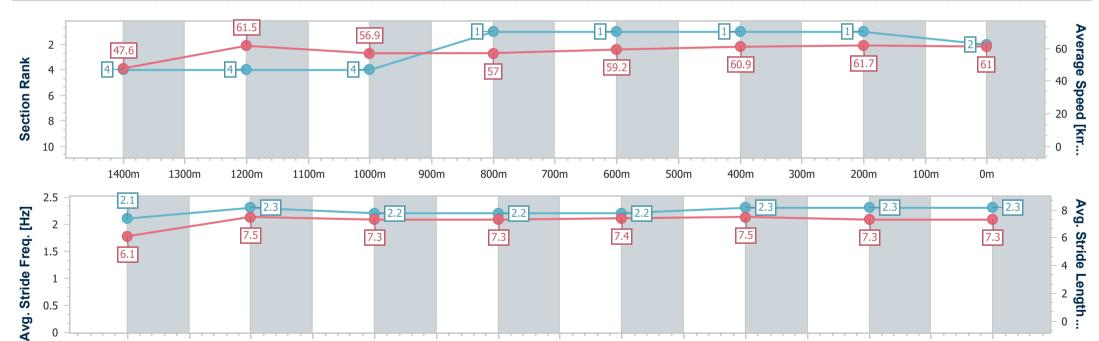
0m

Page 4/9

300m

Section	Overall	1400m	1200m	1000m	800m	600m	400m	200m			
Section Times	1:35.46 [2] (0:10.58)	1:24.88 [4] (0:11.82)	1:13.06 [4] (0:12.66)	1:00.40 [4] (0:12.70)	0:47.70 [1] (0:12.22)	0:35.48 [1] (0:11.88)	0:23.60 [1] (0:11.70)	0:11.90 [1] (0:11.90)			
Average Speed [km/h]	47.6	61.5	56.9	57.0	59.2	60.9	61.7	61.0			
Top Speed [km/h]	62.3	63.1	59.5	58.6	61.3	61.8	62.1	62.1			
Avg. Dist. to Rail [m]	6.5	0.9	0.8	2.0	1.1	1.2	1.7	3.5			
Avg. Stride Freq. [Hz]	2.1	2.3	2.2	2.2	2.2	2.3	2.3	2.3			
Avg. Stride Length [m]	6.1	7.5	7.3	7.3	7.4	7.5	7.3	7.3			

RACING



700m

600m

500m

Report Created: Sat 24 February 2024 17:04 GMT+10

1300m

1200m

1100m

1000m

900m

800m

[] Ranking at each section and finish

1400m

-:--- No data available at this section

NA No data available

Horse/Jockey Name	Stormtrooper
Final Rank	3
Fastest Section Time (Section)	0:10.17 (Overall)
Top Speed [km/h] (Section)	63.8 (400m)
Race State	Finished

Race 7: LIFEFLIGHT LOTTERIES BENCHMARK 55 Handicap - AQUIS PARK

1540m



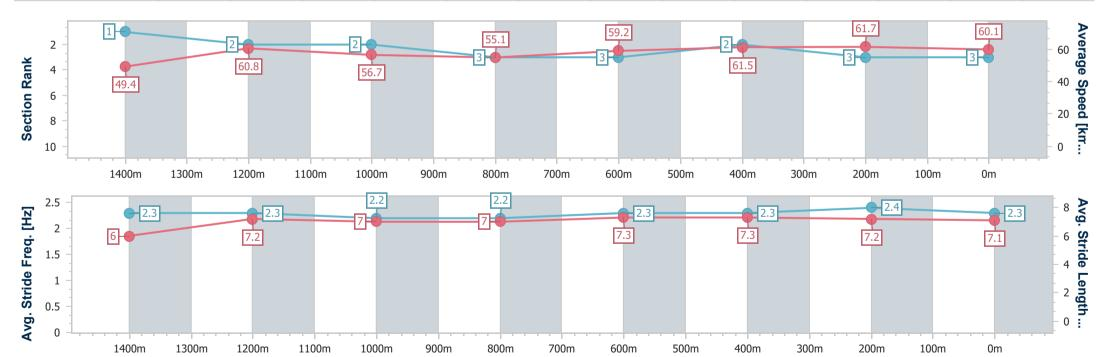
Page 5/9

data processed by

24 February 2024 - 16:44 Track Rating: Synthetic, Weather: Fine, Rail Position: True

Section	Overall	1400m	1200m	1000m	800m	600m	400m	200m		
Section Times	1:35.61 [3] (0:10.17)	1:25.44 [1] (0:12.00)	1:13.44 [2] (0:12.67)	1:00.77 [2] (0:13.10)	0:47.67 [3] (0:12.26)	0:35.41 [3] (0:11.75)	0:23.66 [2] (0:11.69)	0:11.97 [3] (0:11.97)		
Average Speed [km/h]	49.4	60.8	56.7	55.1	59.2	61.5	61.7	60.1		
Top Speed [km/h]	63.6	63.7	58.8	56.9	61.9	63.0	63.8	62.4		
Avg. Dist. to Rail [m]	6.0	1.4	1.3	1.2	1.8	1.2	2.3	5.6		
Avg. Stride Freq. [Hz]	2.3	2.3	2.2	2.2	2.3	2.3	2.4	2.3		
Avg. Stride Length [m]	6.0	7.2	7.0	7.0	7.3	7.3	7.2	7.1		

RACING



Report Created: Sat 24 February 2024 17:04 GMT+10

[] Ranking at each section and finish

-:--- No data available at this section

NA No data available

Horse/Jockey Name	Crazy About You
Final Rank	4
Fastest Section Time (Section)	0:11.02 (Overall)
Top Speed [km/h] (Section)	63.4 (600m)
Race State	Finished

Race 7: LIFEFLIGHT LOTTERIES BENCHMARK 55 Handicap - AOUIS PARK 1540m



24 February 2024 - 16:44 Track Rating: Synthetic, Weather: Fine, Rail Position: True

400m

200m

100m

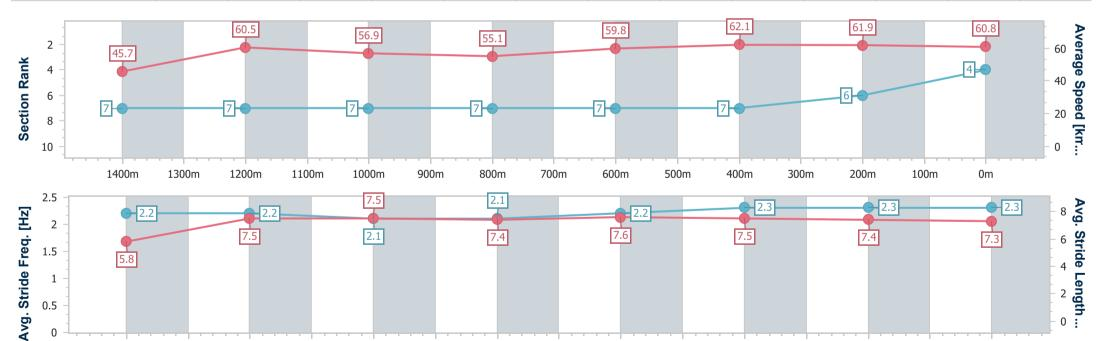
data processed by

0m

Page 6/9

300m

Section	Overall	1400m	1200m	1000m	800m	600m	400m	200m		
Section Times	1:35.99 [4] (0:11.02)	1:24.97 [7] (0:11.89)	1:13.08 [7] (0:12.63)	1:00.45 [7] (0:13.15)	0:47.30 [7] (0:12.11)	0:35.19 [7] (0:11.60)	0:23.59 [7] (0:11.65)	0:11.94 [6] (0:11.94)		
Average Speed [km/h]	45.7	60.5	56.9	55.1	59.8	62.1	61.9	60.8		
Top Speed [km/h]	60.0	61.2	59.2	56.4	61.8	63.4	62.7	62.7		
Avg. Dist. to Rail [m]	2.8	0.6	0.7	1.3	1.0	0.8	2.4	3.1		
Avg. Stride Freq. [Hz]	2.2	2.2	2.1	2.1	2.2	2.3	2.3	2.3		
Avg. Stride Length [m]	5.8	7.5	7.5	7.4	7.6	7.5	7.4	7.3		



700m

600m

500m

Report Created: Sat 24 February 2024 17:04 GMT+10

1300m

1200m

1100m

1000m

900m

800m

[] Ranking at each section and finish

1400m

No data available at this section $\{a_i^*\}_{i=1,\dots,n-1}$

NA No data available

|--|

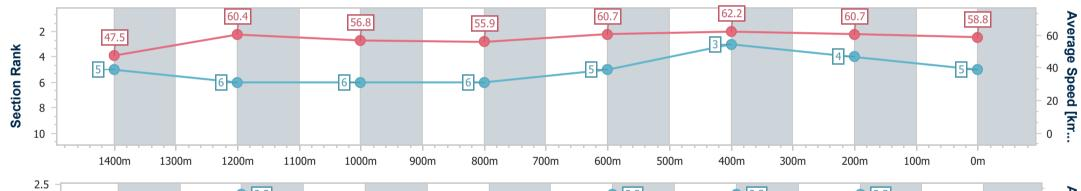
Horse/Jockey Name	Capiteel
Final Rank	5
Fastest Section Time (Section)	0:10.64 (Overall)
Top Speed [km/h] (Section)	63.4 (600m)
Race State	Finished

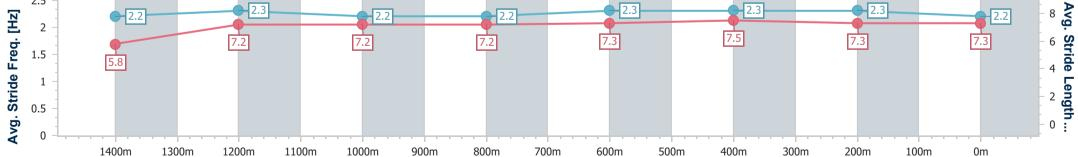
Race 7: LIFEFLIGHT LOTTERIES BENCHMARK 55 Handicap - AOUIS PARK 1540m



24 February 2024 - 16:44 Track Rating: Synthetic, Weather: Fine, Rail Position: True

Section	Overall	1400m	1200m	1000m	800m	600m	400m	200m			
Section Times	1:36.30 [5] (0:10.64)	1:25.66 [5] (0:12.00)	1:13.66 [6] (0:12.69)	1:00.97 [6] (0:12.91)	0:48.06 [6] (0:12.05)	0:36.01 [5] (0:11.74)	0:24.27 [3] (0:11.96)	0:12.31 [4] (0:12.31)			
Average Speed [km/h]	47.5	60.4	56.8	55.9	60.7	62.2	60.7	58.8			
Top Speed [km/h]	61.2	62.0	59.5	57.7	62.4	63.4	61.8	59.9			
Avg. Dist. to Rail [m]	4.4	0.9	0.9	0.9	2.9	3.0	4.8	4.9			
Avg. Stride Freq. [Hz]	2.2	2.3	2.2	2.2	2.3	2.3	2.3	2.2			
Avg. Stride Length [m]	5.8	7.2	7.2	7.2	7.3	7.5	7.3	7.3			





Report Created: Sat 24 February 2024 17:04 GMT+10

[] Ranking at each section and finish

No data available at this section $\{a_i^*\}_{i=1,\dots,n-1}$

NA No data available



Page 7/9

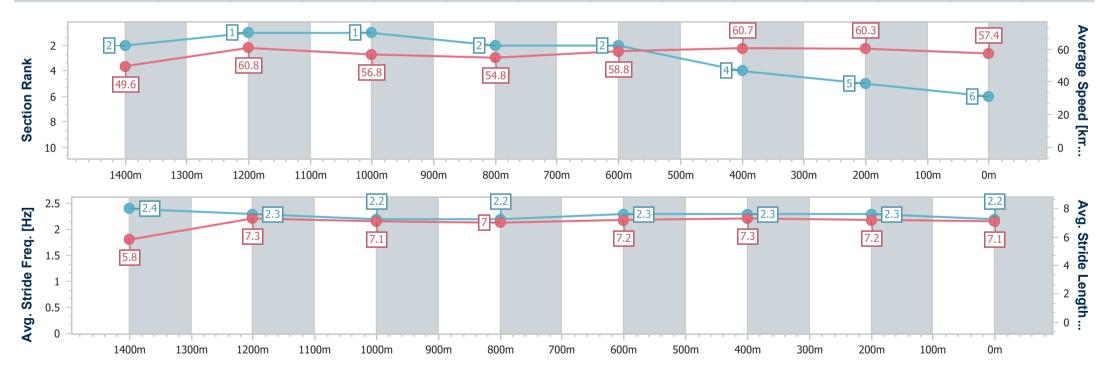
Horse/Jockey Name	Jimmy Neutron
Final Rank	6
Fastest Section Time (Section)	0:10.17 (Overall)
Top Speed [km/h] (Section)	63.1 (Overall)
Race State	Finished

Race 7: LIFEFLIGHT LOTTERIES BENCHMARK 55 Handicap - AQUIS PARK 1540m



24 February 2024 - 16:44 Track Rating: Synthetic, Weather: Fine, Rail Position: True

Section	Overall	1400m	1200m	1000m	800m	600m	400m	200m	
Section Times	1:36.64 [6] (0:10.17)	1:26.47 [2] (0:11.79)	1:14.68 [1] (0:12.70)	1:01.98 [1] (0:13.19)	0:48.79 [2] (0:12.33)	0:36.46 [2] (0:11.90)	0:24.56 [4] (0:11.95)	0:12.61 [5] (0:12.61)	
Average Speed [km/h]	49.6	60.8	56.8	54.8	58.8	60.7	60.3	57.4	
Top Speed [km/h]	63.1	63.0	59.7	57.7	60.4	61.4	61.0	59.6	
Avg. Dist. to Rail [m]	4.0	0.6	0.7	1.1	1.6	0.6	1.4	0.9	
Avg. Stride Freq. [Hz]	2.4	2.3	2.2	2.2	2.3	2.3	2.3	2.2	
Avg. Stride Length [m]	5.8	7.3	7.1	7.0	7.2	7.3	7.2	7.1	



Report Created: Sat 24 February 2024 17:04 GMT+10

[] Ranking at each section and finish

No data available at this section $\{a_i^*\}_{i=1,\dots,n-1}$

NA No data available



Page 8/9

Horse/Jockey Name	He's A Legend
Final Rank	7
Fastest Section Time (Section)	0:10.64 (Overall)
Top Speed [km/h] (Section)	63.2 (600m)
Race State	Finished

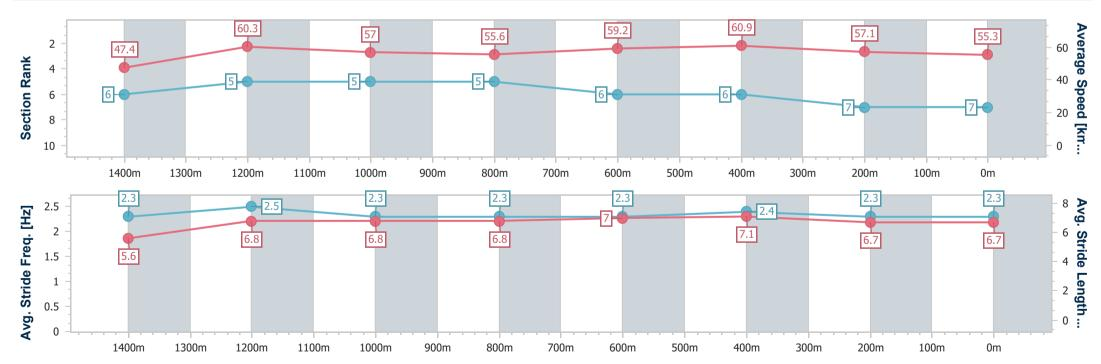
Race 7: LIFEFLIGHT LOTTERIES BENCHMARK 55 Handicap - AOUIS PARK 1540m

Page 9/9

data processed by

24 February 2024 - 16:44 Track Rating: Synthetic, Weather: Fine, Rail Position: True

Section	Overall	1400m	1200m	1000m	800m	600m	400m	200m			
Section Times	1:37.87 [7] (0:10.64)	1:27.23 [6] (0:11.91)	1:15.32 [5] (0:12.64)	1:02.68 [5] (0:13.02)	0:49.66 [5] (0:12.23)	0:37.43 [6] (0:11.80)	0:25.63 [6] (0:12.53)	0:13.10 [7] (0:13.10)			
Average Speed [km/h]	47.4	60.3	57.0	55.6	59.2	60.9	57.1	55.3			
Top Speed [km/h]	60.3	61.8	60.0	58.9	61.5	63.2	59.5	56.8			
Avg. Dist. to Rail [m]	2.4	0.3	1.0	1.3	0.9	0.7	1.8	4.5			
Avg. Stride Freq. [Hz]	2.3	2.5	2.3	2.3	2.3	2.4	2.3	2.3			
Avg. Stride Length [m]	5.6	6.8	6.8	6.8	7.0	7.1	6.7	6.7			



Report Created: Sat 24 February 2024 17:04 GMT+10

[] Ranking at each section and finish

No data available at this section $\{a_i^*\}_{i=1,\dots,n-1}$

NA No data available



Race 8: TAB BENCHMARK 62 Handicap - 1100m

24 February 2024 - 17:25



Track Rating: Synthetic, Weather: Fine, Rail Position: True

Sectio Field		S				Overall 1:04.85 (0:07.88)	1000m 0:56.97 (0:10.65)	800m 0:46.32 (0:10.90)	600m 0:35.42 (0:11.32)	400m 0:24.10 (0:11.72)	200m 0:12.38 (0:12.38)		Last 600m 0:35.42	
Rank	TAE	3 Horse/Jockey	Barrier	Top Speed [km/h]	Fastest Section							Margin		Distance Travelled [m]
1	7	CADERAS	5	68.5	0:08.33	1:04.85 [1]	0:56.52 [9]	0:45.68 [8]	0:34.87 [8]	0:23.79 [6]	0:12.09 [4]	1:04.85	0:34.87	
		Elione Chaves		800m	Overall	(0:08.33)	(0:10.84)	(0:10.81)	(0:11.08)	(0:11.70)	(0:12.09)			
2	1	GALAXY GENERAL	1	68.8	0:07.96	1:04.87 [2]	0:56.91 [2]	0:46.21 [3]	0:35.44 [1]	0:24.12 [1]	0:12.40 [1]	0.1L	0:35.44	-4
		Jai Williams		1000m	Overall	(0:07.96)	(0:10.70)	(0:10.77)	(0:11.32)	(0:11.72)	(0:12.40)			
3	9	AWESOME AUDREY	2	69.4	0:08.03	1:04.87 [3]	0:56.84 [4]	0:46.15 [5]	0:35.28 [4]	0:23.96 [4]	0:12.24 [2]	0.2L	0:35.28	-2
		Micheal Hellyer		1000m	Overall	(0:08.03)	(0:10.69)	(0:10.87)	(0:11.32)	(0:11.72)	(0:12.24)			
4	3	OSTERBERG	7	68.9	0:08.02	1:04.91 [4]	0:56.89 [3]	0:46.21 [4]	0:35.20 [5]	0:23.88 [5]	0:12.18 [3]	0.4L	0:35.20	+6
		Michael Cahill		1000m	Overall	(0:08.02)	(0:10.68)	(0:11.01)	(0:11.32)	(0:11.70)	(0:12.18)			
5	4	DIMENSION	6	68.0	0:08.31	1:05.22 [5]	0:56.91 [8]	0:45.89 [9]	0:34.96 [9]	0:23.75 [9]	0:12.08 [6]	2.2L	0:34.96	-4
		Jasper Franklin		800m	Overall	(0:08.31)	(0:11.02)	(0:10.93)	(0:11.21)	(0:11.67)	(0:12.08)			
6	10	BLAZING LOVE	3	69.7	0:07.88	1:05.33 [6]	0:57.45 [1]	0:46.80 [1]	0:35.83 [3]	0:24.47 [3]	0:12.47 [5]	2.7L	0:35.83	+2
		Corey Bayliss		1000m	Overall	(0:07.88)	(0:10.65)	(0:10.97)	(0:11.36)	(0:12.00)	(0:12.47)			
7	8	MISS ZERMATT	4	69.8	0:08.09	1:05.41 [7]	0:57.32 [6]	0:46.52 [7]	0:35.52 [7]	0:24.19 [8]	0:12.26 [7]	3.1L	0:35.52	+5
		Rikki Jamieson		1000m	Overall	(0:08.09)	(0:10.80)	(0:11.00)	(0:11.33)	(0:11.93)	(0:12.26)			
8	11	NAMID	8	68.4	0:08.05	1:05.95 [8]	0:57.90 [5]	0:47.11 [6]	0:36.22 [6]	0:24.83 [7]	0:12.67 [9]	6.1L	0:36.22	+6
		Shania Willis		1000m	Overall	(0:08.05)	(0:10.79)	(0:10.89)	(0:11.39)	(0:12.16)	(0:12.67)			
9	6	BEEFEATERS	11	71.8	0:08.10	1:06.52 [9]	0:58.42 [7]	0:47.97 [2]	0:37.06 [2]	0:25.66 [2]	0:13.28 [8]	9.4L	0:37.06	+6
		Brooke Ainsworth		1000m	Overall	(0:08.10)	(0:10.45)	(0:10.91)	(0:11.40)	(0:12.38)	(0:13.28)			

Scratched: Kozani (#2), Euphrates Dream (#5)

Report Created: Sat 24 February 2024 17:58 GMT+ (Note: Timing is based on position data)

- [] Ranking at each section and finish
- -:--- No data available at this section

NA No data available

SCN Saddle cloth number

DNF Did not finish

DNT Did not track



Page 1/10

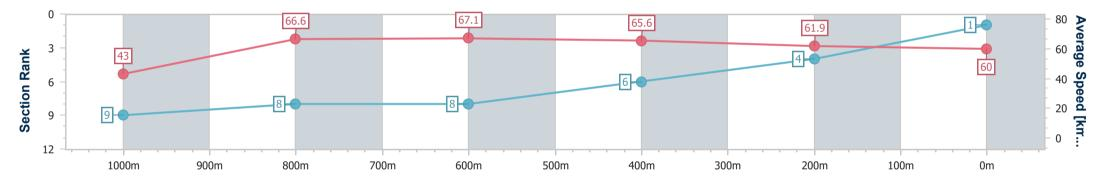
Horse/Jockey Name	Caderas
Final Rank	1
Fastest Section Time (Section)	0:08.33 (Overall)
Top Speed [km/h] (Section)	68.5 (800m)
Race State	Finished

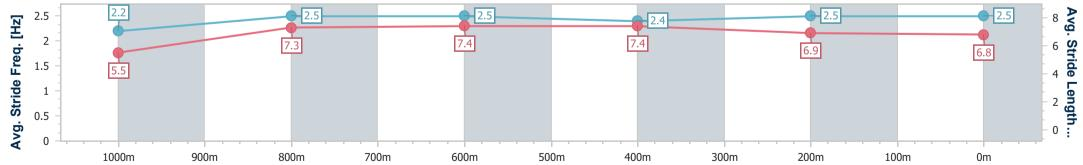
Race 8: TAB BENCHMARK 62 Handicap - 1100m



24 February 2024 - 17:25 Track Rating: Synthetic, Weather: Fine, Rail Position: True

Section	Overall	1000m	800m	600m	400m	200m				
Section Times	1:04.85 [1] (0:08.33)	0:56.52 [9] (0:10.84)	0:45.68 [8] (0:10.81)	0:34.87 [8] (0:11.08)	0:23.79 [6] (0:11.70)	0:12.09 [4] (0:12.09)				
Average Speed [km/h]	43.0	66.6	67.1	65.6	61.9	60.0				
Top Speed [km/h]	62.0	68.1	68.5	67.8	62.5	61.3				
Avg. Dist. to Rail [m]	4.1	1.2	1.6	1.5	3.2	4.0				
Avg. Stride Freq. [Hz]	2.2	2.5	2.5	2.4	2.5	2.5				
Avg. Stride Length [m]	5.5	7.3	7.4	7.4	6.9	6.8				





Report Created: Sat 24 February 2024 17:58 GMT+10

[] Ranking at each section and finish

-:--- No data available at this section

NA No data available



Page 2/10

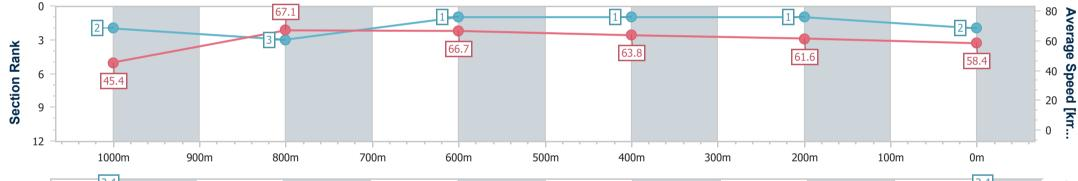
Horse	e/Jockey Name	Galaxy General	
Final	l Rank	2	0
Faste	est Section Time (Section)	0:07.96 (Overall)	
Top Speed [km/l	Speed [km/h] (Section)	68.8 (1000m)	QUEENSLAND
Race	e State	Finished	

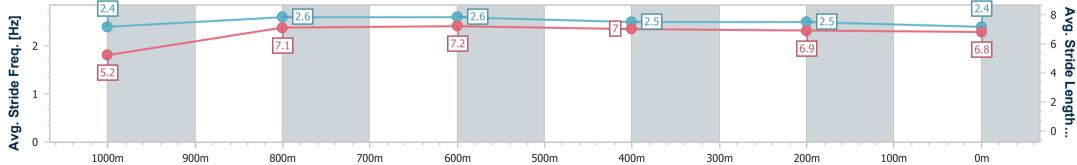
Race 8: TAB BENCHMARK 62 Handicap - 1100m



24 February 2024 - 17:25 Track Rating: Synthetic, Weather: Fine, Rail Position: True

Section	Overall	1000m	800m	600m	400m	200m			
Section Times	1:04.87 [2] (0:07.96)	0:56.91 [2] (0:10.70)	0:46.21 [3] (0:10.77)	0:35.44 [1] (0:11.32)	0:24.12 [1] (0:11.72)	0:12.40 [1] (0:12.40)			
Average Speed [km/h]	45.4	67.1	66.7	63.8	61.6	58.4			
Top Speed [km/h]	64.0	68.8	68.1	66.6	62.3	60.8			
Avg. Dist. to Rail [m]	0.8	0.1	0.5	0.5	0.7	1.8			
Avg. Stride Freq. [Hz]	2.4	2.6	2.6	2.5	2.5	2.4			
Avg. Stride Length [m]	5.2	7.1	7.2	7.0	6.9	6.8			





Report Created: Sat 24 February 2024 17:58 GMT+10

[] Ranking at each section and finish

-:--- No data available at this section

NA No data available



Page 3/10

<u> </u>	

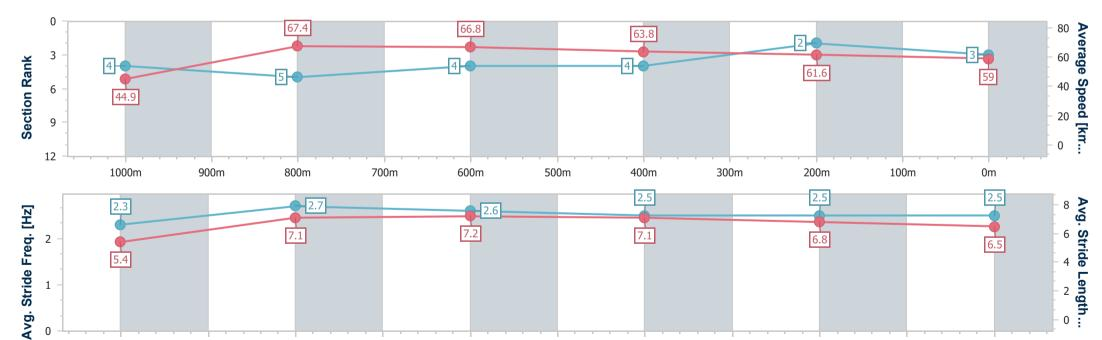
Horse/Jockey Name	Awesome Audrey
Final Rank	3
Fastest Section Time (Section)	0:08.03 (Overall)
Top Speed [km/h] (Section)	69.4 (1000m)
Race State	Finished

Race 8: TAB BENCHMARK 62 Handicap - 1100m



24 February 2024 - 17:25 Track Rating: Synthetic, Weather: Fine, Rail Position: True

Section	Overall	1000m	800m	600m	400m	200m				
Section Times	1:04.87 [3] (0:08.03)	0:56.84 [4] (0:10.69)	0:46.15 [5] (0:10.87)	0:35.28 [4] (0:11.32)	0:23.96 [4] (0:11.72)	0:12.24 [2] (0:12.24)				
Average Speed [km/h]	44.9	67.4	66.8	63.8	61.6	59.0				
Top Speed [km/h]	63.6	69.4	68.3	65.8	62.7	62.2				
Avg. Dist. to Rail [m]	2.0	1.2	1.1	1.0	1.0	2.5				
Avg. Stride Freq. [Hz]	2.3	2.7	2.6	2.5	2.5	2.5				
Avg. Stride Length [m]	5.4	7.1	7.2	7.1	6.8	6.5				



500m

400m

300m

200m

Report Created: Sat 24 February 2024 17:58 GMT+10

900m

800m

700m

600m

[] Ranking at each section and finish

-:--.- No data available at this section

NA No data available

1000m



0m

Page 4/10

100m

Horse/Jockey Name	Osterberg		
Final Rank	4	0	Aqu
Fastest Section Time (Section)	0:08.02 (Overall)	0	Ra
Top Speed [km/h] (Section)	68.9 (1000m)		
Race State	Finished		Track

Race 8: TAB BENCHMARK 62 Handicap - 1100m

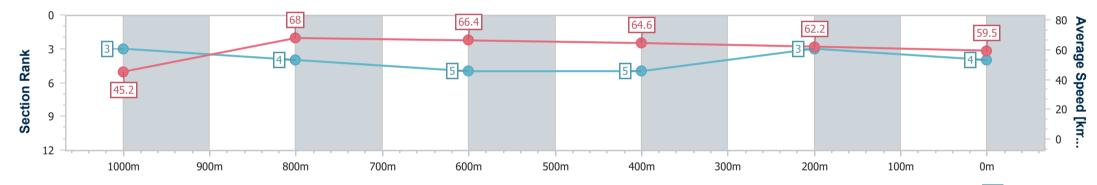


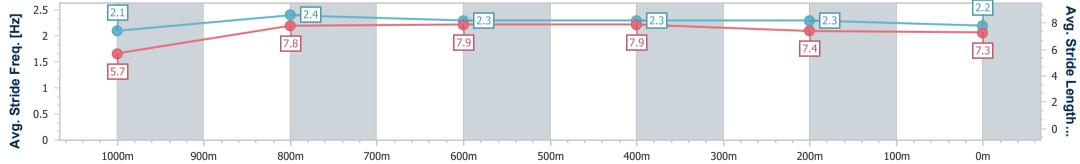
Page 5/10

data processed by

24 February 2024 - 17:25 Track Rating: Synthetic, Weather: Fine, Rail Position: True

Section	Overall	1000m	800m	600m	400m	200m				
Section Times	1:04.91 [4] (0:08.02)	0:56.89 [3] (0:10.68)	0:46.21 [4] (0:11.01)	0:35.20 [5] (0:11.32)	0:23.88 [5] (0:11.70)	0:12.18 [3] (0:12.18)				
Average Speed [km/h]	45.2	68.0	66.4	64.6	62.2	59.5				
Top Speed [km/h]	63.9	68.9	67.5	66.5	63.4	62.1				
Avg. Dist. to Rail [m]	5.7	3.3	3.2	3.5	4.9	5.9				
Avg. Stride Freq. [Hz]	2.1	2.4	2.3	2.3	2.3	2.2				
Avg. Stride Length [m]	5.7	7.8	7.9	7.9	7.4	7.3				





Report Created: Sat 24 February 2024 17:58 GMT+10

[] Ranking at each section and finish

-:--- No data available at this section

NA No data available

Horse/Jockey Name	Dimension
Final Rank	5
Fastest Section Time (Section)	0:08.31 (Overall)
Top Speed [km/h] (Section)	68.0 (800m)
Race State	Finished

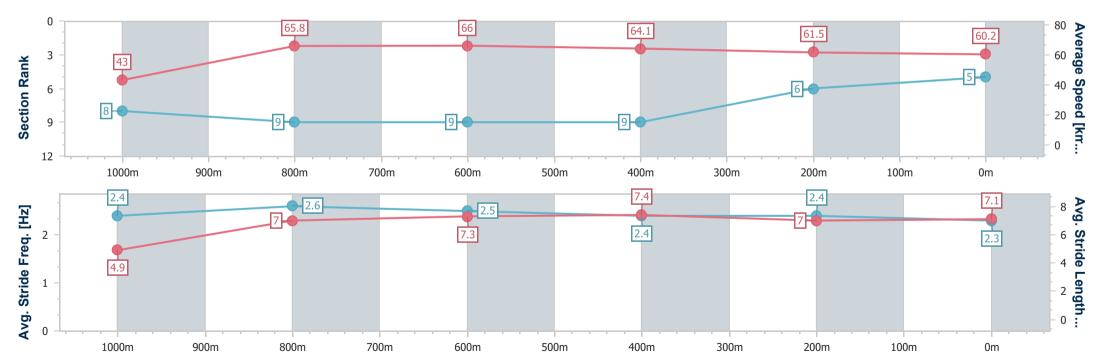
Aquis Park Gold Coast Poly QLD Professional

Race 8: TAB BENCHMARK 62 Handicap - 1100m



24 February 2024 - 17:25 Track Rating: Synthetic, Weather: Fine, Rail Position: True

Section	Overall	1000m	800m	600m	400m	200m				
Section Times	1:05.22 [5] (0:08.31)	0:56.91 [8] (0:11.02)	0:45.89 [9] (0:10.93)	0:34.96 [9] (0:11.21)	0:23.75 [9] (0:11.67)	0:12.08 [6] (0:12.08)				
Average Speed [km/h]	43.0	65.8	66.0	64.1	61.5	60.2				
Top Speed [km/h]	61.4	67.5	68.0	66.8	62.3	61.5				
Avg. Dist. to Rail [m]	5.5	2.7	0.6	0.7	0.9	1.2				
Avg. Stride Freq. [Hz]	2.4	2.6	2.5	2.4	2.4	2.3				
Avg. Stride Length [m]	4.9	7.0	7.3	7.4	7.0	7.1				



Report Created: Sat 24 February 2024 17:58 GMT+10

Ranking at each section and finish 11

No data available at this section -0----

No data available NA



Page 6/10

Horse/Jockey Name	Blazing Love
Final Rank	6
Fastest Section Time (Section)	0:07.88 (Overall)
Top Speed [km/h] (Section)	69.7 (1000m)
Race State	Finished

Race 8: TAB BENCHMARK 62 Handicap - 1100m



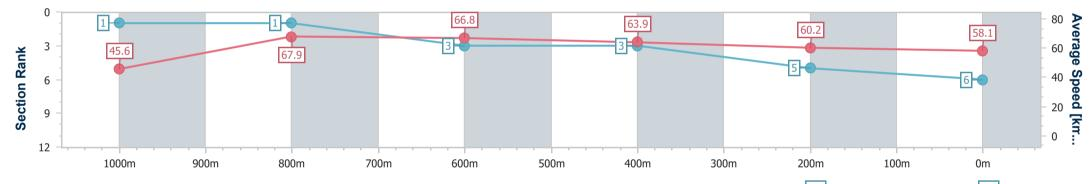
Page 7/10

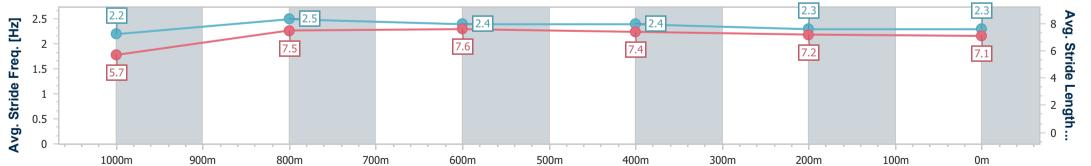
data processed by

24 February 2024 - 17:25 Track Rating: Synthetic, Weather: Fine, Rail Position: True

Section	Overall	1000m	800m	600m	400m	200m				
Section Times	1:05.33 [6] (0:07.88)	0:57.45 [1] (0:10.65)	0:46.80 [1] (0:10.97)	0:35.83 [3] (0:11.36)	0:24.47 [3] (0:12.00)	0:12.47 [5] (0:12.47)				
Average Speed [km/h]	45.6	67.9	66.8	63.9	60.2	58.1				
Top Speed [km/h]	64.2	69.7	68.2	68.4	61.1	59.4				
Avg. Dist. to Rail [m]	2.3	1.2	2.6	2.0	2.9	3.0				
Avg. Stride Freq. [Hz]	2.2	2.5	2.4	2.4	2.3	2.3				
Avg. Stride Length [m]	5.7	7.5	7.6	7.4	7.2	7.1				

RACING QUEENSLAND





Report Created: Sat 24 February 2024 17:58 GMT+10

[] Ranking at each section and finish

-:--- No data available at this section

NA No data available

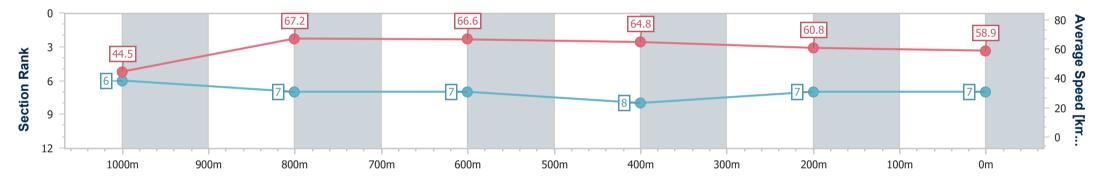
Horse/Jockey Name	Miss Zermatt	
Final Rank	7	0
Fastest Section Time (Section)	0:08.09 (Overall)	
Top Speed [km/h] (Section)	69.8 (1000m)	
Race State	Finished	

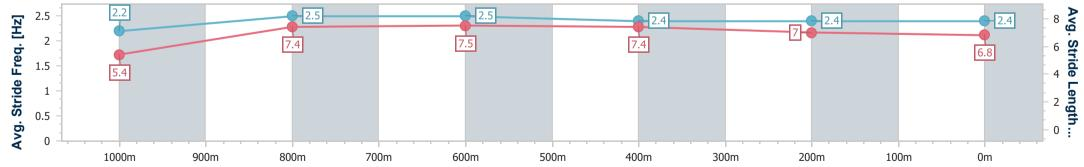
Race 8: TAB BENCHMARK 62 Handicap - 1100m



24 February 2024 - 17:25 Track Rating: Synthetic, Weather: Fine, Rail Position: True

Section	Overall	1000m	800m	600m	400m	200m				
Section Times	1:05.41 [7] (0:08.09)	0:57.32 [6] (0:10.80)	0:46.52 [7] (0:11.00)	0:35.52 [7] (0:11.33)	0:24.19 [8] (0:11.93)	0:12.26 [7] (0:12.26)				
Average Speed [km/h]	44.5	67.2	66.6	64.8	60.8	58.9				
Top Speed [km/h]	63.1	69.8	67.3	66.6	62.6	60.9				
Avg. Dist. to Rail [m]	3.6	2.5	3.4	4.1	6.0	7.2				
Avg. Stride Freq. [Hz]	2.2	2.5	2.5	2.4	2.4	2.4				
Avg. Stride Length [m]	5.4	7.4	7.5	7.4	7.0	6.8				





Report Created: Sat 24 February 2024 17:58 GMT+10

[] Ranking at each section and finish

-:--- No data available at this section

NA No data available



Page 8/10

Horse/Jockey Name	Namid
Final Rank	8
Fastest Section Time (Section)	0:08.05 (Overall)
Top Speed [km/h] (Section)	68.4 (1000m)
Race State	Finished

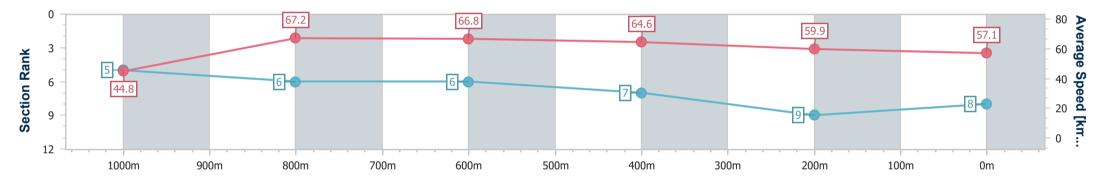
Aguis Park Gold Coast Poly QLD Professional

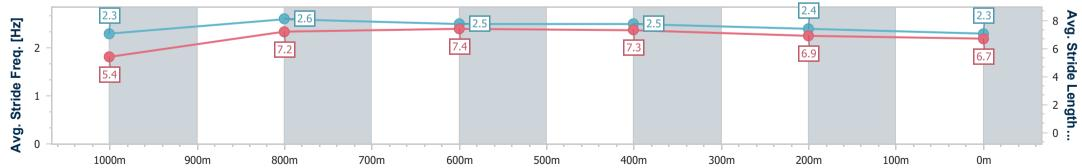
Race 8: TAB BENCHMARK 62 Handicap - 1100m



24 February 2024 - 17:25 Track Rating: Synthetic, Weather: Fine, Rail Position: True

Section	Overall	1000m	800m	600m	400m	200m				
Section Times	1:05.95 [8] (0:08.05)	0:57.90 [5] (0:10.79)	0:47.11 [6] (0:10.89)	0:36.22 [6] (0:11.39)	0:24.83 [7] (0:12.16)	0:12.67 [9] (0:12.67)				
Average Speed [km/h]	44.8	67.2	66.8	64.6	59.9	57.1				
Top Speed [km/h]	64.2	68.4	68.2	67.2	61.6	59.0				
Avg. Dist. to Rail [m]	6.3	3.4	2.0	4.1	6.3	6.2				
Avg. Stride Freq. [Hz]	2.3	2.6	2.5	2.5	2.4	2.3				
Avg. Stride Length [m]	5.4	7.2	7.4	7.3	6.9	6.7				





Report Created: Sat 24 February 2024 17:58 GMT+10

Ranking at each section and finish 11

No data available at this section -0----

No data available NA



Page 9/10

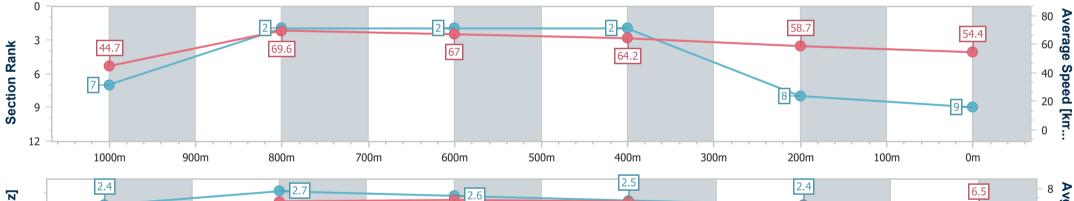
Horse/Jockey Name	Beefeaters
Final Rank	9
Fastest Section Time (Section)	0:08.10 (Overall)
Top Speed [km/h] (Section)	71.8 (1000m)
Race State	Finished

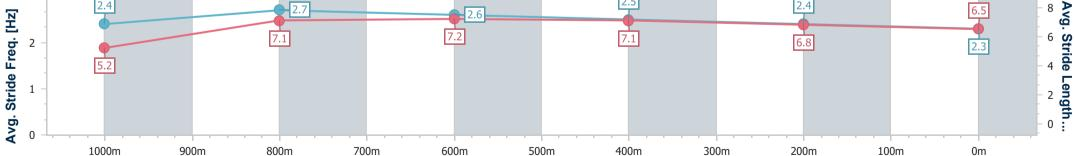
Race 8: TAB BENCHMARK 62 Handicap - 1100m



24 February 2024 - 17:25 Track Rating: Synthetic, Weather: Fine, Rail Position: True

Section	Overall	1000m	800m	600m	400m	200m			
Section Times	1:06.52 [9] (0:08.10)	0:58.42 [7] (0:10.45)	0:47.97 [2] (0:10.91)	0:37.06 [2] (0:11.40)	0:25.66 [2] (0:12.38)	0:13.28 [8] (0:13.28)			
Average Speed [km/h]	44.7	69.6	67.0	64.2	58.7	54.4			
Top Speed [km/h]	65.0	71.8	69.8	65.9	62.5	56.9			
Avg. Dist. to Rail [m]	8.4	5.0	2.9	3.0	4.3	4.0			
Avg. Stride Freq. [Hz]	2.4	2.7	2.6	2.5	2.4	2.3			
Avg. Stride Length [m]	5.2	7.1	7.2	7.1	6.8	6.5			





Report Created: Sat 24 February 2024 17:58 GMT+10

[] Ranking at each section and finish

-:--- No data available at this section

NA No data available



Page 10/10