



Mackay QLD Professional

Race 7: WHITSUNDAY WEALTH QTIS BENCHMARK 60 Handicap - 1300m

19 October 2023 - 15:58



MACKAY TURF CLUB
Ooralea Racecourse

Track Rating: Good 3, Weather: Overcast, Rail Position: True

Section		Overall	1200m	1000m	800m	600m	400m	Last 600m				
Field Times		1:15.58 (0:07.62)	1:07.96 (0:10.65)	0:57.31 (0:10.75)	0:46.56 (0:11.14)	0:35.42 (0:11.54)	0:23.88 (0:11.81)	0:35.42				
Rank	TAB Horse/Jockey	Barrier	Top Speed [km/h]	Fastest Section	Distance Travelled [m]							
1	2 REAL KEY Ashley Butler	9	67.0	0:07.88	1:15.58 [1] (0:07.88)	1:07.70 [7] (0:11.14)	0:56.56 [9] (0:10.96)	0:45.60 [10] (0:11.09)	0:34.51 [7] (0:11.42)	0:23.09 [8] (0:11.25)	0:34.51	
2	7 CANNY IMPACT Adrian Layt	15	69.1	0:07.83	1:15.83 [2] (0:07.83)	1:08.00 [3] (0:10.69)	0:57.31 [3] (0:10.84)	0:46.47 [3] (0:11.22)	0:35.25 [4] (0:11.41)	0:23.84 [3] (0:11.54)	0:35.25	-6
2	13 MISHANI AVIATOR Nathan Thomas	14	69.1	0:07.83	1:15.83 [2] (0:07.83)	1:08.00 [6] (0:10.74)	0:57.26 [4] (0:10.84)	0:46.42 [4] (0:11.29)	0:35.13 [5] (0:11.48)	0:23.65 [5] (0:11.48)	0:35.13	+1
4	4 BEYOND STAR Warwick Satherley	3	69.0	0:07.83	1:16.13 [4] (0:07.83)	1:08.30 [4] (0:10.82)	0:57.48 [5] (0:10.79)	0:46.69 [5] (0:11.11)	0:35.58 [3] (0:11.55)	0:24.03 [4] (0:11.60)	0:35.58	-6
5	14 DAWN REBEL Jason Taylor	5	67.9	0:07.98	1:16.26 [5] (0:07.98)	1:08.28 [9] (0:10.97)	0:57.31 [8] (0:10.91)	0:46.40 [7] (0:11.31)	0:35.09 [9] (0:11.24)	0:23.85 [7] (0:11.58)	0:35.09	-5
6	15 BOLD ZIP Tahlia Fenlon	13	68.8	0:08.26	1:16.29 [6] (0:08.26)	1:08.03 [11] (0:10.87)	0:57.16 [10] (0:10.81)	0:46.35 [9] (0:11.19)	0:35.16 [8] (0:11.51)	0:23.65 [9] (0:11.55)	0:35.16	-2
7	10 MISHANI MAVERICK Adam Sewell	16	69.5	0:07.62	1:16.43 [7] (0:07.62)	1:08.81 [1] (0:10.66)	0:58.15 [2] (0:10.85)	0:47.30 [2] (0:11.20)	0:36.10 [2] (0:11.52)	0:24.58 [2] (0:11.72)	0:36.10	+2
8	5 BRAZEN BRECCIA Brooke Johnson	11	69.5	0:07.77	1:16.46 [8] (0:07.77)	1:08.69 [2] (0:10.50)	0:58.19 [1] (0:10.75)	0:47.44 [1] (0:11.14)	0:36.30 [1] (0:11.54)	0:24.76 [1] (0:11.81)	0:36.30	-4
9	6 MICROWAVE JENNY Justin Stanley	1	67.9	0:07.83	1:16.49 [9] (0:07.83)	1:08.66 [5] (0:10.96)	0:57.70 [6] (0:10.86)	0:46.84 [6] (0:11.14)	0:35.70 [6] (0:11.53)	0:24.17 [6] (0:11.60)	0:35.70	-4
10	3 CAPITAL GIRL Erin Molloy	7	68.5	0:07.91	1:16.52 [10] (0:07.91)	1:08.61 [8] (0:10.96)	0:57.65 [7] (0:11.03)	0:46.62 [8] (0:11.29)	0:35.33 [10] (0:11.61)	0:23.72 [10] (0:11.58)	0:35.33	+2

Scratched: Ready For Magic (#1), Step This Way (#9), Scarlet Desire (#20), Whiskey Row (#19), Nic Me Some (#8), Jellishot (#12), Call Me Marilyn (#11), Peggie Boom (#17), Shesabomb (#18)

[] Ranking at each section and finish
 -:-:- No data available at this section
 NA No data available
 SCN Saddle cloth number
 DNF Did not finish
 DNT Did not track



Mackay QLD Professional

Race 7: WHITSUNDAY WEALTH QTIS BENCHMARK 60 Handicap - 1300m

19 October 2023 - 15:58



MACKAY TURF CLUB
Ooralea Racecourse

Track Rating: Good 3, Weather: Overcast, Rail Position: True

Section	Overall	1200m	1000m	800m	600m	400m	Last 600m
Field Times	1:15.58 (0:07.62)	1:07.96 (0:10.65)	0:57.31 (0:10.75)	0:46.56 (0:11.14)	0:35.42 (0:11.54)	0:23.88 (0:11.81)	0:35.42

Rank	TAB	Horse/Jockey	Barrier	Top Speed [km/h]	Fastest Section							Distance Travelled [m]	
11	16	OUR HEART THROB	18	66.6	0:08.16	1:17.38 [11]	1:09.22 [10]	0:58.01 [11]	0:46.98 [11]	0:35.76 [11]	0:24.48 [11]	0:35.76	-13
		Jackson Murphy		1000m	Overall	(0:08.16)	(0:11.21)	(0:11.03)	(0:11.22)	(0:11.28)	(0:11.63)		

Scratched: Ready For Magic (#1), Step This Way (#9), Scarlet Desire (#20), Whiskey Row (#19), Nic Me Some (#8), Jellishot (#12), Call Me Marilyn (#11), Peggie Boom (#17), Shesabomb (#18)

Mackay QLD Professional

Race 7: WHITSUNDAY WEALTH QTIS BENCHMARK 60 Handicap - 1300m

19 October 2023 - 15:58



MACKAY TURF CLUB
Ooralea Racecourse

Track Rating: Good 3, Weather: Overcast, Rail Position: True

Section				200m				Last 600m	
Field Times				0:12.07 (0:12.07)				0:35.42	
Rank	TAB	Horse/Jockey	Barrier	Top Speed [km/h]	Fastest Section	Margin			Distance Travelled [m]
1	2	REAL KEY Ashley Butler	9	67.0 1200m	0:07.88 Overall	0:11.84 [6] (0:11.84)	1:15.58		0:34.51
2	7	CANNY IMPACT Adrian Layt	15	69.1 1200m	0:07.83 Overall	0:12.30 [2] (0:12.30)	1.3L		0:35.25 -6
2	13	MISHANI AVIATOR Nathan Thomas	14	69.1 1200m	0:07.83 Overall	0:12.17 [4] (0:12.17)	1.3L		0:35.13 +1
4	4	BEYOND STAR Warwick Satherley	3	69.0 1000m	0:07.83 Overall	0:12.43 [5] (0:12.43)	3.1L		0:35.58 -6
5	14	DAWN REBEL Jason Taylor	5	67.9 1000m	0:07.98 Overall	0:12.27 [8] (0:12.27)	3.9L		0:35.09 -5
6	15	BOLD ZIP Tahlia Fenlon	13	68.8 1000m	0:08.26 Overall	0:12.10 [9] (0:12.10)	4.1L		0:35.16 -2
7	10	MISHANI MAVERICK Adam Sewell	16	69.5 1200m	0:07.62 Overall	0:12.86 [3] (0:12.86)	4.9L		0:36.10 +2
8	5	BRAZEN BRECCIA Brooke Johnson	11	69.5 1200m	0:07.77 Overall	0:12.95 [1] (0:12.95)	5.1L		0:36.30 -4
9	6	MICROWAVE JENNY Justin Stanley	1	67.9 1000m	0:07.83 Overall	0:12.57 [7] (0:12.57)	5.2L		0:35.70 -4
10	3	CAPITAL GIRL Erin Molloy	7	68.5 1200m	0:07.91 Overall	0:12.14 [10] (0:12.14)	5.4L		0:35.33 +2

Scratched: Ready For Magic (#1), Step This Way (#9), Scarlet Desire (#20), Whiskey Row (#19), Nic Me Some (#8), Jellishot (#12), Call Me Marilyn (#11), Peggie Boom (#17), Shesabomb (#18)



Mackay QLD Professional
Race 7: WHITSUNDAY WEALTH QTIS BENCHMARK 60 Handicap -
1300m

19 October 2023 - 15:58



MACKAY TURF CLUB
 Ooralea Racecourse

Track Rating: Good 3, Weather: Overcast, Rail Position: True

Section	200m						Last 600m		
Field Times	0:12.07 (0:12.07)						0:35.42		
Rank	TAB	Horse/Jockey	Barrier	Top Speed [km/h]	Fastest Section	Margin	Distance Travelled [m]		
11	16	OUR HEART THROB	18	66.6	0:08.16	0:12.85 [11]	10.4L	0:35.76	-13
		Jackson Murphy		1000m	Overall	(0:12.85)			

Scratched: Ready For Magic (#1), Step This Way (#9), Scarlet Desire (#20), Whiskey Row (#19), Nic Me Some (#8), Jellishot (#12), Call Me Marilyn (#11), Peggie Boom (#17), Shesabomb (#18)

[] Ranking at each section and finish
 -:-:- No data available at this section
 NA No data available

SCN Saddle cloth number
 DNF Did not finish
 DNT Did not track



Horse/Jockey Name	Real Key
Final Rank	1
Fastest Section Time (Section)	0:07.88 (Overall)
Top Speed [km/h] (Section)	67.0 (1200m)
Race State	Finished

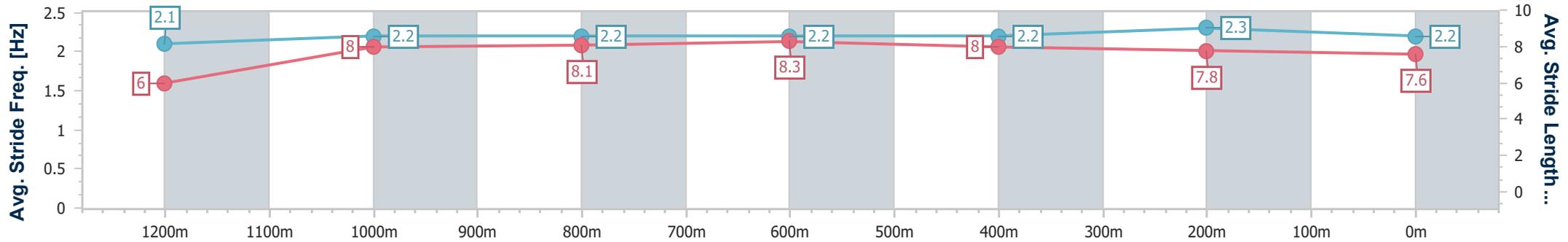
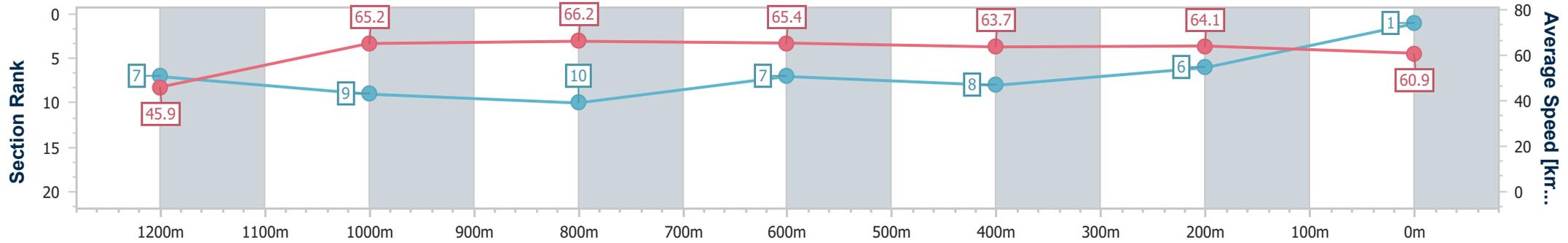


Mackay QLD Professional
 Race 7: WHITSUNDAY WEALTH QTIS BENCHMARK 60
 Handicap - 1300m
 19 October 2023 - 15:58



Track Rating: Good 3, Weather: Overcast, Rail Position: True

Section	Overall	1200m	1000m	800m	600m	400m	200m
Section Times	1:15.58 [1] (0:07.88)	1:07.70 [7] (0:11.14)	0:56.56 [9] (0:10.96)	0:45.60 [10] (0:11.09)	0:34.51 [7] (0:11.42)	0:23.09 [8] (0:11.25)	0:11.84 [6]
Average Speed [km/h]	45.9	65.2	66.2	65.4	63.7	64.1	60.9
Top Speed [km/h]	63.4	67.0	66.8	65.8	65.1	64.6	63.8
Avg. Dist. to Rail [m]	9.4	4.8	2.7	2.2	1.4	2.8	5.8
Avg. Stride Freq. [Hz]	2.1	2.2	2.2	2.2	2.2	2.3	2.2
Avg. Stride Length [m]	6.0	8.0	8.1	8.3	8.0	7.8	7.6



- [] Ranking at each section and finish
- .-.- No data available at this section
- NA No data available



Horse/Jockey Name	Mishani Aviator
Final Rank	2
Fastest Section Time (Section)	0:07.83 (Overall)
Top Speed [km/h] (Section)	69.1 (1200m)
Race State	Finished

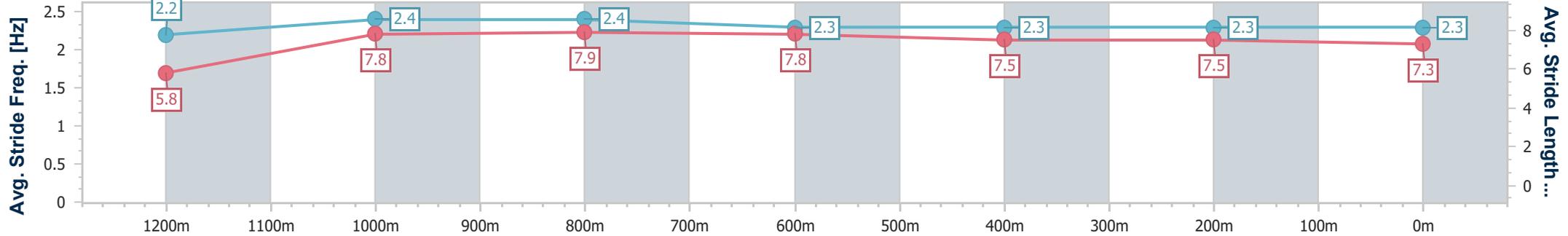
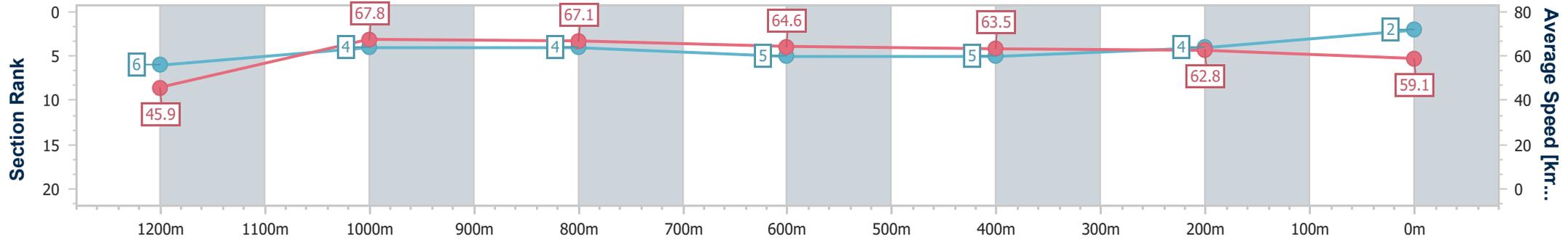


Mackay QLD Professional
 Race 7: WHITSUNDAY WEALTH QTIS BENCHMARK 60
 Handicap - 1300m
 19 October 2023 - 15:58



Track Rating: Good 3, Weather: Overcast, Rail Position: True

Section	Overall	1200m	1000m	800m	600m	400m	200m
Section Times	1:15.83 [2] (0:07.83)	1:08.00 [6] (0:10.74)	0:57.26 [4] (0:10.84)	0:46.42 [4] (0:11.29)	0:35.13 [5] (0:11.48)	0:23.65 [5] (0:11.48)	0:12.17 [4] (0:12.17)
Average Speed [km/h]	45.9	67.8	67.1	64.6	63.5	62.8	59.1
Top Speed [km/h]	62.6	69.1	68.3	65.6	64.3	63.7	61.7
Avg. Dist. to Rail [m]	11.2	4.9	3.5	4.3	1.6	2.3	3.9
Avg. Stride Freq. [Hz]	2.2	2.4	2.4	2.3	2.3	2.3	2.3
Avg. Stride Length [m]	5.8	7.8	7.9	7.8	7.5	7.5	7.3



- [] Ranking at each section and finish
- .-.- No data available at this section
- NA No data available



Horse/Jockey Name	Canny Impact
Final Rank	2
Fastest Section Time (Section)	0:07.83 (Overall)
Top Speed [km/h] (Section)	69.1 (1200m)
Race State	Finished

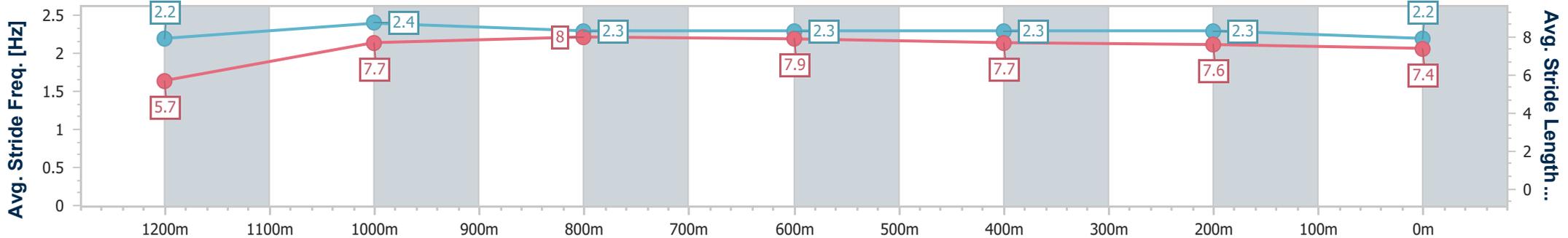
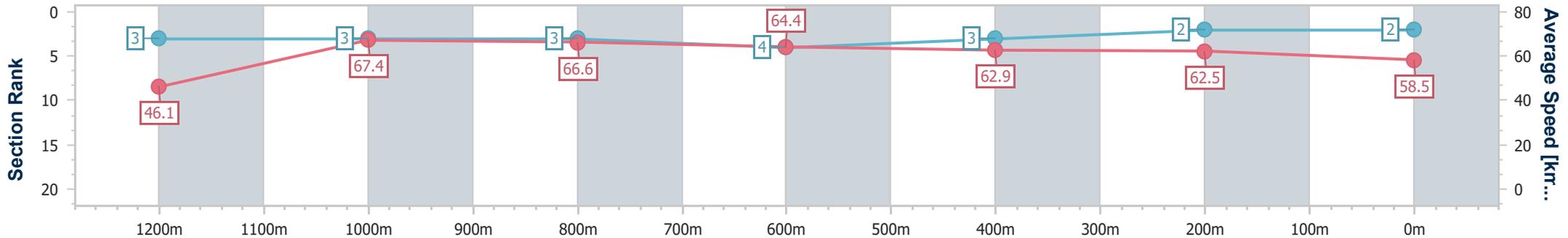


Mackay QLD Professional
 Race 7: WHITSUNDAY WEALTH QTIS BENCHMARK 60
 Handicap - 1300m
 19 October 2023 - 15:58



Track Rating: Good 3, Weather: Overcast, Rail Position: True

Section	Overall	1200m	1000m	800m	600m	400m	200m
Section Times	1:15.83 [2] (0:07.83)	1:08.00 [3] (0:10.69)	0:57.31 [3] (0:10.84)	0:46.47 [3] (0:11.22)	0:35.25 [4] (0:11.41)	0:23.84 [3] (0:11.54)	0:12.30 [2] (0:12.30)
Average Speed [km/h]	46.1	67.4	66.6	64.4	62.9	62.5	58.5
Top Speed [km/h]	63.5	69.1	68.4	65.6	64.0	65.1	61.5
Avg. Dist. to Rail [m]	9.7	2.0	0.4	1.6	0.5	1.9	3.5
Avg. Stride Freq. [Hz]	2.2	2.4	2.3	2.3	2.3	2.3	2.2
Avg. Stride Length [m]	5.7	7.7	8.0	7.9	7.7	7.6	7.4



- [] Ranking at each section and finish
- .-.- No data available at this section
- NA No data available



Horse/Jockey Name	Beyond Star
Final Rank	4
Fastest Section Time (Section)	0:07.83 (Overall)
Top Speed [km/h] (Section)	69.0 (1000m)
Race State	Finished

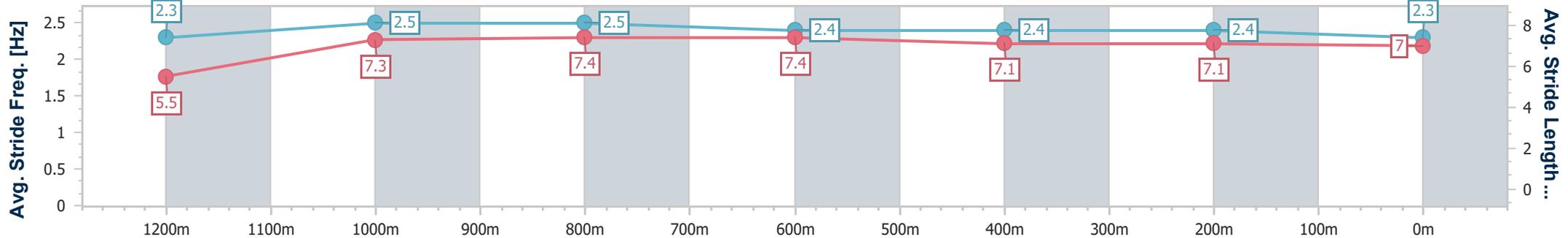
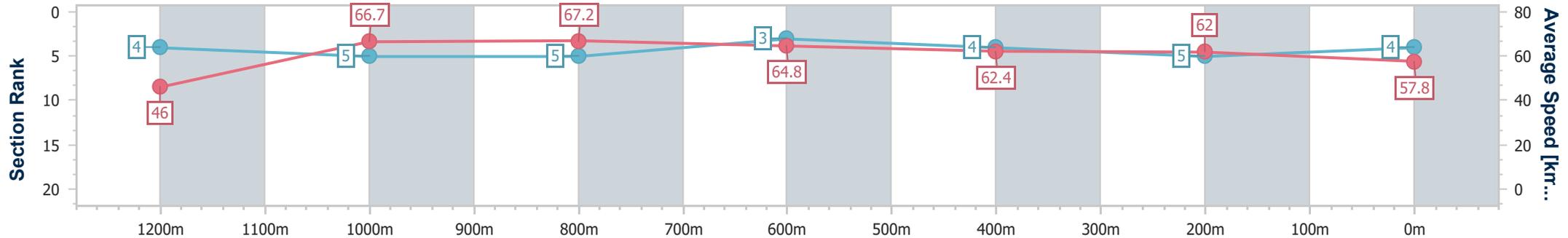


Mackay QLD Professional
 Race 7: WHITSUNDAY WEALTH QTIS BENCHMARK 60
 Handicap - 1300m
 19 October 2023 - 15:58



Track Rating: Good 3, Weather: Overcast, Rail Position: True

Section	Overall	1200m	1000m	800m	600m	400m	200m
Section Times	1:16.13 [4] (0:07.83)	1:08.30 [4] (0:10.82)	0:57.48 [5] (0:10.79)	0:46.69 [5] (0:11.11)	0:35.58 [3] (0:11.55)	0:24.03 [4] (0:11.60)	0:12.43 [5] (0:12.43)
Average Speed [km/h]	46.0	66.7	67.2	64.8	62.4	62.0	57.8
Top Speed [km/h]	62.8	68.9	69.0	66.7	63.0	62.9	60.1
Avg. Dist. to Rail [m]	6.6	2.1	1.7	0.7	0.4	1.4	3.0
Avg. Stride Freq. [Hz]	2.3	2.5	2.5	2.4	2.4	2.4	2.3
Avg. Stride Length [m]	5.5	7.3	7.4	7.4	7.1	7.1	7.0



- [] Ranking at each section and finish
- .-.- No data available at this section
- NA No data available



Horse/Jockey Name	Dawn Rebel
Final Rank	5
Fastest Section Time (Section)	0:07.98 (Overall)
Top Speed [km/h] (Section)	67.9 (1000m)
Race State	Finished

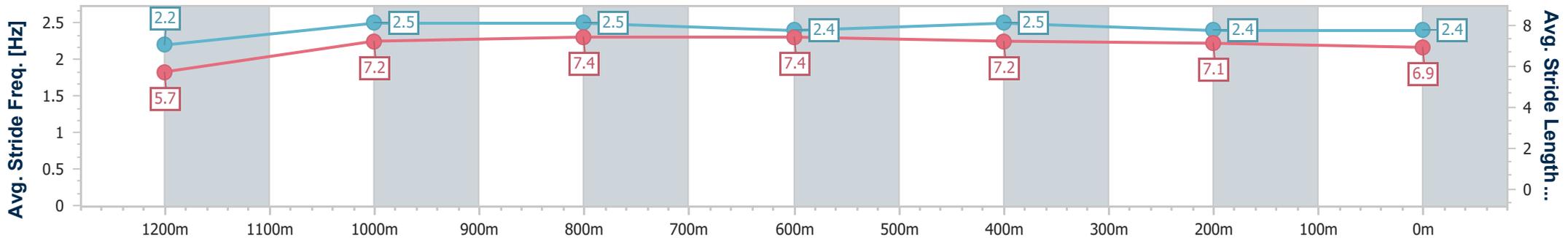
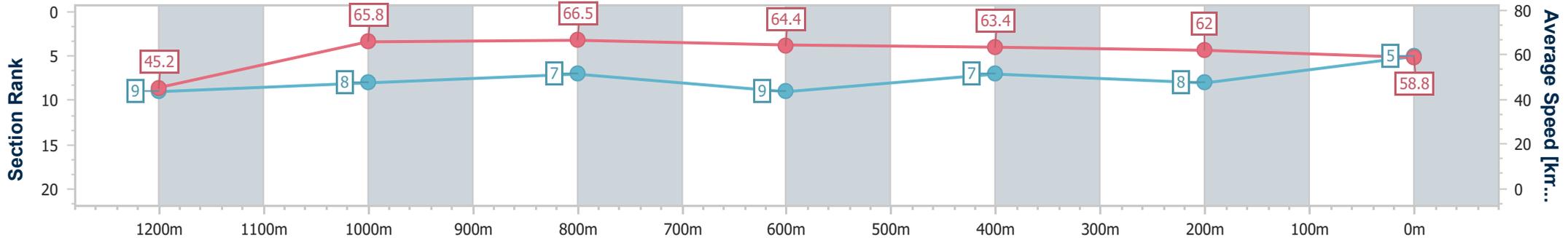


Mackay QLD Professional
 Race 7: WHITSUNDAY WEALTH QTIS BENCHMARK 60
 Handicap - 1300m
 19 October 2023 - 15:58



Track Rating: Good 3, Weather: Overcast, Rail Position: True

Section	Overall	1200m	1000m	800m	600m	400m	200m
Section Times	1:16.26 [5] (0:07.98)	1:08.28 [9] (0:10.97)	0:57.31 [8] (0:10.91)	0:46.40 [7] (0:11.31)	0:35.09 [9] (0:11.24)	0:23.85 [7] (0:11.58)	0:12.27 [8] (0:12.27)
Average Speed [km/h]	45.2	65.8	66.5	64.4	63.4	62.0	58.8
Top Speed [km/h]	61.9	67.7	67.9	66.5	63.8	63.0	63.3
Avg. Dist. to Rail [m]	7.6	2.6	2.7	2.9	1.6	2.7	6.4
Avg. Stride Freq. [Hz]	2.2	2.5	2.5	2.4	2.5	2.4	2.4
Avg. Stride Length [m]	5.7	7.2	7.4	7.4	7.2	7.1	6.9



- [] Ranking at each section and finish
- .-.- No data available at this section
- NA No data available



Horse/Jockey Name	Bold Zip
Final Rank	6
Fastest Section Time (Section)	0:08.26 (Overall)
Top Speed [km/h] (Section)	68.8 (1000m)
Race State	Finished

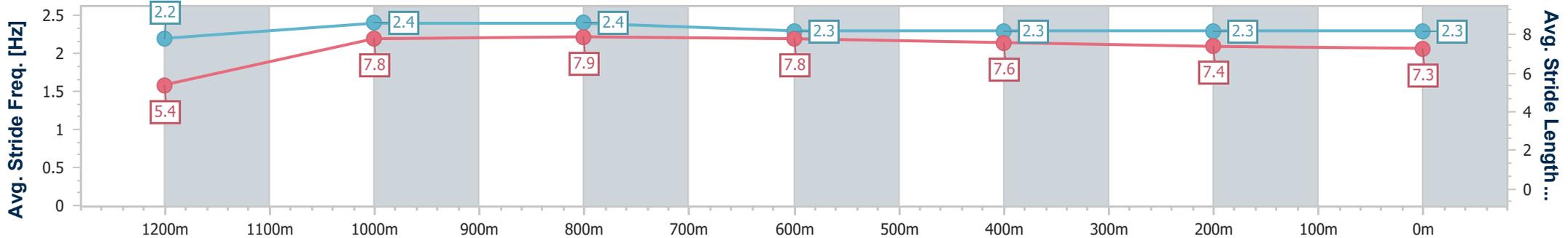
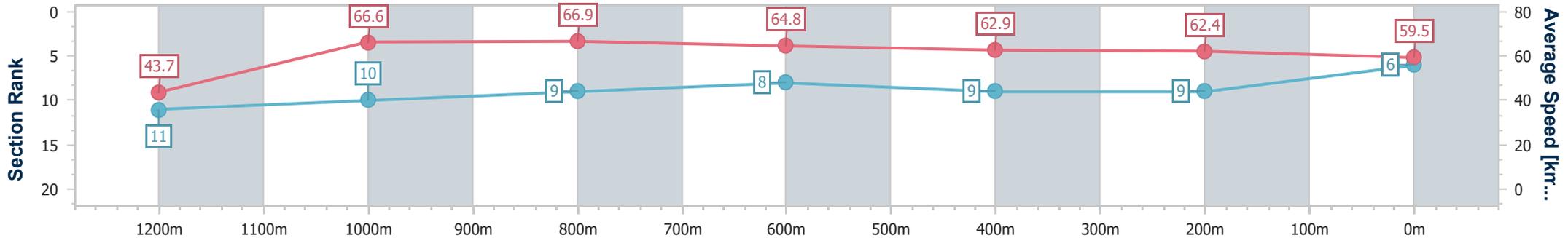


Mackay QLD Professional
 Race 7: WHITSUNDAY WEALTH QTIS BENCHMARK 60
 Handicap - 1300m
 19 October 2023 - 15:58



Track Rating: Good 3, Weather: Overcast, Rail Position: True

Section	Overall	1200m	1000m	800m	600m	400m	200m
Section Times	1:16.29 [6] (0:08.26)	1:08.03 [11] (0:10.87)	0:57.16 [10] (0:10.81)	0:46.35 [9] (0:11.19)	0:35.16 [8] (0:11.51)	0:23.65 [9] (0:11.55)	0:12.10 [9] (0:12.10)
Average Speed [km/h]	43.7	66.6	66.9	64.8	62.9	62.4	59.5
Top Speed [km/h]	61.4	68.4	68.8	66.0	63.7	63.5	62.0
Avg. Dist. to Rail [m]	10.3	1.4	2.0	2.2	0.9	3.0	8.2
Avg. Stride Freq. [Hz]	2.2	2.4	2.4	2.3	2.3	2.3	2.3
Avg. Stride Length [m]	5.4	7.8	7.9	7.8	7.6	7.4	7.3



- [] Ranking at each section and finish
- .-.- No data available at this section
- NA No data available



Horse/Jockey Name	Mishani Maverick
Final Rank	7
Fastest Section Time (Section)	0:07.62 (Overall)
Top Speed [km/h] (Section)	69.5 (1200m)
Race State	Finished

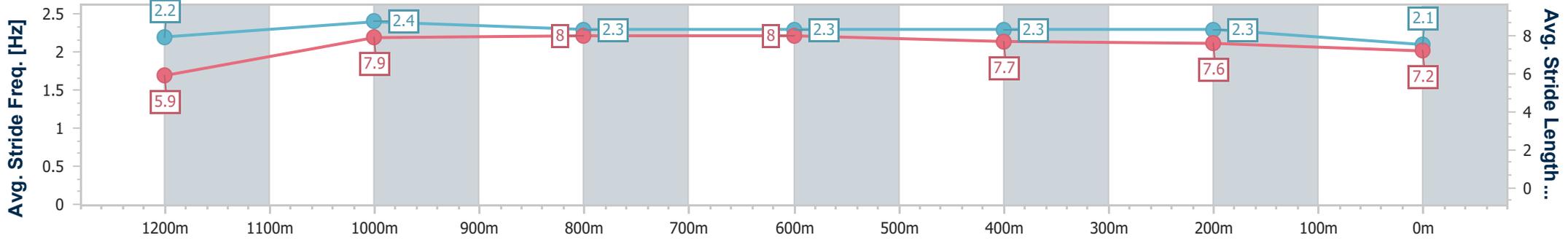
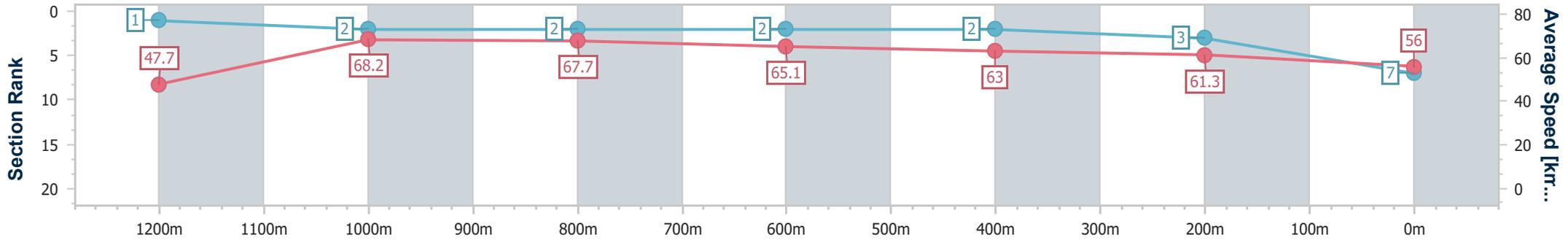


Mackay QLD Professional
 Race 7: WHITSUNDAY WEALTH QTIS BENCHMARK 60
 Handicap - 1300m
 19 October 2023 - 15:58



Track Rating: Good 3, Weather: Overcast, Rail Position: True

Section	Overall	1200m	1000m	800m	600m	400m	200m
Section Times	1:16.43 [7] (0:07.62)	1:08.81 [1] (0:10.66)	0:58.15 [2] (0:10.85)	0:47.30 [2] (0:11.20)	0:36.10 [2] (0:11.52)	0:24.58 [2] (0:11.72)	0:12.86 [3] (0:12.86)
Average Speed [km/h]	47.7	68.2	67.7	65.1	63.0	61.3	56.0
Top Speed [km/h]	64.8	69.5	69.5	67.4	63.8	62.5	59.8
Avg. Dist. to Rail [m]	14.1	7.2	6.2	4.4	1.1	1.2	1.4
Avg. Stride Freq. [Hz]	2.2	2.4	2.3	2.3	2.3	2.3	2.1
Avg. Stride Length [m]	5.9	7.9	8.0	8.0	7.7	7.6	7.2



- [] Ranking at each section and finish
- .-.- No data available at this section
- NA No data available



Horse/Jockey Name	Brazen Breccia
Final Rank	8
Fastest Section Time (Section)	0:07.77 (Overall)
Top Speed [km/h] (Section)	69.5 (1200m)
Race State	Finished

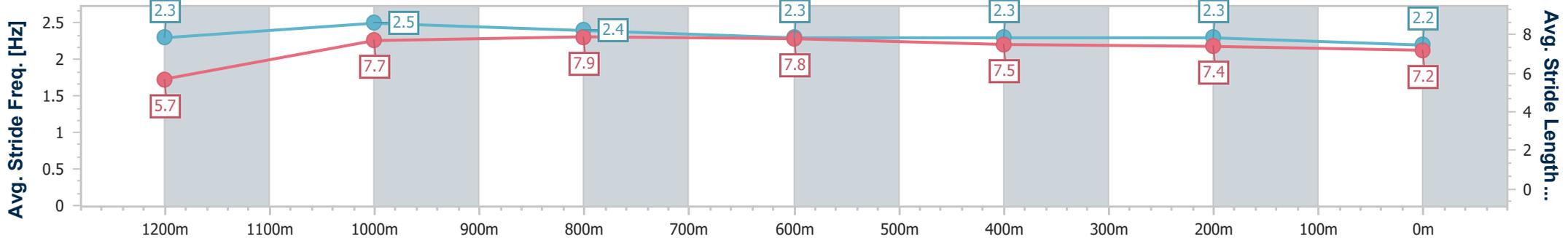
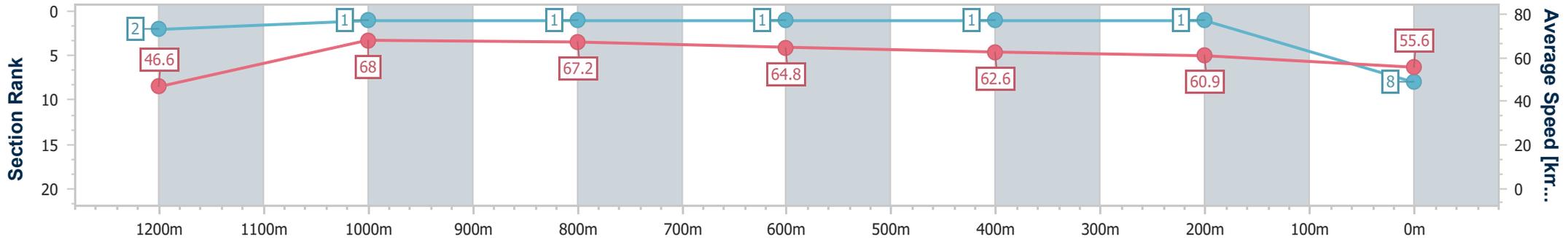


Mackay QLD Professional
 Race 7: WHITSUNDAY WEALTH QTIS BENCHMARK 60
 Handicap - 1300m
 19 October 2023 - 15:58



Track Rating: Good 3, Weather: Overcast, Rail Position: True

Section	Overall	1200m	1000m	800m	600m	400m	200m
Section Times	1:16.46 [8] (0:07.77)	1:08.69 [2] (0:10.50)	0:58.19 [1] (0:10.75)	0:47.44 [1] (0:11.14)	0:36.30 [1] (0:11.54)	0:24.76 [1] (0:11.81)	0:12.95 [1] (0:12.95)
Average Speed [km/h]	46.6	68.0	67.2	64.8	62.6	60.9	55.6
Top Speed [km/h]	65.5	69.5	68.6	66.1	64.1	62.1	59.4
Avg. Dist. to Rail [m]	10.6	3.4	1.2	0.8	0.4	1.5	1.2
Avg. Stride Freq. [Hz]	2.3	2.5	2.4	2.3	2.3	2.3	2.2
Avg. Stride Length [m]	5.7	7.7	7.9	7.8	7.5	7.4	7.2



- [] Ranking at each section and finish
- .-.- No data available at this section
- NA No data available



Horse/Jockey Name	Microwave Jenny
Final Rank	9
Fastest Section Time (Section)	0:07.83 (Overall)
Top Speed [km/h] (Section)	67.9 (1000m)
Race State	Finished

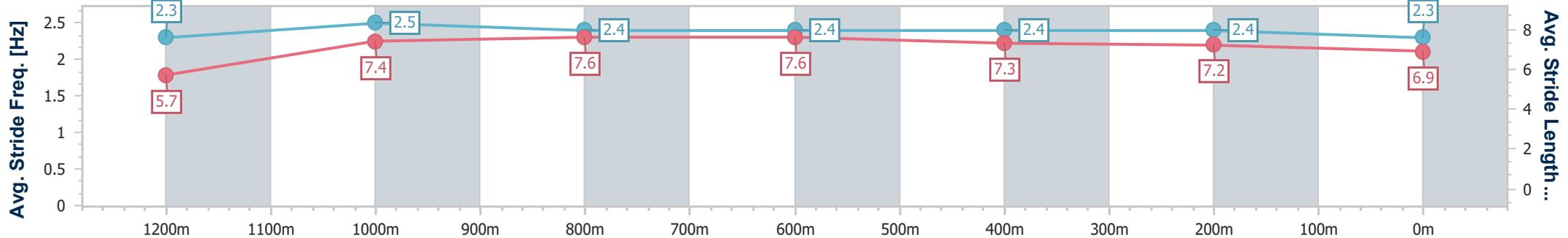
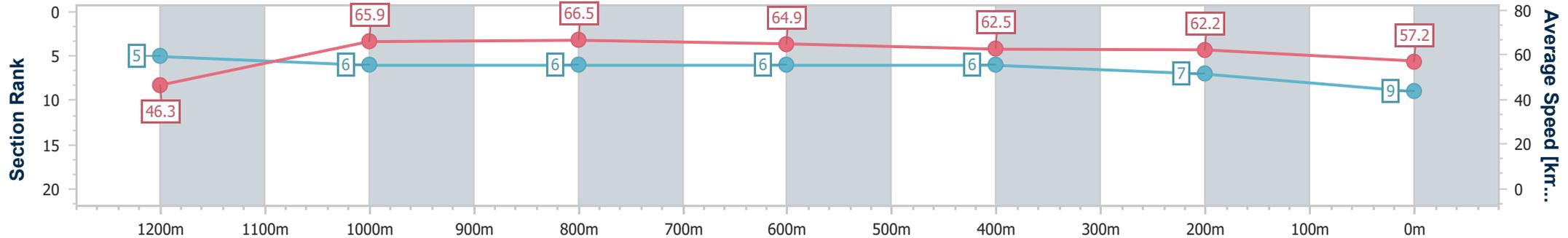


Mackay QLD Professional
 Race 7: WHITSUNDAY WEALTH QTIS BENCHMARK 60
 Handicap - 1300m
 19 October 2023 - 15:58



Track Rating: Good 3, Weather: Overcast, Rail Position: True

Section	Overall	1200m	1000m	800m	600m	400m	200m
Section Times	1:16.49 [9] (0:07.83)	1:08.66 [5] (0:10.96)	0:57.70 [6] (0:10.86)	0:46.84 [6] (0:11.14)	0:35.70 [6] (0:11.53)	0:24.17 [6] (0:11.60)	0:12.57 [7] (0:12.57)
Average Speed [km/h]	46.3	65.9	66.5	64.9	62.5	62.2	57.2
Top Speed [km/h]	61.7	67.8	67.9	65.1	63.5	63.0	61.4
Avg. Dist. to Rail [m]	5.7	1.7	1.3	0.8	0.5	1.8	2.4
Avg. Stride Freq. [Hz]	2.3	2.5	2.4	2.4	2.4	2.4	2.3
Avg. Stride Length [m]	5.7	7.4	7.6	7.6	7.3	7.2	6.9



- [] Ranking at each section and finish
- .-.- No data available at this section
- NA No data available



Horse/Jockey Name	Capital Girl
Final Rank	10
Fastest Section Time (Section)	0:07.91 (Overall)
Top Speed [km/h] (Section)	68.5 (1200m)
Race State	Finished

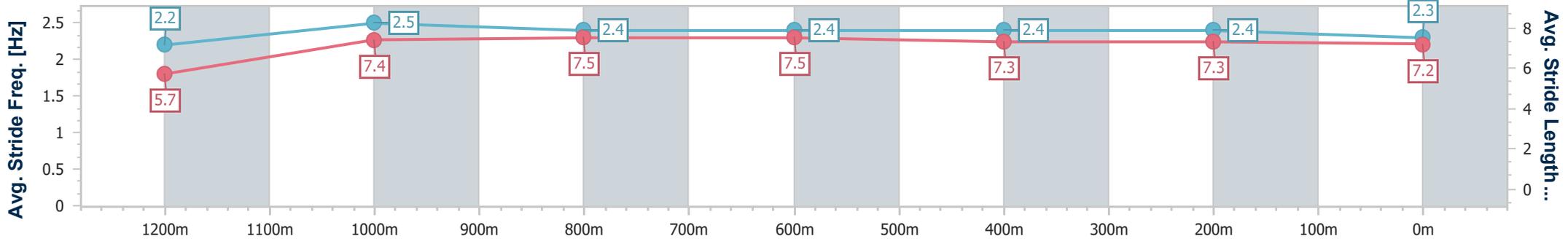
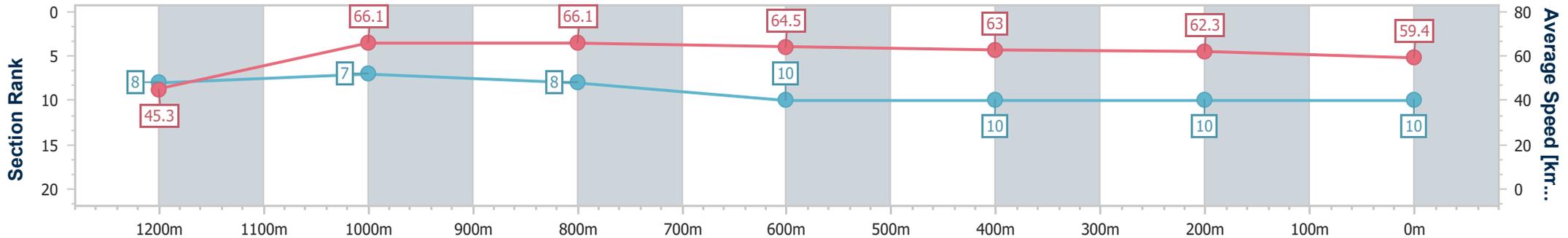


Mackay QLD Professional
 Race 7: WHITSUNDAY WEALTH QTIS BENCHMARK 60
 Handicap - 1300m
 19 October 2023 - 15:58



Track Rating: Good 3, Weather: Overcast, Rail Position: True

Section	Overall	1200m	1000m	800m	600m	400m	200m
Section Times	1:16.52 [10] (0:07.91)	1:08.61 [8] (0:10.96)	0:57.65 [7] (0:11.03)	0:46.62 [8] (0:11.29)	0:35.33 [10] (0:11.61)	0:23.72 [10] (0:11.58)	0:12.14 [10] (0:12.14)
Average Speed [km/h]	45.3	66.1	66.1	64.5	63.0	62.3	59.4
Top Speed [km/h]	62.0	68.5	67.1	65.6	64.2	63.0	61.8
Avg. Dist. to Rail [m]	8.3	3.7	3.1	3.0	2.1	3.1	4.0
Avg. Stride Freq. [Hz]	2.2	2.5	2.4	2.4	2.4	2.4	2.3
Avg. Stride Length [m]	5.7	7.4	7.5	7.5	7.3	7.3	7.2



- [] Ranking at each section and finish
- .-.- No data available at this section
- NA No data available



Horse/Jockey Name	Our Heart Throb
Final Rank	11
Fastest Section Time (Section)	0:08.16 (Overall)
Top Speed [km/h] (Section)	66.6 (1000m)
Race State	Finished

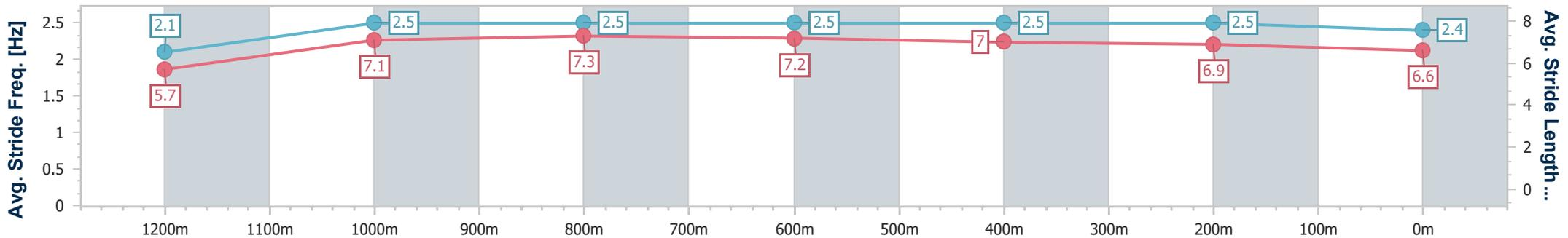
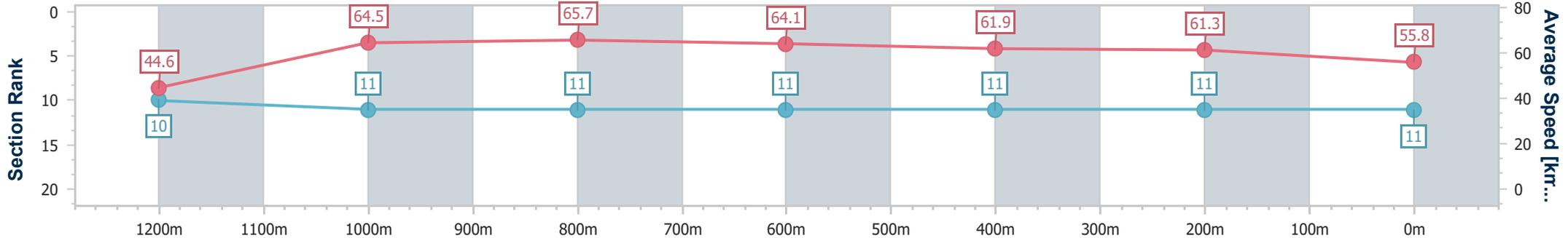


Mackay QLD Professional
 Race 7: WHITSUNDAY WEALTH QTIS BENCHMARK 60
 Handicap - 1300m
 19 October 2023 - 15:58



Track Rating: Good 3, Weather: Overcast, Rail Position: True

Section	Overall	1200m	1000m	800m	600m	400m	200m
Section Times	1:17.38 [11] (0:08.16)	1:09.22 [10] (0:11.21)	0:58.01 [11] (0:11.03)	0:46.98 [11] (0:11.22)	0:35.76 [11] (0:11.28)	0:24.48 [11] (0:11.63)	0:12.85 [11] (0:12.85)
Average Speed [km/h]	44.6	64.5	65.7	64.1	61.9	61.3	55.8
Top Speed [km/h]	60.5	66.1	66.6	65.1	63.4	62.3	61.4
Avg. Dist. to Rail [m]	13.7	3.2	2.1	1.0	4.1	2.2	1.4
Avg. Stride Freq. [Hz]	2.1	2.5	2.5	2.5	2.5	2.5	2.4
Avg. Stride Length [m]	5.7	7.1	7.3	7.2	7.0	6.9	6.6



- [] Ranking at each section and finish
- .-.- No data available at this section
- NA No data available