



Track Rating: Soft 5, Weather: Fine, Rail Position: True

Section Field		5				Overall 2:07.88 (0:08.36)	2000m 1:59.52 (0:11.24)	1800m 1:48.28 (0:11.84)	1600m 1:36.44 (0:11.84)	1400m 1:24.60 (0:11.61)	1200m 1:12.99 (0:11.73)	1000m 1:01.26 (0:11.91)	Last 600m 0:37.07	
Rank	TAI	3 Horse/Jockey	Barrier	Top Speed [km/h]	Fastest Section									Distance Travelled [m]
1	3	SAYL	18	62.7	0:08.57	2:07.88 [1]	1:59.31 [6]	1:47.56 [9]	1:35.38 [10]	1:23.43 [10]	1:11.89 [10]	1:00.09 [10]	0:36.52	
		Shannon Apthorpe		1400m	Overall	(0:08.57)	(0:11.75)	(0:12.18)	(0:11.95)	(0:11.54)	(0:11.80)	(0:11.74)		
2	9	DON ARCANGELO	17	64.3	0:08.80	2:07.98 [2]	1:59.18 [10]	1:47.15 [13]	1:35.01 [13]	1:23.01 [13]	1:11.57 [13]	0:59.89 [14]	0:36.59	+2
		Nathan Thomas		1400m	Overall	(0:08.80)	(0:12.03)	(0:12.14)	(0:12.00)	(0:11.44)	(0:11.68)	(0:11.64)		
3	2	THE DRILLER	8	63.9	0:08.82	2:08.15 [3]	1:59.33 [12]	1:47.59 [12]	1:35.55 [12]	1:23.51 [11]	1:11.91 [12]	1:00.18 [13]	0:36.59	-2
		Adam Sewell		2000m	Overall	(0:08.82)	(0:11.74)	(0:12.04)	(0:12.04)	(0:11.60)	(0:11.73)	(0:11.77)		
4	10	RED LIGHT ROXANNE	19	63.7	0:08.73	2:08.34 [4]	1:59.61 [9]	1:48.14 [8]	1:36.05 [9]	1:24.30 [9]	1:12.71 [8]	1:00.89 [9]	0:37.12	-3
		Matthew Cartwright		1800m	Overall	(0:08.73)	(0:11.47)	(0:12.09)	(0:11.75)	(0:11.59)	(0:11.82)	(0:11.77)		
5	1	FLASH AAH	9	63.4	0:08.39	2:08.34 [5]	1:59.95 [3]	1:48.32 [6]	1:36.27 [7]	1:24.47 [7]	1:12.88 [7]	1:00.99 [7]	0:37.21	-6
		Ryan Wiggins		2000m	Overall	(0:08.39)	(0:11.63)	(0:12.05)	(0:11.80)	(0:11.59)	(0:11.89)	(0:11.80)		
6	11	STAR STATUS	16	65.2	0:09.09	2:08.38 [6]	1:59.29 [14]	1:47.24 [14]	1:35.10 [14]	1:23.09 [14]	1:11.79 [14]	1:00.43 [12]	0:37.28	-2
		Jason Taylor		1400m	Overall	(0:09.09)	(0:12.05)	(0:12.14)	(0:12.01)	(0:11.30)	(0:11.36)	(0:11.57)		
7	4	SIREN ROCK	3	66.2	0:08.81	2:08.40 [7]	1:59.59 [11]	1:48.42 [5]	1:36.81 [4]	1:25.10 [2]	1:13.51 [1]	1:01.77 [2]	0:37.52	-29
		Lacey Morrison		2000m	Overall	(0:08.81)	(0:11.17)	(0:11.61)	(0:11.71)	(0:11.59)	(0:11.74)	(0:12.01)		
8	5	NIGHT OF POWER	7	65.0	0:08.97	2:08.81 [8]	1:59.84 [13]	1:48.41 [10]	1:36.62 [8]	1:24.77 [8]	1:13.11 [9]	1:01.44 [8]	0:37.72	-10
		Scott Sheargold		2000m	Overall	(0:08.97)	(0:11.43)	(0:11.79)	(0:11.85)	(0:11.66)	(0:11.67)	(0:11.80)		
9	7	ARMOUR FORCE	5	65.3	0:08.61	2:08.86 [9]	2:00.25 [7]	1:48.82 [7]	1:36.83 [6]	1:25.01 [6]	1:13.43 [6]	1:01.65 [6]	0:37.66	-15
		Chris Whiteley		2000m	Overall	(0:08.61)	(0:11.43)	(0:11.99)	(0:11.82)	(0:11.58)	(0:11.78)	(0:11.91)		
10	13	OLYMPIC CLASS	12	64.5	0:08.42	2:08.98 [10]	2:00.56 [4]	1:49.14 [4]	1:37.29 [5]	1:25.57 [4]	1:13.86 [5]	1:02.13 [5]	0:37.89	-9
		Georgina Cartwright		2000m	Overall	(0:08.42)	(0:11.42)	(0:11.85)	(0:11.72)	(0:11.71)	(0:11.73)	(0:11.99)		

Scratched: Ready By Design (#19), Cocobrew Express (#17), American Saint (#6), Portnoy (#16), Motamayiz (#18), Forgiato (#20)

Report Created: Sat 9 September 2023 16:31 GMT (Note: Timing is based on position data)

- [] Ranking at each section and finish
- -:--.-- No data available at this section
- NA No data available

- SCN Saddle cloth number
- **DNF** Did not finish
- **DNT** Did not track



Page 1/18





Track Rating: Soft 5, Weather: Fine, Rail Position: True

Sectio Field						Overall 2:07.88 (0:08.36)	2000m 1:59.52 (0:11.24)	1800m 1:48.28 (0:11.84)	1600m 1:36.44 (0:11.84)	1400m 1:24.60 (0:11.61)	1200m 1:12.99 (0:11.73)	1000m 1:01.26 (0:11.91)	Last 600m 0:37.07	
Rank	TAB	Horse/Jockey	Barrier	Top Speed [km/h]	Fastest Section									Distance Travelled [m]
11	14	FORTIFIED	4	64.3	0:08.72	2:09.18 [11]	2:00.46 [8]	1:48.75 [11]	1:36.63 [11]	1:24.50 [12]	1:13.06 [11]	1:01.31 [11]	0:37.62	-13
		Tahlia Fenlon		2000m	Overall	(0:08.72)	(0:11.71)	(0:12.12)	(0:12.13)	(0:11.44)	(0:11.75)	(0:11.78)		
12	8	OLYMPIC KORCHNOI	20	66.8	0:08.48	2:09.70 [12]	2:01.22 [5]	1:50.09 [2]	1:38.26 [1]	1:26.37 [3]	1:14.61 [4]	1:02.87 [4]	0:38.77	-5
		Masayuki Abe		2000m	Overall	(0:08.48)	(0:11.13)	(0:11.83)	(0:11.89)	(0:11.76)	(0:11.74)	(0:11.93)		
13	15	PLAY ME NOW	10	65.3	0:08.38	2:09.84 [13]	2:01.46 [2]	1:50.17 [3]	1:38.26 [3]	1:26.39 [5]	1:14.78 [3]	1:03.09 [3]	0:38.99	-24
		Adrian Layt		2000m	Overall	(0:08.38)	(0:11.29)	(0:11.91)	(0:11.87)	(0:11.61)	(0:11.69)	(0:11.90)		
14	12	TUTELAGE	11	65.3	0:08.36	2:11.16 [14]	2:02.80 [1]	1:51.56 [1]	1:39.65 [2]	1:27.88 [1]	1:16.22 [2]	1:04.54 [1]	0:40.35	-14
		Jackson Murphy		1800m	Overall	(0:08.36)	(0:11.24)	(0:11.91)	(0:11.77)	(0:11.66)	(0:11.68)	(0:11.91)		

Scratched: Ready By Design (#19), Cocobrew Express (#17), American Saint (#6), Portnoy (#16), Motamayiz (#18), Forgiato (#20)

Report Created: Sat 9 September 2023 16:31 GMT (Note: Timing is based on position data)

- [] Ranking at each section and finish
- -:--- No data available at this section

NA No data available

SCN Saddle cloth number DNF Did not finish

DNT Did not track







Track Rating: Soft 5, Weather: Fine, Rail Position: True

Section Field		5				800m 0:49.35 (0:12.28)	600m 0:37.07 (0:12.25)	400m 0:24.82 (0:12.40)	200m 0:12.42 (0:12.42)		Last 600m 0:37.07	
Rank	TAE	B Horse/Jockey	Barrier	Top Speed [km/h]	Fastest Section					Margin		Distance Travelled [m]
1	3	SAYL	18	62.7	0:08.57	0:48.35 [11]	0:36.52 [11]	0:24.53 [8]	0:12.40 [3]	2:07.88	0:36.52	
		Shannon Apthorpe		1400m	Overall	(0:11.83)	(0:11.99)	(0:12.13)	(0:12.40)			
2	9	DON ARCANGELO	17	64.3	0:08.80	0:48.25 [13]	0:36.59 [12]	0:24.55 [9]	0:12.28 [5]	0.5L	0:36.59	+2
		Nathan Thomas		1400m	Overall	(0:11.66)	(0:12.04)	(0:12.27)	(0:12.28)			
3	2	THE DRILLER	8	63.9	0:08.82	0:48.41 [14]	0:36.59 [14]	0:24.55 [13]	0:12.38 [7]	1.3L	0:36.59	-2
		Adam Sewell		2000m	Overall	(0:11.82)	(0:12.04)	(0:12.17)	(0:12.38)			
4	10	RED LIGHT ROXANNE	19	63.7	0:08.73	0:49.12 [9]	0:37.12 [10]	0:25.02 [7]	0:12.62 [6]	2.3L	0:37.12	-3
		Matthew Cartwright		1800m	Overall	(0:12.00)	(0:12.10)	(0:12.40)	(0:12.62)			
5	1	FLASH AAH	9	63.4	0:08.39	0:49.19 [7]	0:37.21 [8]	0:25.22 [4]	0:12.88 [2]	2.4L	0:37.21	-6
		Ryan Wiggins		2000m	Overall	(0:11.98)	(0:11.99)	(0:12.34)	(0:12.88)			
6	11	STAR STATUS	16	65.2	0:09.09	0:48.86 [10]	0:37.28 [7]	0:25.28 [3]	0:12.92 [1]	2.6L	0:37.28	-2
		Jason Taylor		1400m	Overall	(0:11.58)	(0:12.00)	(0:12.36)	(0:12.92)			
7	4	SIREN ROCK	3	66.2	0:08.81	0:49.76 [2]	0:37.52 [3]	0:25.34 [1]	0:12.91 [4]	2.7L	0:37.52	-29
		Lacey Morrison		2000m	Overall	(0:12.24)	(0:12.18)	(0:12.43)	(0:12.91)			
8	5	NIGHT OF POWER	7	65.0	0:08.97	0:49.64 [8]	0:37.72 [5]	0:25.34 [11]	0:13.00 [9]	5L	0:37.72	-10
		Scott Sheargold		2000m	Overall	(0:11.92)	(0:12.38)	(0:12.34)	(0:13.00)			
9	7	ARMOUR FORCE	5	65.3	0:08.61	0:49.74 [6]	0:37.66 [9]	0:25.31 [12]	0:12.84 [12]	5.2L	0:37.66	-15
		Chris Whiteley		2000m	Overall	(0:12.08)	(0:12.35)	(0:12.47)	(0:12.84)			
10	13	OLYMPIC CLASS	12	64.5	0:08.42	0:50.14 [5]	0:37.89 [6]	0:25.55 [10]	0:13.19 [8]	5.7L	0:37.89	-9
		Georgina Cartwright		2000m	Overall	(0:12.25)	(0:12.34)	(0:12.36)	(0:13.19)			

Scratched: Ready By Design (#19), Cocobrew Express (#17), American Saint (#6), Portnoy (#16), Motamayiz (#18), Forgiato (#20)

Report Created: Sat 9 September 2023 16:31 GMT (Note: Timing is based on position data)

- [] Ranking at each section and finish
- -:--- No data available at this section
- NA No data available

- SCN Saddle cloth number
- **DNF** Did not finish
- DNT Did not track



Page 3/18





Track Rating: Soft 5, Weather: Fine, Rail Position: True

Sectio Field 1						800m 0:49.35 (0:12.28)	600m 0:37.07 (0:12.25)	400m 0:24.82 (0:12.40)	200m 0:12.42 (0:12.42)		Last 600m 0:37.07	
Rank	TAB	Horse/Jockey	Barrier	Top Speed [km/h]	Fastest Section					Margin		Distance Travelled [m]
11	14	FORTIFIED	4	64.3	0:08.72	0:49.53 [12]	0:37.62 [13]	0:25.29 [14]	0:12.87 [13]	6.7L	0:37.62	-13
		Tahlia Fenlon		2000m	Overall	(0:11.91)	(0:12.33)	(0:12.42)	(0:12.87)			
12	8	OLYMPIC KORCHNOI	20	66.8	0:08.48	0:50.94 [4]	0:38.77 [4]	0:26.47 [5]	0:13.76 [11]	9.7L	0:38.77	-5
		Masayuki Abe		2000m	Overall	(0:12.17)	(0:12.30)	(0:12.71)	(0:13.76)			
13	15	PLAY ME NOW	10	65.3	0:08.38	0:51.19 [3]	0:38.99 [2]	0:26.77 [2]	0:13.95 [10]	10.5L	0:38.99	-24
		Adrian Layt		2000m	Overall	(0:12.20)	(0:12.22)	(0:12.82)	(0:13.95)			
14	12	TUTELAGE	11	65.3	0:08.36	0:52.63 [1]	0:40.35 [1]	0:27.85 [6]	0:14.68 [14]	18.3L	0:40.35	-14
		Jackson Murphy		1800m	Overall	(0:12.28)	(0:12.50)	(0:13.17)	(0:14.68)			

Scratched: Ready By Design (#19), Cocobrew Express (#17), American Saint (#6), Portnoy (#16), Motamayiz (#18), Forgiato (#20)

Report Created: Sat 9 September 2023 16:31 GMT (Note: Timing is based on position data)

- [] Ranking at each section and finish
- -:--- No data available at this section

NA No data available

SCN Saddle cloth number DNF Did not finish

DNT Did not track



Horse/Jockey Name	Sayl
Final Rank	1
Fastest Section Time (Section)	0:08.57 (Overall)
()	62.7 (1400m)
Race State	Finished





09 September 2023 - 16:03 Track Rating: Soft 5, Weather: Fine, Rail Position: True

Section	Overall	2000m	1800m	1600m	1400m	1200m	1000m	800m	600m	400m	200m		
Section Times	2:07.88 [1] (0:08.57)	1:59.31 [6] (0:11.75)	1:47.56 [9] (0:12.18)	1:35.38 [10] (0:11.95)	1:23.43 [10] (0:11.54)	1:11.89 [10] (0:11.80)	1:00.09 [10] (0:11.74)	0:48.35 [11] (0:11.83)	0:36.52 [11] (0:11.99)	0:24.53 [8] (0:12.13)	0:12.40 [3] (0:12.40)		
Average Speed [km/h]	42.0	61.3	60.8	60.4	62.2	60.8	61.1	60.9	61.3	60.5	58.1		
Top Speed [km/h]	57.2	62.4	62.6	62.0	62.7	62.3	62.3	62.0	62.4	62.2	60.5		
Avg. Dist. to Rail [m]	11.2	5.4	3.6	1.3	1.1	0.7	0.9	2.0	3.2	7.4	7.8		
Avg. Stride Freq. [Hz]	2.2	2.4	2.4	2.3	2.3	2.2	2.3	2.3	2.3	2.3	2.3		
Avg. Stride Length [m]	5.4	7.1	7.2	7.3	7.4	7.2	7.1	7.2	7.2	7.2	7.0		
0	61.3			60.4	62.2	60.8		60	 	61.3	3	58.1	Average Speed [kr
2100m 2.5 2.2 2 3 5.4 5.4 5.4	1800m	2.4	1500m	7.3	1200m 2.3 7.4	2.2	900m	2.3	2.3 7.2	300m	7.2	0m	Avg. Stride Length 4 2 2 0

RACING

Avg. Sti 0.5 0 2100m 1800m 1500m 1200m 900m 600m 300m 0m

Report Created: Sat 9 September 2023 16:31 GMT+10

Ranking at each section and finish []

No data available at this section -0----

No data available NA

TRIPLESDATA data processed by

Page 5/18

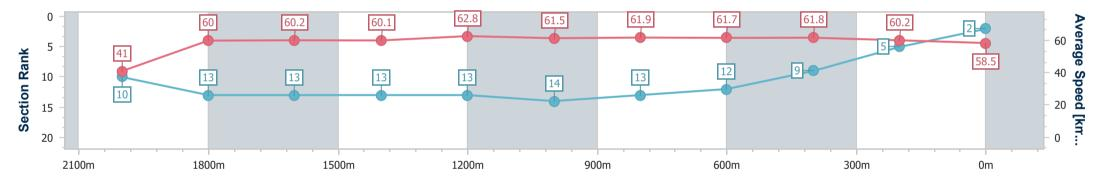
Horse/Jockey Name	Don Arcangelo
Final Rank	2
Fastest Section Time (Section)	0:08.80 (Overall)
Top Speed [km/h] (Section)	64.3 (1400m)
Race State	Finished

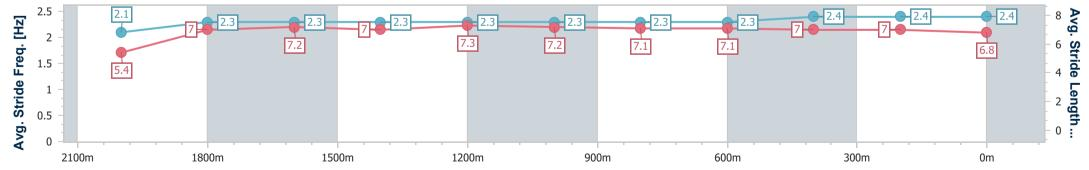




09 September 2023 - 16:03 Track Rating: Soft 5, Weather: Fine, Rail Position: True

Section	Overall	2000m	1800m	1600m	1400m	1200m	1000m	800m	600m	400m	200m	
Section Times	2:07.98 [2] (0:08.80)	1:59.18 [10] (0:12.03)	1:47.15 [13] (0:12.14)	1:35.01 [13] (0:12.00)	1:23.01 [13] (0:11.44)	1:11.57 [13] (0:11.68)	0:59.89 [14] (0:11.64)	0:48.25 [13] (0:11.66)	0:36.59 [12] (0:12.04)	0:24.55 [9] (0:12.27)	0:12.28 [5] (0:12.28)	
Average Speed [km/h]	41.0	60.0	60.2	60.1	62.8	61.5	61.9	61.7	61.8	60.2	58.5	
Top Speed [km/h]	58.1	62.3	62.3	61.3	64.3	62.7	63.1	62.6	62.8	60.8	60.7	
Avg. Dist. to Rail [m]	9.6	3.4	2.3	0.5	1.1	0.5	0.8	3.1	5.1	9.8	11.3	
Avg. Stride Freq. [Hz]	2.1	2.3	2.3	2.3	2.3	2.3	2.3	2.3	2.4	2.4	2.4	
Avg. Stride Length [m]	5.4	7.0	7.2	7.0	7.3	7.2	7.1	7.1	7.0	7.0	6.8	





Report Created: Sat 9 September 2023 16:31 GMT+10

[] Ranking at each section and finish

-:--- No data available at this section

NA No data available



Page 6/18

Horse/Jockey Name	The Driller
Final Rank	3
Fastest Section Time (Section)	0:08.82 (Overall)
Top Speed [km/h] (Section)	63.9 (2000m)
Race State	Finished





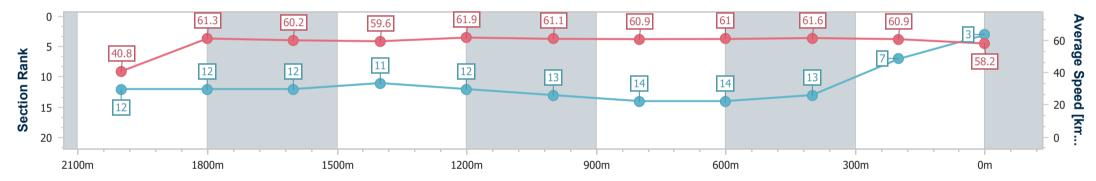
Page 7/18

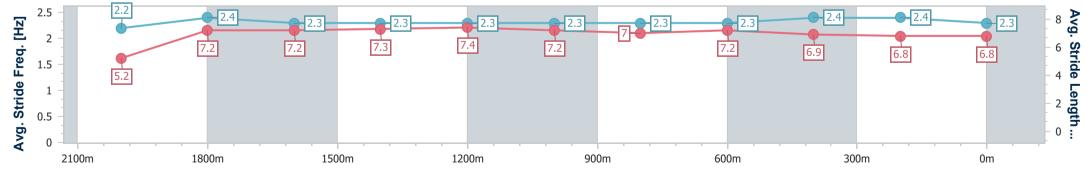
TRIPLESDATA

09 September 2023 - 16:03 Track Rating: Soft 5, Weather: Fine, Rail Position: True

data processed by

Section	Overall	2000m	1800m	1600m	1400m	1200m	1000m	800m	600m	400m	200m	
Section Times	2:08.15 [3] (0:08.82)	1:59.33 [12] (0:11.74)	1:47.59 [12] (0:12.04)	1:35.55 [12] (0:12.04)	1:23.51 [11] (0:11.60)	1:11.91 [12] (0:11.73)	1:00.18 [13] (0:11.77)	0:48.41 [14] (0:11.82)	0:36.59 [14] (0:12.04)	0:24.55 [13] (0:12.17)	0:12.38 [7] (0:12.38)	
Average Speed [km/h]	40.8	61.3	60.2	59.6	61.9	61.1	60.9	61.0	61.6	60.9	58.2	
Top Speed [km/h]	56.3	63.9	63.3	61.5	63.6	62.3	62.8	61.6	62.0	61.6	60.8	
Avg. Dist. to Rail [m]	4.2	2.0	1.0	0.7	2.0	1.0	1.0	1.6	4.7	11.0	13.2	
Avg. Stride Freq. [Hz]	2.2	2.4	2.3	2.3	2.3	2.3	2.3	2.3	2.4	2.4	2.3	
Avg. Stride Length [m]	5.2	7.2	7.2	7.3	7.4	7.2	7.0	7.2	6.9	6.8	6.8	





Report Created: Sat 9 September 2023 16:31 GMT+10

[] Ranking at each section and finish

No data available at this section -0----

Horse/Jockey Name	Red Light Roxanne
Final Rank	4
Fastest Section Time (Section)	0:08.73 (Overall)
Top Speed [km/h] (Section)	63.7 (1800m)
Race State	Finished



Ladbrokes Cannon Park QLD Professional **Race 6: GREAT NORTHERN BREWING CO CAIRNS AMATEUR** CUP - 2100m



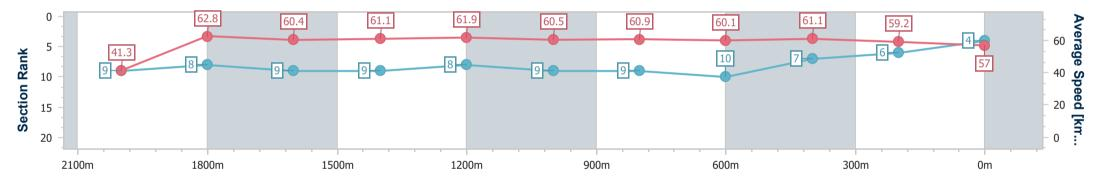
Page 8/18

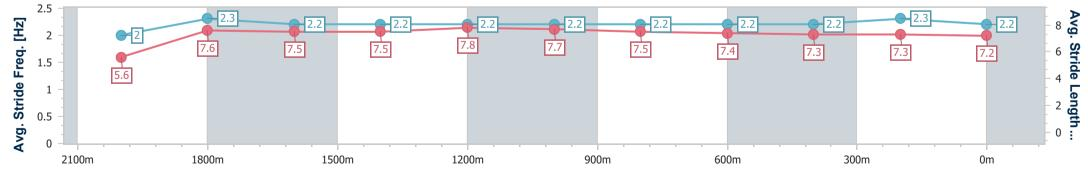
TRIPLESDATA

09 September 2023 - 16:03 Track Rating: Soft 5, Weather: Fine, Rail Position: True

data processed by

Section	Overall	2000m	1800m	1600m	1400m	1200m	1000m	800m	600m	400m	200m	
Section Times	2:08.34 [4] (0:08.73)	1:59.61 [9] (0:11.47)	1:48.14 [8] (0:12.09)	1:36.05 [9] (0:11.75)	1:24.30 [9] (0:11.59)	1:12.71 [8] (0:11.82)	1:00.89 [9] (0:11.77)	0:49.12 [9] (0:12.00)	0:37.12 [10] (0:12.10)	0:25.02 [7] (0:12.40)	0:12.62 [6] (0:12.62)	
Average Speed [km/h]	41.3	62.8	60.4	61.1	61.9	60.5	60.9	60.1	61.1	59.2	57.0	
Top Speed [km/h]	59.8	63.7	63.7	62.2	63.2	62.0	61.9	61.8	62.3	59.9	59.9	
Avg. Dist. to Rail [m]	10.7	4.1	2.1	0.7	2.7	2.0	1.3	2.7	4.1	8.2	10.5	
Avg. Stride Freq. [Hz]	2.0	2.3	2.2	2.2	2.2	2.2	2.2	2.2	2.2	2.3	2.2	
Avg. Stride Length [m]	5.6	7.6	7.5	7.5	7.8	7.7	7.5	7.4	7.3	7.3	7.2	





Report Created: Sat 9 September 2023 16:31 GMT+10

[] Ranking at each section and finish

No data available at this section $\{a_i^*\}_{i=1,\dots,n-1}$



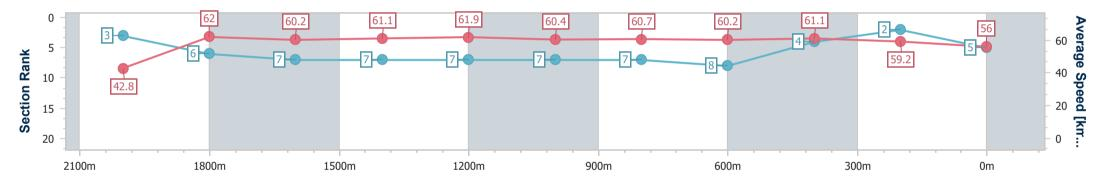
Horse/Jockey Name	Flash Aah
Final Rank	5
Fastest Section Time (Section)	0:08.39 (Overall)
Top Speed [km/h] (Section)	63.4 (2000m)
Race State	Finished

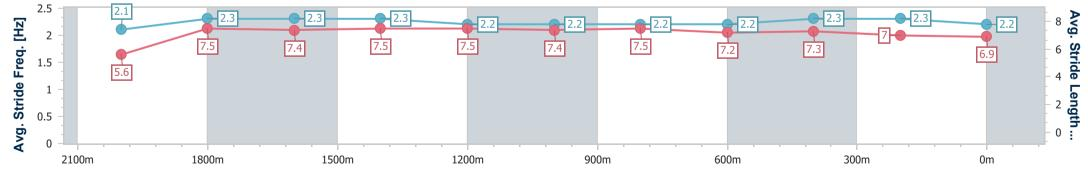




09 September 2023 - 16:03 Track Rating: Soft 5, Weather: Fine, Rail Position: True

Section	Overall	2000m	1800m	1600m	1400m	1200m	1000m	800m	600m	400m	200m	
Section Times	2:08.34 [5] (0:08.39)	1:59.95 [3] (0:11.63)	1:48.32 [6] (0:12.05)	1:36.27 [7] (0:11.80)	1:24.47 [7] (0:11.59)	1:12.88 [7] (0:11.89)	1:00.99 [7] (0:11.80)	0:49.19 [7] (0:11.98)	0:37.21 [8] (0:11.99)	0:25.22 [4] (0:12.34)	0:12.88 [2] (0:12.88)	
Average Speed [km/h]	42.8	62.0	60.2	61.1	61.9	60.4	60.7	60.2	61.1	59.2	56.0	
Top Speed [km/h]	58.4	63.4	62.9	61.8	62.8	62.2	61.4	61.7	62.7	60.2	58.0	
Avg. Dist. to Rail [m]	5.1	3.0	1.4	0.4	1.6	0.9	0.8	2.4	2.8	4.8	5.8	
Avg. Stride Freq. [Hz]	2.1	2.3	2.3	2.3	2.2	2.2	2.2	2.2	2.3	2.3	2.2	
Avg. Stride Length [m]	5.6	7.5	7.4	7.5	7.5	7.4	7.5	7.2	7.3	7.0	6.9	





Report Created: Sat 9 September 2023 16:31 GMT+10

Ranking at each section and finish []

No data available at this section $\{a_i^*\}_{i=1,\dots,n-1}$

No data available NA



Page 9/18

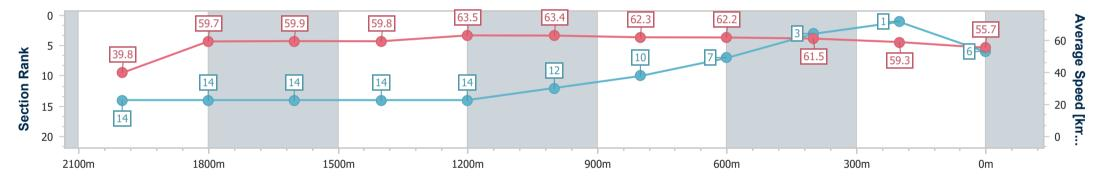
Horse/Jockey Name	Star Status
Final Rank	6
Fastest Section Time (Section)	0:09.09 (Overall)
Top Speed [km/h] (Section)	65.2 (1400m)
Race State	Finished

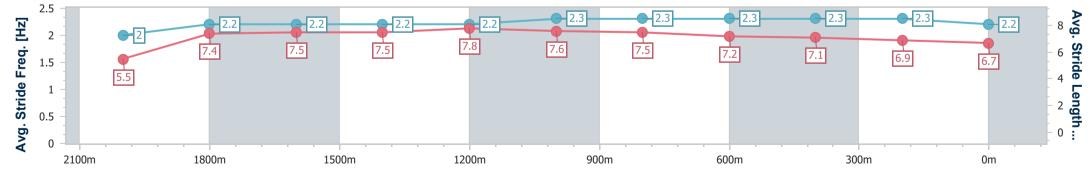




09 September 2023 - 16:03 Track Rating: Soft 5, Weather: Fine, Rail Position: True

Section	Overall	2000m	1800m	1600m	1400m	1200m	1000m	800m	600m	400m	200m	
Section Times	2:08.38 [6] (0:09.09)	1:59.29 [14] (0:12.05)	1:47.24 [14] (0:12.14)	1:35.10 [14] (0:12.01)	1:23.09 [14] (0:11.30)	1:11.79 [14] (0:11.36)	1:00.43 [12] (0:11.57)	0:48.86 [10] (0:11.58)	0:37.28 [7] (0:12.00)	0:25.28 [3] (0:12.36)	0:12.92 [1] (0:12.92)	
Average Speed [km/h]	39.8	59.7	59.9	59.8	63.5	63.4	62.3	62.2	61.5	59.3	55.7	
Top Speed [km/h]	56.5	62.1	61.8	61.4	65.2	64.7	63.9	63.1	63.2	60.4	58.3	
Avg. Dist. to Rail [m]	8.6	3.7	1.7	0.6	1.6	0.5	1.2	3.6	4.0	6.2	7.2	
Avg. Stride Freq. [Hz]	2.0	2.2	2.2	2.2	2.2	2.3	2.3	2.3	2.3	2.3	2.2	
Avg. Stride Length [m]	5.5	7.4	7.5	7.5	7.8	7.6	7.5	7.2	7.1	6.9	6.7	





Report Created: Sat 9 September 2023 16:31 GMT+10

[] Ranking at each section and finish

-:--- No data available at this section

NA No data available



Page 10/18



Horse/Jockey Name	Siren Rock
Final Rank	7
Fastest Section Time (Section)	0:08.81 (Overall)
Top Speed [km/h] (Section)	66.2 (2000m)
Race State	Finished





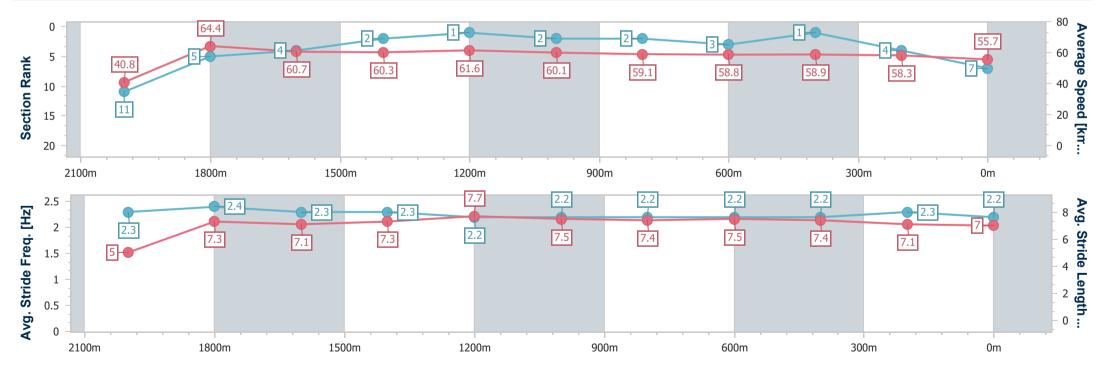
Page 11/18

TRIPLESDATA

09 September 2023 - 16:03 Track Rating: Soft 5, Weather: Fine, Rail Position: True

data processed by

Section	Overall	2000m	1800m	1600m	1400m	1200m	1000m	800m	600m	400m	200m	
Section Times	2:08.40 [7] (0:08.81)	1:59.59 [11] (0:11.17)	1:48.42 [5] (0:11.61)	1:36.81 [4] (0:11.71)	1:25.10 [2] (0:11.59)	1:13.51 [1] (0:11.74)	1:01.77 [2] (0:12.01)	0:49.76 [2] (0:12.24)	0:37.52 [3] (0:12.18)	0:25.34 [1] (0:12.43)	0:12.91 [4] (0:12.91)	
Average Speed [km/h]	40.8	64.4	60.7	60.3	61.6	60.1	59.1	58.8	58.9	58.3	55.7	
Top Speed [km/h]	57.7	66.2	64.1	61.5	62.7	61.2	60.2	59.5	60.2	59.4	59.1	
Avg. Dist. to Rail [m]	5.1	1.5	2.3	6.6	6.0	6.2	2.0	0.6	1.0	1.9	1.1	
Avg. Stride Freq. [Hz]	2.3	2.4	2.3	2.3	2.2	2.2	2.2	2.2	2.2	2.3	2.2	
Avg. Stride Length [m]	5.0	7.3	7.1	7.3	7.7	7.5	7.4	7.5	7.4	7.1	7.0	



Report Created: Sat 9 September 2023 16:31 GMT+10

Ranking at each section and finish []

No data available at this section -0----

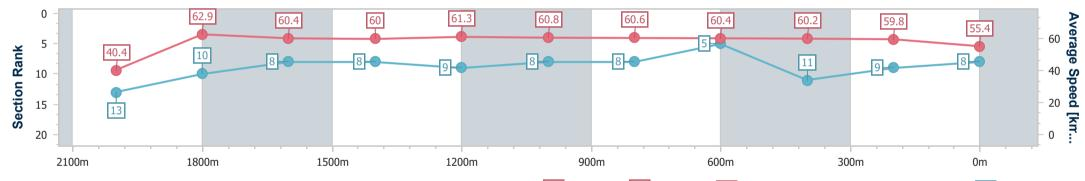
Horse/Jockey Name	Night Of Power
Final Rank	8
Fastest Section Time (Section)	0:08.97 (Overall)
Top Speed [km/h] (Section)	65.0 (2000m)
Race State	Finished

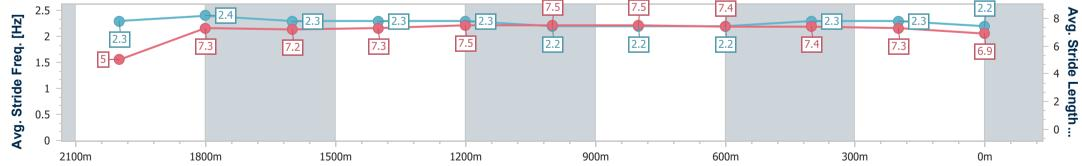




09 September 2023 - 16:03 Track Rating: Soft 5, Weather: Fine, Rail Position: True

Section	Overall	2000m	1800m	1600m	1400m	1200m	1000m	800m	600m	400m	200m	
Section Times	2:08.81 [8] (0:08.97)	1:59.84 [13] (0:11.43)	1:48.41 [10] (0:11.79)	1:36.62 [8] (0:11.85)	1:24.77 [8] (0:11.66)	1:13.11 [9] (0:11.67)	1:01.44 [8] (0:11.80)	0:49.64 [8] (0:11.92)	0:37.72 [5] (0:12.38)	0:25.34 [11] (0:12.34)	0:13.00 [9] (0:13.00)	
Average Speed [km/h]	40.4	62.9	60.4	60.0	61.3	60.8	60.6	60.4	60.2	59.8	55.4	
Top Speed [km/h]	59.2	65.0	62.5	63.1	62.8	62.3	61.5	61.6	61.9	61.7	58.7	
Avg. Dist. to Rail [m]	4.1	1.1	1.3	3.8	4.6	4.3	1.6	2.5	5.0	8.6	7.5	
Avg. Stride Freq. [Hz]	2.3	2.4	2.3	2.3	2.3	2.2	2.2	2.2	2.3	2.3	2.2	
Avg. Stride Length [m]	5.0	7.3	7.2	7.3	7.5	7.5	7.5	7.4	7.4	7.3	6.9	





Report Created: Sat 9 September 2023 16:31 GMT+10

[] Ranking at each section and finish

-:--- No data available at this section

NA No data available



Page 12/18

7	

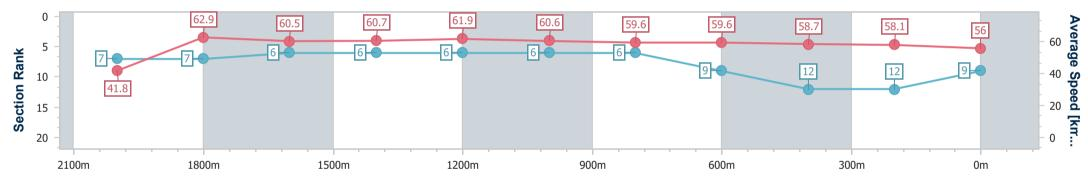
Horse/Jockey Name	Armour Force
Final Rank	9
Fastest Section Time (Section)	0:08.61 (Overall)
Top Speed [km/h] (Section)	65.3 (2000m)
Race State	Finished

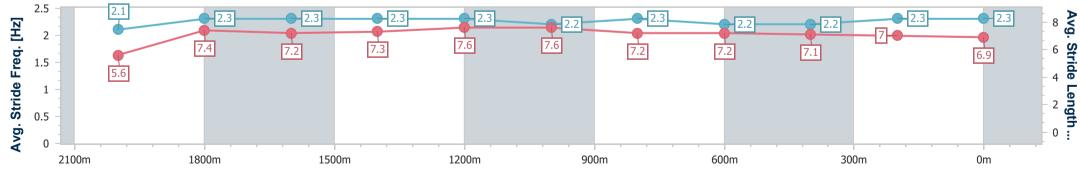




09 September 2023 - 16:03 Track Rating: Soft 5, Weather: Fine, Rail Position: True

Section	Overall	2000m	1800m	1600m	1400m	1200m	1000m	800m	600m	400m	200m	
Section Times	2:08.86 [9] (0:08.61)	2:00.25 [7] (0:11.43)	1:48.82 [7] (0:11.99)	1:36.83 [6] (0:11.82)	1:25.01 [6] (0:11.58)	1:13.43 [6] (0:11.78)	1:01.65 [6] (0:11.91)	0:49.74 [6] (0:12.08)	0:37.66 [9] (0:12.35)	0:25.31 [12] (0:12.47)	0:12.84 [12] (0:12.84)	
Average Speed [km/h]	41.8	62.9	60.5	60.7	61.9	60.6	59.6	59.6	58.7	58.1	56.0	
Top Speed [km/h]	56.4	65.3	64.0	62.4	63.5	62.0	60.5	60.5	59.9	61.3	57.1	
Avg. Dist. to Rail [m]	3.7	2.6	1.3	1.2	3.3	2.4	2.0	0.6	0.9	2.7	4.3	
Avg. Stride Freq. [Hz]	2.1	2.3	2.3	2.3	2.3	2.2	2.3	2.2	2.2	2.3	2.3	
Avg. Stride Length [m]	5.6	7.4	7.2	7.3	7.6	7.6	7.2	7.2	7.1	7.0	6.9	





Report Created: Sat 9 September 2023 16:31 GMT+10

[] Ranking at each section and finish

-:--- No data available at this section

NA No data available



Page 13/18



Horse/Jockey Name	Olympic Class
Final Rank	10
Fastest Section Time (Section)	0:08.42 (Overall)
Top Speed [km/h] (Section)	64.5 (2000m)
Race State	Finished





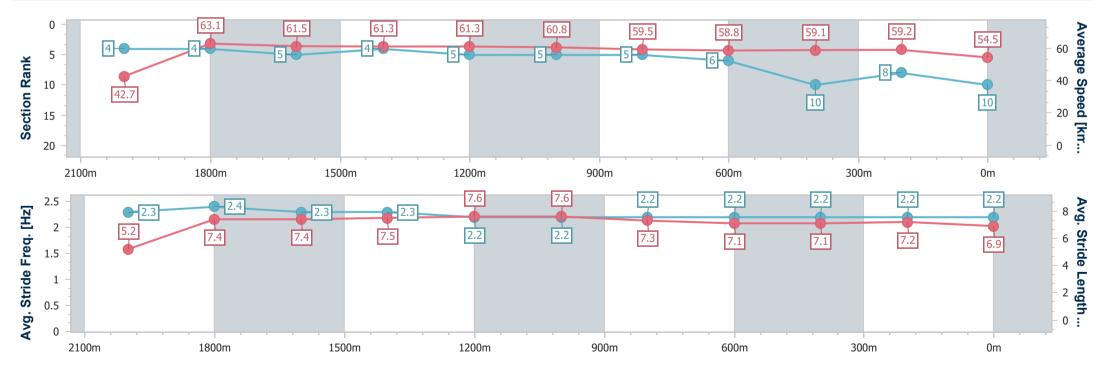
Page 14/18

TRIPLESDATA

09 September 2023 - 16:03 Track Rating: Soft 5, Weather: Fine, Rail Position: True

data processed by

Section	Overall	2000m	1800m	1600m	1400m	1200m	1000m	800m	600m	400m	200m	
Section Times	2:08.98 [10] (0:08.42)	2:00.56 [4] (0:11.42)	1:49.14 [4] (0:11.85)	1:37.29 [5] (0:11.72)	1:25.57 [4] (0:11.71)	1:13.86 [5] (0:11.73)	1:02.13 [5] (0:11.99)	0:50.14 [5] (0:12.25)	0:37.89 [6] (0:12.34)	0:25.55 [10] (0:12.36)	0:13.19 [8] (0:13.19)	
Average Speed [km/h]	42.7	63.1	61.5	61.3	61.3	60.8	59.5	58.8	59.1	59.2	54.5	
Top Speed [km/h]	59.3	64.5	64.0	62.2	62.2	61.9	61.3	59.1	59.7	60.2	57.9	
Avg. Dist. to Rail [m]	8.3	6.1	1.9	0.3	2.9	2.6	1.5	1.4	2.2	5.8	6.3	
Avg. Stride Freq. [Hz]	2.3	2.4	2.3	2.3	2.2	2.2	2.2	2.2	2.2	2.2	2.2	
Avg. Stride Length [m]	5.2	7.4	7.4	7.5	7.6	7.6	7.3	7.1	7.1	7.2	6.9	



Report Created: Sat 9 September 2023 16:31 GMT+10

[] Ranking at each section and finish

-:--- No data available at this section



Horse/Jockey Name	Fortified
Final Rank	11
Fastest Section Time (Section)	0:08.72 (Overall)
Top Speed [km/h] (Section)	64.3 (2000m)
Race State	Finished





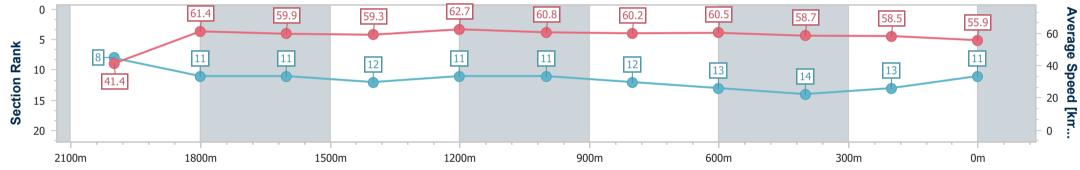
Page 15/18

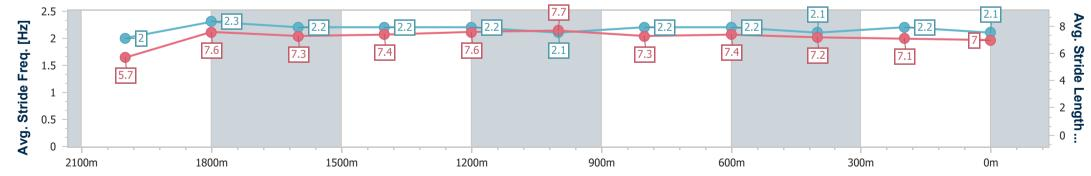
TRIPLESDATA

09 September 2023 - 16:03 Track Rating: Soft 5, Weather: Fine, Rail Position: True

data processed by

Overall	2000m	1800m	1600m	1400m	1200m	1000m	800m	600m	400m	200m		
2:09.18 [11] (0:08.72)	2:00.46 [8] (0:11.71)	1:48.75 [11] (0:12.12)	1:36.63 [11] (0:12.13)	1:24.50 [12] (0:11.44)	1:13.06 [11] (0:11.75)	1:01.31 [11] (0:11.78)	0:49.53 [12] (0:11.91)	0:37.62 [13] (0:12.33)	0:25.29 [14] (0:12.42)	0:12.87 [13] (0:12.87)		
41.4	61.4	59.9	59.3	62.7	60.8	60.2	60.5	58.7	58.5	55.9		
56.1	64.3	63.7	61.8	64.2	62.3	61.6	61.6	59.1	59.4	57.5		
1.4	1.0	1.1	0.5	2.4	2.1	1.6	0.1	0.8	4.4	8.1		
2.0	2.3	2.2	2.2	2.2	2.1	2.2	2.2	2.1	2.2	2.1		
5.7	7.6	7.3	7.4	7.6	7.7	7.3	7.4	7.2	7.1	7.0		
	2:09.18 [11] (0:08.72) 41.4 56.1 1.4 2.0	2:09.18 [11] (0:08.72)2:00.46 [8] (0:11.71)41.461.456.164.31.41.02.02.3	2:09.18 [11] (0:08.72)2:00.46 [8] (0:11.71)1:48.75 [11] (0:12.12)41.461.459.956.164.363.71.41.01.12.02.32.2	2:09.18 [11] (0:08.72)2:00.46 [8] (0:11.71)1:48.75 [11] (0:12.12)1:36.63 [11] (0:12.13)41.461.459.959.356.164.363.761.81.41.01.10.52.02.32.22.2	2:09.18 [11] (0:08.72)2:00.46 [8] (0:11.71)1:48.75 [11] (0:12.12)1:36.63 [11] (0:12.13)1:24.50 [12] (0:11.44)41.461.459.959.362.756.164.363.761.864.21.41.01.10.52.42.02.32.22.22.2	2:09.18 [11] (0:08.72)2:00.46 [8] (0:11.71)1:48.75 [11] (0:12.12)1:36.63 [11] (0:12.13)1:24.50 [12] (0:11.44)1:13.06 [11] (0:11.75)41.461.459.959.362.760.856.164.363.761.864.262.31.41.01.10.52.42.12.02.32.22.22.1	2:09.18 [11] (0:08.72)2:00.46 [8] (0:11.71)1:48.75 [11] (0:12.12)1:36.63 [11] (0:12.13)1:24.50 [12] (0:11.44)1:3.06 [11] (0:11.75)1:01.31 [11] (0:11.78)41.461.459.959.362.760.860.256.164.363.761.864.262.361.61.41.01.10.52.42.11.62.02.32.22.22.22.12.2	2:09.18 [11] (0:08.72)2:00.46 [8] (0:11.71)1:48.75 [11] (0:12.12)1:36.63 [11] (0:12.13)1:24.50 [12] (0:11.44)1:01.31 [11] (0:11.75)0:49.53 [12] (0:11.91)41.461.459.959.362.760.860.260.556.164.363.761.864.262.361.661.61.41.01.10.52.42.11.60.12.02.32.22.22.22.12.22.2	2:09.18 [11] (0:08.72)2:00.46 [8] (0:11.71)1:48.75 [11] (0:12.12)1:36.63 [11] (0:12.13)1:24.50 [12] (0:11.44)1:10.131 [11] (0:11.75)0:49.53 [12] (0:11.78)0:37.62 [13] (0:11.91)41.461.459.959.362.760.860.260.558.756.164.363.761.864.262.361.661.659.11.41.01.10.52.42.11.60.10.82.02.32.22.22.22.12.22.1	2:09.18 [11] (0:08.72)2:00.46 [8] (0:11.71)1:36.63 [11] (0:12.12)1:24.50 [12] (0:12.13)1:13.06 [11] (0:11.44)1:01.31 [11] (0:11.75)0:49.53 [12] (0:11.91)0:37.62 [13] (0:12.33)0:25.29 [14] (0:12.42)41.461.459.959.362.760.860.260.558.758.556.164.363.761.864.262.361.661.659.159.41.41.01.10.52.42.11.60.10.84.42.02.32.22.22.22.12.22.12.22.12.2	2:09.18 [11] (0:08.72)2:00.46 [8] (0:11.71)1:48.75 [11] (0:12.12)1:36.63 [11] (0:12.13)1:24.50 [12] (0:11.44)1:01.31 [11] (0:11.75)0:49.53 [12] (0:11.91)0:37.62 [13] (0:12.33)0:25.29 [14] (0:12.42)0:12.87 [13] (0:12.87)41.461.459.959.362.760.860.260.558.758.555.956.164.363.761.864.262.361.661.659.159.457.51.41.01.10.52.42.11.60.10.84.48.12.02.32.22.22.22.12.22.22.12.2	2:09.18 [11] (0:08.72)2:00.46 [8] (0:11.71)1:48.75 [11] (0:12.12)1:36.63 [11] (0:12.13)1:24.50 [12] (0:11.44)1:01.31 [11] (0:11.75)0:49.53 [12] (0:11.91)0:37.62 [13] (0:12.33)0:25.29 [14] (0:12.42)0:12.87 [13] (0:12.87)41.461.459.959.362.760.860.260.558.758.555.956.164.363.761.864.262.361.661.659.159.457.51.41.01.10.52.42.11.60.10.84.48.12.02.32.22.22.22.12.22.12.22.1





Report Created: Sat 9 September 2023 16:31 GMT+10

[] Ranking at each section and finish

-:--- No data available at this section

Horse/Jockey Name	Olympic Korchnoi
Final Rank	12
Fastest Section Time (Section)	0:08.48 (Overall)
Top Speed [km/h] (Section)	66.8 (2000m)
Race State	Finished





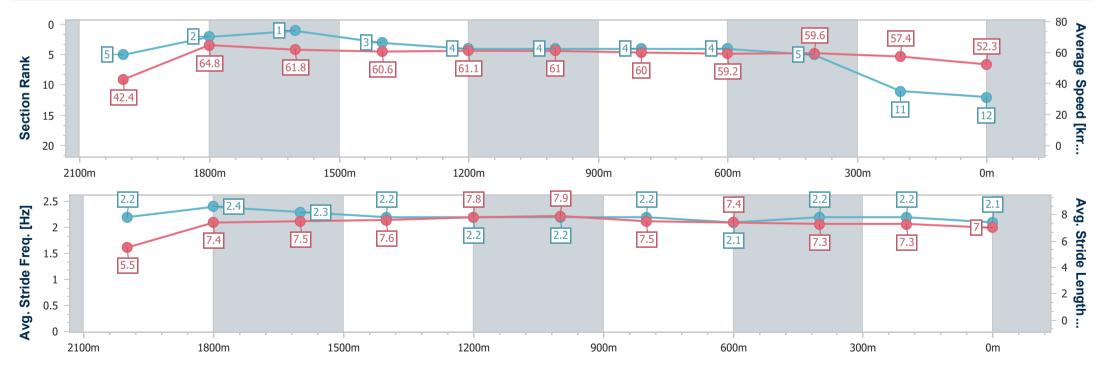
Page 16/18

TRIPLESDATA

09 September 2023 - 16:03 Track Rating: Soft 5, Weather: Fine, Rail Position: True

data processed by

Section	Overall	2000m	1800m	1600m	1400m	1200m	1000m	800m	600m	400m	200m	
Section Times	2:09.70 [12] (0:08.48)	2:01.22 [5] (0:11.13)	1:50.09 [2] (0:11.83)	1:38.26 [1] (0:11.89)	1:26.37 [3] (0:11.76)	1:14.61 [4] (0:11.74)	1:02.87 [4] (0:11.93)	0:50.94 [4] (0:12.17)	0:38.77 [4] (0:12.30)	0:26.47 [5] (0:12.71)	0:13.76 [11] (0:13.76)	
Average Speed [km/h]	42.4	64.8	61.8	60.6	61.1	61.0	60.0	59.2	59.6	57.4	52.3	
Top Speed [km/h]	60.9	66.8	64.6	62.2	62.3	62.2	61.2	59.8	60.5	58.4	55.9	
Avg. Dist. to Rail [m]	11.8	5.7	2.0	0.7	1.5	1.2	1.1	1.9	2.6	4.3	6.1	
Avg. Stride Freq. [Hz]	2.2	2.4	2.3	2.2	2.2	2.2	2.2	2.1	2.2	2.2	2.1	
Avg. Stride Length [m]	5.5	7.4	7.5	7.6	7.8	7.9	7.5	7.4	7.3	7.3	7.0	



Report Created: Sat 9 September 2023 16:31 GMT+10

[] Ranking at each section and finish

-:--- No data available at this section



Horse/Jockey Name	Play Me Now
Final Rank	13
Fastest Section Time (Section)	0:08.38 (Overall)
Top Speed [km/h] (Section)	65.3 (2000m)
Race State	Finished





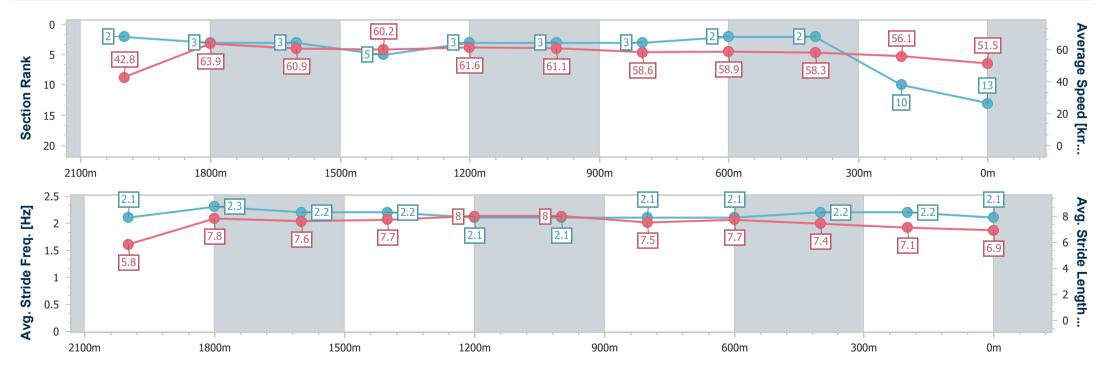
Page 17/18

TRIPLESDATA

09 September 2023 - 16:03 Track Rating: Soft 5, Weather: Fine, Rail Position: True

data processed by

Section	Overall	2000m	1800m	1600m	1400m	1200m	1000m	800m	600m	400m	200m	
Section Times	2:09.84 [13] (0:08.38)	2:01.46 [2] (0:11.29)	1:50.17 [3] (0:11.91)	1:38.26 [3] (0:11.87)	1:26.39 [5] (0:11.61)	1:14.78 [3] (0:11.69)	1:03.09 [3] (0:11.90)	0:51.19 [3] (0:12.20)	0:38.99 [2] (0:12.22)	0:26.77 [2] (0:12.82)	0:13.95 [10] (0:13.95)	
Average Speed [km/h]	42.8	63.9	60.9	60.2	61.6	61.1	58.6	58.9	58.3	56.1	51.5	
Top Speed [km/h]	60.2	65.3	64.4	61.0	62.4	62.3	60.5	60.0	60.1	56.7	55.2	
Avg. Dist. to Rail [m]	6.4	4.1	1.8	1.8	4.1	2.5	4.4	1.9	1.7	1.4	3.6	
Avg. Stride Freq. [Hz]	2.1	2.3	2.2	2.2	2.1	2.1	2.1	2.1	2.2	2.2	2.1	
Avg. Stride Length [m]	5.8	7.8	7.6	7.7	8.0	8.0	7.5	7.7	7.4	7.1	6.9	



Report Created: Sat 9 September 2023 16:31 GMT+10

Ranking at each section and finish []

No data available at this section $\{a_i^*\}_{i=1,\dots,n-1}$



Horse/Jockey Name	Tutelage
Final Rank	14
Fastest Section Time (Section)	0:08.36 (Overall)
Top Speed [km/h] (Section)	65.3 (1800m)
Race State	Finished





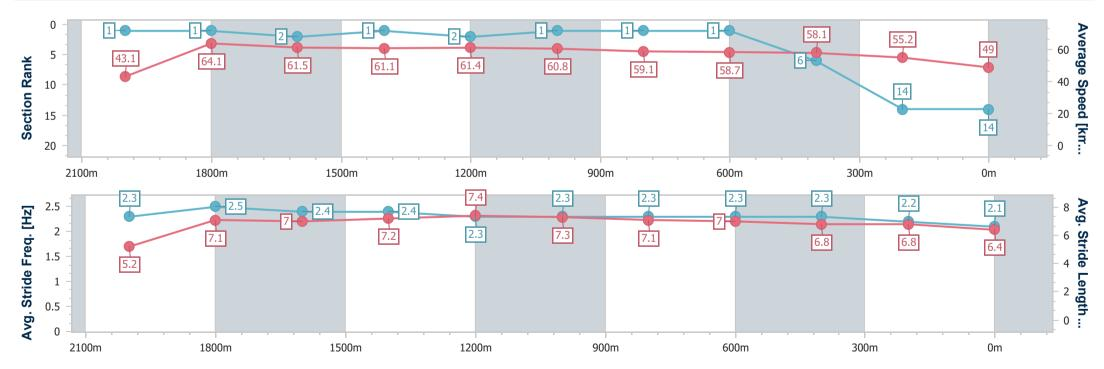
Page 18/18

TRIPLESDATA

09 September 2023 - 16:03 Track Rating: Soft 5, Weather: Fine, Rail Position: True

data processed by

Section	Overall	2000m	1800m	1600m	1400m	1200m	1000m	800m	600m	400m	200m	
Section Times	2:11.16 [14] (0:08.36)	2:02.80 [1] (0:11.24)	1:51.56 [1] (0:11.91)	1:39.65 [2] (0:11.77)	1:27.88 [1] (0:11.66)	1:16.22 [2] (0:11.68)	1:04.54 [1] (0:11.91)	0:52.63 [1] (0:12.28)	0:40.35 [1] (0:12.50)	0:27.85 [6] (0:13.17)	0:14.68 [14] (0:14.68)	
Average Speed [km/h]	43.1	64.1	61.5	61.1	61.4	60.8	59.1	58.7	58.1	55.2	49.0	
Top Speed [km/h]	61.6	65.0	65.3	62.5	62.2	61.8	60.4	58.9	59.3	56.2	52.9	
Avg. Dist. to Rail [m]	7.4	5.8	2.7	0.5	3.4	3.3	3.2	1.1	1.3	3.7	4.9	
Avg. Stride Freq. [Hz]	2.3	2.5	2.4	2.4	2.3	2.3	2.3	2.3	2.3	2.2	2.1	
Avg. Stride Length [m]	5.2	7.1	7.0	7.2	7.4	7.3	7.1	7.0	6.8	6.8	6.4	



Report Created: Sat 9 September 2023 16:31 GMT+10

[] Ranking at each section and finish

-:--- No data available at this section