

Track Rating: Soft 7, Weather: Fine, Rail Position: True

Section		Overall	1000m	800m	600m	400m	200m	Last 600m					
Field Times		1:10.90 (0:13.51)	0:57.39 (0:10.90)	0:46.49 (0:11.21)	0:35.28 (0:11.55)	0:23.73 (0:11.72)	0:12.01 (0:12.01)	0:35.28					
Rank	TAB Horse/Jockey	Barrier	Top Speed [km/h]	Fastest Section							Margin	Distance Travelled [m]	
1	8 HARD LANDING Bailey Wheeler	8	66.6 Overall	0:11.15 800m	1:10.90 [1] (0:13.71)	0:57.19 [4] (0:11.23)	0:45.96 [6] (0:11.15)	0:34.81 [6] (0:11.50)	0:23.31 [6] (0:11.44)	0:11.87 [3] (0:11.87)	1:10.90	0:34.81	
2	4 RENEGADE Kyle Wilson-Taylor	4	66.9 1000m	0:10.95 1000m	1:11.16 [2] (0:13.73)	0:57.43 [5] (0:10.95)	0:46.48 [4] (0:11.18)	0:35.30 [4] (0:11.54)	0:23.76 [3] (0:11.65)	0:12.11 [4] (0:12.11)	1.5L	0:35.30	-5
3	2 HAUNTED James Orman	1	68.2 Overall	0:10.95 1000m	1:11.26 [3] (0:13.77)	0:57.49 [6] (0:10.95)	0:46.54 [5] (0:11.15)	0:35.39 [5] (0:11.56)	0:23.83 [4] (0:11.69)	0:12.14 [5] (0:12.14)	2L	0:35.39	-5
4	1 CONSTANT FLIGHT Michael Murphy	2	66.4 1000m	0:10.92 1000m	1:11.29 [4] (0:13.51)	0:57.78 [1] (0:10.92)	0:46.86 [2] (0:11.19)	0:35.67 [1] (0:11.55)	0:24.12 [1] (0:11.72)	0:12.40 [1] (0:12.40)	2.2L	0:35.67	-7
5	7 ORIENTAL RUNNER Ben Thompson	3	66.9 Overall	0:10.88 1000m	1:11.33 [5] (0:13.53)	0:57.80 [2] (0:10.88)	0:46.92 [1] (0:11.24)	0:35.68 [2] (0:11.57)	0:24.11 [2] (0:11.68)	0:12.43 [2] (0:12.43)	2.4L	0:35.68	-6
6	3 OVIDIUS Montanna Savva	5	67.9 1000m	0:10.92 1000m	1:11.42 [6] (0:13.67)	0:57.75 [3] (0:10.92)	0:46.83 [3] (0:11.21)	0:35.62 [3] (0:11.65)	0:23.97 [5] (0:11.70)	0:12.27 [6] (0:12.27)	2.9L	0:35.62	-2
7	6 PRINCESS BOJACK Melea Castle	6	66.5 1000m	0:11.13 1000m	1:11.52 [7] (0:13.84)	0:57.68 [7] (0:11.13)	0:46.55 [7] (0:11.17)	0:35.38 [7] (0:11.49)	0:23.89 [7] (0:11.62)	0:12.27 [7] (0:12.27)	3.4L	0:35.38	-4
8	9 BULLETIN Micheal Hellyer	7	65.8 1000m	0:11.01 1000m	1:11.62 [8] (0:14.11)	0:57.51 [8] (0:11.01)	0:46.50 [8] (0:11.22)	0:35.28 [8] (0:11.52)	0:23.76 [8] (0:11.73)	0:12.03 [8] (0:12.03)	3.9L	0:35.28	-2

Scratched: Mort Doyle (#5)



Horse/Jockey Name	Hard Landing
Final Rank	1
Fastest Section Time (Section)	0:11.15 (800m)
Top Speed [km/h] (Section)	66.6 (Overall)
Race State	Finished



Ipswich QLD Professional

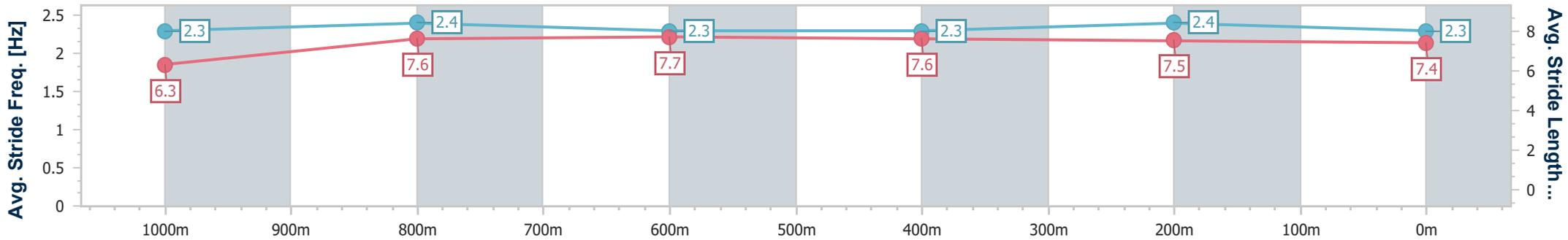
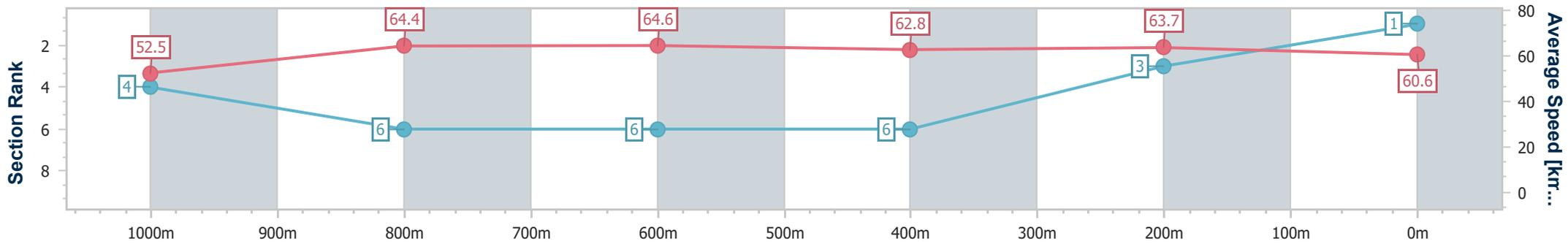
Race 3: TAB OPEN Handicap - 1200m

10 April 2023 - 14:06



Track Rating: Soft 7, Weather: Fine, Rail Position: True

Section	Overall	1000m	800m	600m	400m	200m
Section Times	1:10.90 [1] (0:13.71)	0:57.19 [4] (0:11.23)	0:45.96 [6] (0:11.15)	0:34.81 [6] (0:11.50)	0:23.31 [6] (0:11.44)	0:11.87 [3] (0:11.87)
Average Speed [km/h]	52.5	64.4	64.6	62.8	63.7	60.6
Top Speed [km/h]	66.6	66.6	65.7	63.4	64.4	64.3
Avg. Dist. to Rail [m]	7.8	2.4	0.4	1.0	3.2	3.0
Avg. Stride Freq. [Hz]	2.3	2.4	2.3	2.3	2.4	2.3
Avg. Stride Length [m]	6.3	7.6	7.7	7.6	7.5	7.4



- [] Ranking at each section and finish
- .-.- No data available at this section
- NA No data available



Horse/Jockey Name	Renegade
Final Rank	2
Fastest Section Time (Section)	0:10.95 (1000m)
Top Speed [km/h] (Section)	66.9 (1000m)
Race State	Finished



Ipswich QLD Professional

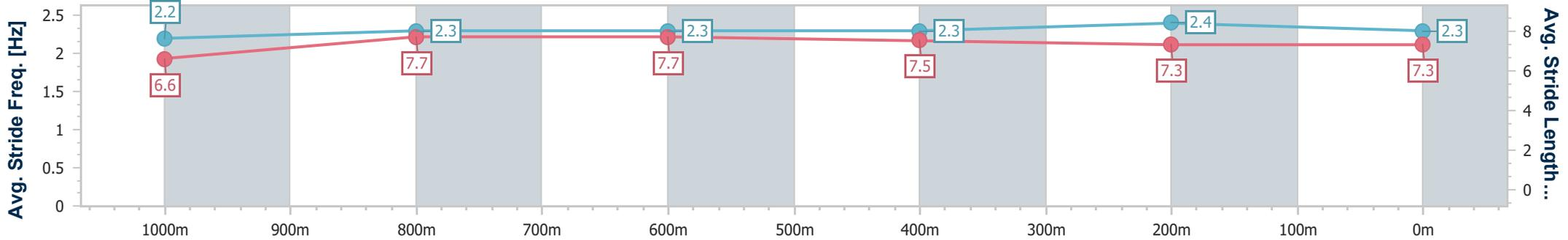
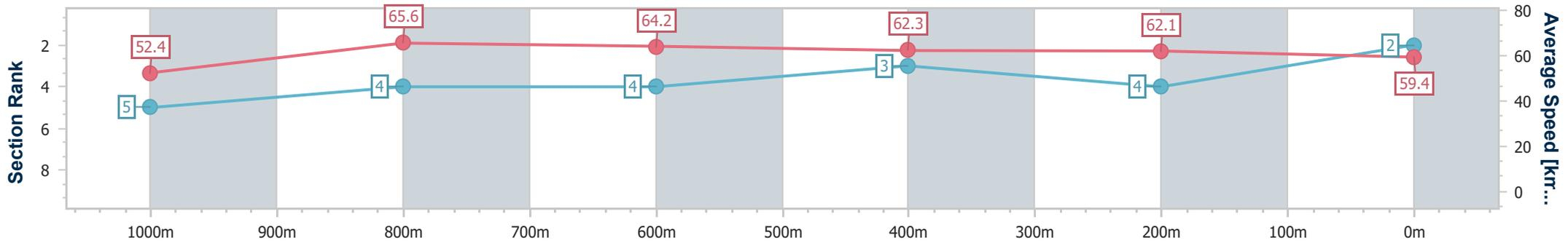
Race 3: TAB OPEN Handicap - 1200m

10 April 2023 - 14:06



Track Rating: Soft 7, Weather: Fine, Rail Position: True

Section	Overall	1000m	800m	600m	400m	200m
Section Times	1:11.16 [2] (0:13.73)	0:57.43 [5] (0:10.95)	0:46.48 [4] (0:11.18)	0:35.30 [4] (0:11.54)	0:23.76 [3] (0:11.65)	0:12.11 [4]
Average Speed [km/h]	52.4	65.6	64.2	62.3	62.1	59.4
Top Speed [km/h]	66.5	66.9	65.7	63.1	63.0	62.1
Avg. Dist. to Rail [m]	3.1	1.7	0.8	0.3	1.1	0.6
Avg. Stride Freq. [Hz]	2.2	2.3	2.3	2.3	2.4	2.3
Avg. Stride Length [m]	6.6	7.7	7.7	7.5	7.3	7.3



- [] Ranking at each section and finish
- .-.- No data available at this section
- NA No data available



Horse/Jockey Name	Haunted
Final Rank	3
Fastest Section Time (Section)	0:10.95 (1000m)
Top Speed [km/h] (Section)	68.2 (Overall)
Race State	Finished



Ipswich QLD Professional

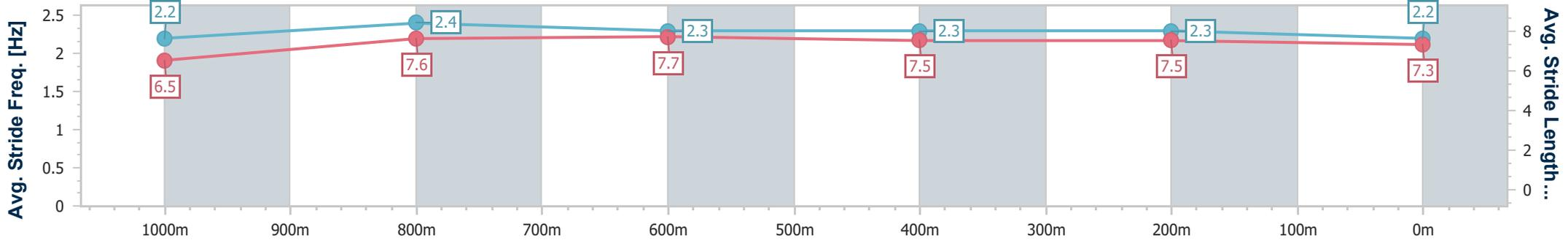
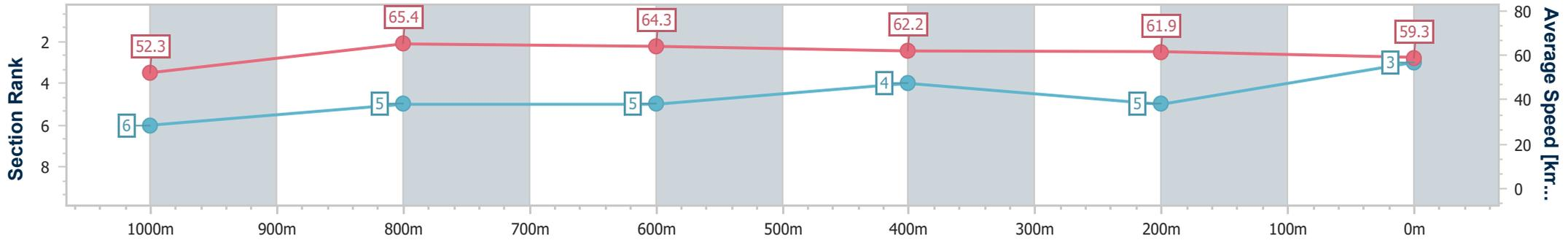
Race 3: TAB OPEN Handicap - 1200m

10 April 2023 - 14:06



Track Rating: Soft 7, Weather: Fine, Rail Position: True

Section	Overall	1000m	800m	600m	400m	200m
Section Times	1:11.26 [3] (0:13.77)	0:57.49 [6] (0:10.95)	0:46.54 [5] (0:11.15)	0:35.39 [5] (0:11.56)	0:23.83 [4] (0:11.69)	0:12.14 [5] (0:12.14)
Average Speed [km/h]	52.3	65.4	64.3	62.2	61.9	59.3
Top Speed [km/h]	68.2	66.4	65.6	63.4	62.6	60.6
Avg. Dist. to Rail [m]	2.1	1.1	1.3	0.4	1.4	2.2
Avg. Stride Freq. [Hz]	2.2	2.4	2.3	2.3	2.3	2.2
Avg. Stride Length [m]	6.5	7.6	7.7	7.5	7.5	7.3



- [] Ranking at each section and finish
- .-.- No data available at this section
- NA No data available



Horse/Jockey Name	Constant Flight
Final Rank	4
Fastest Section Time (Section)	0:10.92 (1000m)
Top Speed [km/h] (Section)	66.4 (1000m)
Race State	Finished



Ipswich QLD Professional

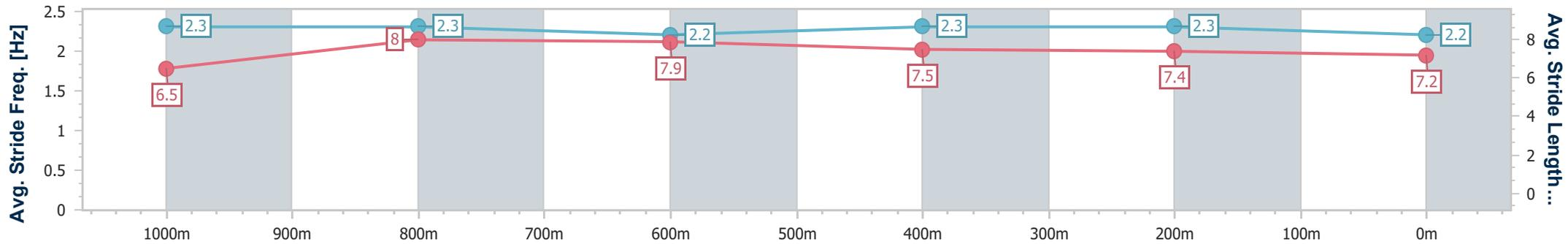
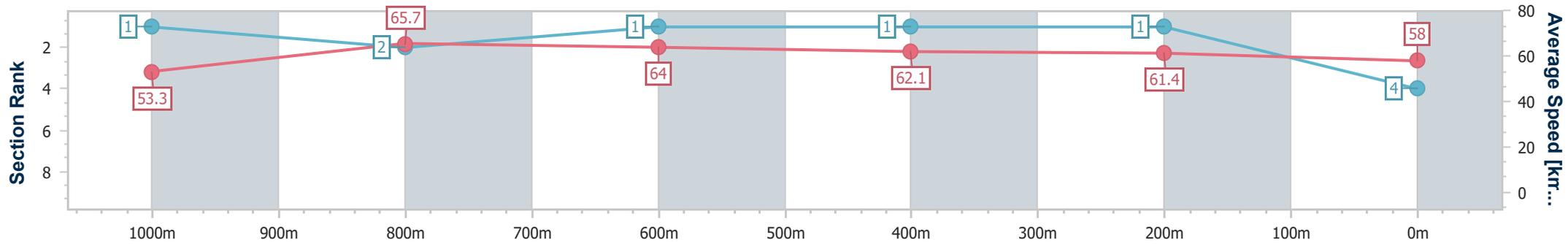
Race 3: TAB OPEN Handicap - 1200m

10 April 2023 - 14:06



Track Rating: Soft 7, Weather: Fine, Rail Position: True

Section	Overall	1000m	800m	600m	400m	200m
Section Times	1:11.29 [4] (0:13.51)	0:57.78 [1] (0:10.92)	0:46.86 [2] (0:11.19)	0:35.67 [1] (0:11.55)	0:24.12 [1] (0:11.72)	0:12.40 [1] (0:12.40)
Average Speed [km/h]	53.3	65.7	64.0	62.1	61.4	58.0
Top Speed [km/h]	66.2	66.4	65.3	63.5	62.1	60.0
Avg. Dist. to Rail [m]	2.1	1.2	1.3	1.0	0.7	1.0
Avg. Stride Freq. [Hz]	2.3	2.3	2.2	2.3	2.3	2.2
Avg. Stride Length [m]	6.5	8.0	7.9	7.5	7.4	7.2



- [] Ranking at each section and finish
- .-.- No data available at this section
- NA No data available



Horse/Jockey Name	Oriental Runner
Final Rank	5
Fastest Section Time (Section)	0:10.88 (1000m)
Top Speed [km/h] (Section)	66.9 (Overall)
Race State	Finished



Ipswich QLD Professional

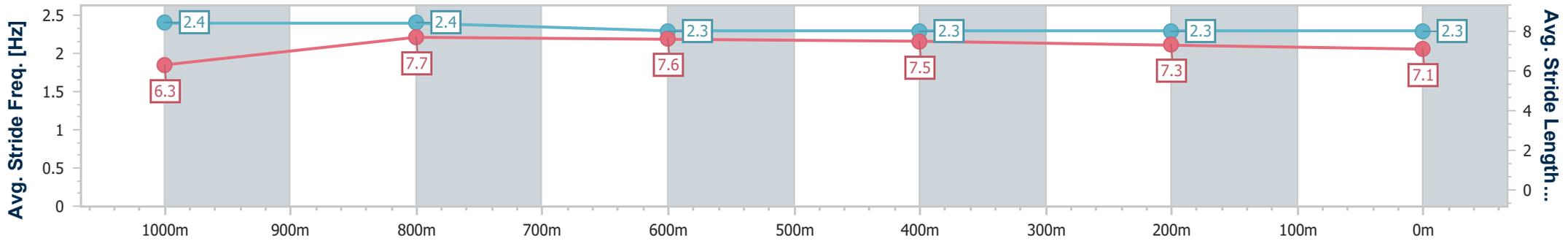
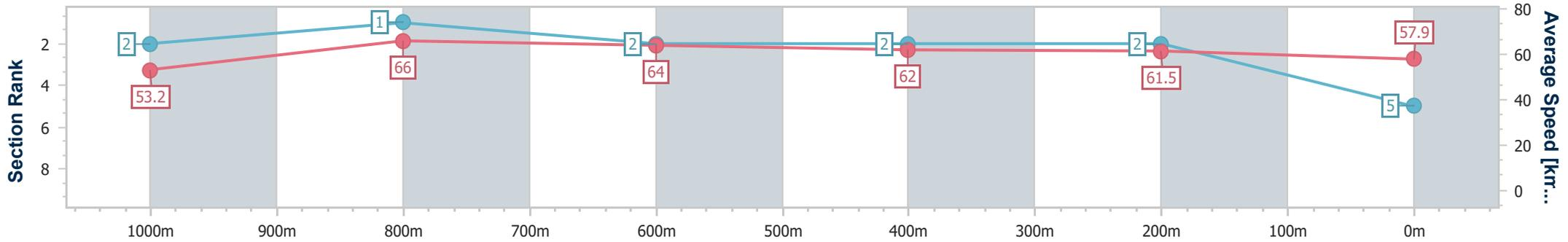
Race 3: TAB OPEN Handicap - 1200m

10 April 2023 - 14:06



Track Rating: Soft 7, Weather: Fine, Rail Position: True

Section	Overall	1000m	800m	600m	400m	200m
Section Times	1:11.33 [5] (0:13.53)	0:57.80 [2] (0:10.88)	0:46.92 [1] (0:11.24)	0:35.68 [2] (0:11.57)	0:24.11 [2] (0:11.68)	0:12.43 [2] (0:12.43)
Average Speed [km/h]	53.2	66.0	64.0	62.0	61.5	57.9
Top Speed [km/h]	66.9	66.9	65.1	62.8	62.8	60.5
Avg. Dist. to Rail [m]	3.4	0.7	0.3	0.6	0.6	0.5
Avg. Stride Freq. [Hz]	2.4	2.4	2.3	2.3	2.3	2.3
Avg. Stride Length [m]	6.3	7.7	7.6	7.5	7.3	7.1



- [] Ranking at each section and finish
- .-.- No data available at this section
- NA No data available



Horse/Jockey Name	Ovidius
Final Rank	6
Fastest Section Time (Section)	0:10.92 (1000m)
Top Speed [km/h] (Section)	67.9 (1000m)
Race State	Finished



Ipswich QLD Professional

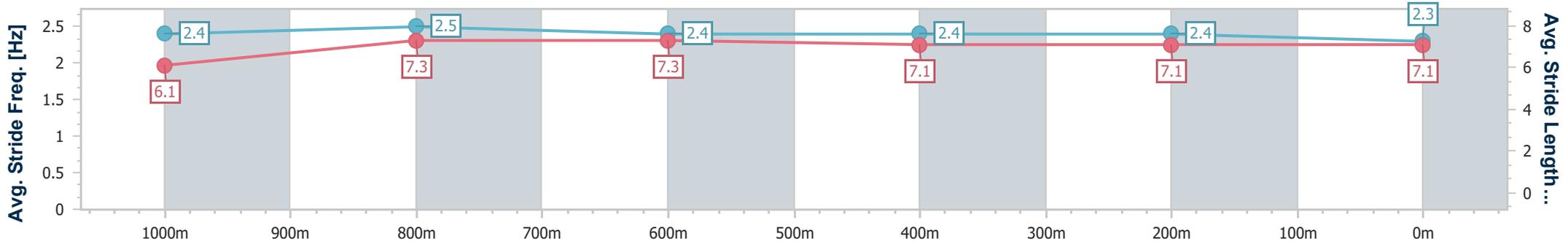
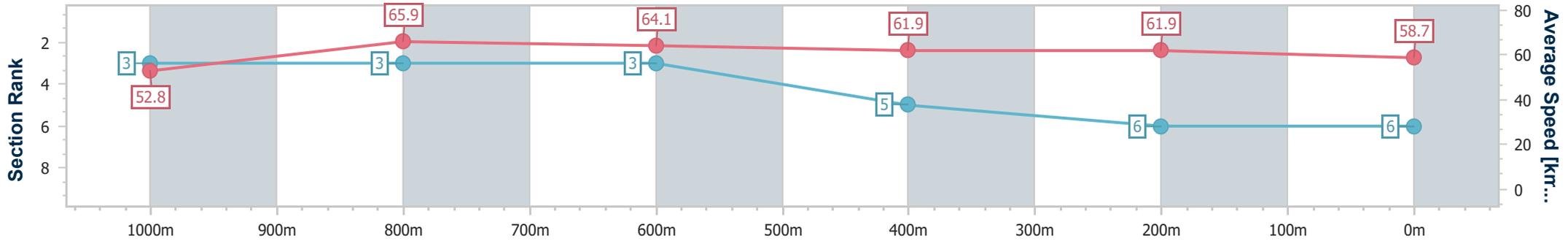
Race 3: TAB OPEN Handicap - 1200m

10 April 2023 - 14:06



Track Rating: Soft 7, Weather: Fine, Rail Position: True

Section	Overall	1000m	800m	600m	400m	200m
Section Times	1:11.42 [6] (0:13.67)	0:57.75 [3] (0:10.92)	0:46.83 [3] (0:11.21)	0:35.62 [3] (0:11.65)	0:23.97 [5] (0:11.70)	0:12.27 [6] (0:12.27)
Average Speed [km/h]	52.8	65.9	64.1	61.9	61.9	58.7
Top Speed [km/h]	66.1	67.9	65.4	63.5	62.3	61.4
Avg. Dist. to Rail [m]	4.5	0.7	0.4	0.5	2.0	3.2
Avg. Stride Freq. [Hz]	2.4	2.5	2.4	2.4	2.4	2.3
Avg. Stride Length [m]	6.1	7.3	7.3	7.1	7.1	7.1



- [] Ranking at each section and finish
- .-.-.- No data available at this section
- NA No data available



Horse/Jockey Name	Princess Bojack
Final Rank	7
Fastest Section Time (Section)	0:11.13 (1000m)
Top Speed [km/h] (Section)	66.5 (1000m)
Race State	Finished



Ipswich QLD Professional

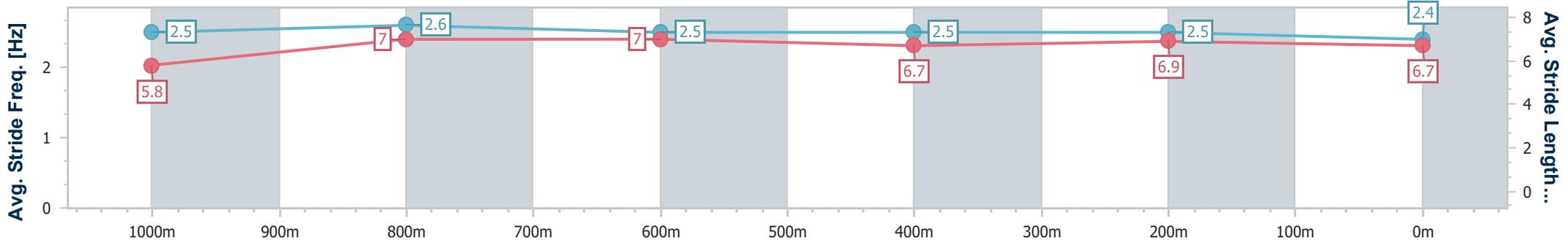
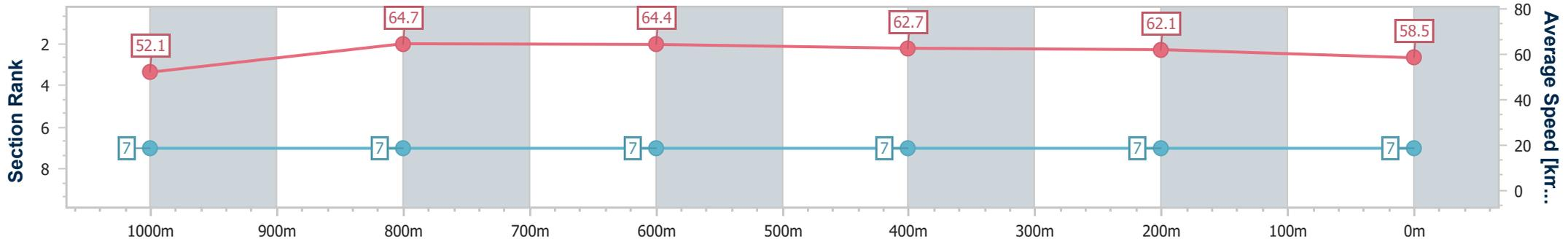
Race 3: TAB OPEN Handicap - 1200m

10 April 2023 - 14:06



Track Rating: Soft 7, Weather: Fine, Rail Position: True

Section	Overall	1000m	800m	600m	400m	200m
Section Times	1:11.52 [7] (0:13.84)	0:57.68 [7] (0:11.13)	0:46.55 [7] (0:11.17)	0:35.38 [7] (0:11.49)	0:23.89 [7] (0:11.62)	0:12.27 [7] (0:12.27)
Average Speed [km/h]	52.1	64.7	64.4	62.7	62.1	58.5
Top Speed [km/h]	66.3	66.5	65.2	63.9	62.7	60.3
Avg. Dist. to Rail [m]	6.1	1.1	0.4	0.3	0.5	0.5
Avg. Stride Freq. [Hz]	2.5	2.6	2.5	2.5	2.5	2.4
Avg. Stride Length [m]	5.8	7.0	7.0	6.7	6.9	6.7



- [] Ranking at each section and finish
- .-.- No data available at this section
- NA No data available



Horse/Jockey Name	Bulletin
Final Rank	8
Fastest Section Time (Section)	0:11.01 (1000m)
Top Speed [km/h] (Section)	65.8 (1000m)
Race State	Finished



Ipswich QLD Professional

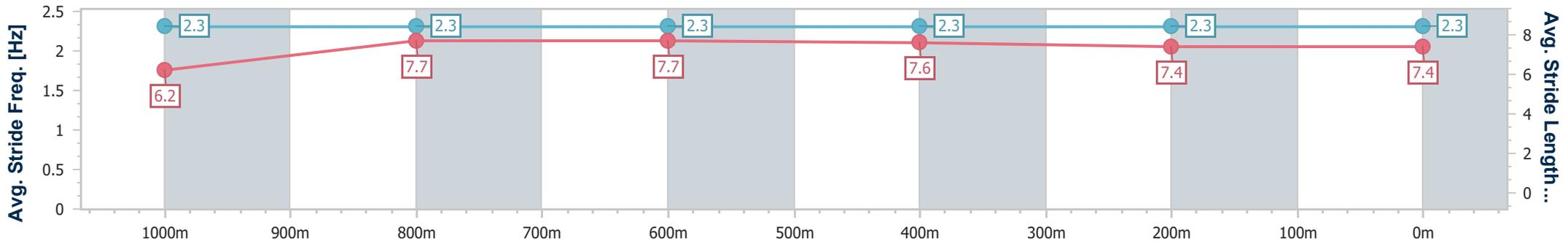
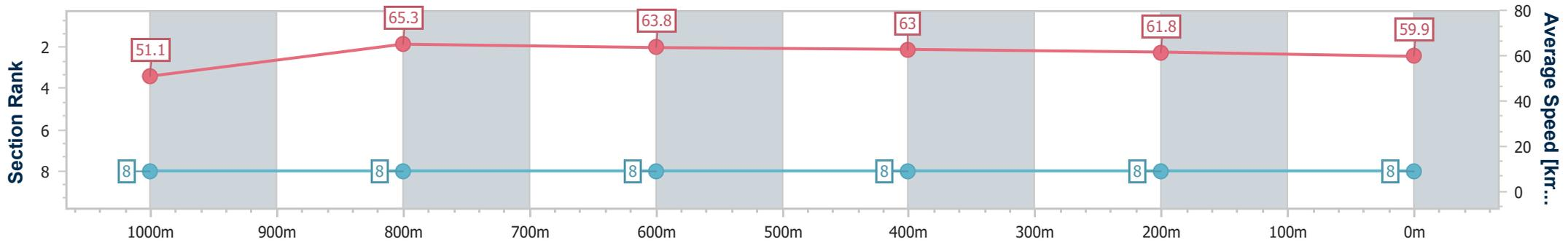
Race 3: TAB OPEN Handicap - 1200m

10 April 2023 - 14:06



Track Rating: Soft 7, Weather: Fine, Rail Position: True

Section	Overall	1000m	800m	600m	400m	200m
Section Times	1:11.62 [8] (0:14.11)	0:57.51 [8] (0:11.01)	0:46.50 [8] (0:11.22)	0:35.28 [8] (0:11.52)	0:23.76 [8] (0:11.73)	0:12.03 [8] (0:12.03)
Average Speed [km/h]	51.1	65.3	63.8	63.0	61.8	59.9
Top Speed [km/h]	65.7	65.8	64.7	64.8	62.4	61.9
Avg. Dist. to Rail [m]	6.0	0.9	0.9	1.1	2.4	3.9
Avg. Stride Freq. [Hz]	2.3	2.3	2.3	2.3	2.3	2.3
Avg. Stride Length [m]	6.2	7.7	7.7	7.6	7.4	7.4



- [] Ranking at each section and finish
- .-.- No data available at this section
- NA No data available