

Race 4: INTERFACE LANDSCAPES BENCHMARK 65 Handicap - 1100m



04 February 2023 - 15:29

Track Rating: Synthetic, Weather: Showers, Rail Position: True

Section Field		3				Overall 1:05.56 (0:07.96)	1000m 0:57.60 (0:10.98)	800m 0:46.62 (0:11.18)	600m 0:35.44 (0:11.47)	400m 0:23.97 (0:11.70)	200m 0:12.27 (0:12.27)		Last 600m 0:35.44	
Rank	TAB	B Horse/Jockey	Barrier	Top Speed [km/h]	Fastest Section							Margin		Distance Travelled [m]
1	1	REALITY	5	67.9	0:08.57	1:05.56 [1]	0:56.99 [7]	0:45.86 [7]	0:34.59 [7]	0:23.25 [7]	0:11.62 [3]	1:05.56	0:34.59	
		Bailey Wheeler		800m	Overall	(0:08.57)	(0:11.13)	(0:11.27)	(0:11.34)	(0:11.63)	(0:11.62)			
2	3	COSMIC SERENADE	2	66.7	0:07.96	1:05.67 [2]	0:57.71 [1]	0:46.73 [1]	0:35.55 [1]	0:24.08 [1]	0:12.38 [1]	0.5L	0:35.55	-9
		Lani Allen		1000m	Overall	(0:07.96)	(0:10.98)	(0:11.18)	(0:11.47)	(0:11.70)	(0:12.38)			
3	5	EXLOVER	4	66.7	0:08.43	1:06.22 [3]	0:57.79 [6]	0:46.79 [6]	0:35.60 [5]	0:24.33 [3]	0:12.56 [2]	3.8L	0:35.60	-5
		Anthony Allen		1000m	Overall	(0:08.43)	(0:11.00)	(0:11.19)	(0:11.27)	(0:11.77)	(0:12.56)			
4	2	ALF'S MAGIC	6	67.5	0:08.18	1:06.49 [4]	0:58.31 [4]	0:47.20 [4]	0:35.96 [4]	0:24.36 [5]	0:12.46 [5]	5.3L	0:35.96	-8
		Jasper Franklin		1000m	Overall	(0:08.18)	(0:11.11)	(0:11.24)	(0:11.60)	(0:11.90)	(0:12.46)			
5	7	WINE NOT ROSES	1	65.8	0:08.06	1:06.80 [5]	0:58.74 [2]	0:47.58 [3]	0:36.30 [3]	0:24.77 [4]	0:12.80 [4]	7.1L	0:36.30	-11
		Georgina Cartwright		1000m	Overall	(0:08.06)	(0:11.16)	(0:11.28)	(0:11.53)	(0:11.97)	(0:12.80)			
6	6	DREAM ENTITY	7	67.4	0:08.35	1:06.90 [6]	0:58.55 [5]	0:47.47 [5]	0:36.16 [6]	0:24.68 [6]	0:12.57 [7]	7.6L	0:36.16	+1
		Andrew Spinks		600m	Overall	(0:08.35)	(0:11.08)	(0:11.31)	(0:11.48)	(0:12.11)	(0:12.57)			
7	4	DUBAI NIGHTS	3	67.7	0:08.12	1:07.17 [7]	0:59.05 [3]	0:48.16 [2]	0:36.93 [2]	0:25.36 [2]	0:13.01 [6]	9.1L	0:36.93	-8
		Shane Karlsson		1000m	Overall	(0:08.12)	(0:10.89)	(0:11.23)	(0:11.57)	(0:12.35)	(0:13.01)			

Report Created: Sat 4 February 2023 15:45 GMT+1 (Note: Timing is based on position data)

[] Ranking at each section and finish No data available at this section

No data available

SCN Saddle cloth number DNF DNT Did not track



Page 1/8



Horse/Jockey Name	Reality
Final Rank	1
Fastest Section Time (Section)	0:08.57 (Overall)
Top Speed [km/h] (Section)	67.9 (800m)
Race State	Finished



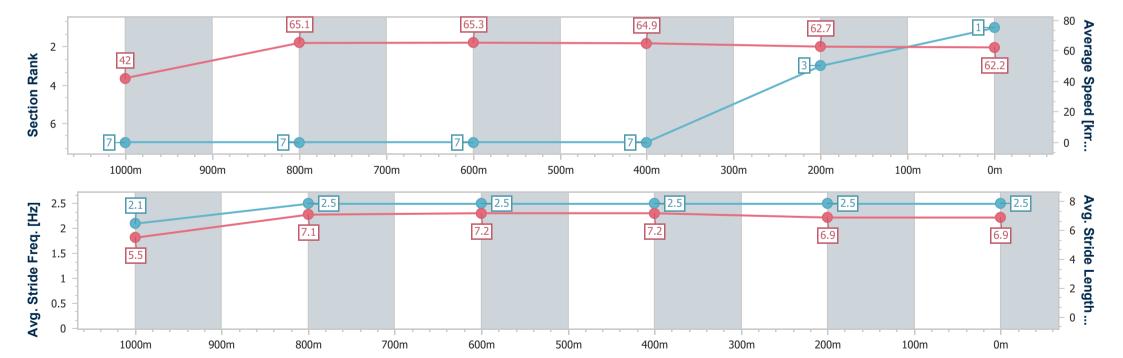
Race 4: INTERFACE LANDSCAPES BENCHMARK 65 Handicap AQUIS PARK



04 February 2023 - 15:29

Track Rating: Synthetic, Weather: Showers, Rail Position: True

Section	Overall	1000m	800m	600m	400m	200m			
Section Times	1:05.56 [1] (0:08.57)	0:56.99 [7] (0:11.13)	0:45.86 [7] (0:11.27)	0:34.59 [7] (0:11.34)	0:23.25 [7] (0:11.63)	0:11.62 [3] (0:11.62)			
Average Speed [km/h]	42.0	65.1	65.3	64.9	62.7	62.2			
Top Speed [km/h]	60.8	67.6	67.9	66.0	63.4	63.1			
Avg. Dist. to Rail [m]	3.5	1.6	3.9	4.4	5.2	7.6			
Avg. Stride Freq. [Hz]	2.1	2.5	2.5	2.5	2.5	2.5			
Avg. Stride Length [m]	5.5	7.1	7.2	7.2	6.9	6.9			



Report Created: Sat 4 February 2023 15:45 GMT+10

Ranking at each section and finish []

No data available at this section -0----

NA No data available



Page 2/8



Horse/Jockey Name	Cosmic Serenade
Final Rank	2
Fastest Section Time (Section)	0:07.96 (Overall)
Top Speed [km/h] (Section)	66.7 (1000m)
Race State	Finished



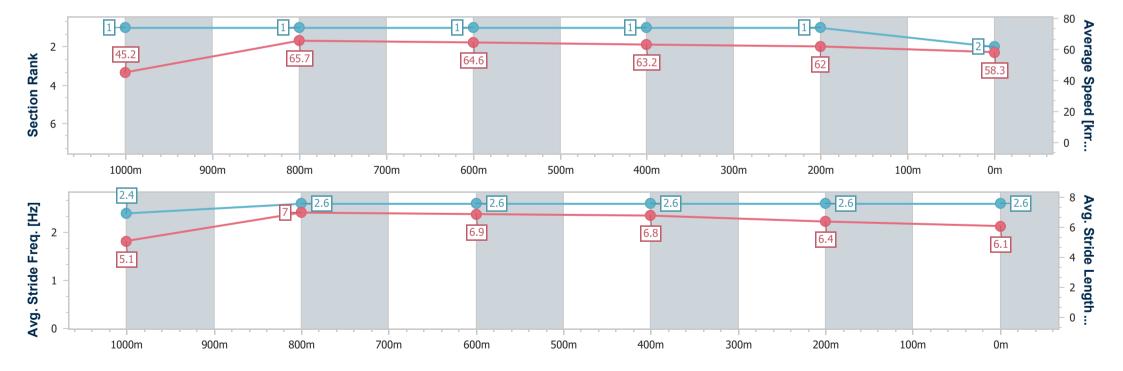
Race 4: INTERFACE LANDSCAPES BENCHMARK 65 Handicap AQUIS PARK



04 February 2023 - 15:29

Track Rating: Synthetic, Weather: Showers, Rail Position: True

Section	Overall	1000m	800m	600m	400m	200m
Section Times	1:05.67 [2] (0:07.96)	0:57.71 [1] (0:10.98)	0:46.73 [1] (0:11.18)	0:35.55 [1] (0:11.47)	0:24.08 [1] (0:11.70)	0:12.38 [1] (0:12.38)
Average Speed [km/h]	45.2	65.7	64.6	63.2	62.0	58.3
Top Speed [km/h]	64.1	66.7	66.7	65.1	63.8	62.3
Avg. Dist. to Rail [m]	2.9	0.4	0.7	1.5	2.9	7.0
Avg. Stride Freq. [Hz]	2.4	2.6	2.6	2.6	2.6	2.6
Avg. Stride Length [m]	5.1	7.0	6.9	6.8	6.4	6.1



Report Created: Sat 4 February 2023 15:45 GMT+10

Ranking at each section and finish []

No data available at this section -0----

No data available NA



Page 3/8



Horse/Jockey Name	Exlover
Final Rank	3
Fastest Section Time (Section)	0:08.43 (Overall)
Top Speed [km/h] (Section)	66.7 (1000m)
Race State	Finished

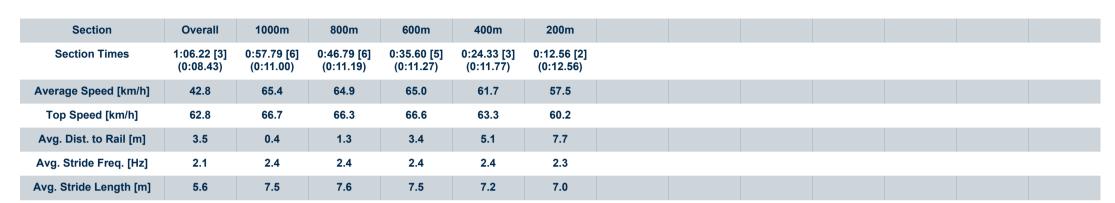


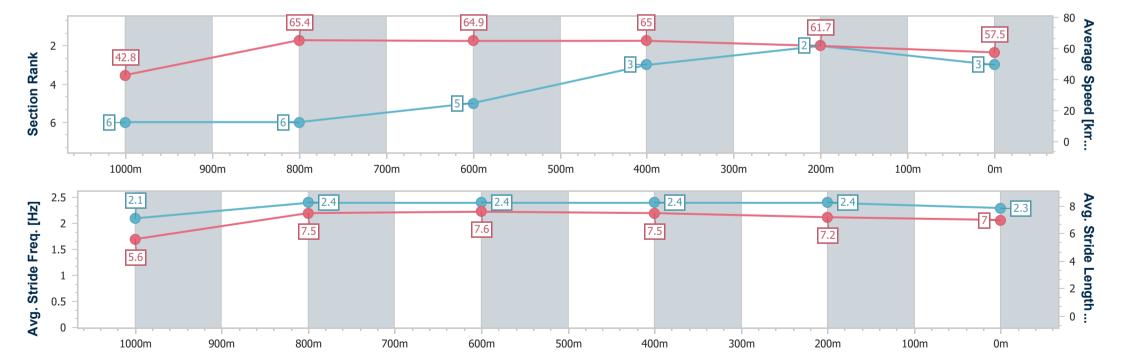
Race 4: INTERFACE LANDSCAPES BENCHMARK 65 Handicap AQUIS PARK



04 February 2023 - 15:29

Track Rating: Synthetic, Weather: Showers, Rail Position: True





Report Created: Sat 4 February 2023 15:45 GMT+10

[] Ranking at each section and finish

No data available at this section

NA No data available



Page 4/8



Horse/Jockey Name	Alf's Magic
Final Rank	4
Fastest Section Time (Section)	0:08.18 (Overall)
Top Speed [km/h] (Section)	67.5 (1000m)
Race State	Finished



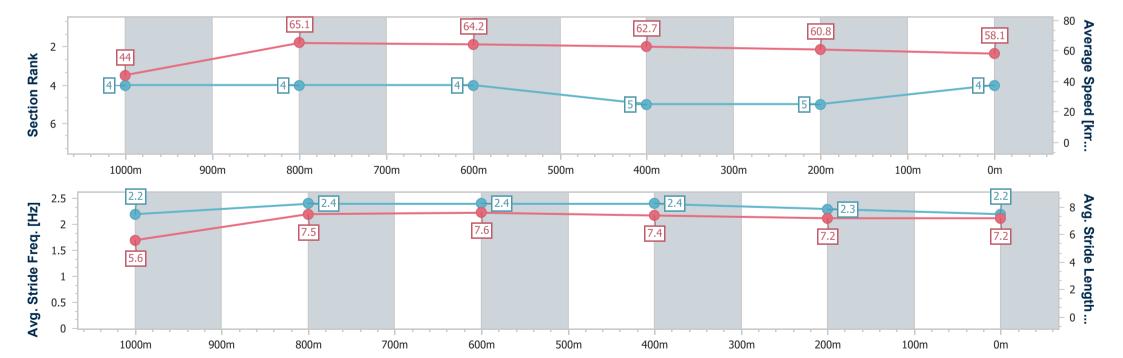
Race 4: INTERFACE LANDSCAPES BENCHMARK 65 Handicap AQUIS PARK



04 February 2023 - 15:29

Track Rating: Synthetic, Weather: Showers, Rail Position: True

Section	Overall	1000m	800m	600m	400m	200m
Section Times	1:06.49 [4] (0:08.18)	0:58.31 [4] (0:11.11)	0:47.20 [4] (0:11.24)	0:35.96 [4] (0:11.60)	0:24.36 [5] (0:11.90)	0:12.46 [5] (0:12.46)
Average Speed [km/h]	44.0	65.1	64.2	62.7	60.8	58.1
Top Speed [km/h]	62.3	67.5	65.5	65.3	61.3	61.0
Avg. Dist. to Rail [m]	5.6	2.0	0.7	1.4	3.7	5.7
Avg. Stride Freq. [Hz]	2.2	2.4	2.4	2.4	2.3	2.2
Avg. Stride Length [m]	5.6	7.5	7.6	7.4	7.2	7.2



Report Created: Sat 4 February 2023 15:45 GMT+10

Ranking at each section and finish []

No data available at this section -0----

NA No data available



Page 5/8



Horse/Jockey Name	Wine Not Roses
Final Rank	5
Fastest Section Time (Section)	0:08.06 (Overall)
Top Speed [km/h] (Section)	65.8 (1000m)
Race State	Finished



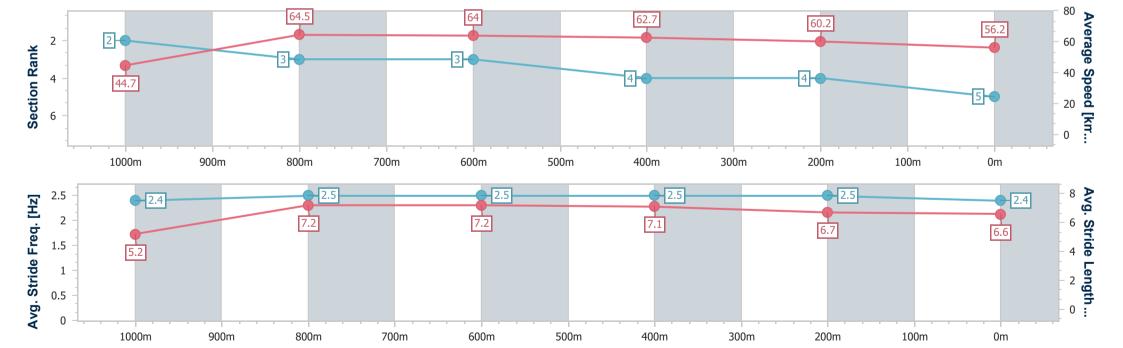
Race 4: INTERFACE LANDSCAPES BENCHMARK 65 Handicap AQUIS PARK



04 February 2023 - 15:29

Track Rating: Synthetic, Weather: Showers, Rail Position: True

	Section	Overall	1000m	800m	600m	400m	200m
	Section Times	1:06.80 [5] (0:08.06)	0:58.74 [2] (0:11.16)	0:47.58 [3] (0:11.28)	0:36.30 [3] (0:11.53)	0:24.77 [4] (0:11.97)	0:12.80 [4] (0:12.80)
Ave	erage Speed [km/h]	44.7	64.5	64.0	62.7	60.2	56.2
Т	op Speed [km/h]	62.7	65.8	65.2	65.3	62.9	59.7
Av	g. Dist. to Rail [m]	1.9	0.3	0.6	1.0	1.0	3.3
Avg	g. Stride Freq. [Hz]	2.4	2.5	2.5	2.5	2.5	2.4
Avg	. Stride Length [m]	5.2	7.2	7.2	7.1	6.7	6.6



Report Created: Sat 4 February 2023 15:45 GMT+10

Ranking at each section and finish []

No data available at this section -0----

No data available NA



Page 6/8



Horse/Jockey Name	Dream Entity
Final Rank	6
Fastest Section Time (Section)	0:08.35 (Overall)
Top Speed [km/h] (Section)	67.4 (600m)
Race State	Finished



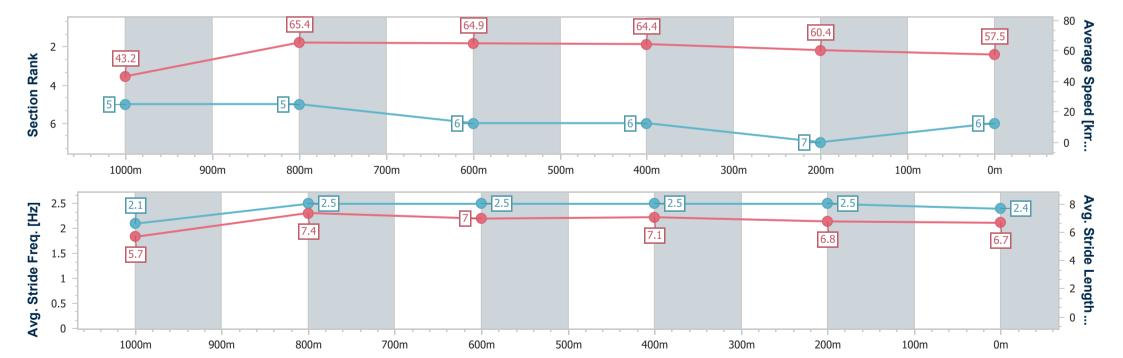
Race 4: INTERFACE LANDSCAPES BENCHMARK 65 Handicap AQUIS PARK



04 February 2023 - 15:29

Track Rating: Synthetic, Weather: Showers, Rail Position: True

Section	Overall	1000m	800m	600m	400m	200m
Section Times	1:06.90 [6] (0:08.35)	0:58.55 [5] (0:11.08)	0:47.47 [5] (0:11.31)	0:36.16 [6] (0:11.48)	0:24.68 [6] (0:12.11)	0:12.57 [7] (0:12.57)
Average Speed [km/h]	43.2	65.4	64.9	64.4	60.4	57.5
Top Speed [km/h]	62.3	67.3	67.2	67.4	61.9	60.0
Avg. Dist. to Rail [m]	5.8	1.6	3.7	5.4	6.6	7.7
Avg. Stride Freq. [Hz]	2.1	2.5	2.5	2.5	2.5	2.4
Avg. Stride Length [m]	5.7	7.4	7.0	7.1	6.8	6.7



Report Created: Sat 4 February 2023 15:45 GMT+10

Ranking at each section and finish []

No data available at this section -0----

NA No data available



Page 7/8



Horse/Jockey Name	Dubai Nights
Final Rank	7
Fastest Section Time (Section)	0:08.12 (Overall)
Top Speed [km/h] (Section)	67.7 (1000m)
Race State	Finished



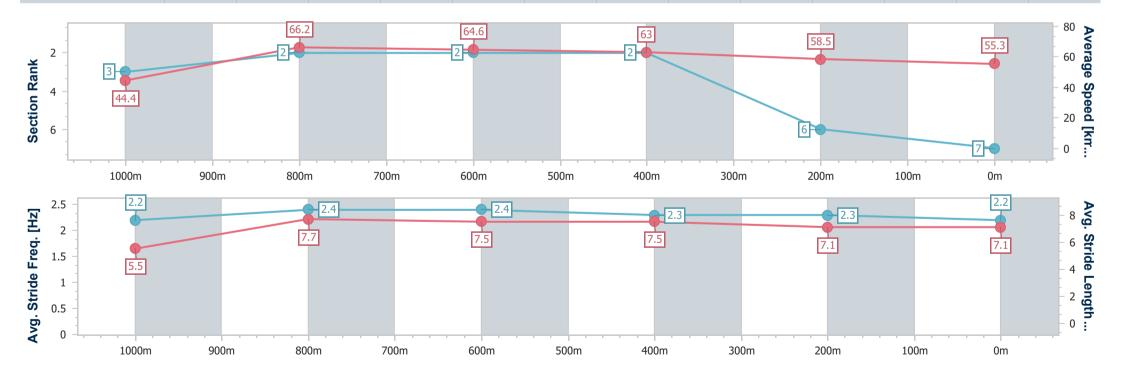
Race 4: INTERFACE LANDSCAPES BENCHMARK 65 Handicap AQUIS PARK



04 February 2023 - 15:29

Track Rating: Synthetic, Weather: Showers, Rail Position: True

Section	Overall	1000m	800m	600m	400m	200m
Section Times	1:07.17 [7] (0:08.12)	0:59.05 [3] (0:10.89)	0:48.16 [2] (0:11.23)	0:36.93 [2] (0:11.57)	0:25.36 [2] (0:12.35)	0:13.01 [6] (0:13.01)
Average Speed [km/h]	44.4	66.2	64.6	63.0	58.5	55.3
Top Speed [km/h]	65.1	67.7	65.5	65.5	59.9	57.5
Avg. Dist. to Rail [m]	3.2	0.6	1.8	2.3	3.1	5.1
Avg. Stride Freq. [Hz]	2.2	2.4	2.4	2.3	2.3	2.2
Avg. Stride Length [m]	5.5	7.7	7.5	7.5	7.1	7.1



Report Created: Sat 4 February 2023 15:45 GMT+10

Ranking at each section and finish []

No data available at this section -0----

NA No data available



Page 8/8