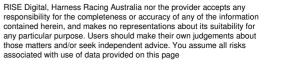


Visual positions in race at 2nd Quarter

Visual positions in race at 3nd Quarter



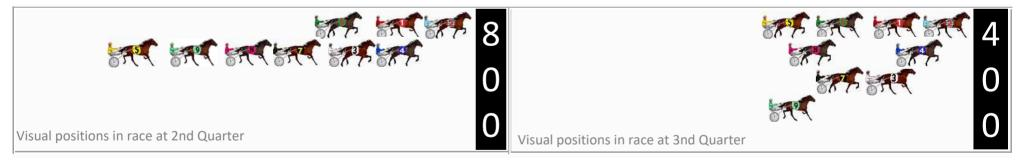




Marburg Race 2 Distance 2200m

Tuesday, 22 October 2024

Gross Time: 2:17.80 First Qtr: 30.10s Second Qtr: 31.20s Third Qtr: 29.20s Fourth Qtr: 30.60s MileRate: 1:59.80 LeadTime: 16.70s DATA TABLE: 800 / 400 Posi's are position from leader and (how wide the horse was at that position) NoHorse Plc Mar 800 Posi 400 Posi Time 3rd Qtr 4th Qt **Finish Position and metres gained** BEEF CITY STARZZZ First Arrow shows distance gain/loss from 2nd Qtr to 3rd Qtr. 2 0.0m (0) 0.0m (0) 2:17.80 29.20s 30.60s 1 0.0m 0.0 Second Arrow shows distance gain/loss from 3rd Qtr to Finish Blue arrow indicates best gain in these quarters. MONTEREY JACK 2 12.1m (1) 8.6m (2) 2:17.94 28.96s 30.10s 1.7m MACH TORQUE 1 3 3.9m 3.9m (0) 4.0m (0) 2:18.11 29.22s 30.61s JET FORCE 4 4 4.3m 3.9m (1) 2.2m (1) 2:18.14 29.08s 30.78s **BLING THE LUCK** 6 5 29.20s 30.39s 5.4m 8.8m (0) 8.6m (0) 2:18.23 9 ALTANA BLUE 6 8.2m 20.4m (1) 12.4m (3) 2:18.46 28.64s 30.34s CHARLEVOIX 5 7 10.2m 25.4m (1) 12.9m (0) 2:18.62 28.32s 30.46s ARE YOU WITH ME 3 8 28.98s 31.08s 10.3m 7.7m (1) 4.6m (2) 2:18.62 AUNTY FRANCES 8 9 16.8m 16.0m (1) 10.8m (1) 2:19.15 28.84s 31.15s





Marburg Race 3 Distance 1850m

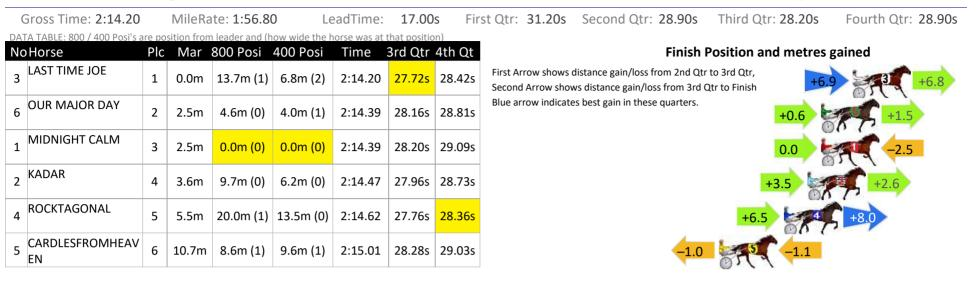


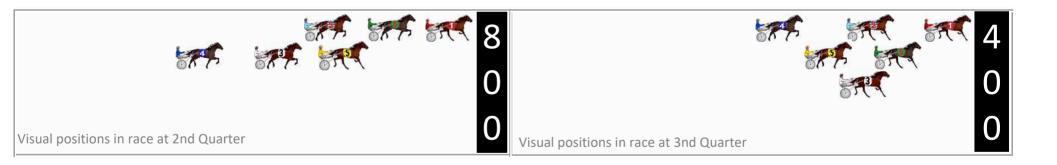
RISE Digital, Harness Racing Australia nor the provider accepts any responsibility for the completeness or accuracy of any of the information contained herein, and makes no representations about its suitability for any particular purpose. Users should make their own judgements about those matters and/or seek independent advice. You assume all risks associated with use of data provided on this page

Tuesday, 22 October 2024

Marburg Race 4 Distance 1850m

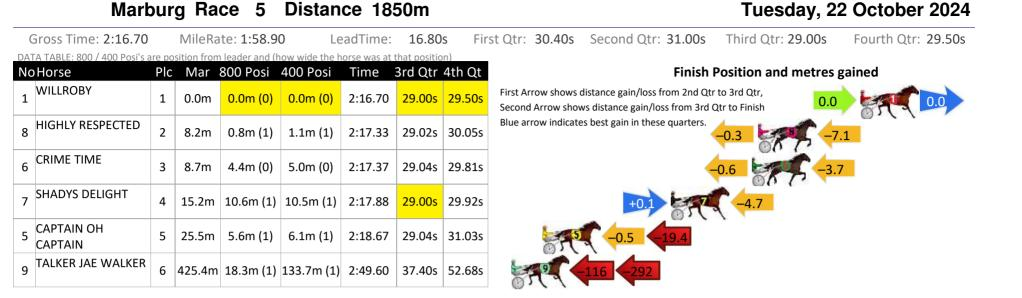
Tuesday, 22 October 2024

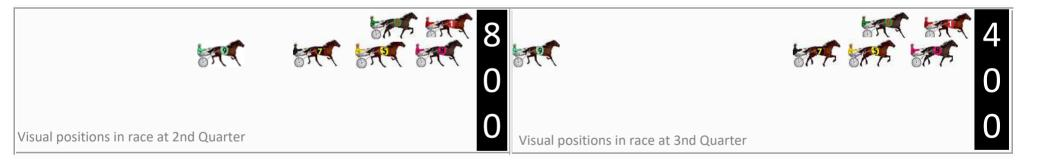








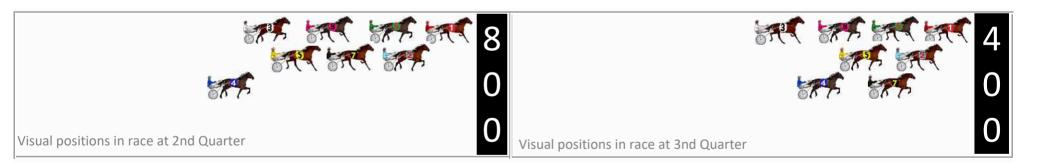








Gross Time: 2:16.90 First Qtr: 32.70s Second Qtr: 30.90s Third Qtr: 28.60s Fourth Qtr: 28.40s MileRate: 1:59.10 LeadTime: 16.30s DATA TABLE: 800 / 400 Posi's are position from leader and (how wide the horse was at that position) NoHorse Plc Mar 800 Posi 400 Posi Time 3rd Qtr 4th Qt **Finish Position and metres gained** MOUNT HERCULES First Arrow shows distance gain/loss from 2nd Qtr to 3rd Qtr. 0.0m (0) 0.0m (0) 2:16.90 28.60s 28.40s 1 0.0m 0.0 Second Arrow shows distance gain/loss from 3rd Qtr to Finish Blue arrow indicates best gain in these quarters. STUDLEIGH MARK 6 2 4.5m (0) 4.2m (0) 2:17.17 28.58s 28.37s 3.6m ROCKNROLL TIMES 2 3 3.8m 3.4m (1) 2.3m (1) 2:17.18 28.52s 28.52s ARTFUL MAID 5 12.4m (1) 6.8m (1) 4 8.7m 2:17.55 28.20s 28.57s YES YOU MAY 8 5 28.52s 28.50s 9.4m 9.6m (0) 8.5m (0) 2:17.60 7 DANIEL BOOM 6 12.9m 7.9m (1) 4.5m (2) 2:17.86 28.36s 29.04s LITTLEMICKEY З 7 16.8m 14.6m (0) 13.6m (0) 2:18.15 28.52s 28.69s MISS MIA Δ 8 19.9m 17.5m (2) 10.2m (2) 2:18.38 28.08s 29.16s



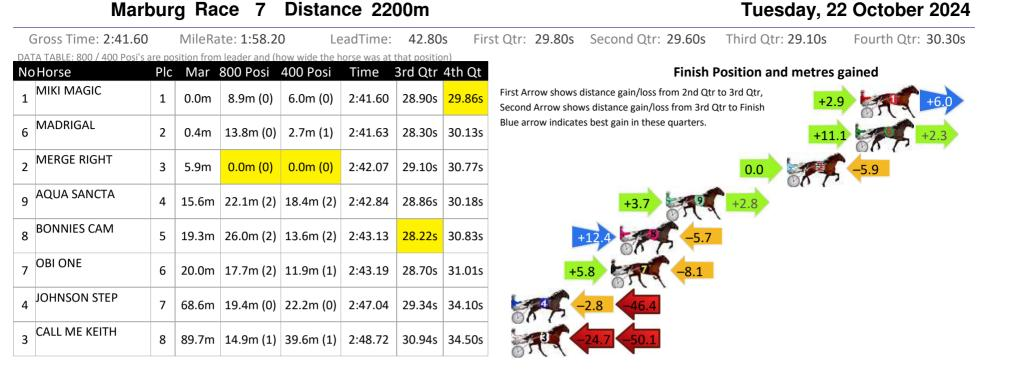



Marburg Race 6 Distance 1850m



RISE Digital, Harness Racing Australia nor the provider accepts any responsibility for the completeness or accuracy of any of the information contained herein, and makes no representations about its suitability for any particular purpose. Users should make their own judgements about those matters and/or seek independent advice. You assume all risks associated with use of data provided on this page

Tuesday, 22 October 2024









Marburg Race 8 Distance 1850m

Tuesday, 22 October 2024

Gross Time: 2:12.70		MileRa	nte: 1:55.4	0 Le	adTime:	16.50	s Fir	rst Qtr: 30.00s Second Qtr: 28.90s Third Qtr: 27.40s Fourth Qtr: 29.90s
DATA TABLE: 800 / 400 Posi's	are po							
NoHorse	Plc	Mar	800 Posi	400 Posi	Time	3rd Qtr	4th Qt	Finish Position and metres gained
2 KELLOSHIEL	1	0.0m	0.0m (0)	0.0m (0)	2:12.70	27.40s	29.90s	First Arrow shows distance gain/loss from 2nd Qtr to 3rd Qtr, Second Arrow shows distance gain/loss from 3rd Qtr to Finish
8 ARNOLD STREET	2	34.3m	29.7m (1)	29.8m (0)	2:15.39	27.50s	30.47s	Blue arrow indicates best gain in these quarters. -0.1 -4.5
9 B MAC C	3	36.1m	37.6m (1)	42.1m (1)	2:15.53	27.84s	29.73s	-4.5 +6.0
7 ZACH LOWE	4	43.5m	30.5m (0)	39.9m (2)	2:16.11	28.16s	30.47s	-9.4 -3.6
6 LONDON LADY	5	60.9m	25.8m (0)	42.7m (0)	2:17.47	28.68s	31.63s	
4 IMA BEACH BABE	6	61.8m	49.9m (0)	59.0m (1)	2:17.54	28.20s	30.54s	-9.1 -2.8
5 ARTISTIC SAINT	7	65.7m	44.6m (0)	51.1m (0)	2:17.85	28.00s	31.41s	
1 OLLIE OLLIE	8	87.2m	35.2m (0)	55.0m (0)	2:19.53	28.92s	32.81s	-19.8 -32.2

