Marburg Race 1 Distance 1850m

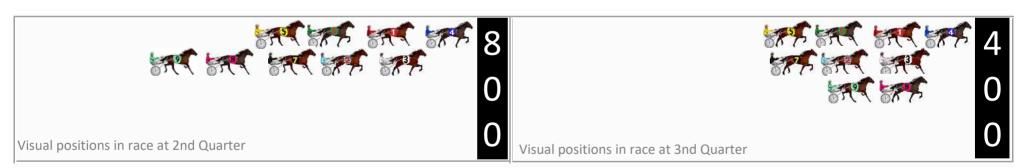
Sunday, 14 July 2024

Gross Time: 2:22.90 MileRate: 2:04.30 LeadTime: 17.20s First Qtr: 31.40s Second Qtr: 32.10s Third Qtr: 30.60s Fourth Qtr: 31.60s

DATA TABLE: 800 / 400 Posi's are position from leader and (how wide the horse was at that position)

	Horse	Plc			400 Posi		3rd Qtr	
9	MACH TORQUE	1	0.0m	22.1m (1)	7.8m (2)	2:22.90	29.52s	31.00s
4	DESTINY BLUES	2	5.2m	0.0m (0)	0.0m (0)	2:23.33	30.60s	32.03s
8	COBBLER LANE	3	8.2m	17.6m (1)	3.6m (2)	2:23.58	29.54s	32.00s
1	ALWAYS AT NIGHT	4	10.2m	4.7m (0)	4.1m (0)	2:23.74	30.56s	32.12s
6	LEFT TO ROCKNROLL	5	11.5m	9.5m (0)	8.8m (0)	2:23.85	30.56s	31.87s
5	WHATA CHALLENGE	6	16.1m	13.7m (0)	12.9m (0)	2:24.23	30.56s	31.93s
3	CHANG	7	20.7m	3.7m (1)	3.6m (1)	2:24.61	30.60s	33.03s
7	DONT YOUBE NAUGHTY	8	21.3m	12.6m (1)	12.4m (1)	2:24.66	30.60s	32.40s
2	BABY GINNIE	9	31.7m	8.4m (1)	8.3m (1)	2:25.52	30.60s	33.58s

Finish Position and metres gained First Arrow shows distance gain/loss from 2nd Qtr to 3rd Qtr, Second Arrow shows distance gain/loss from 3rd Qtr to Finish Blue arrow indicates best gain in these quarters. 0.0 4 -5.2 +14.3 +7.8 +7.8 H14.3 +7.8 +7.8 +14.3 +7.8 +14.3 +7.8 +14.3 +7.8 +7.8 +14.3 +7.8 +14.3 +7.8 +7.8 +14.3 +7.8 +7.8 +14.3 +7.8 +7.8 +14.3 -5.2 +14.0 -4.6 +0.6 -5.2 +14.0 -4.6 +0.1 +0.7 -2.7 +0.1 +0.2 -8.9 +0.1 -8.9







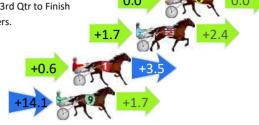
Gross Time: 2:21.70 MileRate: 2:03.20 LeadTime: 16.70s First Qtr: 32.50s Second Qtr: 30.60s Third Qtr: 30.20s Fourth Qtr: 31.70s

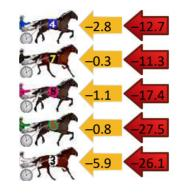
DATA TABLE: 800 / 400 Posi's are position from leader and (how wide the horse was at that position)

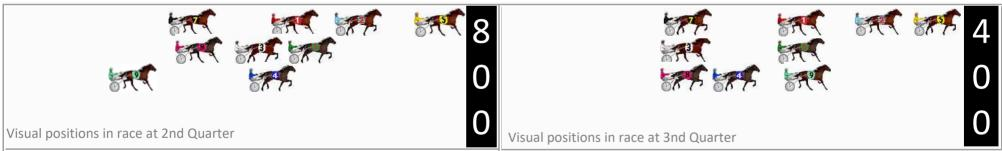
No) Horse	Plc		800 Posi	400 Posi		3rd Qtr	
5	THIS PUNTER ROCKS	1	0.0m	0.0m (0)	0.0m (0)	2:21.70	30.20s	31.70s
2	SPORTS MODE	2	2.3m	6.4m (0)	4.7m (0)	2:21.89	30.08s	31.53s
1	THE SQUARE DANCER	3	7.4m	11.5m (0)	10.9m (0)	2:22.31	30.18s	31.47s
9	FLY BURRA	4	8.7m	24.5m (2)	10.4m (2)	2:22.42	29.16s	31.62s
4	NOTTA LOUCZAR	5	28.8m	13.3m (2)	16.1m (2)	2:24.08	30.44s	32.84s
7	ANYTHINGFORADOLL AR	6	31.3m	19.7m (0)	20.0m (0)	2:24.29	30.26s	32.75s
8	THE EMULATOR	7	37.7m	19.2m (1)	20.3m (2)	2:24.82	30.32s	33.26s
6	LIGHT UP LOVEY	8	38.4m	10.1m (1)	10.9m (1)	2:24.88	30.28s	34.04s
3	MISTY RULER	9	46.4m	14.4m (1)	20.3m (1)	2:25.54	30.68s	33.98s

Finish Position and metres gained First Arrow shows distance gain/loss from 2nd Qtr to 3rd Qtr,

First Arrow shows distance gain/loss from 2nd Qtr to 3rd Qtr, Second Arrow shows distance gain/loss from 3rd Qtr to Finish Blue arrow indicates best gain in these quarters.









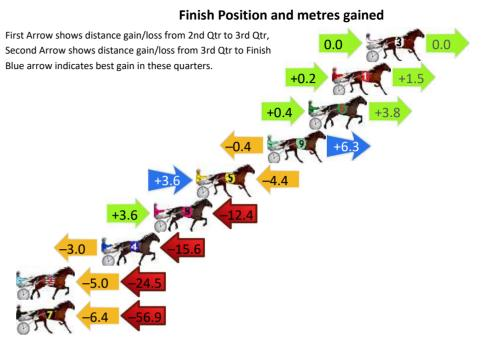
Marburg Race 3 Distance 1850m


Sunday, 14 July 2024

Gross Time: 2:21.50 MileRate: 2:03.10 LeadTime: 16.60s First Qtr: 32.10s Second Qtr: 32.00s Third Qtr: 30.10s Fourth Qtr: 30.70s

DATA TABLE: 800 / 400 Posi's are position from leader and (how wide the horse was at that position)

No	Horse	Plc	Mar	800 Posi	400 Posi	Time	3rd Qtr	4th Qt
3	OLD ENGLISH	1	0.0m	0.0m (0)	0.0m (0)	2:21.50	30.10s	30.70s
1	MARKSMAN	2	2.7m	4.4m (0)	4.2m (0)	2:21.72	30.09s	30.59s
6	SHEZAMATERIALGIRL	3	4.6m	8.8m (0)	8.4m (0)	2:21.87	30.07s	30.41s
9	TROUPER JUJON	4	7.9m	13.8m (0)	14.2m (0)	2:22.13	30.13s	30.22s
5	MELODYS MISCHIEF	5	13.6m	12.8m (2)	9.2m (2)	2:22.59	29.82s	31.04s
8	COULD IT BE ME	6	17.0m	8.2m (2)	4.6m (2)	2:22.87	29.82s	31.65s
4	TAPTHEKEG	7	21.2m	2.6m (1)	5.6m (1)	2:23.20	30.32s	31.89s
2	SARIE MARAIS	8	36.3m	6.8m (1)	11.8m (1)	2:24.42	30.46s	32.57s
7	JAYDES TERROR	9	74.1m	10.8m (1)	17.2m (1)	2:27.45	30.54s	35.04s









Marburg Race 4 Distance 1850m

Sunday, 14 July 2024

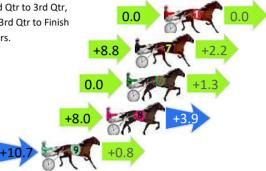
Gross Time: 2:22.50 MileRate: 2:04.00 LeadTime: 17.10s First Qtr: 31.80s Second Qtr: 33.00s Third Qtr: 30.30s Fourth Qtr: 30.30s

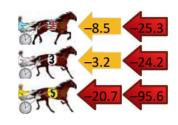
DATA TABLE: 800 / 400 Posi's are position from leader and (how wide the horse was at that position)

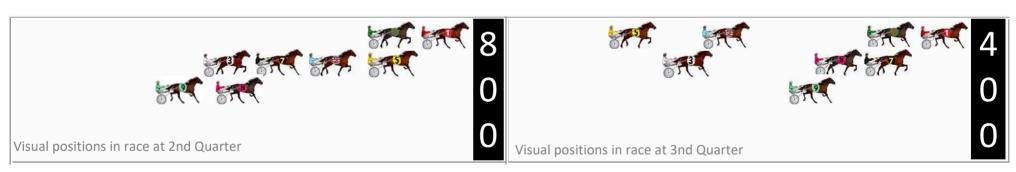
	Horse	Plc	0101011 11 011	800 Posi		Time	3rd Qtr	
1	MOLLIDOR	1	0.0m	0.0m (0)	0.0m (0)	2:22.50	30.30s	30.30s
7	CONVAIR HUSTLER	2	2.3m	13.3m (1)	4.5m (1)	2:22.68	29.64s	30.14s
6	MAMMALS DESTINY	3	3.0m	4.3m (0)	4.3m (0)	2:22.74	30.30s	30.22s
8	CHARLIE CHUCKLES	4	4.6m	16.5m (2)	8.5m (1)	2:22.86	29.70s	30.02s
9	SAINT LOUIS BEAT	5	9.8m	21.3m (2)	10.6m (2)	2:23.28	29.50s	30.28s
2	LORD DENZEL	6	42.8m	9.0m (1)	17.5m (0)	2:25.90	30.94s	32.38s
3	BEYONSKI	7	44.9m	17.5m (1)	20.7m (1)	2:26.06	30.54s	32.30s
5	PABLOS ART	8	120.6m	4.3m (1)	25.0m (0)	2:32.07	31.86s	37.99s

Finish Position and metres gained

First Arrow shows distance gain/loss from 2nd Qtr to 3rd Qtr, Second Arrow shows distance gain/loss from 3rd Qtr to Finish Blue arrow indicates best gain in these quarters.









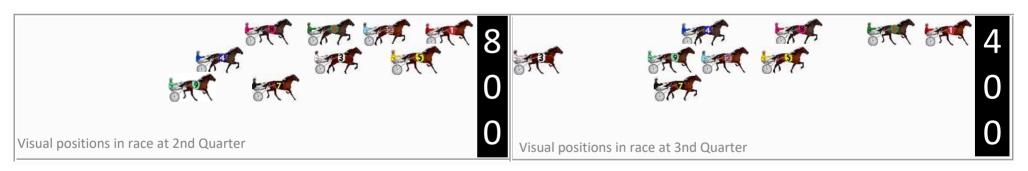


Gross Time: 2:20.00 MileRate: 2:01.80 LeadTime: 16.60s First Qtr: 32.00s Second Qtr: 31.20s Third Qtr: 28.90s Fourth Qtr: 31.30s

DATA TABLE: 800 / 400 Posi's are position from leader and (how wide the horse was at that position)

	Horse	Plc		800 Posi			3rd Qtr	
6	FUNNILY ENOUGH	1	0.0m	9.5m (0)	4.6m (0)	2:20.00	28.56s	30.96s
1	ROCKIN CHIKA	2	5.8m	0.0m (0)	0.0m (0)	2:20.47	28.90s	31.77s
5	SHEZ ALL STYLE	3	14.8m	2.8m (1)	13.1m (1)	2:21.21	29.68s	31.53s
2	JET FORCE	4	15.9m	5.0m (0)	17.9m (1)	2:21.30	29.88s	31.26s
8	GUY LOOKS GOOD	5	17.7m	14.5m (0)	12.0m (0)	2:21.45	28.76s	31.85s
9	AQUA CRUISER	6	22.4m	20.6m (2)	22.2m (1)	2:21.83	29.08s	31.47s
7	CRIME TIME	7	22.8m	13.9m (2)	21.7m (2)	2:21.87	29.52s	31.55s
4	ENZED FLYER	8	23.6m	18.4m (1)	19.5m (0)	2:21.93	29.04s	31.77s
3	THIS YANKEE ROCKS	9	127.5m	8.9m (1)	85.0m (1)	2:30.43	34.62s	35.37s

Finish Position and metres gained First Arrow shows distance gain/loss from 2nd Qtr to 3rd Qtr, Second Arrow shows distance gain/loss from 3rd Qtr to Finish Blue arrow indicates best gain in these quarters. 0.0 -5.8 -10.3 5 -1.7 -12.9 +2.5 -5.7 -1.6 -0.2 -7.8 -1.1 -1.1 -4.1







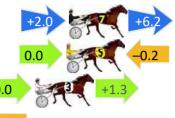
Gross Time: 2:48.50 MileRate: 2:02.70 LeadTime: 46.60s First Qtr: 30.50s Second Qtr: 30.60s Third Qtr: 29.80s Fourth Qtr: 31.00s

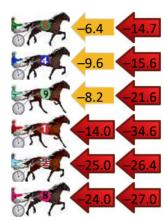
DATA TABLE: 800 / 400 Posi's are position from leader and (how wide the horse was at that position)

No	Horse	Plc	Mar	800 Posi	400 Posi	Time	3rd Qtr	4th Qt
7	KISS ON THE BEACH	1	0.0m	8.2m (0)	6.2m (2)	2:48.50	29.66s	30.52s
5	ONE LAST ROLL	2	0.2m	0.0m (0)	0.0m (0)	2:48.52	29.80s	31.02s
3	ALTANA BLUE	3	2.7m	4.0m (0)	4.0m (0)	2:48.72	29.80s	30.90s
10	ITZMINEONTHELINE	4	11.6m	1.0m (1)	2.4m (1)	2:49.44	29.89s	31.71s
6	DOOLITTLE DOOZZIE	5	31.3m	10.2m (1)	16.6m (0)	2:51.04	30.26s	32.13s
4	MISS PAU	6	31.4m	6.2m (1)	15.8m (1)	2:51.05	30.50s	32.20s
9	YEP GOT CHOOKS	7	43.4m	13.6m (2)	21.8m (1)	2:52.02	30.39s	32.66s
1	SHAKATIE	8	74.6m	26.0m (0)	40.0m (0)	2:54.55	30.81s	33.67s
2	WESTERN ACTION	9	101.4m	50.0m (0)	75.0m (0)	2:56.72	31.65s	33.03s
8	JOHNSON STEP	10	107.0m	56.0m (0)	80.0m (0)	2:57.17	31.57s	33.08s

Finish Position and metres gained

First Arrow shows distance gain/loss from 2nd Qtr to 3rd Qtr, Second Arrow shows distance gain/loss from 3rd Qtr to Finish Blue arrow indicates best gain in these quarters.





SAC SAC	8 7 7 7 8 0		4
Visual positions in race at 2nd	Quarter Visual posit	ions in race at 3nd Quarter	0





Marburg Race 7 Distance 1850m

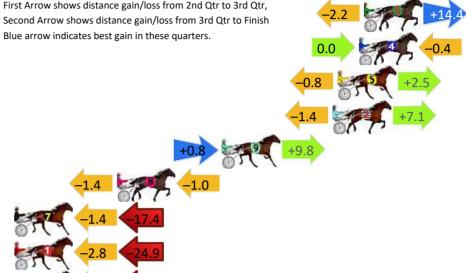
Sunday, 14 July 2024


Third Qtr: 29.20s Gross Time: 2:19.20 MileRate: 2:01.10 First Qtr: 30.80s Second Qtr: 30.90s Fourth Qtr: 31.80s LeadTime: 16.50s

DATA TABLE: 800 / 400 Posi's are position from leader and (how wide the horse was at that position)

	Horse	Plc		800 Posi	400 Posi	Time	3rd Qtr	4th Qt
6	MILLIEWOOD	1	0.0m	12.2m (0)	14.4m (0)	2:19.20	29.41s	30.66s
4	OLLIE ONE SHOT	2	0.4m	0.0m (0)	0.0m (0)	2:19.23	29.20s	31.83s
5	MY SECRET BEACH	3	2.1m	3.8m (1)	4.6m (1)	2:19.37	29.27s	31.60s
2	MY ULTIMATE HESTON	4	2.5m	8.2m (0)	9.6m (1)	2:19.41	29.33s	31.24s
9	TOMMY BLIGH	5	11.4m	22.0m (1)	21.2m (1)	2:20.15	29.17s	31.03s
8	TINSEL TIARA	6	19.8m	17.4m (1)	18.8m (0)	2:20.84	29.30s	31.88s
7	VANITY BAY	7	31.2m	12.4m (1)	13.8m (2)	2:21.79	29.25s	33.18s
1	NIGHT NINJA	8	31.9m	4.2m (0)	7.0m (0)	2:21.85	29.33s	33.77s
3	AUNTY FRANCES	9	40.3m	7.8m (1)	15.0m (1)	2:22.55	29.66s	33.80s

Finish Position and metres gained First Arrow shows distance gain/loss from 2nd Qtr to 3rd Qtr,









Sunday, 14 July 2024

Gross Time: 2:19.70 MileRate: 2:01.50 LeadTime: 16.40s First Qtr: 31.10s Second Qtr: 31.80s Third Qtr: 29.00s Fourth Qtr: 31.40s

DATA TABLE: 800 / 400 Posi's are position from leader and (how wide the horse was at that position)

No	Horse	Plc		800 Posi	400 Posi		3rd Qtr	
3	THE GROGMOTHER	1	0.0m	0.0m (0)	0.0m (0)	2:19.70	29.00s	31.40s
4	EPIC ORION	2	0.4m	15.0m (1)	7.5m (2)	2:19.73	28.48s	30.87s
7	YANKEE C J	3	1.9m	3.3m (1)	4.3m (1)	2:19.86	29.08s	31.24s
6	TRALEE MAXIE	4	3.2m	9.4m (0)	9.1m (0)	2:19.96	29.00s	30.98s
2	ROCKNROLL MAX	5	3.3m	4.4m (0)	4.5m (0)	2:19.97	29.02s	31.33s
9	JILLIBY PANDA	6	26.3m	20.0m (0)	17.1m (0)	2:21.86	28.84s	32.28s
5	CORNISH SMUGGLER	7	26.6m	9.7m (1)	13.3m (1)	2:21.88	29.30s	32.58s
1	GIDUP CAPTAIN	8	35.6m	19.4m (1)	17.1m (2)	2:22.62	28.88s	33.04s
8	ROYAL WINKLE	9	140.7m	84.9m (0)	93.5m (0)	2:31.25	29.90s	35.93s

Finish Position and metres gained

First Arrow shows distance gain/loss from 2nd Qtr to 3rd Qtr, Second Arrow shows distance gain/loss from 3rd Qtr to Finish Blue arrow indicates best gain in these quarters.

+7.5 +7.1 +0.3 +5.9



