
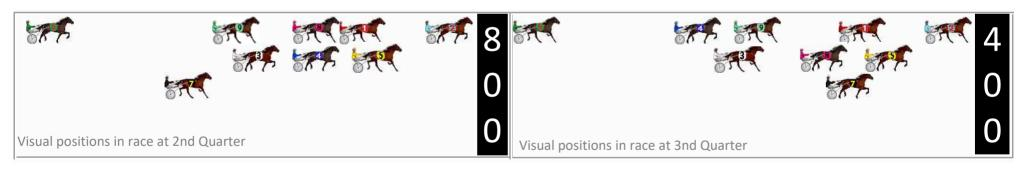
Gross Time: 2:18.50 MileRate: 2:00.50 LeadTime: 16.00s First Qtr: 30.90s Second Qtr: 30.60s Third Qtr: 30.10s Fourth Qtr: 30.90s

	Horse	Plc			400 Posi		3rd Qtr	
2	BUCKLEUP	1	0.0m	0.0m (0)	0.0m (0)	2:18.50	30.10s	30.90s
7	AIR BORN	2	9.2m	20.9m (2)	7.9m (2)	2:19.24	29.14s	31.04s
1	LIGHT UP LOVEY	3	10.9m	7.0m (0)	6.9m (0)	2:19.38	30.10s	31.26s
8	LET ME AT IT	4	11.5m	10.7m (0)	10.0m (1)	2:19.43	30.06s	31.07s
9	ALLSHECANBE	5	19.6m	17.1m (0)	15.3m (0)	2:20.08	29.98s	31.32s
5	KINGSBURY	6	22.5m	5.9m (1)	4.8m (1)	2:20.32	30.02s	32.36s
3	MELTON SCHLEGER	7	26.2m	15.5m (1)	16.9m (1)	2:20.62	30.22s	31.74s
4	STUDLEIGH RED	8	46.7m	10.7m (1)	20.1m (0)	2:22.27	30.82s	33.15s
6	NITE IRENE	9	67.2m	54.5m (0)	43.8m (0)	2:23.93	29.34s	33.01s









Marburg Race 2 Distance 1850m

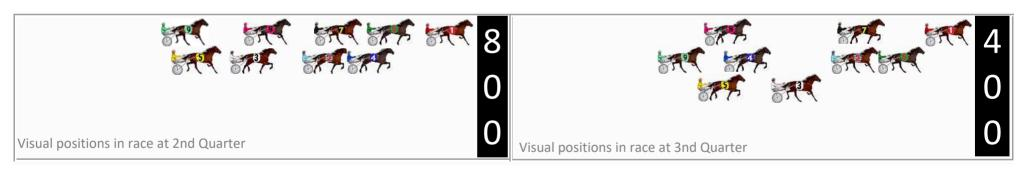
Sunday, 23 June 2024

Gross Time: 2:18.40 MileRate: 2:00.40 LeadTime: 16.30s First Qtr: 31.20s Second Qtr: 30.80s Third Qtr: 30.80s Fourth Qtr: 29.30s

DATA TABLE: 800 / 400 Posi's are position from leader and (how wide the horse was at that position)

	Horse	Plc			400 Posi		3rd Qtr	
1	TRUE ORIGINS	1	0.0m	0.0m (0)	0.0m (0)	2:18.40	30.80s	29.30s
7	KIWI ROYALTY	2	6.8m	8.9m (0)	7.0m (0)	2:18.92	30.64s	29.30s
6	THIS YANKEE ROCKS	3	12.3m	4.7m (0)	3.8m (1)	2:19.35	30.72s	29.97s
2	FINANCIAL BURDEN	4	19.3m	9.9m (1)	7.5m (1)	2:19.88	30.60s	30.22s
5	OLLIE ONE SHOT	5	21.4m	20.4m (1)	18.2m (2)	2:20.04	30.60s	29.58s
3	ENZED FLYER	6	25.8m	15.7m (1)	12.3m (2)	2:20.38	30.52s	30.36s
8	ASCOT ANNIE	7	38.3m	14.6m (0)	17.7m (0)	2:21.34	31.00s	30.92s
9	SHEZAMATERIALGIRL	8	47.0m	21.2m (0)	21.4m (1)	2:22.01	30.78s	31.31s
4	SHES CLASSY	9	79.2m	6.3m (1)	16.1m (1)	2:24.49	31.52s	34.19s

Finish Position and metres gained First Arrow shows distance gain/loss from 2nd Qtr to 3rd Qtr, Second Arrow shows distance gain/loss from 3rd Qtr to Finish Blue arrow indicates best gain in these quarters. +1.9 +0.2 +0.2 +0.2 +0.2 +1.8 +2.2 5 -3.2 3 +3.4 -13.5 -3.1 -20.6 9 -0.2 -25.6 -9.8 -63.1





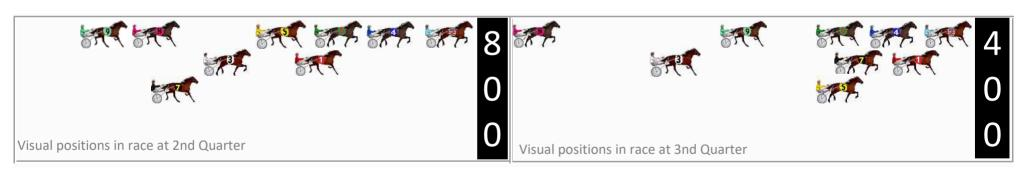


Gross Time: 2:18.90 MileRate: 2:00.90 LeadTime: 15.90s First Qtr: 29.20s Second Qtr: 30.80s Third Qtr: 31.50s Fourth Qtr: 31.50s

DATA TABLE: 800 / 400 Posi's are position from leader and (how wide the horse was at that position)

	Horse	Plc			400 Posi		3rd Qtr	
5	CHANCELESS CENTURY	1	0.0m	13.6m (0)	8.7m (2)	2:18.90	31.14s	30.82s
2	CALCULATED RISK	2	0.5m	0.0m (0)	0.0m (0)	2:18.94	31.50s	31.54s
6	MAJOR TRALEE	3	5.0m	8.9m (0)	8.7m (0)	2:19.31	31.50s	31.23s
4	FANTASY BLASTER	4	5.1m	4.7m (0)	4.4m (0)	2:19.32	31.48s	31.58s
7	CHARLIE CHUCKLES	5	16.4m	22.0m (2)	7.2m (1)	2:20.25	30.38s	32.29s
1	MILLY AN EYRE	6	18.4m	10.5m (1)	2.6m (1)	2:20.41	30.90s	32.81s
9	SAINT LOUIS BEAT	7	33.8m	27.7m (0)	16.4m (0)	2:21.68	30.66s	33.00s
3	CHARLEVOIX	8	63.6m	17.8m (1)	22.0m (1)	2:24.13	31.86s	35.01s
8	LITTLEDEE	9	177.2m	23.5m (0)	117.7m (0)	2:33.49	38.92s	36.87s

Finish Position and metres gained First Arrow shows distance gain/loss from 2nd Qtr to 3rd Qtr, Second Arrow shows distance gain/loss from 3rd Qtr to Finish Blue arrow indicates best gain in these quarters. 10.0 18.7 18.7 18.7 19.0 19.2 1





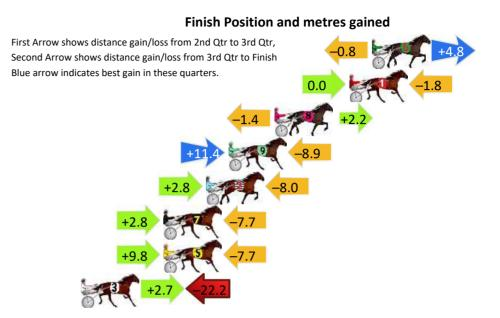


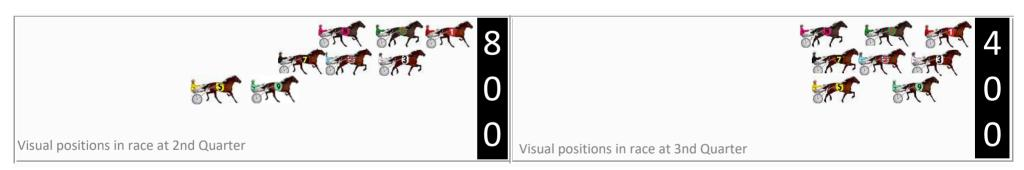
Marburg Race 4 Distance 1850m

Sunday, 23 June 2024

Gross Time: 2:20.90 MileRate: 2:02.60 LeadTime: 16.20s First Qtr: 31.20s Second Qtr: 32.40s Third Qtr: 29.90s Fourth Qtr: 31.20s

	Horse	Plc	Mar	800 Posi	400 Posi	Time	3rd Qtr	
6	ALTANA BLUE	1	0.0m	4.0m (0)	4.8m (0)	2:20.90	29.96s	30.84s
1	FOR OUR DELIGHT	2	1.8m	0.0m (0)	0.0m (0)	2:21.05	29.90s	31.35s
8	ROYAL STUDLEIGH	3	7.8m	8.6m (0)	10.0m (0)	2:21.54	30.02s	31.08s
9	VINCENT TIME	4	11.5m	14.0m (2)	2.6m (2)	2:21.84	29.06s	31.94s
2	MY SECRET BEACH	5	13.3m	8.1m (1)	5.3m (1)	2:21.98	29.70s	31.88s
7	SHE OWNS THE DAY	6	16.7m	11.8m (1)	9.0m (1)	2:22.26	29.70s	31.88s
5	OUR LITTLE SKIPPER	7	16.7m	18.8m (2)	9.0m (2)	2:22.26	29.18s	31.88s
3	NIGHT NINJA	8	23.3m	3.8m (1)	1.1m (1)	2:22.80	29.70s	33.02s









Gross Time: 2:16.80 MileRate: 1:59.00 LeadTime: 15.70s First Qtr: 30.30s Second Qtr: 30.00s Third Qtr: 30.10s Fourth Qtr: 30.70s

DATA TABLE: 800 / 400 Posi's are position from leader and (how wide the horse was at that position)

	Horse	Plc			400 Posi		3rd Qtr	
4	TUNGSTEN TERROR	1	0.0m	0.0m (0)	0.0m (0)	2:16.80	30.10s	30.70s
2	TAPTHEKEG	2	32.8m	20.4m (0)	20.7m (0)	2:19.43	30.14s	31.77s
6	MAMMALS DESTINY	3	33.7m	29.5m (0)	30.2m (0)	2:19.51	30.18s	31.13s
1	OUTER CHANGE	4	34.3m	25.2m (0)	25.9m (0)	2:19.56	30.18s	31.50s
3	SNACK TIME ROCKS	5	54.8m	33.8m (0)	38.6m (0)	2:21.20	30.50s	32.18s
5	MY ULTIMATE HESTON	6	56.5m	44.5m (1)	47.6m (0)	2:21.34	30.38s	31.64s
8	PERFECT FEELING	7	57.0m	39.7m (1)	47.6m (2)	2:21.38	30.74s	31.68s
7	SCHOOBY	8	69.6m	34.3m (1)	46.1m (1)	2:22.39	31.02s	32.81s
9	ROSEANNE RUBY	9	107.2m	26.3m (1)	50.3m (1)	2:25.41	31.94s	35.51s

Finish Position and metres gained

First Arrow shows distance gain/loss from 2nd Qtr to 3rd Qtr, Second Arrow shows distance gain/loss from 3rd Qtr to Finish



300011d 7 (110 W 311)	ovo distance gann 1000 non	5. 4
Blue arrow in tra	etes best gain in these quar	ters.
OR TO	-0.7 -3.5	
F) (3	-0.7 -8.4 -4.8 -16.2	
10 m	-3.1 -8.9	
	-7.9 -9.4	
FRE	-11.8 -23.5	
9	-24.0 -56.9	



Visual positions in race at 2nd Quarter









0 0



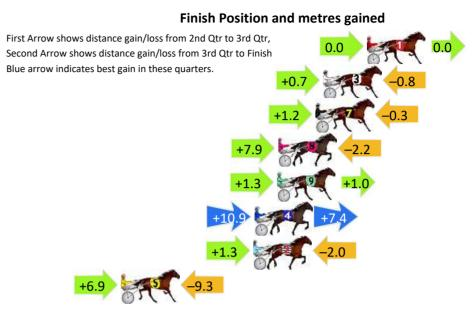


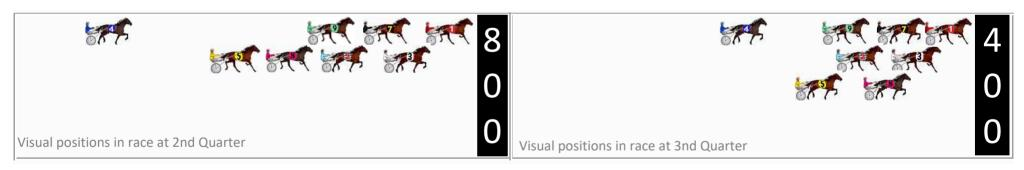
Marburg Race 6 Distance 1850m

Sunday, 23 June 2024

Gross Time: 2:19.30 MileRate: 2:01.20 LeadTime: 16.30s First Qtr: 32.40s Second Qtr: 31.70s Third Qtr: 28.90s Fourth Qtr: 30.00s

	Horse	Plc	Mar	800 Posi	400 Posi		3rd Qtr	
1	TRUMPYS LEGEND	1	0.0m	0.0m (0)	0.0m (0)	2:19.30	28.90s	30.00s
3	SHEREACTS	2	3.5m	3.4m (1)	2.7m (1)	2:19.58	28.86s	30.08s
7	ARTISTIC SAINT	3	4.1m	5.0m (0)	3.8m (0)	2:19.62	28.82s	30.04s
8	STUDLEIGH MARK	4	7.1m	12.8m (1)	4.9m (2)	2:19.86	28.34s	30.20s
9	GELDOF	5	7.2m	9.5m (0)	8.2m (0)	2:19.87	28.82s	29.97s
4	MUFASA BART	6	9.0m	27.3m (0)	16.4m (0)	2:20.01	28.14s	29.51s
2	PAGO PAGO	7	9.1m	8.4m (1)	7.1m (1)	2:20.02	28.82s	30.20s
5	BALBOA SHANNON	8	19.7m	17.3m (1)	10.4m (2)	2:20.85	28.42s	30.79s










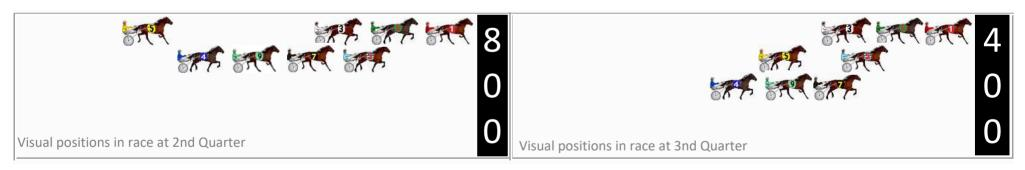
Marburg Race 7 Distance 2200m

Sunday, 23 June 2024

Gross Time: 2:46.70 MileRate: 2:01.90 LeadTime: 44.20s First Qtr: 33.00s Second Qtr: 31.50s Third Qtr: 29.10s Fourth Qtr: 28.90s

	Horse	Plc	Mar	800 Posi	400 Posi	Time	3rd Qtr	
1	DANIEL BOOM	1	0.0m	0.0m (0)	0.0m (0)	2:46.70	29.10s	28.90s
3	BRIAN CHRISTOPHER	2	7.8m	8.9m (0)	8.3m (0)	2:47.29	29.06s	28.89s
6	GLENLEDI COMMANDER	3	8.8m	4.4m (0)	3.9m (0)	2:47.37	29.06s	29.29s
5	SHES IN LINE	4	22.7m	24.3m (0)	13.3m (1)	2:48.42	28.30s	29.66s
9	GOELITZ	5	23.0m	15.5m (1)	12.8m (2)	2:48.44	28.90s	29.72s
4	SMOKESHOW	6	25.9m	19.9m (1)	17.2m (2)	2:48.66	28.90s	29.62s
2	SHIRALEE	7	34.2m	6.6m (1)	6.7m (1)	2:49.29	29.10s	31.01s
7	INFINITY BEACH	8	34.9m	11.1m (1)	8.9m (2)	2:49.35	28.94s	30.91s






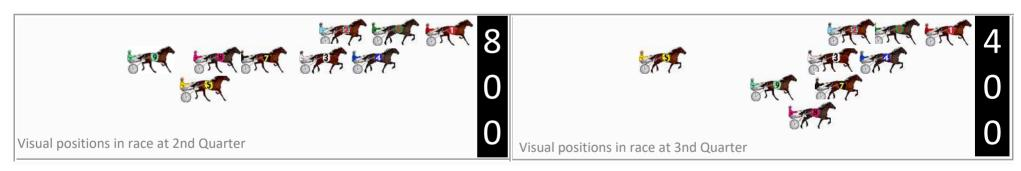




Gross Time: 2:46.40 MileRate: 2:01.70 LeadTime: 42.80s First Qtr: 31.20s Second Qtr: 30.50s Third Qtr: 30.30s Fourth Qtr: 31.60s

	Horse	Plc			400 Posi		3rd Qtr	
9	MADRIGAL	1	0.0m	23.9m (1)	14.0m (2)	2:46.40	29.58s	30.52s
6	MAGICOL IDEAL	2	0.4m	4.3m (0)	4.2m (0)	2:46.43	30.30s	31.31s
1	TOMAHAWK BART	3	0.8m	0.0m (0)	0.0m (0)	2:46.47	30.30s	31.67s
2	IDEAL TIGER	4	3.4m	8.5m (0)	7.8m (0)	2:46.68	30.26s	31.28s
8	MISTER FONZI	5	3.6m	18.6m (1)	10.9m (3)	2:46.70	29.74s	31.06s
7	ALWAYS LOCKSLEY	6	8.3m	14.9m (1)	8.8m (2)	2:47.09	29.86s	31.61s
4	IM BOO	7	9.7m	5.9m (1)	5.2m (1)	2:47.20	30.26s	32.00s
3	ALLMIGHTY MAX	8	10.6m	10.1m (1)	9.4m (1)	2:47.28	30.26s	31.76s
5	ITS ONE LIFE	9	24.8m	19.7m (2)	22.9m (1)	2:48.45	30.58s	31.89s









Gross Time: 2:16.80 MileRate: 1:59.00 LeadTime: 15.90s First Qtr: 30.60s Second Qtr: 29.60s Third Qtr: 30.10s Fourth Qtr: 30.60s

DATA TABLE: 800 / 400 Posi's are position from leader and (how wide the horse was at that position)

	Horse	Plc			400 Posi		3rd Qtr	
1	MONGOLIAN CONQUEROR	1	0.0m	0.0m (0)	0.0m (0)	2:16.80	30.10s	30.60s
6	FORGIVE ME	2	1.3m	4.4m (0)	4.3m (0)	2:16.90	30.10s	30.38s
9	LULU LUCIFER	3	10.5m	13.1m (0)	13.5m (0)	2:17.64	30.16s	30.42s
8	SQUARE DEALER	4	10.6m	8.7m (0)	9.3m (0)	2:17.65	30.16s	30.75s
2	SLIPPIN THE LIFE	5	24.4m	14.1m (1)	10.6m (1)	2:18.75	29.86s	31.75s
7	B MAC C	6	24.7m	9.8m (1)	18.6m (1)	2:18.78	30.78s	31.18s
5	AGENT CALLAN	7	36.6m	18.5m (0)	22.3m (0)	2:19.73	30.42s	31.85s
4	FEELIN FLIRTY	8	37.3m	22.8m (1)	26.0m (1)	2:19.79	30.38s	31.63s
3	WOODLEA DIEGO	9	90.4m	5.4m (1)	29.2m (0)	2:24.04	31.90s	35.64s

Finish Position and metres gained First Arrow shows distance gain/loss from 2nd Qtr to 3rd Qtr, Second Arrow shows distance gain/loss from 3rd Qtr to Finish Blue arrow indicates best gain in these quarters. -0.4 -0.4 +3.0 -1.3 +3.5 -3.8 -14.3 -3.2 -11.3 33 -23.8 -61.2

