Albion Park Race 1 Distance 1660m

Tuesday, 19 April 2022

Gross Time: 2:02.90 MileRate: 1:59.10 LeadTime: 3.60s First Qtr: 28.90s Second Qtr: 32.40s Third Qtr: 30.40s Fourth Qtr: 27.60s Time 800Time (W) 400 Time (W) Finish Position and metres gained from 800m No Horse Plc Margin 0.0m 2:02.90 58.00s (0) 2 THE TAX CULLECTOR 27.60s (0) 3 WATERLINE 2 18.8m 2:04.27 58.97s (1) 28.65s (1) **1TRUE ORIGINS** 3 18.8m 2:04.27 59.01s (0) 28.61s (0) 4 21.8m 2:04.48 58.86s (1) 28.46s (1) 4 IMA MIDNIGHT REBEL 5 23.3m 2:04.59 59.01s (0) **5 HOLLADOR DAISY** 28.57s (0) 6 LUCKY JIM 25.9m 2:04.78 58.80s (1) 28.40s (1)



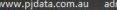


Sectionals Powered



Home of PJ Harness Analyser Want to know how successful PJ Harness Analyser is? Click here for regular updates





www.pjdata.com.au admin@pjdata.com.au www.facebook.com/PJHarnessRacing



Albion Park Race 2 Distance 1660m

Tuesday, 19 April 2022

Gross Time: 2:00.70	MileRate: 1:57.10	LeadTime:	3.60s	First Qtr: 29.60s	Second Qtr: 31.30s	Third Qtr: 29.10s	Fourth Qtr: 27.10s
No Horse	Plc Margin Tir	ne 800Time (W) 400 Time ((W)	Finish	Position and metres	gained from 800m
5 JASPER	1 0.0m 2:00	.70 56.20s (0)	27.10s	(0)			0.0
3 AUNTY BELLA	2 5.4m 2:03	.09 55.95s (0)	26.89s	(0)		S.C.	+3.5
6 GIRL FROM OZ	3 7.2m 2:00	.21 56.05s (1)	27.09s	(1)			+1.9
1 PRINCESS CHILLA	4 9.7m 2:03	39 56.57s (0)	27.47s	(0)	-5.3		
4 DANCINTOTHEBEAT	5 14.0m 2:03	.70 56.84s (1)	27.90s	(1)	-9.0		



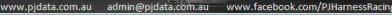


Sectionals Powered



Home of PJ Harness Analyser
Want to know how successful PJ Harness Analyser is?







Albion Park Race 3 Distance 1660m

Tuesday, 19 April 2022

Gross Time: 1:56.60 MileRat	te: 1:53.00 LeadTime:	3.40s	First Qtr: 28.30s	Second Qtr: 30.30s	Third Qtr: 27.70s	Fourth Qtr: 26.90s
-----------------------------	-----------------------	-------	-------------------	--------------------	-------------------	--------------------

Finish Position and metres gained from 800m

0.0

No Horse	Plc	Margin	Time	800Time	(W)	400 Time	(W)
2 LOVE YOUR WORK	1	0.0m	1:56.60	54.60s	(0)	26.90s	(0)
1 PARATROUPER	2	21.6m	1:58.13	55.85s	(0)	28.11s	(0)
3 MONTANA FLASH	3	33.6m	1:58.98	56.38s	(0)	28.52s	(0)
4 RAINBOW JET	4	34.9m	1:59.07	56.11s	(0)	28.29s	(0)
6 HES SWEET	5	35.2m	1:59.09	56.29s	(1)	28.23s	(1)
5 CHAMONIX	6	35.7m	1:59.13	56.69s	(1)	28.55s	(1)







Sectionals Powered by



Gross Time: 2:42.30	MileRate: 2:02.20	LeadTime: 41	1.60s First	Qtr: 30.90s	Second Qtr: 30.80s	Third Qtr: 29.00s	Fourth Qtr: 30.00s
No Horse	Plc Margin Time	800Time (W) 40	00 Time (W)		Finish I	Position and metres	gained from 800m
1 SOBOMBA	1 0.0m 2:42.3	0 59.00s (0) 3	30.00s (0)				0.0
7 JANSSON	2 6.2m 2:42.7	9 58.89s (0) 2	29.73s (0)				+2.1
4 HELLO JOLENE JOLENE	3 7.4m 2:42.8	8 58.62s (0) 2	29.54s (0)				+5.9
2 RILEY MOMENT	4 13.3m 2:43.3	5 59.77s (1) 3	30.81s (1)		-9.4	**	
3 AURORA	5 13.7m 2:43.3	8 59.76s (0) 3	30.68s (0)		-9.3	2	
8 FATHER CHRISTMAS	6 16.8m 2:43.6	2 59.16s (1) 3	30.08s (1)		− 0.7		
5 PRINCESS FAITH	7 16.9m 2:43.6	3 58.81s (1) 2	29.73s (1)			+4.2	
11 MATATOKI	8 19.7m 2:43.8	5 58.91s (0) 2	29.75s (0)		+3.1	'	
10 REGAL APPOINTMENT	9 21.2m 2:43.9	7 59.83s (1) 3	30.75s (1)	-9.5			
12 MELPARK MAGIC	10 21.9m 2:44.0	2 59.40s (0) 3	30.32s (0)	-3.6			
9 RIGONDEAUX	11 41.7m 2:45.5	8 59.68s (0) 3	30.72s (0)	STOR -	- 5.6		
6 SEKKIE MONKEY	12 466.5m 3:18.9	6 75.81s (0)	43.85s (0)	STEET .	-11	91.	







Home of PJ Harness Analyser
Want to know how successful PJ Harness Analyser is?
Click here for regular updates





Albion Park Race 5 Distance 1660m

Tuesday, 19 April 2022

Gross Time: 2:03.50	MileRate: 1:59.70	LeadTime:	3.50s Firs	st Qtr: 27.10s	Second Qtr: 32.40	Third Qtr: 29.80s	Fourth Qtr: 30.70s
No Horse	Plc Margin Time	800Time (W)	400 Time (W)		Finis	h Position and metres	gained from 800m
9 DO BALL	1 0.0m 2:03.5	0 59.94s (1)	30.14s (2)				+7.6
3 JACCKA WATCH	2 10.7m 2:04.3	6 60.00s (0)	30.24s (0)			+7.	7
10 THE REAPER	3 11.5m 2:04.4	2 60.58s (1)	30.74s (1)		-0.2		
8 CARNERA	4 13.9m 2:04.6	2 60.78s (0)	30.86s (0)		-2.6	F	
2 JUST CALL ME MOLLY	5 14.3m 2:04.6	5 61.53s (1)	31.57s (1)		-12.7	**	
4 VALLEY ESS JAY	6 19.1m 2:05.0	3 62.03s (0)	32.23s (0)	-19.1			
1 HATTIE	7 24.9m 2:05.5	0 62.02s (0)	32.18s (0)	5 57	-1	8.4	
7 MAJESTIC SPEED	8 30.8m 2:05.9	7 61.37s (1)	31.73s (1)	ST.	-9.2		
6 DOWN UNDER RORS	9 35.7m 2:06.3	7 60.65s (0)	30.69s (0)		+1.0		
5 AVEROSS DON	10 57.0m 2:08.0	8 63.84s (1)	33.36s (1)	100 m		-40.3	






Sectionals Powered



Home of PJ Harness Analyser
Want to know how successful PJ Harness Analyser is?
Click here for regular updates





Gross Time: 2:03.10	MileRate: 1:59.30	LeadTime:	3.70s Firs	t Qtr: 28.70s	Second Qtr: 33.00s	Third Qtr: 29.80s	Fourth Qtr: 27.90s
No Horse	Plc Margin Time	800Time (W)	400 Time (W)		Finish I	Position and metres	gained from 800m
2 AURORA JOY	1 0.0m 2:03.10	57.46s (1)	27.78s (1)				+3.2
1 MISS FROUFROU	2 4.6m 2:03.44	58.04s (0)	28.24s (0)			-4.6 -	₹
4 MAYWYNS LA NINA	3 12.4m 2:04.01	58.05s (1)	28.33s (1)		-4.8	THE CONTRACT OF THE PARTY OF TH	
6 MULLUM RUBY	4 22.0m 2:04.71	58.31s (0)	28.35s (0)	-8.5	STORY.		
3 PROSPECTUS	5 24.2m 2:04.88	59.16s (0)	29.32s (0)		-1	9.9	
7 BLACKJACK BETH	6 24.4m 2:04.89	58.53s (1)	28.81s (1)	11.4	(
5 OH MY GOSH	7 32.7m 2:05.50	58.82s (1)	29.06s (1)	STEET .	-15.4		
8 BAHAMAS MISS	8 34.9m 2:05.66	59.58s (0)	29.66s (0)	F. C	-25.7		

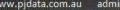






Home of PJ Harness Analyser
Want to know how successful PJ Harness Analyser is?





www.pjdata.com.au admin@pjdata.com.au www.facebook.com/PJHarnessRacing



Albion Park Race 7 Distance 1660m

Tuesday, 19 April 2022

Gross Time: 2:02.30	MileRate: 1:58.60	LeadTime:	3.40s Firs	st Qtr: 29.30s Second Qtr: 32.20s Third Qtr: 29.10s Fourth Qtr: 28.30s
No Horse	Plc Margin Time	800Time (W)	400 Time (W)	Finish Position and metres gained from 800m
7 MY ULTIMATE JACKO	1 0.0m 2:02.30	56.88s (1)	27.94s (1)	+7.2
4 RISE ABOVE ALL	2 0.2m 2:02.31	57.21s (1)	28.31s (1)	+2.6
5 KERBANG	3 18.5m 2:03.68	3 57.58s (1)	28.36s (1)	-1.9
8 POTTER	4 22.8m 2:04.00	58.78s (0)	29.64s (0)	
2 HEZA GALVINATOR	5 23.4m 2:04.04	59.14s (0)	30.04s (0)	-23.4
6 BURTON	6 34.9m 2:04.89	59.15s (1)	29.81s (0)	-23.3
1 BIDDADDABA BOY	7 62.0m 2:06.91	61.33s (0)	31.39s (0)	-52.6
3 STARS OF AMERICA	8 151.4m 2:13.56	6 61.92s (0)	32.36s (0)	-58.3





Sectionals Powered



Home of PJ Harness Analyser
Want to know how successful PJ Harness Analyser is?

www.pjdata.com.au admin@pjdata.com.au www.facebook.com/PJHarnessRacing



Albion Park Race 8 Distance 1660m

Tuesday, 19 April 2022

Gross Time: 1:59.40	MileRate: 1:55.80	LeadTime:	3.40s First	t Qtr: 26.90s	Second Qtr: 31.00s	Third Qtr: 29.40s	Fourth Qtr: 28.70s
No Horse	Plc Margin Time	800Time (W)	400 Time (W)		Finish I	Position and metres ϱ	gained from 800m
4 REGULUS	1 0.0m 1:59.40	57.10s (1)	28.14s (2)				+13.7
6 THE GROGFATHER	2 6.2m 1:59.87	57.29s (1)	28.33s (2)			57	+11.3
8 DESPONDENT	3 7.1m 1:59.93	58.03s (0)	28.67s (0)				+1.1
10THE HERVEY BAY	4 7.9m 1:60.00	57.98s (1)	29.02s (2)			+	-2.0
3 GOELITZ	5 11.0m 2:00.23	58.49s (1)	29.25s (1)		-5.0	STEET STEET	
7 JACKS N JAZZ	6 14.9m 2:00.52	57.54s (1)	29.18s (1)		\$17°	+8.1	
1 SO MUCH MORE	7 17.4m 2:00.71	59.09s (0)	29.73s (0)	-13.0	***		
5 ITZ MAJOR RICH	8 17.5m 2:00.72	59.34s (1)	30.02s (1)	-16.4	\$7.5°C		
2 ROCKNROLL MAX	9 29.6m 2:01.63	60.33s (0)	30.93s (0)	STEET -	-29	9.6	





Sectionals Powered



Home of PJ Harness Analyser
Want to know how successful PJ Harness Analyser is?
Click here for regular updates



www.pjdata.com.au admin@pjdata.com.au www.facebook.com/PJHarnessRacin



Gross Time: 2:01.60	MileR	ate: 1:57	.90	LeadTin	ne:	3.30s	First Qt	r: 30.00s	Second Qtr: 32.60s	Third Qtr: 27.80s	Fourth Qtr: 27.90s
No Horse	Plc	Margin	Time	800Time	(W)	400 Time	(W)		Finisl	n Position and metres	gained from 800m
1 LIFEINHEAVEN	1	0.0m	2:01.60	55.34s	(0)	27.58s	(0)				+5.2
2 ROCKNROLL TIMES	2	2.3m	2:01.77	55.87s	(0)	28.07s	(0)			-2.3	A. C.
5 FRANCO NATHAN	3	8.4m	2:02.22	55.32s	(0)	27.60s	(0)			\$5.50 C	+6.1
9 BAKER CREEK	4	10.4m	2:02.36	55.18s	(1)	28.02s	(2)			+8	3.1
7 TREACHEROUS ONE	5	10.6m	2:02.38	56.20s	(1)	28.52s	(1)		-6.5		
8 JAGGERS SWAGGER	6	11.2m	2:02.42	55.88s	(0)	28.12s	(0)		-1.9		
3 STOKER ACE	7	14.9m	2:02.69	55.83s	(1)	28.11s	(1)		-1.0	*	
6 MIGHTY GEORGE	8	18.5m	2:02.96	55.10s	(1)	27.98s	(1)			+9.9	
10 MONGOLIAN CONQUE	R 9	18.7m	2:02.97	55.43s	(1)	28.31s	(2)			+5.0	
4 REBLINE	10	20.7m	2:03.12	56.62s	(1)	28.86s	(1) _	-12.0			







Home of PJ Harness Analyser
Want to know how successful PJ Harness Analyser is?



www.pjdata.com.au admin@pjdata.com.au www.facebook.com/PJHarnessRacing



Gross Time: 2:01.40	MileR	ate: 1:57	.70	LeadTin	ne:	3.20s	First Qtr: 28.40s	Second Qtr: 31.9	90s Th	nird Qtr: 28.50s	Fourth Qtr: 29.40s
No Horse	Plc	Margin	Time	800Time	(W)	400 Time	(W)	Fir	nish Posi	tion and metres	gained from 800m
1 FORTES IN FIDE	1	0.0m	2:01.40	57.54s	(0)	29.08s	(0)				+5.1
4 ITS BACK PAGE NEWS	2	0.2m	2:01.42	57.92s	(0)	29.42s	(0)			-0.2	
8 MAGICAL MAYA	3	1.7m	2:01.53	57.35s	(0)	28.93s	(0)				+7.9
9 OUR AUNTY ASH	4	3.0m	2:01.63	57.33s	(1)	29.11s	(2)			0	+8.3
10 MISTERRIODEJANEIRO	5	4.1m	2:01.72	57.50s	(2)	29.52s	(2)			F A	+6.1
5 DEVOUGED	6	4.9m	2:01.78	57.24s	(0)	28.90s	(0)			\$ C	+9.8
7 BETTERTHANLEGO	7	6.5m	2:01.90	57.28s	(1)	29.10s	(2)			ST.	+9.3
6 ILLBEWATCHING	8	8.7m	2:02.07	58.09s	(1)	29.51s	(1)		-1.9	- STOR	
2 SHEREACTS	9	27.1m	2:03.49	59.63s	(2)	31.29s	(1)	-2	22.0		
3 GLITTER STRIP	10	27.2m	2:03.50	58.96s	(2)	30.58s	(3)	-12.5			







Home of PJ Harness Analyser
Want to know how successful PJ Harness Analyser is?



www.pjdata.com.au admin@pjdata.com.au www.facebook.com/PJHarnessRacing

