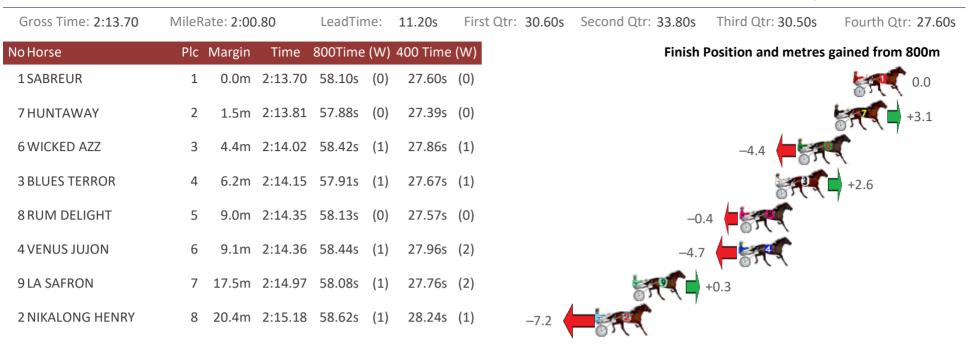
Redcliffe Race 1 Distance 1780m

Wednesday, 10 March 2021





Sectionals Powered by



PJ HARNESS ANALYSER HORSE REPORTS All your sectional needs



Check us out at www.pjdata.com.au and now on Facebook

Redcliffe Race 2 Distance 2040m

Wednesday, 10 March 2021

Gross Time: 2:29.50	MileF	late: 1:57	.90	LeadTin	ne:	30.70s	First	: Qtr: 29.40s	Second Qtr: 2	29.70s	Third Qtr: 29.80s	Fourth Qtr: 29.90s
No Horse	Plc	Margin	Time	800Time	(W)	400 Time	(W)			Finish F	Position and metres	gained from 800m
1 GETALOADATHISGIRL	1	0.0m	2:29.50	59.39s	(0)	29.57s	(0)					+4.2
4 TRUNKEY DIGGER	2	4.0m	2:29.81	58.94s	(1)	30.03s	(1)				5	+10.2
2 DENNINGTON HEIGHTS	5 3	4.5m	2:29.85	60.03s	(0)	30.23s	(0)				-4.5	
7 FORTES IN FIDE	4	6.3m	2:29.99	59.50s	(0)	29.65s	(0)				ST.	+2.7
3 UNDERTHEKILT	5	28.9m	2:31.76	61.43s	(1)	30.95s	(2)	R. (-23.3		
8 PACIFIC COIN	6	33.2m	2:32.10	61.44s	(1)	31.04s	(0)			-23.4		
5 MEGA STAR	7	40.8m	2:32.70	62.70s	(1)	32.12s	(1)	ST.		-40	0.4	
6 MAYWYN A JUG ORTW	8	140.2m	2:40.48	68.69s	(1)	38.42s	(1)	SAL -		-12	21.	









Check us out at www.pjdata.com.au and now on Facebook

Redcliffe Race 3 Distance 1780m

Wednesday, 10 March 2021

Gross Time: 2:11.10	MileRate: 1:58.50	LeadTime: 11.30s	First Qtr: 30.10s Second Qtr: 30.70s Third Qtr: 29.30s Fourth Qtr: 29.70s
No Horse	Plc Margin Time	800Time (W) 400 Time	ne (W) Finish Position and metres gained from 800m
1 FEEL THE THRILL	1 0.0m 2:11.1	0 59.00s (0) 29.70s	is (0)
5 JOVIAL JULIE	2 2.1m 2:11.2	6 58.41s (1) 29.18s	s (2) +8.1
7 LA PISTOLA	3 2.1m 2:11.2	6 58.83s (0) 29.54s	s (0)
9 SWEET LOMBO	4 3.1m 2:11.3	4 58.36s (2) 29.60s	s (2) +8.7
8 LIFEINHEAVEN	5 10.3m 2:11.9	0 59.10s (0) 29.80s	-1.3 -1.3
6 TYPHOON TORQUE	6 18.2m 2:12.5	2 59.35s (0) 30.01s	s (0) -4.8
4 COBBLER LANE	7 22.7m 2:12.8	7 60.62s (1) 31.15s	s (1)









Check us out at www.pjdata.com.au and now on Facebook

Redcliffe Race 4 Distance 1780m

Wednesday, 10 March 2021

Gross Time: 2:14.10	MileR	ate: 2:01	.20	LeadTin	ne:	11.10s	First Q	tr: 30.00s	Second Qtr	: 30.80s	Third Qtr: 30.00s	Fourth Qtr: 32.20s
No Horse	Plc	Margin	Time	800Time	(W)	400 Time	(W)			Finish	Position and metres	gained from 800m
9 TILDALYN	1	0.0m	2:14.10	60.68s	(1)	30.65s	(0)					+19.6
2 OUR LITTLE GIRL	2	2.9m	2:14.34	62.19s	(0)	32.43s	(0)					+0.1
8 BETTING BARON	3	9.6m	2:14.91	62.09s	(1)	31.70s	(1)				+1.4	
1 HIGHMORALGROUND	4	11.4m	2:15.06	62.52s	(0)	32.28s	(1)			-4.2		
4 MISTER DECORUM	5	19.0m	2:15.70	62.49s	(1)	32.04s	(1)	_	3.8			
5 PERFECT FEELING	6	20.5m	2:15.82	63.78s	(1)	33.28s	(0)	20.5	-			
7 BEEJAYS DELIGHT	7	53.7m	2:18.61	65.47s	(0)	35.31s	(0)	A.		_	42.3	
6 CYCLONE KELLY	8	97.7m	2:22.31	69.26s	(1)	37.64s	(0)	-		_	91.3	




Sectionals Powered by



PJ HARNESS ANALYSER HORSE REPORTS All your sectional needs

6

Data



Redcliffe Race 5 Distance 1780m

Wednesday, 10 March 2021

Gross Time: 2:12.90	MileR	late: 2:00).10	LeadTir	ne:	11.70s	First	t Qtr: 31.30 s	Second Qtr	: 31.30s	Third Qtr: 28.70s	Fourth Qtr: 29.90s
No Horse	Plc	Margin	Time	800Time	(W)	400 Time	(W)			Finish F	Position and metres	gained from 800m
4 BRILLIANT ART	1	0.0m	2:12.90	58.60s	(1)	29.90s	(1)					0.0
7 OUR ULTIMATE BONNY	(2	4.4m	2:13.24	58.26s	(0)	29.42s	(1)				57	+4.6
2 SHESFEELINPRECIOUS	3	5.3m	2:13.32	58.97s	(0)	30.28s	(0)				-5.1	
9 FAIREACHDAINN	4	9.1m	2:13.61	58.24s	(1)	29.34s	(2)				+4	1.9
8 TORQUE TO THE MAX	5	9.4m	2:13.64	58.61s	(1)	29.72s	(2)			-0.2	- STE	
1 DUKE	6	17.2m	2:14.25	59.52s	(0)	30.57s	(0)	-12	.6	7		
5 TURN TURN FLYER	7	17.5m	2:14.27	58.88s	(0)	30.28s	(0)		-3.9	F.		
3 JAMAICAN RESORT	8	19.9m	2:14.46	59.74s	(1)	30.87s	(1)	-15.7	- SPC	7		
6 HARRY CROFT	9	25.2m	2:14.87	59.04s	(1)	30.32s	(1)	61 67				









6

Data

Check us out at www.pjdata.com.au and now on Facebook

Redcliffe Race 6 Distance 1780m

RACING QUEENSLAND Wednesday, 10 March 2021

Gross Time: 2:15.90	MileRate	2:02.90	LeadTime	: 11.40s	First Qtr: 31.20s	Second Qtr: 32.70s	Third Qtr: 29.80s	Fourth Qtr: 30.80s
No Horse	Plc Ma	rgin Time	800Time (\	V) 400 Time	e (W)	Finish	Position and metres	gained from 800m
1 MILWAUKEE SUNRISE	1 0	0.0m 2:15.90	60.27s (0) 30.46s	(0)			+4.4
3 MELTON LUCKY	2 0).1m 2:15.91	60.61s (D) 30.81s	(0)		-0.1	
5 WEASEL	3 C).2m 2:15.92	59.24s (1) 30.00s	(2)			+18.0
7 FAMOUS SHOES	4 2	.0m 2:16.06	60.01s (1) 30.94s	(2)			+7.8
6 MAYWYNS HONEY	5 4	.7m 2:16.28	59.21s (1) 30.00s	(2)		1 Alexandre	+18.5
9 ALLY PINK	6 5	.4m 2:16.34	59.95s (1) 30.33s	(1)		Stor.	+8.6
4 WRITEABOUTCHELSEA	77	'.7m 2:16.52	61.10s (1) 31.36s	(1)	-6	.7	r
2 MANY DELIGHTS	8 10).7m 2:16.76	61.00s (1) 31.05s	(1)	-5.3		
8 MODERN THOUGHT	9 13	.7m 2:17.00	60.97s (0) 30.99s	(0)	-4.9	e (



Redcliffe Race 7 Distance 1780m

Wednesday, 10 March 2021

Gross Time: 2:14.30	MileRate: 2:01.40	LeadTime: 11.40s	First Qtr:32.40sSecond Qtr:32.30sThird Qtr:29.20sFourth Qtr:29.00s
No Horse	Plc Margin Time	800Time (W) 400 Time	(W) Finish Position and metres gained from 800m
6 TORQUE IS MY GIRL	1 0.0m 2:14.3	0 57.90s (1) 28.67s	(1) +4.2
9 SIGNOR JUJON	2 3.7m 2:14.5	8 58.47s (1) 29.27s	(1) -3.7
8 DARBY BRIGHTS	3 5.6m 2:14.7	3 57.94s (2) 29.13s	(2) +3.6
1 RITCHIE BEE	4 6.6m 2:14.8	0 58.68s (0) 29.45s	(0) -6.6
7 TORQUE IN CONTROL	5 14.3m 2:15.3	9 58.63s (0) 29.11s	(1) -5.9
2 MALIBU DREAM	6 18.2m 2:15.6	8 58.59s (1) 29.61s	(2) -5.4
5 COURAGEOUS WAYS	7 24.1m 2:16.1	3 58.93s (0) 29.28s	
3 ROWDYS ACE	8 25.6m 2:16.2	5 59.75s (0) 30.14s	(0) -21.4
4 BE ON THE SLY	9 106.9m 2:22.4	3 65.31s (1) 34.11s	(0) -98.3




Sectionals Powered by



PJ HARNESS ANALYSER HORSE REPORTS All your sectional needs

6

Data



Redcliffe Race 8 Distance 1780m

Wednesday, 10 March 2021

Gross Time: 2:11.50	MileRate	e: 1:58.9	90	LeadTin	ne:	11.30s	First C	Qtr: 30.40s	Second Qtr: 3	0.90s	Third Qtr: 29.20s	Fourth Qtr: 29.70s
No Horse	Plc M	largin	Time	800Time	(W)	400 Time	(W)			Finish P	osition and metres	gained from 800m
3 MY CHINA DOLL	1	0.0m	2:11.50	58.90s	(0)	29.70s	(0)					0.0
9 SHERBETS CHOICE	2 1	.0.3m	2:12.30	58.57s	(1)	29.12s	(2)				+4.5	
5 COURAGEOUS SAM	3 1	.2.7m	2:12.49	58.44s	(1)	28.87s	(2)			5	+6.3	
8 BAZIL BOY	4 1	.7.8m	2:12.89	60.06s	(1)	30.39s	(1)	-15.8			,	
7 SHEREACTS	52	1.6m	2:13.18	60.01s	(1)	30.35s	(1)	15.2	-			
2 LETS BLAZE	6 2	3.5m	2:13.33	59.84s	(1)	30.03s	(1)	4 <mark>12.9</mark>	FT.			
1 STAR OF WONDER	7 2	4.4m	2:13.40	60.35s	(0)	30.85s	(0)	8	R	-19	.8	
4 GOOD LUCK CHARM	8 2	.9.2m	2:13.77	59.98s	(0)	30.56s	(0)	ST.	-14.8			
6 BERTILS WATCH ME	9 12	0.8m	2:20.90	66.25s	(0)	36.88s	(0)	5.	`	-10	0.	



Sectionals Powered by





6

Data



Redcliffe Race 9 Distance 1780m

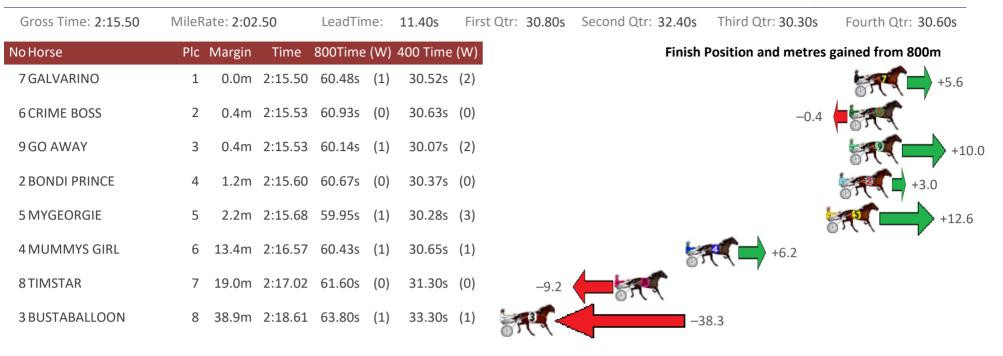
RACING QUEENSLAND Wednesday, 10 March 2021

Gross Time: 2:14.10	MileRat	e: 2:01.20	LeadTi	me:	11.30s	First Qtr: 29.30s	Second Qtr: 31.30s	Third Qtr: 31.00s	Fourth Qtr: 31.20s
No Horse	Plc N	largin Tim	e 800Tim	e (W)	400 Time	(W)	Finish	Position and metres	gained from 800m
7 FEELING THE POWER	1	0.0m 2:14	10 61.54s	(1)	30.70s	(2)			+8.6
2 CHEYENNE AUTUMN	2	0.2m 2:14	12 62.22s	(0)	31.22s	(0)		-0.2	
8 CALCULATED RISK	3	0.5m 2:14	14 61.91s	(1)	31.08s	(2)			+3.7
1 ITS YOU NOT ME	4	1.1m 2:14	19 61.98s	(0)	30.93s	(0)			+2.9
3 A GOOD IDEAL	5	4.6m 2:14	48 61.91s	(0)	30.97s	(1)		870	+3.8
4 GRINYDONTCHA	6	7.6m 2:14	72 61.74s	(0)	30.81s	(0)		5. C	+6.0
6 GIGANTIC JASPER	7	9.3m 2:14	86 61.56s	(1)	31.04s	(2)			+8.3
9 MELTON MAX GENTLE	8 1	L0.9m 2:14	99 62.05s	(1)	31.61s	(3)		+1.9	
5 MIDNIGHT QUEEN	9 1	l4.1m 2:15	25 63.29s	(1)	32.29s	(1)	-14.1		



Redcliffe Race 10 Distance 1780m

Wednesday, 10 March 2021











Check us out at www.pjdata.com.au and now on Facebook

<u>sts</u>