Redcliffe Race 1 Distance 2040m

Wednesday, 29 July 2020

Gross Time: 2:31.50	MileR	ate: 1:59	9.50	LeadTin	ne:	30.90s	First Qtr: 31.00s	Second Qtr: 31.20s	Third Qtr: 29.10s	Fourth Qtr: 29.30s
No Horse	Plc	Margin	Time	800Time	(W)	400 Time	(VV)	Finish	Position and metres	gained from 800m
5 ELMS CREEK	1	0.0m	2:31.50	57.14s	(1)	28.31s	(2)			579 +17.4
8 ARBIT MAJOR	2	0.5m	2:31.54	57.49s	(1)	28.65s	(2)			+12.5
9 MACHIN OUT	3	4.4m	2:31.84	58.08s	(0)	28.85s	(0)		57	+4.4
4 MAN FROM BRAAVOS	4	5.1m	2:31.89	58.77s	(1)	29.57s	(1)		-5.1	C
2 VANTO HANOVER	5	6.7m	2:32.01	58.25s	(1)	28.83s	(1)		1999 - C	+2.1
3 CAMROLLER	6	7.2m	2:32.05	58.60s	(1)	29.20s	(1)		-2.8	
1 MICKEE CULLEN	7	9.7m	2:32.25	59.06s	(0)	30.01s	(0)	-9.1		
7 WHOSTOLEMYPIGEON	8	11.1m	2:32.35	58.84s	(0)	29.67s	(0)	-6.1	- A	





Home of Australian Harness Sectionals

Get your sectionals delivered to your inbox daily

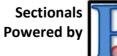
Check out www.pjdata.com.au


The Racing Queensland Board (trading as Racing Queensland) and provider are not responsible for the completeness or accuracy of any of the information contained herein, and makes no representations about its suitability for any purpose.

Redcliffe Race 2 Distance 2040m

Gross Time: 2:29.60	MileRate: 1:58.00	LeadTime: 29.50s	First Qtr: 29.80s Second Qtr: 30.30s Third Qtr: 29.20s Fourth Qtr: 30.80s
No Horse	Plc Margin Time	800Time (W) 400 Time	(W) Finish Position and metres gained from 800m
6 THEARTOFINFUSION	1 0.0m 2:29.6	0 60.00s (1) 30.80s	(1)
9 ASHKII	2 2.8m 2:29.8	3 59.27s (1) 30.36s	(2)
8 BEEF CITY BLAZE	3 6.0m 2:30.0	8 59.15s (1) 30.28s	(2)
4 SONNY ORLANDO	4 9.6m 2:30.3	7 60.09s (1) 30.91s	(1) -1.2
1 EARL JUJON	5 10.6m 2:30.4	5 60.10s (0) 30.82s	
2 MICHAELS DESIRE	6 11.2m 2:30.5	0 60.52s (1) 31.34s	(2) -7.0
5 RIVERLEIGH ROCKET	7 19.1m 2:31.1	4 61.39s (0) 32.20s	(0)
7 INNER LIGHT	8 98.9m 2:37.5	7 66.33s (0) 37.35s	(1) -84.9
3 LA SAFRON	9 149.3m 2:41.6	3 70.79s (0) 41.77s	(0) -144.







Get your sectionals delivered to your inbox daily

Check out www.pjdata.com.au

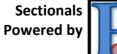
The Racing Queensland Board (trading as Racing Queensland) and provider are not responsible for the completeness or accuracy of any of the information contained herein, and makes no representations about its suitability for any purpose.

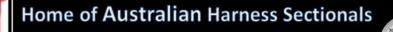
Redcliffe Race 3 Distance 1780m

Wednesday, 29 July 2020

Gross Time: 2:10.40	MileRate: 1:57.90			LeadTime:		11.50s	First Qtr: 31.00s	Second Qtr: 31.00s	Third Qtr: 28.30s	Fourth Qtr: 28.60s
No Horse	Plc	Margin	Time	800Time	(W)	400 Time	(W)	Finish I	Position and metres	gained from 800m
3 MADAMOISELLE JUJON	N 1	0.0m	2:10.40	56.67s	(1)	28.24s	(1)			+3.2
1 SHEZ GRININ	2	1.5m	2:10.51	57.01s	(0)	28.71s	(0)		-1.5	5. C
7 STONE CRACKER	3	5.7m	2:10.83	56.96s	(0)	28.68s	(0)		-0.9	•
8 SIRIUS VICKI	3	5.7m	2:10.83	56.65s	(0)	28.38s	(0)		5 A	+3.5
4 GWENDALION	5	6.6m	2:10.90	56.53s	(1)	28.32s	(2)		ST.	+5.2
9 EULO FLYER	6	9.5m	2:11.11	56.60s	(0)	28.35s	(0)			3
6 SWORD AND SHIELD	7	11.9m	2:11.29	56.54s	(1)	28.32s	(1)		+5.1	
2 BARA JAYLA	8	13.7m	2:11.43	57.33s	(1)	28.91s	(1)	-6.1	2	
5 LIFEINHEAVEN	9	17.1m	2:11.68	56.84s	(0)	28.52s	(0)	STOR C	+0.9	







Get your sectionals delivered to your inbox daily

Check out www.pjdata.com.au

The Racing Queensland Board (trading as Racing Queensland) and provider are not responsible for the completeness or accuracy of any of the information contained herein, and makes no representations about its suitability for any purpose.

Redcliffe Race 4 Distance 2040m

Wednesday, 29 July 2020

Gross Time: 2:31.80	MileRate	: 1:59.70	LeadTime:	31.60s	First Qtr: 30.90s	Second Qtr: 31.00s	Third Qtr: 28.90s	Fourth Qtr: 29.40s
No Horse	Plc Ma	argin Time	800Time (W) 400 Time	e (W)	Finish	Position and metres	gained from 800m
7 MOUNT HERCULES	1 C	0.0m 2:31.80	58.00s (0) 29.09s	(0)			+4.2
3 NIKALONG HENRY	2 0).5m 2:31.84	58.02s (1) 29.16s	(1)			+3.9
1 BETTOR SPORT	3 1	1.7m 2:31.93	58.42s (0) 29.52s	(0)		-1.7	57 1
5 LA PISTOLA	4 3	3.8m 2:32.09	57.58s (0) 28.71s	(0)		63	+10.0
8 CAPITALIZE	5 5	5.1m 2:32.19	58.02s (0) 29.16s	(0)		ST.	+3.9
4 TOO GOOD FOR YOU	6 7	7.5m 2:32.38	58.22s (1) 29.30s	(1)		57. (I	+1.1
9 NON PASSARE	7 27	7.7m 2:33.94	59.32s (1) 30.39s	(1)	-14.1		





Home of Australian Harness Sectionals

Get your sectionals delivered to your inbox daily

Check out www.pjdata.com.au

Redcliffe Race 5 Distance 1780m

Wednesday, 29 July 2020

Gross Time: 2:09.50	MileRate: 1:57.10	LeadTime: 11.30s	First Qtr: 29.10s	Second Qtr: 30.80s	Third Qtr: 29.20s	Fourth Qtr: 29.10s
No Horse	Plc Margin Time	800Time (W) 400 Time	e (W)	Finish	Position and metres	gained from 800m
9 GOJOE	1 0.0m 2:09.50) 57.33s (1) 28.58s	(1)			+13.4
6 MONTANA EXPRESS	2 5.1m 2:09.89	9 57.35s (1) 28.64s	(1)		OT .	+13.1
5 MORESCO	3 12.3m 2:10.44	4 58.58s (1) 29.77s	(1)	-3.9	A.	·
8 SIR JUJON	4 14.2m 2:10.58	3 59.33s (0) 30.13s	(0)	-14.2	(
3 DOWNTOWN LUCCA	5 14.7m 2:10.62	2 58.92s (0) 29.85s	(0)	-8.5	<pre>C</pre>	
7 CAM YOU FEEL IT	6 19.0m 2:10.95	5 58.07s (0) 28.96s	(0)	+3.	2	
2 GIGANTIC JASPER	7 25.0m 2:11.42	L 58.89s (0) 29.74s	(1) 8.2			
4 FAMOUS SHOES	8 29.6m 2:11.76	5 58.76s (1) 29.90s	(2)	-6.4		
1 MISTY JANE	9 38.3m 2:12.42	2 60.25s (0) 30.99s	(0)	-26.9	9	



Sectionals Powered by



Home of Australian Harness Sectionals

Get your sectionals delivered to your inbox daily

Check out www.pjdata.com.au


Redcliffe Race 6 Distance 1780m

Wednesday, 29 July 2020

Gross Time: 2:15.20	MileRate:	2:02.30	LeadTime	11.50s	First Qtr: 32.20s	Second Qtr: 33.30s	Third Qtr: 29.10s	Fourth Qtr: 29.10s
No Horse	Plc Ma	rgin Time	800Time (\	V) 400 Time	e (W)	Finish	Position and metres ${}_{\!$	gained from 800m
7 GETALOADATHISGIRL	1 0	.0m 2:15.20	57.59s ()) 28.43s	(0)			+8.4
1 BERTILS DELIGHT	2 0	.5m 2:15.24	57.93s ()) 28.79s	(0)			+3.7
2 TRENTLEIGH	3 2	.1m 2:15.36	58.35s ()) 29.25s	(0)		-2.1	THE C
5 JUST ONE GOOD ONE	4 5	.5m 2:15.62	57.02s (L) 28.82s	(2)		ST .	+16.3
4 TURN TURN FLYER	58	.0m 2:15.81	58.49s (L) 29.59s	(1)	_	4.0	·
6 PIN CODE	68	.6m 2:15.86	57.90s ()) 28.72s	(0)		+4	4.2
8 LA BELLE CHEVAL	7 11	.9m 2:16.11	58.11s (L) 29.05s	(1)		+1.3	
3 PRETTYCOMPACT	8 12	.2m 2:16.13	58.46s (L) 29.48s	(1)	-3.6	APR C	
9 SCHNAPPSHOT	9 14	.7m 2:16.32	58.02s (L) 29.85s	(2)	5.0	+2.5	







Get your sectionals delivered to your inbox daily

Check out www.pjdata.com.au

The Racing Queensland Board (trading as Racing Queensland) and provider are not responsible for the completeness or accuracy of any of the information contained herein, and makes no representations about its suitability for any purpose.

Redcliffe Race 7 Distance 2040m

Wednesday, 29 July 2020

Gross Time: 2:31.10	MileRate: 1:59.20	LeadTime:	30.40s Firs	st Qtr: 30.50s Second Qtr: 30.80s Third Qtr: 29.40s Fourth Qtr: 30.00s
No Horse	Plc Margin Time	800Time (W)	400 Time (W)	Finish Position and metres gained from 800m
4 ARMA AUGUSTUS	1 0.0m 2:31.10) 58.93s (1)	30.00s (0)	+6.4
7 FAIREACHDAINN	2 6.1m 2:31.58	8 58.73s (1)	29.50s (0)	+9.1
9 WHATA REACTOR	3 7.2m 2:31.67	′ 59.13s (1)	30.10s (0)	+3.6
6 IM SANDY BAY	4 18.0m 2:32.51	. 59.28s (1)	30.22s (1)	+1.6
3 CARIBBEAN ROCKET	5 26.9m 2:33.21	61.08s (0)	30.43s (1)	-22.7
8 NEVASANO	6 74.1m 2:36.92	2 63.70s (0)	33.24s (0)	-59
2 CAMPBELL BEST	7 77.8m 2:37.21	. 65.14s (0)	34.33s (0)	-77.8
1 STAR OF WONDER	8 132.8m 2:41.54	68.38s (0)	36.91s (0)	-121.
5 GRINYDONTCHA	9 135.1m 2:41.72	2 67.87s (0)	36.42s (0)	-114.





Home of Australian Harness Sectionals

Get your sectionals delivered to your inbox daily

Check out www.pjdata.com.au

Redcliffe Race 8 Distance 1780m

Wednesday, 29 July 2020

Gross Time: 2:13.60	MileRat	e: 2:00.	.80	LeadTin	ne:	11.70s	First	Qtr: 30.30s	Second Qtr:	31.40s	Third Qtr: 29.90s	Fourth Qtr: 30.30s
No Horse	Plc N	/largin	Time	800Time	(W)	400 Time	(W)			Finish I	Position and metres	gained from 800m
1 ALLY PINK	1	0.0m	2:13.60	59.89s	(0)	29.95s	(0)					+4.2
2 TASCOTT TERROR	2	0.5m	2:13.64	59.77s	(1)	30.17s	(1)					+5.7
5 TALENT IN SPADES	3	0.5m	2:13.64	60.24s	(0)	30.34s	(0)				-0.5	
7 DUCHESS DOWNUNDE	4	7.8m	2:14.22	60.14s	(0)	30.19s	(0)				STA -	+0.8
6 VALKYRIE HANOVER	5 1	11.1m	2:14.48	60.04s	(0)	30.02s	(0)				+2.1	
9 CATCH THE BOUQUET	6 1	14.8m	2:14.77	59.75s	(1)	30.51s	(2)			S.C.	+6.0	
8 ELSIES GIRL	7 1	19.6m	2:15.15	60.45s	(1)	31.34s	(2)	-3	.4 -	•	'	
4 MAYWYNS HONEY	8 2	21.3m	2:15.29	60.91s	(1)	31.35s	(1)	-9.5				
3 CRIKEY CAM	9 3	30.7m	2:16.04	61.05s	(0)	31.11s	(0)	SP.	-11.3			





Home of Australian Harness Sectionals

Get your sectionals delivered to your inbox daily

Check out www.pjdata.com.au

Redcliffe Race 9 Distance 1780m

Wednesday, 29 July 2020

Gross Time: 2:12.20	MileRate	e: 1:59	.50	LeadTin	ne:	11.90s	First	Qtr:	30.40s	Second Qtr	: 32.40s	Third Qtr: 30.10s	Fourth Qtr: 27.40s
No Horse	Plc M	largin	Time	800Time	(W)	400 Time	(W)				Finish	Position and metres	gained from 800m
8 CAPTAIN CRUSADER	1	0.0m	2:12.20	57.50s	(0)	27.40s	(0)						0.0
4 LETS TORQUE A DEAL	2 1	12.3m	2:13.09	57.68s	(1)	27.69s	(2)				-2.5	A	
2 UGOTTAWANTIT	3 2	21.1m	2:13.72	58.71s	(0)	28.52s	(0)		6.9	.	1		
3 PORTSEA PRINCE	4 2	26.7m	2:14.13	59.01s	(1)	28.93s	(1)	140	R.C.		-21.1		
1 HURRIKANE KING	53	38.4m	2:14.97	59.63s	(0)	29.32s	(0)	85	-)		-2	9.8	
6 DEVILISH CHILD	64	13.3m	2:15.32	59.67s	(0)	28.80s	(0)	ST.	-)		-3	1	
5 THEMOSTESS	7 14	41.1m	2:22.38	66.50s	(1)	35.25s	(1)	67	-		-1	25.	





Home of Australian Harness Sectionals

Get your sectionals delivered to your inbox daily

Check out www.pjdata.com.au