
Redcliffe Race 1 Distance 1780m

Thursday, 23 January 2020

Gross Time: 2:11.90	MileRate: 1:59.3	0 LeadTim	e: 11.60s	First Qtr: 32.30s	Second Qtr: 31.00s	Third Qtr: 29.30s	Fourth Qtr: 27.70s
No Horse	Plc Margin	Time 800Time	(W) 400 Time	: (W)	Finish I	Position and metres	gained from 800m
1 AMAYA BECOMES	1 0.0m 2	2:11.90 57.00s	(0) 27.70s	(0)			o.o 🗨
5 WHERES TASCOTT	2 8.6m 2	2:12.50 57.14s	(1) 27.78s	(2)	-2	.0	
4 LITTLE ARROWS	3 26.4m 2	2:13.73 58.71s	(1) 29.07s	(1)	-24	.0	
3 SCHOOBY	4 26.6m 2	2:13.74 58.60s	(0) 29.13s	(0)	-22.4	ŀ	
6 MACH THE KNIFE	5 28.6m 2	2:13.88 58.33s	(0) 28.92s	(0)	-18.6		







Get your sectionals delivered to your inbox daily

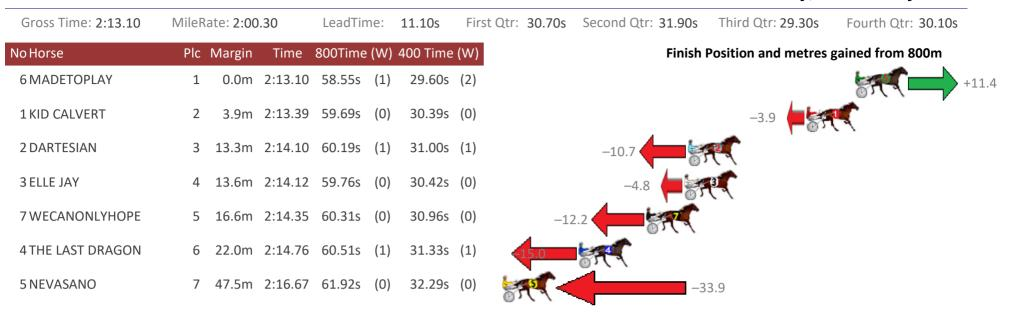
Check out www.pjdata.com.au

The Racing Queensland Board (trading as Racing Queensland) and provider are not responsible for the completeness or accuracy of any of the information contained herein, and makes no representations about its suitability for any purpose.

а

Redcliffe Race 2 Distance 1780m

Thursday, 23 January 2020







Home of Australian Harness Sectionals

Get your sectionals delivered to your inbox daily

Check out www.pjdata.com.au

Redcliffe Race 3 Distance 1780m

Thursday, 23 January 2020

Gross Time: 2:13.80	MileRate	e: 2:01	.00	LeadTin	ne:	10.90s	First Qtr: 29.70	s Second Qtr: 31.60s	Third Qtr: 30.10s	Fourth Qtr: 31.50s
No Horse	Plc M	largin	Time	800Time	(W)	400 Time	(W)	Finis	h Position and metres	gained from 800m
3 MISS GIULIETTA	1	0.0m	2:13.80	61.60s	(0)	31.50s	(0)			0.0
5 JAMES THE JET	2	3.5m	2:14.08	60.64s	(1)	30.88s	(2)		5	+12.5
1 WEDDING NIGHT	3	4.1m	2:14.12	61.59s	(0)	31.48s	(0)			+0.1
4 TEACHERS PET	4	6.1m	2:14.28	61.58s	(1)	31.44s	(2)		575	+0.3
2 CATCH THE BOUQUET	5	8.0m	2:14.43	62.11s	(1)	31.89s	(1)		6.6	
8 GEORGEZILLA	6 1	15.7m	2:15.04	61.93s	(1)	32.19s	(3)	-4.3	< l	
7 DOOLITTLE DESLEY	7 2	22.3m	2:15.56	62.67s	(0)	32.33s	(0) -13.9			
6 STORM GILBERT	8 16	69.6m	2:27.16	66.96s	(0)	36.98s	(0)		-69.6	







Get your sectionals delivered to your inbox daily

Check out www.pjdata.com.au

The Racing Queensland Board (trading as Racing Queensland) and provider are not responsible for the completeness or accuracy of any of the information contained herein, and makes no representations about its suitability for any purpose.

а

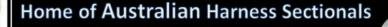
Redcliffe Race 4 Distance 1780m

Thursday, 23 January 2020









Get your sectionals delivered to your inbox daily

Check out www.pjdata.com.au

Redcliffe Race 5 Distance 2040m

Thursday, 23 January 2020

Gross Time: 2:34.00	MileRate: 2:01.50			LeadTime:		30.80s	First Qt	tr: 31.60s	Second Qtr: 32.00	s Third Qtr: 29.30s	Fourth Qtr: 30.30s
No Horse	Plc	Margin	Time	800Time	(W)	400 Time	: (W)		Finis	h Position and metres	gained from 800m
3 MOLLY MONTANA	1	0.0m	2:34.00	59.60s	(0)	30.30s	(0)				0.0
6 WILLSINTOWN	2	6.5m	2:34.49	59.40s	(1)	30.00s	(2)			5.	+2.7
4 CANNAN	3	7.4m	2:34.56	59.78s	(1)	30.33s	(1)			-2.4	,
2 LA BELLE CHEVAL	4	10.4m	2:34.79	59.39s	(1)	30.13s	(1)			+2.8	
5 A ROCKNROLL LEGACY	5	13.1m	2:34.99	60.52s	(1)	31.07s	(1)		-12.3	A	
10 MODERN THOUGHT	6	14.4m	2:35.09	59.60s	(0)	30.07s	(0)			.0	
9 WHERES SEGGY	7	14.7m	2:35.11	59.29s	(2)	30.72s	(3)		5	+4.1	
1 CHASIN DREAMZ	8	15.3m	2:35.16	60.43s	(0)	30.91s	(0)		-11.1	<	
7 REDBANK RENDEZVOU	S 9	22.3m	2:35.69	60.55s	(0)	31.03s	(0)	-12.7	STA O		
8 BERTILS DELIGHT	10	24.7m	2:35.87	60.13s	(1)	31.29s	(4)	7.1			





Home of Australian Harness Sectionals

Get your sectionals delivered to your inbox daily

Check out www.pjdata.com.au

Redcliffe Race 6 Distance 1780m

Thursday, 23 January 2020

Gross Time: 2:10.50	MileRa	ate: 1:58	8.00	LeadTir	ne:	11.30s	Firs	t Qtr: 29.50)s Secon	d Qtr: 31.20	s Th	rd Qtr: 28.80s	Fourth Qtr: 29.70s
No Horse	Plc	Margin	Time	800Time	e (W)	400 Time	(W)			Finis	sh Posit	ion and metres	gained from 800m
9 HESLUVABLE	1	0.0m	2:10.50	57.65s	(1)	28.94s	(2)						+11.6
6 MISS CATALINA	2	8.3m	2:11.12	57.63s	(1)	28.82s	(1)					5.C	+11.9
8 TELL THE FUTURE	3	8.5m	2:11.13	58.58s	(1)	29.72s	(1)				-1.1	599	
2 KWASII	4	12.7m	2:11.44	59.43s	(0)	30.64s	(0)		-12	2.7	8 7	0	
4 IMA REGAL JET	5	22.5m	2:12.17	59.84s	(0)	30.91s	(0)	-18.3	-	.			
10 DEADLY ROCKER	6	29.7m	2:12.71	59.52s	(1)	30.72s	(1)	SA C	←	-13.9			
5 SUGARKANE	7	34.7m	2:13.08	60.83s	(1)	32.08s	(1)	SA.			-31.9		
7 RITCHIE BEE	8	39.7m	2:13.45	60.31s	(0)	31.00s	(0)	BRA		-24.	.7		
1 MAN WITH ATTITUDE	9	42.6m	2:13.66	60.90s	(0)	31.57s	(0)	57	\		-32.8		
3 SOPHIES PRIDE	10	53.3m	2:14.46	60.73s	(0)	30.91s	(0)	SP.	\leftarrow	-	-30.5		





Home of Australian Harness Sectionals

Get your sectionals delivered to your inbox daily

Check out www.pjdata.com.au

Redcliffe Race 7 Distance 1780m

Thursday, 23 January 2020

Gross Time: 2:10.60	MileR	ate: 1:58	8.00	LeadTir	ne:	11.00s	First Qtr: 30.70s	Second Qtr: 30.50s	Third Qtr: 28.60s	Fourth Qtr: 29.80s
No Horse	Plc	Margin	Time	800Time	(W)	400 Time	(W)	Finish I	Position and metres	gained from 800m
2 ARTISTIC SAINT	1	0.0m	2:10.60	58.36s	(1)	29.71s	(1)			+0.6
3 TAXI METER	2	0.2m	2:10.61	58.41s	(0)	29.81s	(0)		-0.2	- F.
1 TORQUE WITH ESTEEM	13	0.4m	2:10.63	58.12s	(0)	29.52s	(0)			+3.8
7 DARBY BRIGHTS	4	4.6m	2:10.94	58.09s	(0)	29.47s	(0)		5.	+4.2
10 JANIES GOT A GUN	5	6.8m	2:11.11	58.14s	(1)	29.52s	(1)		ST.	+3.6
5 FIRE AND ICE	6	8.0m	2:11.20	57.90s	(1)	29.52s	(2)		5. C	+6.8
8 BUSTN FEELZ GOOD	7	9.6m	2:11.32	58.14s	(0)	29.50s	(0)		+3.6	5
9 DOLLARBILL	8	10.7m	2:11.40	58.76s	(1)	30.14s	(1)	-4.9		
6 SOLDIER OF FORTUNE	9	10.8m	2:11.40	57.77s	(1)	30.04s	(2)	١	+8.	.6
4 TOO GOOD FOR YOU	10	12.8m	2:11.55	58.05s	(0)	29.62s	(1)	te O	Ft +4.8	





Home of Australian Harness Sectionals

Get your sectionals delivered to your inbox daily

Check out www.pjdata.com.au

Redcliffe Race 8 Distance 1780m

Thursday, 23 January 2020

Gross Time: 2:08.40	MileR	ate: 1:56	5.10	LeadTir	ne:	11.00s	First Qtr	: 29.70s	Second Qtr: 30.70s	Third Qtr: 28.40s	Fourth Qtr: 28.60s
No Horse	Plc	Margin	Time	800Time	(W)	400 Time	(W)		Finish	Position and metres	gained from 800m
5 JUST ROKIN	1	0.0m	2:08.40	57.00s	(0)	28.60s	(0)				0.0
3 HES NOVAK	2	3.2m	2:08.63	56.93s	(0)	28.53s	(0)				FUL +1.0
8 MAKE MINE JOE	3	8.4m	2:09.00	56.79s	(1)	28.17s	(1)			+	3.0
4 CONDAFEW	4	10.5m	2:09.15	57.53s	(1)	28.95s	(1)		-7.5		
10 OYSTER STRIDE	5	14.4m	2:09.43	56.91s	(1)	28.93s	(3)		57	+1.2	
1 CAMROLLER	6	16.1m	2:09.55	57.55s	(0)	29.06s	(0)		-7.7		
2 MICHAELS DESIRE	7	20.6m	2:09.87	57.95s	(1)	29.39s	(2) –13	3.4			
7 KARLOO MAC	8	29.8m	2:10.53	58.23s	(0)	29.53s	(0)	M	-17.2		
6 COURAGEOUS LEO	9	33.5m	2:10.80	57.98s	(1)	29.99s	(2)	F.	-13.7		
9 HOT ROD HEAVEN	10	36.7m	2:11.02	58.42s	(0)	29.85s	(2) b	F.	-19.9		





Home of Australian Harness Sectionals

Get your sectionals delivered to your inbox daily

Check out www.pjdata.com.au