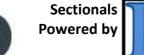
Albion Park Race 1 Distance 1660m

Saturday, 18 May 2019

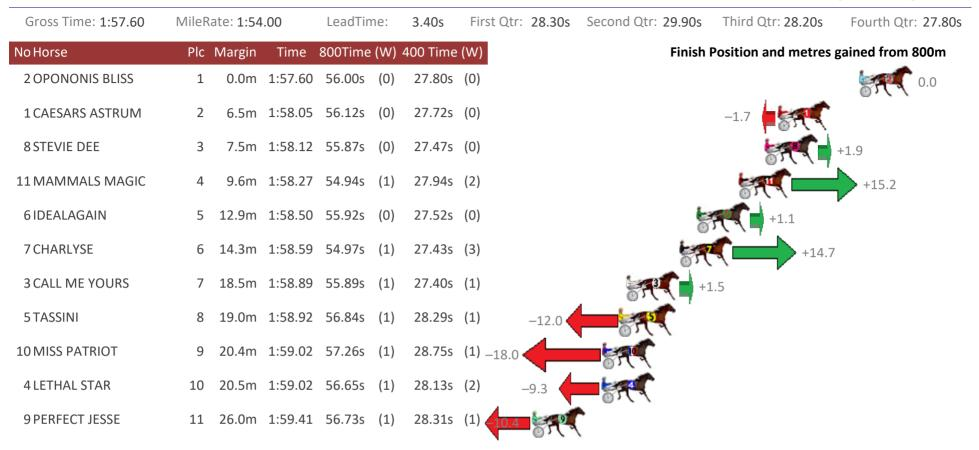
Gross Time: 1:57.90	MileR	ate: 1:54	.30	LeadTin	ne:	3.40s	First Qtr: 28.20s	Second Qtr: 28.80s	Third Qtr: 28.60s	Fourth Qtr: 28.90s
No Horse	Plc	Margin	Time	800Time	(W)	400 Time	(W)	Finish	Position and metres	gained from 800m
5 RUTHLESS ARMBRO	1	0.0m	1:57.90	57.31s	(1)	28.81s	(1)			+2.6
6 RECIPE FOR DREAMING	6 2	0.4m	1:57.93	55.92s	(1)	28.37s	(2)			+22.0
8 LITTLE CHANGE	3	1.5m	1:58.01	57.23s	(0)	28.66s	(0)			+3.7
12 THE IDEAL DANCER	4	3.5m	1:58.15	55.48s	(1)	27.92s	(2)			128.1
4 KOLOURA FLIGHT	5	5.2m	1:58.28	57.28s	(1)	28.83s	(1)		F.	+3.0
9 BEEF CITY BLAZE	6	5.6m	1:58.30	57.15s	(0)	28.61s	(0)		50	+4.8
2 KARINYA MULLY	7	6.4m	1:58.36	56.68s	(1)	29.13s	(2)		ST.	+11.4
10 ROWDYS ACE	8	10.0m	1:58.62	57.13s	(0)	28.63s	(0)		+5.	2
7 OUR BUSCEMI	9	11.0m	1:58.69	56.54s	(0)	28.35s	(0)			+13.4
3 ROCKNROLL MUSIC	10	11.8m	1:58.75	57.43s	(1)	28.89s	(1)		+1.0	
11 RIVERLEIGH WILLIAM	11	11.9m	1:58.76	56.39s	(1)	28.85s	(2)			+15.5
1 MISTER HART	12	13.8m	1:58.90	58.49s	(0)	29.90s	(0)	-13.8		







Albion Park Race 2 Distance 1660m





PJ HARNESS Analyser Master harness racing with the power of sectionals Owners, Trainers and Punters - Check out what's new at www.pjdata.com.au

The Racing Queensland Board (trading as Racing Queensland) and provider are not responsible for the completeness or accuracy of any of the information contained herein, and makes no representations about its suitability for any purpose.

Sectionals

Albion Park Race 3 Distance 2138m

										• •
Gross Time: 2:34.80	MileR	ate: 1:56	5.50	LeadTir	ne:	36.80s	First Qtr: 30.60s	Second Qtr: 31.50s	Third Qtr: 28.50s	Fourth Qtr: 27.40s
NoHorse	Plc	Margin	Time	800Time	(W)	400 Time	(W)	Finish	Position and metres	gained from 800m
8 LINCOLN ROAD	1	0.0m	2:34.80	55.10s	(1)	27.26s	(2)			+1
6 ARGYLE BEACH	2	1.6m	2:34.91	55.86s	(1)	27.51s	(1)			+0.6
2 CLARKEY	3	2.1m	2:34.94	55.57s	(1)	27.15s	(1)			+4.7
7 MANDY KRIDEN	4	3.6m	2:35.05	54.66s	(1)	27.00s	(2)		6	-17.8
3 PLATINUM ROULETTE	5	5.1m	2:35.15	55.95s	(0)	27.24s	(0)		-0.7	0
4 ITS JUST KENNY	5	5.1m	2:35.15	56.26s	(0)	27.56s	(0)		-5.1	¢
5 SPIKE BROMAC	7	5.3m	2:35.16	55.12s	(1)	27.02s	(1)		ST .	+11.1
1 HOT ROD HEAVEN	8	16.1m	2:35.90	56.37s	(0)	27.54s	(0)	-6.7		- V



Sectionals Powered by



Albion Park Race 4 Distance 1660m

Gross Time: 1:55.90	MileR	ate: 1:52	2.40	LeadTir	ne:	3.30s	First Qtr: 27	.30s	Second Qtr: 29.40s	Third Qtr: 27.30s	Fourth Qtr: 28.60s
No Horse	Plc	Margin	Time	800Time	(W)	400 Time	(W)		Finisł	n Position and metres	gained from 800m
4 COREY WILLIAM	1	0.0m	1:55.90	55.90s	(0)	28.60s	(0)				0.0
5 RAYS CHOICE	2	3.1m	1:56.12	55.75s	(0)	28.51s	(0)				+2.1
1 VASARI	3	3.6m	1:56.16	55.45s	(0)	28.17s	(0)			8	+6.4
9 TELL THE LINESMEN	4	9.0m	1:56.54	55.29s	(1)	28.10s	(0)			100 - 100 -	+8.8
3 CELTIC CRUZA	5	12.6m	1:56.80	56.58s	(1)	29.04s	(1)		-9.8	F.	
8 SKYFELLA CAM	6	16.0m	1:57.04	56.11s	(1)	28.60s	(1)		-3.0		
2 BRIAN WHO	7	18.2m	1:57.20	56.65s	(1)	29.07s	(1)	-10.8			
7 PSYCHEDELIC	8	18.9m	1:57.25	56.06s	(2)	28.42s	(3)	-2	2.3		
6 OFFTHETOPOFMYHEAD	9	21.2m	1:57.42	56.58s	(2)	28.73s	(2) _9.8		-		
10 PARAVANI	10	44.4m	1:59.07	58.67s	(2)	30.73s	(2)		-	39.6	



PJ HARNESS ANALYSER Master harness racing with the power of sectionals Owners, Trainers and Punters - Check out what's new at www.pjdata.com.au

The Racing Queensland Board (trading as Racing Queensland) and provider are not responsible for the completeness or accuracy of any of the information contained herein, and makes no representations about its suitability for any purpose.

Sectionals

Albion Park Race 5 Distance 2647m

Saturday, 18 May 2019

					-• •							Outuru	ay, 10 may 2010
Gross Time: 3:12.90	MileR	ate: 1:57	7.30	LeadTir	ne:	78.30s	Firs	t Qtr:	29.40s	Second Qtr:	29.40s	Third Qtr: 27.50s	Fourth Qtr: 28.30s
No Horse	Plc	Margin	Time	800Time	e (W)	400 Time	(W)				Finish	Position and metres	gained from 800m
4 NORTHVIEW HUSTLER	1	0.0m	3:12.90	55.80s	(0)	28.30s	(0)						0.0
6 SALOON PASSAGE	2	2.7m	3:13.09	55.77s	(1)	28.36s	(1)					ŧ	+0.5
5 MO CASINO	3	6.8m	3:13.38	55.62s	(0)	28.05s	(0)					57 C	+2.6
7 HUGHIE GREEN	4	7.3m	3:13.42	55.77s	(1)	28.39s	(1)					ST.	+0.5
1 SIR JULIAN	5	8.6m	3:13.51	56.08s	(0)	28.53s	(0)				-4	.0 ⊨ 🗺 🏹	
2 FIOKI	6	9.5m	3:13.57	55.47s	(0)	27.85s	(0)					+4	l.7
8 ALLELUIA	7	13.3m	3:13.84	55.42s	(0)	27.77s	(0)					+5.5	
13 GLENFERRIE HOOD	8	19.3m	3:14.27	56.10s	(2)	28.84s	(2)		-4.	.3	0		
11 BEAVER	9	20.1m	3:14.32	56.24s	(1)	28.60s	(1)		-6.3	-			
3 THE SHADY ONE	10	22.6m	3:14.50	56.01s	(2)	28.74s	(2)	_	-3.0	ST.			
9 MACH ALERT	11	22.7m	3:14.51	56.13s	(1)	28.49s	(1)	-4	.7 🛑	F.			
10 WATCH PULP FICTION	12	23.0m	3:14.53	56.69s	(2)	29.40s	(2)	-1	2.8	A.			
12 OHOKA PUNTER	13	36.0m	3:15.45	55.10s	(0)	28.02s	(0)	67	* (+10.0			





Albion Park Race 6 Distance 2138m

Saturday, 18 May 2019

AISIONT di			anoc	Catalogy, 10 May 2013								
Gross Time: 2:32.50	Mile	Rate: 1:54	1.80	LeadTir	ne:	38.40s	First	Qtr: 27.40s	Second Qtr: 3	30.30s	Third Qtr: 28.30s	Fourth Qtr: 28.10s
No Horse	Plc	Margin	Time	800Time	e (W)	400 Time	(W)			Finish P	osition and metres	gained from 800m
10 TULHURST ACE	1	0.0m	2:32.50	56.40s	(0)	28.10s	(0)					0.0
1 SOMEMONDOSOMEW	2	8.3m	2:33.08	56.67s	(0)	28.35s	(0)			-3.	9 🛑 🐖 🦿	
9 PROFICIENT	3	26.5m	2:34.36	58.04s	(1)	29.15s	(1)	ST.	` 	-23.3	3	
3 RORY MACH	4	31.6m	2:34.72	57.67s	(1)	29.08s	(2)		-18	.0		
7 LANCELOT BROMAC	5	33.3m	2:34.84	57.49s	(1)	29.54s	(2)	5	-15.5			
2 LOCHINVER	6	34.7m	2:34.94	57.87s	(0)	29.27s	(0)		-2	20.9		
5 ILLAWONG DREAMTIM	7	38.4m	2:35.20	58.46s	(1)	29.60s	(1)	ST.		-29	.2	
4 ZAC MAC	8	39.7m	2:35.29	57.65s	(1)	29.32s	(1)	57.C	-17.	.7		
8 IM FREE FALLING	9	39.7m	2:35.29	58.52s	(0)	29.93s	(0)	ST.		-30).1	
6 THE HARLEM HAMMER	R 10	43.7m	2:35.57	58.17s	(0)	29.57s	(0)	579	<u> </u>	-25.1		



PJ HARNESS ANALYSER Master harness racing with the power of sectionals Owners, Trainers and Punters - Check out what's new at www.pjdata.com.au

The Racing Queensland Board (trading as Racing Queensland) and provider are not responsible for the completeness or accuracy of any of the information contained herein, and makes no representations about its suitability for any purpose.

Sectionals

Albion Park Race 7 Distance 2138m

											,,,,,,,,,,,,,,,,,,,,,,,,,,,,,,,,,,,,,,
Gross Time: 2:36.00	MileR	ate: 1:57	7.40	LeadTir	ne:	37.60s	First Qt	r: 30.90s	Second Qtr: 29.90s	Third Qtr: 28.30s	Fourth Qtr: 29.30s
No Horse	Plc	Margin	Time	800Time	e (W)	400 Time	: (W)		Finish	Position and metres	gained from 800m
2 UNDERTHEKILT	1	0.0m	2:36.00	57.23s	(0)	28.98s	(0)				+5.2
4 WEE JIMMY	2	3.1m	2:36.23	57.82s	(0)	29.53s	(0)			-3.1	F.C.
1 HOLDINGNO CURRENC	Y 3	5.3m	2:36.39	57.22s	(0)	28.94s	(0)			57	+5.3
10 FEELINGFORAMIRACLE	4	6.0m	2:36.44	57.72s	(1)	29.61s	(1)			-1.6	
8 BRONZE ECSTASY	5	7.4m	2:36.54	57.04s	(0)	28.74s	(0)				+7.8
7 MONTEREY JACK	6	8.1m	2:36.59	57.52s	(1)	29.34s	(1)			+	1.1
11 LIVING GRAND	7	10.4m	2:36.76	57.28s	(2)	29.40s	(2)			+4.4	
5 MY ULTIMATE HELL	8	11.8m	2:36.86	57.02s	(0)	28.71s	(0)			+8.0	
3 HE GETS IT	9	12.7m	2:36.93	57.52s	(1)	29.32s	(1)			+1.1	
12 WEONA LUKE	10	13.8m	2:37.01	57.02s	(2)	29.11s	(2)			+8.0	
9 SIR SEMPER FIDELIS	11	15.4m	2:37.13	57.34s	(1)	29.11s	(1)		S.C.	+3.6	
6 GETINANHANGON	12	23.0m	2:37.68	57.51s	(1)	29.31s	(1)		+1.2	- 1	





PJ Harness Analyser Master harness racing with the power of sectionals Owners, Trainers and Punters - Check out what's new at www.pjdata.com.au

The Racing Queensland Board (trading as Racing Queensland) and provider are not responsible for the completeness or accuracy of any of the information contained herein, and makes no representations about its suitability for any purpose.

Sectionals

Albion Park Race 8 Distance 2138m

Gross Time: 2:32.90	MileR	ate: 1:55	5.10	LeadTin	ne:	36.60s	First Qtr: 30.40s	Second Qtr: 29.70s	Third Qtr: 27.60s	Fourth Qtr: 28.60s
No Horse	Plc	Margin	Time	800Time	(W)	400 Time	(W)	Finish	Position and metres	gained from 800m
7 ELENIARK	1	0.0m	2:32.90	55.05s	(1)	27.44s	(1)			+16.4
6 INNOCENT CROCKER	2	1.6m	2:33.01	55.50s	(1)	27.90s	(1)			+10.0
5 TOM ME GUN	3	2.6m	2:33.09	56.06s	(0)	28.44s	(0)		4	+2.0
2 LIVING AGAIN	4	3.5m	2:33.15	55.95s	(1)	28.35s	(1)		C S	+3.5
3 SECRET JACK	5	7.6m	2:33.44	56.61s	(1)	29.00s	(1)		5.8	·
4 ROCK WITH SAM	6	8.3m	2:33.49	56.78s	(0)	29.19s	(0)	-8.3		
1 KOTARE YORK	7	10.9m	2:33.68	56.32s	(0)	28.68s	(0)	-1.7	100 A	



Sectionals Powered by



Albion Park Race 9 Distance 2647m

Saturday, 18 May 2019

Gross Time: 3:23.70	MileRate: 2:02.90	0 LeadTime:	82.80s Firs	st Qtr: 32.50s	Second Qtr: 31.30s	Third Qtr: 28.50s	Fourth Qtr: 28.60s
No Horse	Plc Margin	Time 800Time (W)	400 Time (W)		Finish I	Position and metres	gained from 800m
8 MAYBETOTHEMAX	1 0.0m 3	3:23.70 57.03s (1)	28.54s (1)				+1.0
7 NEEDLE	2 0.8m 3	3:23.76 57.16s (0)	28.66s (0)			-0.8	- Fre
9 OUR OVERANOVA	3 4.2m 3	3:24.00 56.99s (1)	28.50s (1)			57	+1.6
6 SPUD	4 5.9m 3	3:24.12 57.18s (0)	28.68s (0)			-1.1	
1 JUSTABITNOISY	5 9.6m 3	3:24.39 57.07s (0)	28.57s (0)			+0.4	
5 MISTER GUNSEN	6 10.1m 3	3:24.42 57.04s (1)	28.54s (1)			+0.9	
3 GEE UP NEDDY	7 17.5m 3	3:24.95 57.21s (1)	28.72s (1)		-1.5		
2 MR MAYFLY	8 18.7m 3	3:25.04 57.32s (0)	28.84s (0)	-	3.1		



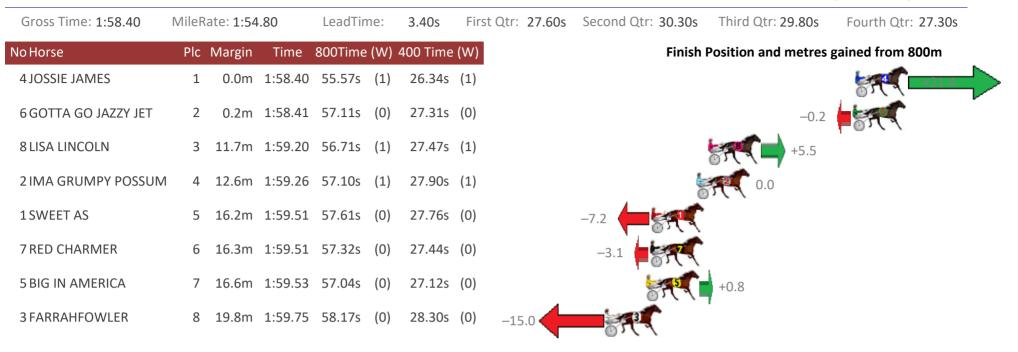


The Racing Queensland Board (trading as Racing Queensland) and provider are not responsible for the completeness or accuracy of any of the information contained herein, and makes no representations about its suitability for any purpose.

Sectionals

Albion Park Race 10 Distance 1660m

Saturday, 18 May 2019





Sectionals Powered by

