# Albion Park Race 1 Distance 1660m

Saturday, 2 February 2019

Gross Time: 1:58.00	MileR	late: 1:54	1.40	LeadTin	ne:	3.30s	First Qtr: 27.50s	Second Qtr: 30.40s	Third Qtr: 27.90s	Fourth Qtr: 28.90s
No Horse	Plc	Margin	Time	800Time	(W)	400 Time	(W)	Finish	Position and metres	gained from 800m
1 SWEET AS	1	0.0m	1:58.00	56.80s	(0)	28.90s	(0)			0.0
5 THE MUSE	2	0.8m	1:58.06	56.71s	(1)	28.78s	(1)			+1.2
8 DARBY BRIGHTS	3	1.6m	1:58.12	56.60s	(0)	28.68s	(0)			+2.8
10 IMA GRUMPY POSSUN	1 4	2.2m	1:58.16	56.32s	(0)	28.39s	(0)			+6.8
12 ZARAS DELIGHT	5	6.5m	1:58.47	55.98s	(2)	28.68s	(2)		SAL CI	+11.5
11 WERELIVINGTHEDREA	6	6.6m	1:58.48	55.74s	(1)	28.34s	(2)		57.	+15.0
4 GOODTIME STRIDE	7	9.3m	1:58.67	56.98s	(1)	29.01s	(1)	-2.	5	r
3 MISS KENNY	8	11.5m	1:58.83	56.82s	(1)	28.85s	(1)	-0.3	SP.C	
6 GRINVIL	9	11.9m	1:58.86	56.68s	(0)	28.70s	(0)	1	+1.7	
7 DRIVE THE DREAM	10	14.0m	1:59.01	56.47s	(0)	28.52s	(0)		+4.6	
2 SACHE GIRL	11	15.8m	1:59.14	56.76s	(1)	28.74s	(1)	STR.	+0.6	





The Racing Queensland Board (trading as Racing Queensland) and provider are not responsible for the completeness or accuracy of any of the information contained herein, and makes no representations about its suitability for any purpose.

Sectionals

Powered by

## Albion Park Race 2 Distance 1660m

Saturday, 2 February 2019

Gross Time: 1:56.70	MileR	ate: 1:53	8.20	LeadTir	ne:	3.20s	First Qtr	26.20s	Second Qtr: 29.90s	Third Qtr: 28.50s	Fourth Qtr: 28.90s
No Horse	Plc	Margin	Time	800Time	e (W)	400 Time	(W)		Finis	n Position and metres	gained from 800m
10 ARGYLE BEACH	1	0.0m	1:56.70	56.25s	(2)	28.52s	(2)				+16.0
4 SIR JULIAN	2	4.1m	1:57.00	56.88s	(1)	28.49s	(1)			67	+7.3
6 SECRET JACK	3	4.5m	1:57.03	57.39s	(2)	29.15s	(2)			5	+0.1
2 BELLS BEACH HOUSE	4	6.8m	1:57.19	57.51s	(1)	29.02s	(1)			-1.6	
8 KETUT	5	7.4m	1:57.23	57.59s	(0)	28.73s	(0)			-2.6	
5 WITH AUTHORITY	6	12.1m	1:57.57	58.27s	(1)	29.77s	(1)		-12.1	ST.	
3 DAYS END	7	13.5m	1:57.68	56.60s	(1)	28.55s	(2)			+11.1	
9 SOHO SHANGHAI	8	14.4m	1:57.74	57.41s	(0)	28.99s	(2)		-0.2	et (	
1 SPIKE BROMAC	9	19.8m	1:58.13	58.13s	(0)	29.25s	(1)	-10.2			
7 CHAPTER ONE	10	54.9m	2:00.67	61.30s	(0)	32.49s	(0) 👹	R		-54.3	





The Racing Queensland Board (trading as Racing Queensland) and provider are not responsible for the completeness or accuracy of any of the information contained herein, and makes no representations about its suitability for any purpose.

Sectionals

Powered by

## Albion Park Race 3 Distance 1660m

Saturday, 2 February 2019

Gross Time: 1:57.30	MileRate: 1:53.70			LeadTime		3.20s	First Qtr: 27.20s	Second Qtr: 30.30s	Third Qtr: 28.10s	Fourth Qtr: 28.50s
No Horse	Plc	Margin	Time	800Time	(W)	400 Time	(W)	Finish	Position and metres	gained from 800m
4 PARISIAN ROCKSTAR	1	0.0m	1:57.30	56.60s	(0)	28.50s	(0)			0.0
8 CLINTAL DO	2	1.1m	1:57.38	55.39s	(1)	27.25s	(2)			+17.1
5 ROCK WITH SAM	3	2.5m	1:57.48	55.86s	(1)	27.69s	(2)		ł	+10.5
1 WHISKEY BLAZE	4	6.6m	1:57.77	56.42s	(0)	28.07s	(0)		57	+2.6
2 WEEDONS EXPRESS	5	7.1m	1:57.81	56.78s	(0)	28.52s	(0)		-2.5	
7 OUTLAW FELLA	6	9.1m	1:57.95	56.97s	(1)	28.78s	(1)	-5.3		
9 LANCELOT BROMAC	7	10.0m	1:58.01	56.35s	(0)	28.04s	(1)		+3.6	
6 EVERYTHING	8	11.5m	1:58.12	56.82s	(1)	28.62s	(1)	-3.1	STA I	
10 IMTHE GOLDEN CHILD	9	14.3m	1:58.32	56.00s	(1)	27.87s	(2)	67	+8.5	
3 LONG TERM FELLA	10	15.5m	1:58.40	56.35s	(0)	28.08s	(0)	F.C.	+3.5	



Sectionals Powered by



## Albion Park Race 4 Distance 2138m

Saturday, 2 February 2019

Gross Time: 2:33.50	MileRate: 1:55.50		LeadTime:		37.10s	First Qtr: 29.30s	Second Qtr: 30.60s	Third Qtr: 28.20s	Fourth Qtr: 28.30s	
No Horse	Plc	Margin	Time	800Time	(W)	400 Time	(W)	Finish	Position and metres	gained from 800m
5 AQUA MISS	1	0.0m	2:33.50	56.06s	(1)	27.93s	(1)			+6.2
4 TENNYSON BROMAC	2	1.3m	2:33.59	56.46s	(1)	28.34s	(1)			+0.5
2 ONE WISE MAN	3	1.7m	2:33.62	55.87s	(1)	27.71s	(1)			+8.9
3 IMA TOP TYCOON	4	2.7m	2:33.69	56.39s	(0)	28.15s	(0)			+1.5
8 GOTTA GOOD REASON	5	4.3m	2:33.80	55.79s	(0)	27.43s	(0)		5	+10.1
6 OUR MAJOR DAY	6	5.2m	2:33.87	56.87s	(0)	28.67s	(0)		-5.2	<b>C</b>
9 THE BOYS GNP	7	6.9m	2:33.99	55.90s	(1)	27.74s	(1)		म्हर्ग् -	+8.5
11 SKYFELLA CAM	8	7.5m	2:34.03	55.63s	(0)	27.27s	(0)		57. (-	+12.3
10 TOMEARA	9	7.6m	2:34.04	55.61s	(1)	27.41s	(1)			+12.6
12 MR MEDDLE	10	8.4m	2:34.09	55.37s	(0)	27.00s	(0)		5. C	+16.0
1 KURAHAUPO GAMBLEF	R 11	9.1m	2:34.14	56.49s	(0)	28.12s	(0)		<b></b> +0.	1
7 LYNNSANITY	12	9.5m	2:34.17	55.45s	(1)	27.25s	(1)			+14.9





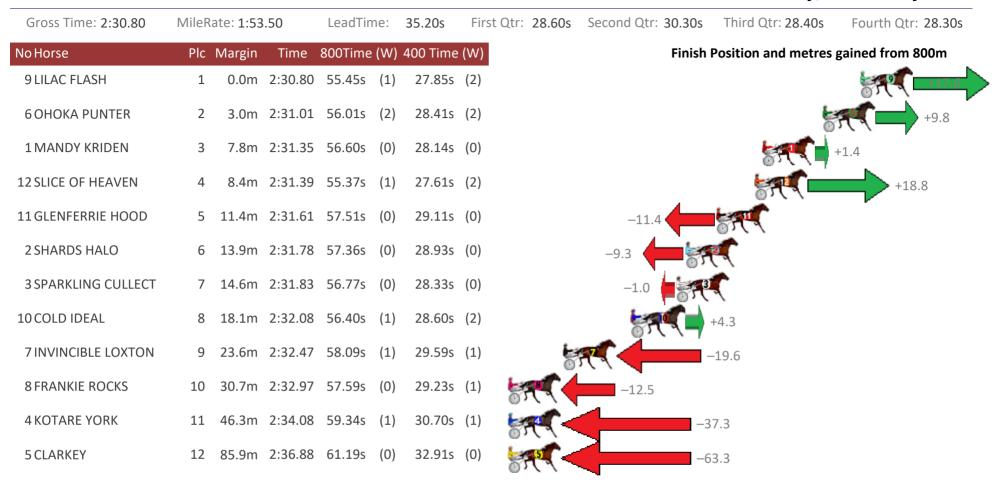
PJ Harness Analyser Master harness racing with the power of sectionals Owners, Trainers and Punters - Check out what's new at www.pjdata.com.au

The Racing Queensland Board (trading as Racing Queensland) and provider are not responsible for the completeness or accuracy of any of the information contained herein, and makes no representations about its suitability for any purpose.

Sectionals

#### Albion Park Race 5 Distance 2138m

Saturday, 2 February 2019





PT HARNESS ANALYSER Master harness racing with the power of sectionals Owners, Trainers and Punters - Check out what's new at www.pjdata.com.au

The Racing Queensland Board (trading as Racing Queensland) and provider are not responsible for the completeness or accuracy of any of the information contained herein, and makes no representations about its suitability for any purpose.

Sectionals Powered by

## Albion Park Race 6 Distance 1660m

Saturday, 2 February 2019

Gross Time: 1:57.80	MileRate: 1:54.20	LeadTime:	3.40s Fir	rst Qtr: 27.70s	Second Qtr: 30.90s	Third Qtr: 27.70s	Fourth Qtr: 28.10s
No Horse	Plc Margin Time	800Time (W)	400 Time (W)		Finish I	Position and metres	gained from 800m
1 OUR BONDI BEACH	1 0.0m 1:57.80	) 55.80s (0)	28.10s (0)				0.0 😽
8 IM WITH LEXY	2 1.7m 1:57.92	2 55.63s (0)	27.92s (0)				+2.5
2 BROADWATER	3 5.1m 1:58.16	5 55.51s (0)	27.84s (0)			ST.	+4.1
4 MONIVAE	4 8.6m 1:58.40	) 56.30s (1)	28.55s (1)		-7.2		
6 SIR SEMPER FIDELIS	5 9.5m 1:58.47	7 56.02s (1)	28.18s (1)		-3.1	- SAC	
9 ZALTA	6 9.7m 1:58.48	3 55.71s (1)	27.83s (1)			+1.3	
10 GOLDEN YEAR	7 14.4m 1:58.81	55.70s (1)	28.21s (2)		57	+1.4	
7 PLAYNSERIOUS	8 15.1m 1:58.86	5 55.85s (0)	28.04s (0)		-0.7	0	
3 RIVERLEIGH JEFF	9 22.5m 1:59.38	3 55.83s (1)	27.88s (1)	-0.5	ST.		

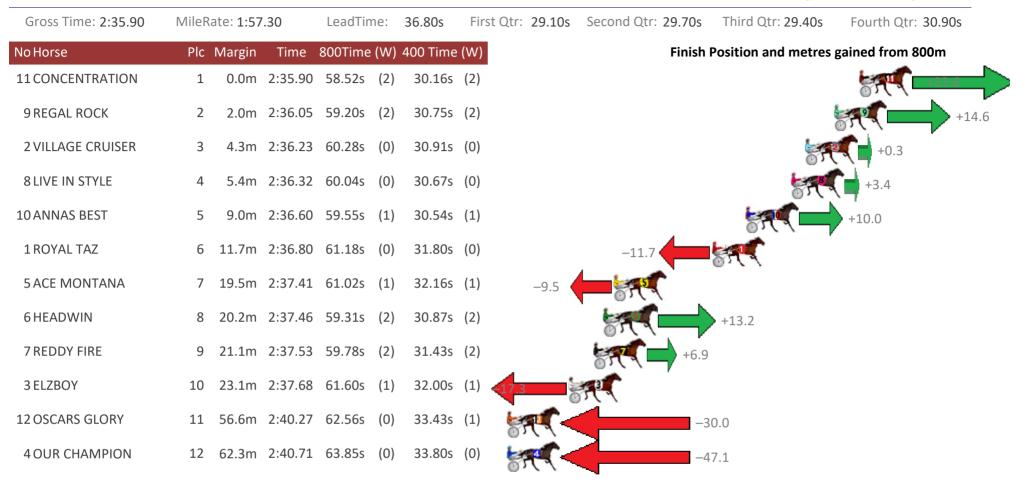


Sectionals Powered by



#### Albion Park Race 7 Distance 2138m

Saturday, 2 February 2019





Sectionals Powered by



### Albion Park Race 8 Distance 2138m

### Saturday, 2 February 2019

Gross Time: 2:43.60	MileRate: 2:03.10	LeadTime:	42.70s Fir	st Qtr: 31.50s	Second Qtr: 31.50s	Third Qtr: 29.20s	Fourth Qtr: 28.70s
No Horse	Plc Margin Time	800Time (W)	400 Time (W)		Finish	Position and metres	gained from 800m
5 SOUTHERN ALPS	1 0.0m 2:43.6	0 57.90s (0)	28.70s (0)				0.0
6 IVANOV	2 0.5m 2:43.6	4 57.60s (0)	28.42s (0)				+4.1
10 SPUD	3 3.1m 2:43.8	2 57.69s (1)	28.65s (1)				+2.9
7 QUIETLY SPOKEN	4 4.1m 2:43.8	9 57.44s (1)	28.41s (1)			57	+6.3
11 NEEDLE	5 6.7m 2:44.0	8 56.53s (1)	28.02s (2)			5. C	+18.9
9 MIRACLE RISING	6 7.1m 2:44.1	1 56.95s (1)	28.41s (2)			579 ( -	+13.1
8 MIRACLE	7 11.6m 2:44.4	3 57.73s (0)	28.61s (1)			+2.4	
1 MISTER OZ	8 15.6m 2:44.7	2 58.35s (0)	29.13s (0)		-6.2		
4 MONORAIL	9 17.6m 2:44.8	6 57.78s (0)	28.70s (0)		STATE I	+1.6	
2 GREG THE GREAT	10 37.4m 2:46.2	8 58.84s (0)	29.50s (0)	SAL .	-13.0		
3 WHATABOYZ	11 71.6m 2:48.7	4 62.00s (1)	30.42s (1)	SP.C	-5	6.6	





The Racing Queensland Board (trading as Racing Queensland) and provider are not responsible for the completeness or accuracy of any of the information contained herein, and makes no representations about its suitability for any purpose.

Sectionals

Powered by

## Albion Park Race 9 Distance 1660m

Saturday, 2 February 2019

Gross Time: 2:01.30	MileRate: 1:57.60		LeadTime:		3.40s	First Qtr: 28.60s	Second Qtr: 31.80s	Third Qtr: 29.10s	Fourth Qtr: 28.40s	
No Horse	Plc	Margin	Time	800Time	e (W)	400 Time	(W)	Finish	Position and metres	gained from 800m
2 THERESACHANCE	1	0.0m	2:01.30	57.50s	(0)	28.40s	(0)			<b>6.0</b>
8 RIVERLEIGH WILLIAM	2	0.5m	2:01.34	56.93s	(0)	27.80s	(0)			+7.9
7 ARBIT MAJOR	3	2.0m	2:01.44	56.42s	(2)	28.29s	(2)			+15.0
1 READILY	4	2.9m	2:01.51	57.41s	(0)	28.29s	(0)		e e	<b>FT</b> +1.3
5 THE GOLDEN CROSS	5		2:01.56			28.51s	(1)		-2.2	2
4 ADRIFT	6	6.8m	2:01.78	57.26s	(1)	28.30s	(2)	4	5.	+3.4
3 FIERY BLUE CHIP	7	11.3m	2:02.10	57.90s	(1)	28.69s	(1)	-5.5	SP. C	
6 ERNIE BARRASSO	8	11.8m	2:02.14	57.31s	(1)	28.60s	(3)		+2.6	

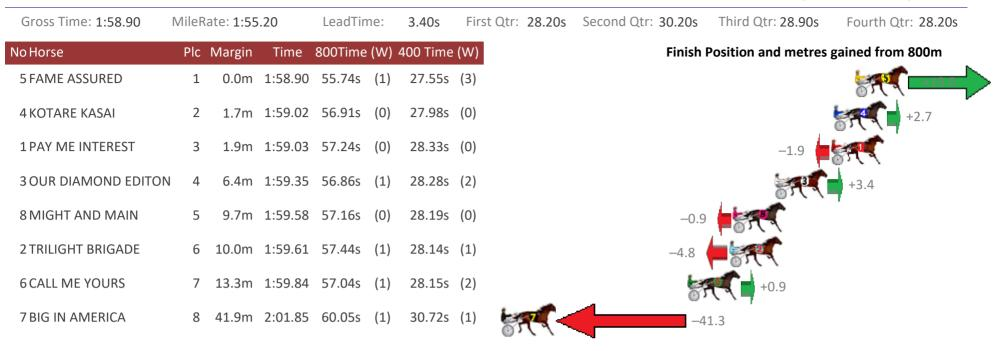


Sectionals Powered by



### Albion Park Race 10 Distance 1660m

#### Saturday, 2 February 2019





Sectionals Powered by

